### **MEASURE N AND H - COLLEGE AND CAREER READINESS COMMISSION**

1016 Union Street, #940 Oakland, CA 94607



# Measures N and H – College & Career Readiness Commission

**Louise Waters**, Chairperson louise.bay.waters@gmail.com

**David Kakishiba**, Vice Chair kakishiba@gmail.com

Marc Tafolla, Secretary marctafolla@gmail.com

**James. Harris**, Member james@510media.com

**Katy Nuñez-Adler**, Member katynunez.adler@gmail.com

Board Office Use: Legislative File Info.		
File ID Number	23-1299	
Introduction Date	05/16/2023	
Enactment Number		
Enactment Date		

# Memo

ГО	Measures N and H – College and Career Readiness Commission
From	Vanessa Sifuentes, High School Network Superintendent
Board Meeting Date	
Subject	2021-22 Measure N Annual Report Services For: All High Schools

Action Requested and Recommendation

Presentation to and discussion by the Measures N and H – College and Career Readiness Commission of 2021-22 Measure N Annual Report.

**Background** (Why do we need these services? Why have you selected this vendor?)

**Competitively Bid** Was this contract competitively bid? No

If no, exception: N/A

**Fiscal Impact** Funding resource(s): Measure N

Measure H

**Attachments** 2020-21 Measure N Annual Report



# Measure N 2020 Annual Report 2021



THE OAKLAND COLLEGE & CAREER READINESS FOR ALL FUND (Measure N) was established to pay for the implementation of a comprehensive approach to high school education, which Oakland is doing through the model of Linked Learning. Linked Learning integrates challenging academics with work-based learning (e.g., internships) and real-world work experiences. Through small learning communities of career-oriented pathways, students receive intensive, individualized support that creates the conditions for them to graduate high school prepared for success in both college and career.

## Measure N: By the Numbers

18 High Schools

9 1111

Charter High Schools
Figures that follow reflect
the average of these
nine schools



12,384
Oakland Students

OUSD: 9,484 Charter Schools: 2,900



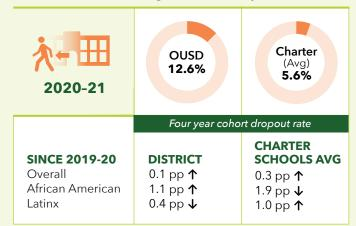
43
College & Career
Pathways

#### A Note About the COVID-19 Pandemic:

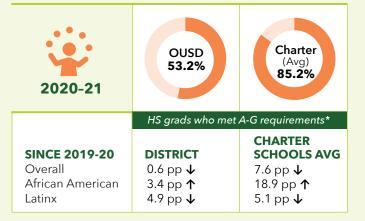
During the 2020-21 school year all District and Charter high schools in Oakland provided distance learning classes to students in response to the COVID-19 pandemic. At many of our sites, Linked Learning pathway teams were instrumental in activating student support systems that maintained strong student engagement during distance learning. However, the data in this report also reflect educational challenges brought on by the pandemic. Some data remained relatively the same between 2019-20 and 2020-21, such as the overall high school dropout and graduation rates. Other data points show declines, such as the 11.3 percentage point decrease in 9th graders on track to graduate in OUSD. Oakland educators have been working hard to counteract the impact of the pandemic on students with support services, credit recovery options, access to college courses and real world work experiences that align with student interests. Many of these interventions were funded by Measure N. Continuing to support students in college and career pathways that make learning relevant and rigorous is a critical strategy for re-engaging students and promoting their academic achievement.

# Annual Progress on Measure N Goals pp=percentage point(s)

### **GOAL 1:** Decrease High School Dropout Rate

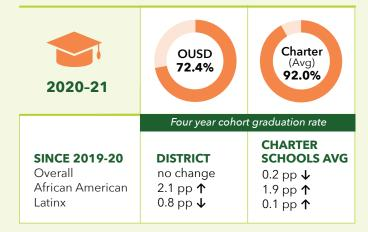


# **GOAL 3:** Increase High School Students' Readiness to Succeed in College & Career

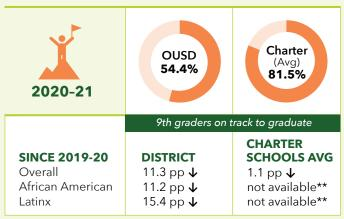


<sup>\*</sup>Students who meet A-G requirements are minimally eligible for admission to the University of California (UC) and California State University (CSU).

### **GOAL 2:** Increase High School Graduation Rate



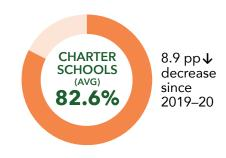
### **GOAL 4:** Increase Middle School Students' Successful Transition to High School



# Percentage of all High School Students in Linked Learning Pathways

**LINKED LEARNING** is education organized around industry-sector themes. Students' chosen themes are woven into lessons taught by teachers who collaborate across subject areas with input from working professionals, and reinforced by work-based learning with real employers. Students in these pathways benefit from integrated student supports, early college credit, and a small learning community.





### Measure N Funded Activities

# INCREASED CAREER TECHNICAL EDUCATION (CTE) CLASSES

OUSD	CHARTER SCHOOLS
6,395 student participants	1,829 student participants
135 CTE courses	45 CTE courses
65 CTE-credentialed high school teachers across 18 district schools	29 CTE-credentialed high school teachers across 9 Charter schools

#### **EXPANDED COLLEGE & CAREER PATHWAYS**

Top 5 Industry Sectors Represented in District and Charter Pathways

**Health Science & Medical Technology** 

• • • • • • 8 Pathways

Arts, Media & Entertainment

8 Pathways

Information Technology

7 Pathways

**Engineering & Design** 

7 Pathways

**Business & Finance** 

3 Pathways

### **INCREASED WORK-BASED LEARNING**

internship opportunities for students

ousb **657** 

CHARTER SCHOOLS

### **EXPANDED DUAL ENROLLMENT CLASSES**

Dual Enrollment is a strategy in which students take community college courses with Community College instructors onsite at their high school or virtually. Classes are free, and students receive both high school and college credit. Students who pass Dual Enrollment classes receive a GPA boost on their high school transcript and fulfill course requirements they can apply towards their college degree.

OUSD	CHARTER SCHOOLS
2,216 student participants	641 student participants
91 Dual Enrollment Classes	28 Dual Enrollment classes
79.6% of District High School students in Dual Enrollment classes passed their courses with a C- or better	An average of 71.8% of Charter School students in Dual Enrollment classes passed their courses with a C- or better

### Audited Financial Statements

Measure N Revenue Collected	\$11,792,905.08
County Collection Fee	\$197,571.09
Total School Allocations*	\$10,484,139.90
Administrative 10% Allocation	\$1,159,533.40
Contingency Fund Balance	\$6,926,930.03

\*\$10,435,800.59 (90% of Total Measure N Revenue available after the County Collection fee) + \$48,339.31 (Revenue from Measure N Contingency Fund)





### **DATA SOURCES**

Data for OUSD high schools pulled from data dashboards available at data.ousd.org and data provided by District officials.

Data for Charter high schools pulled from the California Department of Education's Data Quest available at dq.cde.ca.gov as well as self-reported data.

For more information about Measure N, please refer to ousd.org.