

#### OAKLAND UNIFIED SCHOOL DISTRICT

**Community Schools, Thriving Students** 

### California School Dashboard: Report on Local Indicators



Presented by Diana Sherman, LCAP Coordinator

Presented to OUSD Board of Education

@OUSDnews

June 30, 2021



# California School Dashboard



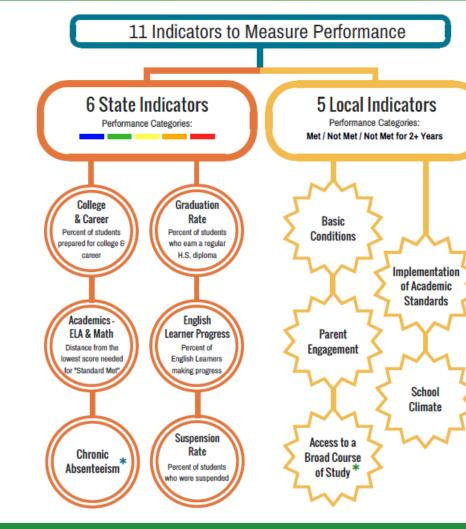
#### State Indicators

- 6 state indicators
- Pre-populated by the state
- Quantitative data

#### **5** Performance Categories:

Blue Green Yellow Orange

Red



#### Local Indicators

- 5 local indicators •
- Districts populate them with • analysis of progress from local data
- Qualitative & quantitative data •

#### **3 Performance Categories:** Met Not Met Not Met for 2+ years

Local Indicators must be reported to the local Board of Education and then to the State Department of Education

#### **Priority 1: Basic Conditions**

www.ousd.org

**Standard:** LEA annually measures its progress in meeting the Williams settlement requirements at 100% at all of its school sites, as applicable, and promptly addresses any complaints or other deficiencies identified throughout the academic year, as applicable.

- Number/percentage of misassignments of teachers of English Learners (ELs), total teacher misassignments, and vacant teacher positions in 2019-20: **224/230/20**
- Number/percentage of students without access to their own copies of standardsaligned instructional materials for use at school and at home: 0/0%
- Number of identified instances where facilities do not meet the "good repair" standard (including deficiencies and extreme deficiencies): 0

@OUSDnews

### **Priority 2: Implementation of Standards**

www.ousd.org

**Standard:** The local educational agency (LEA) annually measures its progress implementing state academic standards.

	Providing professional learning	Aligned instructional materials	Supporting staff in instructional delivery
English Language Arts	3	3	3
English Language Development	3	3	4
Math	3	3	3
Next Gen. Science Standards	3	3	3
History/Social Science	2	3	2

1 – Exploration and Research Phase; 2 – Beginning Development; 3 – Initial Implementation; 4 – Full Implementation; 5 – Full Implementation and Sustainability

@OUSDnews

### **Priority 2: Implementation of Standards**

www.ousd.org

**Standard:** The local educational agency (LEA) annually measures its progress implementing state academic standards.

	Implementation Progress		Support for Teachers & Administrators	
Career Technical Ed.	4	Identifying professional learning		
Health	3	needs of groups	3	
Physical Education	2	Identifying professional learning needs of individual teachers	3	
Visual & Performing Arts	2			
World Language	2	Providing support for teachers on standards not yet mastered	3	

1 – Exploration and Research Phase; 2 – Beginning Development; 3 – Initial Implementation;

@OUSDnews

4 – Full Implementation; 5 – Full Implementation and Sustainability

### **Priority 3: Parent and Family Engagement**

www.ousd.org

**Standard:** The LEA annually measures its progress in: (1) seeking input from parents in decision making and (2) promoting parental participation in programs; the LEA then reports the results to its local governing board at a regularly scheduled meeting and reports to stakeholders and the public through the Dashboard.

Building Relationships	
Developing the capacity of staff to build trusting and respectful relationships with families.	
Creating welcoming environments for all families in the community.	
Supporting staff to learn about each family's strengths, cultures, languages, and goals for their children.	2
Developing multiple opportunities for the LEA and school sites to engage in two-way communication between families and educators using language that is understandable and accessible to families.	

1 – Exploration and Research Phase; 2 – Beginning Development; 3 – Initial Implementation; 4 – Full Implementation; 5 – Full Implementation and Sustainability

### **Priority 3: Parent and Family Engagement**

**Standard:** The LEA annually measures its progress in: (1) seeking input from parents in decision making and (2) promoting parental participation in programs; the LEA then reports the results to its local governing board at a regularly scheduled meeting and reports to stakeholders and the public through the Dashboard.

Building Partnerships for Student Outcomes		
Providing professional learning and support to teachers and principals to improve a school's capacity to partner with families.	3	
Progress in providing families with information and resources to support student learning and development in the home.	3	
Implementing policies or programs for teachers to meet with families and students to discuss student progress and ways to work together to support improved student outcomes.	3	
Supporting families to understand and exercise their legal rights and advocate for their own students and all students.		
1 – Exploration and Research Phase; 2 – Beginning Development; 3 – Initial Implementation; 4 – Full Implementation; 5 – Full Implementation and Sustainability		

www.ousd.org f 🗹 🐻 🖸 @OUSDnews

### **Priority 3: Parent and Family Engagement**

**Standard:** The LEA annually measures its progress in: (1) seeking input from parents in decision making and (2) promoting parental participation in programs; the LEA then reports the results to its local governing board at a regularly scheduled meeting and reports to stakeholders and the public through the Dashboard.

Seeking Input for Decision Making	
Building the capacity of and supporting principals and staff to effectively engage families in advisory groups and with decision-making.	2
Building the capacity of and supporting family members to effectively engage in advisory groups and decision-making.	2
Providing all families with opportunities to provide input on policies and programs, and implementing strategies to reach and seek input from any underrepresented groups in the school community.	4
Providing opportunities to have families, teachers, principals, and district administrators work together to plan, design, implement and evaluate family engagement activities at school and district levels? – Exploration and Research Phase; 2 – Beginning Development; 3 – Initial Implementation 4 – Full Implementation; 5 – Full Implementation and Sustainability	

#### www.ousd.org 📑 🗹 🐻 🖸 @OUSDnews



**Standard:** The local educational agency (LEA) administers a local climate survey at least every other year that provides a valid measure of perceptions of school safety and connectedness, such as the California Healthy Kids Survey (CHKS), to students in at least one grade within the grade span(s) that the LEA serves (e.g., K-5, 6-8, 9-12).

#### California Healthy Kids Survey (CHKS)

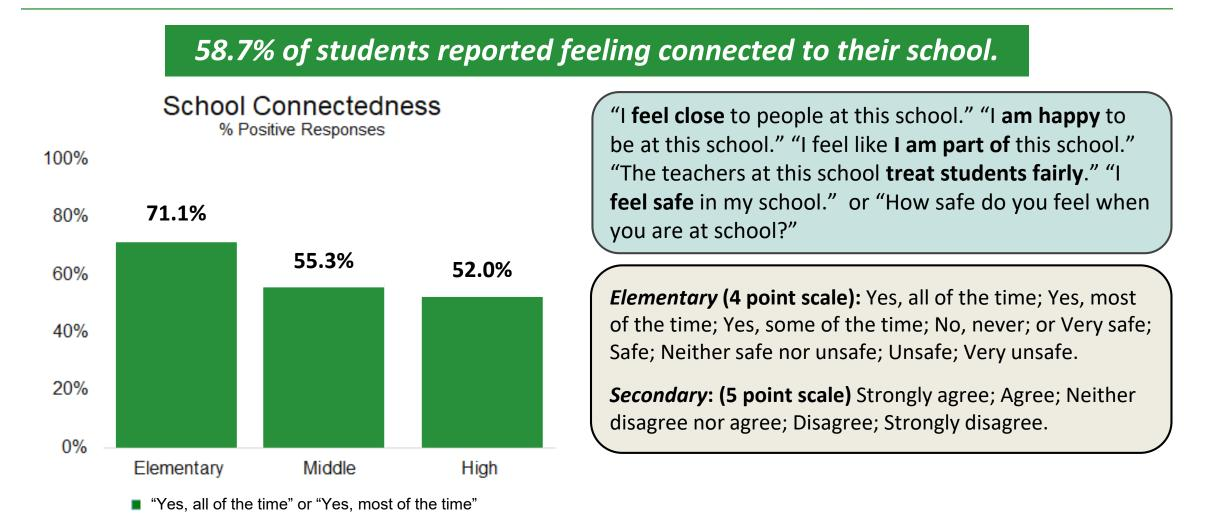
www.ousd.org

- Administered in 2019-20 to all students in grades 5-12
- District-wide student participation rate was 63.1%

• 47 schools had a student survey participation rate of 70% or higher

#### **Priority 6: School Climate**



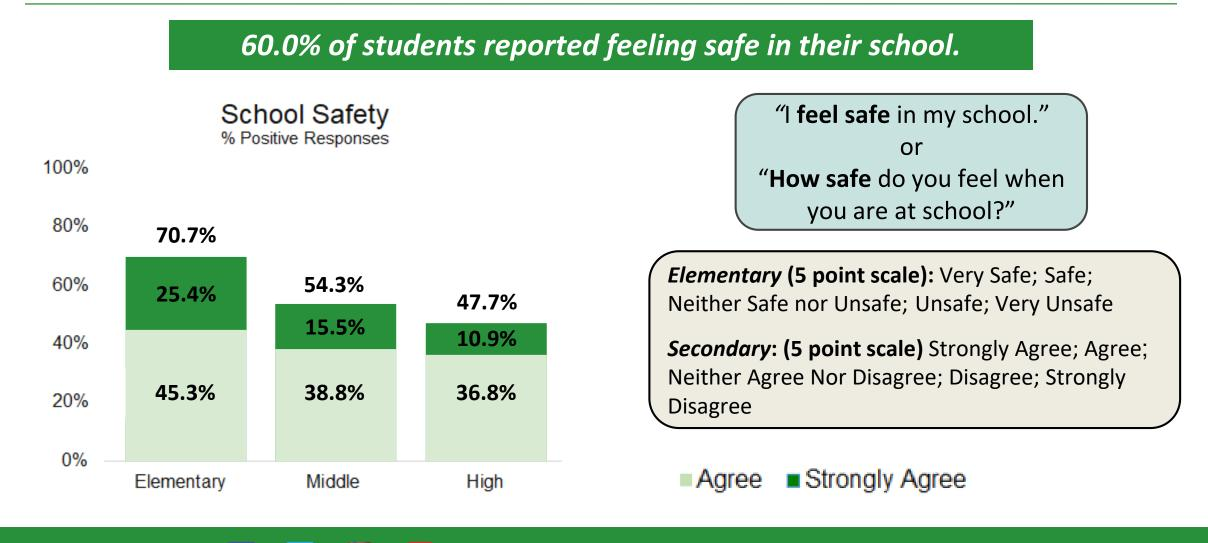


www.ousd.org 

#### **Priority 6: School Climate**

www.ousd.org





Identify the locally selected **measures or tools that the LEA is using to track** the extent to which all students have access to, and are enrolled in, a broad course of study.

- **Data dashboards** at ousddata.org include tools to track progress on key measures of student access to and enrollment in a broad course of study.
- **On-Track for A-G course completion:** Broad course of study for UC/CSU eligibility and for OUSD graduation (History-Social Studies, English, Math, Laboratory Science, Language Other than English, Visual & Performing Arts, and College Preparatory Electives. A, B, and G requirements can now be fulfilled through OUSD Office of Equity/African American Male Achievement-created Khepera curriculum courses.
- Linked Learning pathways including work-based learning, internships, and Career Technical Education.

@OUSDnews

- Universal Computer Science (grades 6-9)
- Ethnic Studies (grade 9)

www.ousd.org

• Graduate Capstone interdisciplinary research project

Using the locally selected measures or tools, summarize the **extent to which all students have access to**, and are enrolled in, a broad course of study.

- **A-G:** All students have access to the A-G course sequences.
- Linked Learning: All high schools and alternative schools offer at least one Linked Learning pathway.
- Universal Computer Science (grades 6-9): Offerings at all middle schools provide an introduction to computer science and help to prepare students for more advanced computer science/pathways in high school.
- Ethnic Studies (grades 9-10): Offerings increased from three to ten high schools over five years. In nine of these schools, Ethnic Studies is offered to <u>all</u> ninth or tenth graders.
- **Graduate Capstone:** Seniors at all comprehensive high schools participated. In 2019-20, two-thirds of Capstone projects were scored using a common rubric focused on research writing and oral presentation.

Given the results of the tool or locally selected measures, identify the **barriers** preventing the LEA from providing access to a broad course of study for all students.

- Funding constraints and staffing challenges mean that trade-offs are necessary, as schools cannot offer all courses and programs for all students.
- For the Graduate Capstone, while there is some inclusion of Career Technical Education skills in the Capstone Project, this is an area of learning for us as a district. In addition, the common rubrics provide data to raise district-wide awareness of what high quality research, writing, and presentation skills need to be, and also points to the need for schools to structure opportunities for students to develop and practice these skills before senior year.

What revisions, decisions, or **new actions** will or has the LEA implemented to ensure access to a broad course of study for all students?

- A-G: Continue to invest in work-based learning for students, which is frequently embedded in academic A-G courses.
- Linked Learning Pathways: Continue special efforts to increase participation of underrepresented student groups (e.g., foster youth).
- **Computer Science** in middle school will continue for all students.
- Ethnic Studies will continue to expand, with professional development and curricular supports for these teachers.
- **Graduate Capstone**: Provide recommendations on how schools can create master schedules to ensure high quality Capstone project experiences for all students.
- **Multilingual Education**: Continue to expand multilingual assessments to more schools, grade levels, and in new languages. Continue implementation of the dual language enrollment policy to ensure equitable access and language balances appropriate to program needs.

## **EVERY STUDENT THRIVES!**







Contact us for additional information [optional contact area] Phone: 510.555.5555 | Email: info@ousd.org

1000 Broadway, Suite 300, Oakland, CA 94607