Lighthouse Community **Charter School** (K-8) Renewal **Public Hearing** October 21, 2020

"I have been at Lighthouse since kindergarten. I'm in 8th grade now and getting excited for high school. Lighthouse has shown me Love since kindergarten. Our school cares about our work and our progress.

- Sasha, Lighthouse Class of 2025



# Lighthouse Community Charter School Our Mission and Results

Our mission is to prepare students for college and a career of their choice.

Lighthouse graduates are lifelong changemakers who realize their unique vision — rooted in their identity, knowledge, and skills — to create equity in their own lives and in the community, leading to a healthier, more joyful world.

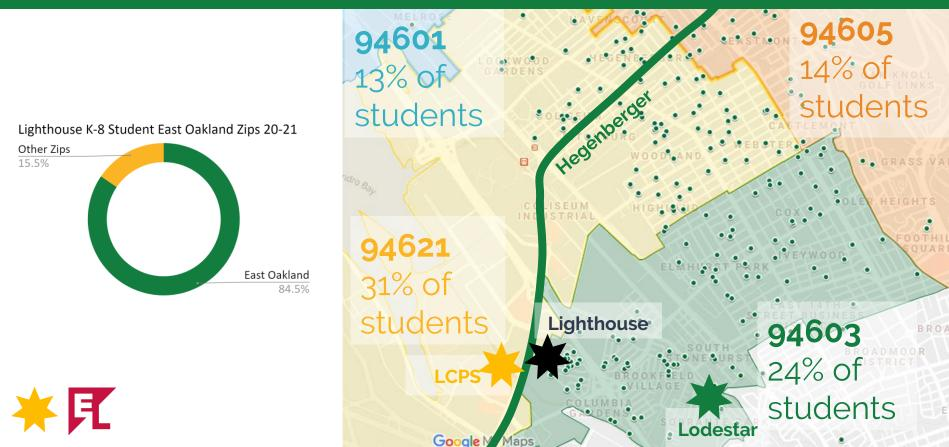


LCPS graduates low income students of color from college at  $\mathbf{4}\mathbf{X}$  the national average.

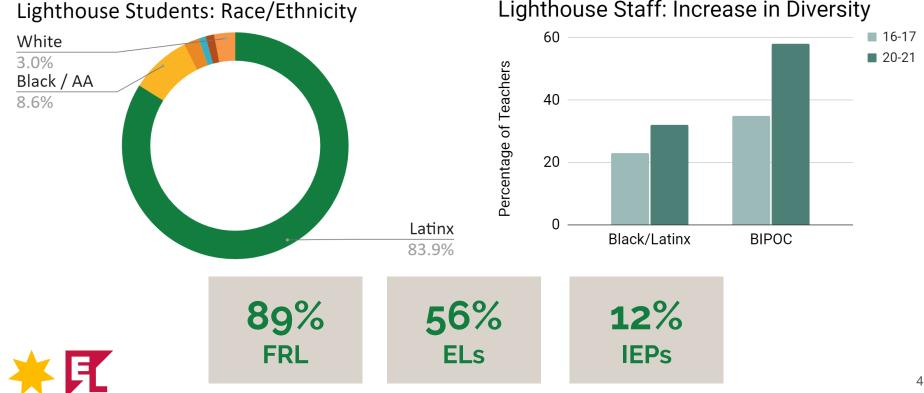


# **Rooted in East Oakland**

85% of students from East Oakland. 55% from 94603/94621 Zip Codes



## Lighthouse reflects the rich racial diversity of East Oakland



#### Lighthouse Staff: Increase in Diversity

#### K-12 School Preparing Students for College -

A sustainable model getting results in East Oakland

Lighthouse (K-8) and LCPS have established a sustainable, K-12, collegegoing community in East Oakland.



"My teachers at Lighthouse taught me to advocate for myself in college and beyond. Because of that, I got to know my professors and one of them offered me an internship at Just Cities. Now I have a job there."- Vanessa

**Oakland schools offering** the EL Curriculum.

Students enrolled K-8.



510

LCPS students are accepted to 4year Colleges and Universities.

44%

College graduation rate – 4X above national average

# Lighthouse 8th graders dramatically outperform OUSD Staying Power: Ready for high school and college

CAASPP Proficiency, Cohort Level Progress

Under AB 1505, Lighthouse is Middle Track — and deserving of a 5 year renewal:

- By the end of 8th grade in 2019, 53% were proficient in ELA and 39% in Math compared to 31% in ELA and 21% in Math at OUSD.
- In Math, outperformed state averages for all subgroups.
- Students are closer to meeting the standard than schools that they would otherwise attend.

|      | ELA % Proficient |     |     |     |     |     |     |
|------|------------------|-----|-----|-----|-----|-----|-----|
|      | Overall          | 3   | 4   | 5   | 6   | 7   | 8   |
| 2019 | 35%              | 33% | 33% | 25% | 22% | 40% | 53% |
| 2018 | 38%              | 32% | 33% | 20% | 26% | 55% | 53% |
| 2017 | 29%              | 19% | 10% | 20% | 41% | 47% | 27% |
| 2016 | 31%              | 9%  | 22% | 35% | 53% | 39% | 26% |

|      | Math % Proficient |     |     |     |     |     |     |
|------|-------------------|-----|-----|-----|-----|-----|-----|
|      | Overall           | 3   | 4   | 5   | 6   | 7   | 8   |
| 2019 | 33%               | 49% | 33% | 16% | 27% | 32% | 39% |
| 2018 | 27%               | 26% | 35% | 17% | 18% | 39% | 23% |
| 2017 | 23%               | 26% | 4%  | 24% | 39% | 29% | 15% |
| 2016 | 21%               | 21% | 19% | 20% | 13% | 17% | 34% |



# Lighthouse has a higher equity rating than OUSD for 8 of 10 student subgroups

Outpacing OUSD on the CA School Dashboard




| ELA        | Overall | African<br>American | Latinx | Low<br>Income | English<br>Learners | SWD    |
|------------|---------|---------------------|--------|---------------|---------------------|--------|
| Lighthouse | Orange  | Orange              | Orange | Orange        | Orange              | Red    |
| OUSD       | Orange  | Red                 | Orange | Red           | Red                 | Orange |

| Math       | Overall | African<br>American | Latinx | Low<br>Income | English<br>Learners | SWD    |
|------------|---------|---------------------|--------|---------------|---------------------|--------|
| Lighthouse | Yellow  | Orange              | Yellow | Yellow        | Yellow              | Yellow |
| OUSD       | Orange  | Red                 | Red    | Red           | Orange              | Orange |



#### A Strong Option for Oakland & District 7 OUSD's SPA shows Lighthouse's impact (CA Dashboard + CORE)

| Indicator              | 2016-17                          |        | 2017                             | 7-18   | 2018-19                         |         |
|------------------------|----------------------------------|--------|----------------------------------|--------|---------------------------------|---------|
|                        | SCHOOLWIDE                       | EQUITY | SCHOOLWIDE                       | EQUITY | SCHOOLWIDE                      | EQUITY  |
| ELA                    | Met                              | Met    | Met                              | Met    | Met                             | Met     |
| Math                   | Met                              | Met    | Met                              | Met    | Met                             | Met     |
| Suspensions            | Met                              | Met    | Met                              | Met    | Not Met                         | Not Met |
| Chronic<br>Absenteeism | N/A                              | N/A    | Met                              | Met    | Met                             | Met     |
| Total                  | <b>Met</b><br>(Met 100%; 6 of 6) |        | <b>Met</b><br>(Met 100%; 8 of 8) |        | <b>Met</b><br>(Met 75%; 6 of 8) |         |





# **Strong results for Black Students**

Black students at Lighthouse outperform their peers in OUSD and the State.





African American students outperformed student subgroup state averages in Math and ELA.



Lighthouse had 3rd highest growth in K-8 OUSD district and charter comparisons (CORE 18-19 SY)



Lighthouse had 7th highest growth in K-8 OUSD District and Charter comparisons (CORE 18-19 SY)

### Lighthouse Continuous Improvement Plan Values-aligned, data-driven actions to address ar<u>eas of growth.</u>

| <b>Rigorous Academics</b>   | Instructional Management   | School Climate  |  |
|---|--|---|--|
| <b>Fidelity to Curriculum</b><br>Eureka and Open Up (Math) and<br>EL Education (ELA).                                     | Leadership Development<br>through instructional rounds with<br>Instruction Partners to support<br>schoolwide practices and<br>protocols.           | <b>Restorative Justice</b> across all<br>grades with a focus to eliminate<br>disproportionate discipline data<br>for African American students<br>and students with disabilities.       |  |
| Interim Assessments and Data<br>Cycles 4x/year in partnership<br>with the Achievement Network<br>(ANET) in Grades 2 - 11. | Frequent Teacher Coaching to<br>support standards mastery,<br>student engagement and<br>demonstration of learning, and<br>positive school culture. | Attendance Playbook that<br>ensures every office manager,<br>dean of students, and family<br>engagement coordinator is<br>supporting chronically absent<br>students and their families. |  |



# Partnering with Community to Address Inequities

- Prioritizing enrollment and working with community partners to provide targeted programming to Oakland's unsheltered students.
- Partnering with the Oakland NAACP to address Dyslexia and early reading intervention.



### Charter Renewal During a Global Pandemic Love, Stability, and Academic Results

Lighthouse students are continuing to learn and thrive in spite of an assault on East Oaklanders by COVID, its economic effects, and the continued impacts of racial injustice.



"Food distribution is working wonderfully for my family. This is a major help for me as a single parent. And I sometimes pick up boxes of food for another family that doesn't have a car."-Veronica, Lighthouse Parent

#### **DISTANCE LEARNING BY THE NUMBERS**

**4.23 / 5** Family Satisfaction Rating 96.3%

Daily Attendance

12.2%

Students with Special Needs 22 Staff Members providing support to ELD/SWD

#### **Educational Equity and Parent Choice in East Oakland** A 5 year renewal is in the best interest of the community



Sandra and Jose chose Lighthouse for their children. The Cuevas family has been with Lighthouse since 2002.

- Equity imperative for our 510 Students and their families who want to access strong post-secondary options in a K-12 model.
- Lighthouse (K-8) meets the 5 year renewal criteria, has a plan underway to address areas in need of improvement, and leverages a sustainable organization with strong leadership.
- Please come and visit to see our school in action before November's Board Vote.