Lighthouse Community Charter High School

### Renewal Hearing November 2019

Shannon Wheatley, Chief Academic Officer Kelly Lara, Principal



### **OVERVIEW**

Charter Granted	2005
Renewed	2010 & 2015
WASC Accreditation	2009 & 2015
Graduates	443







## Impact

All In. In Oakland.



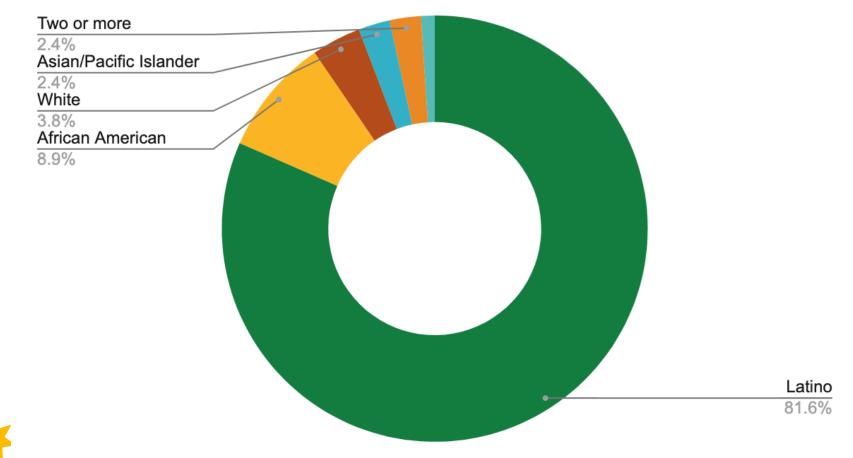


# The Class of 2019



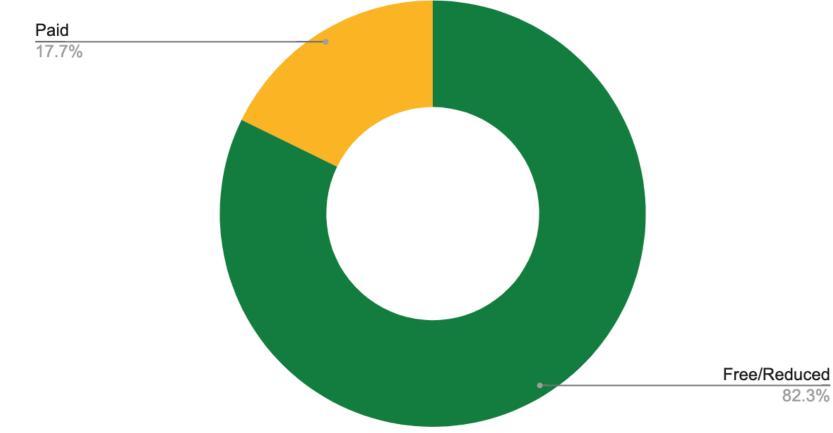


### Students by Race & Ethnicity



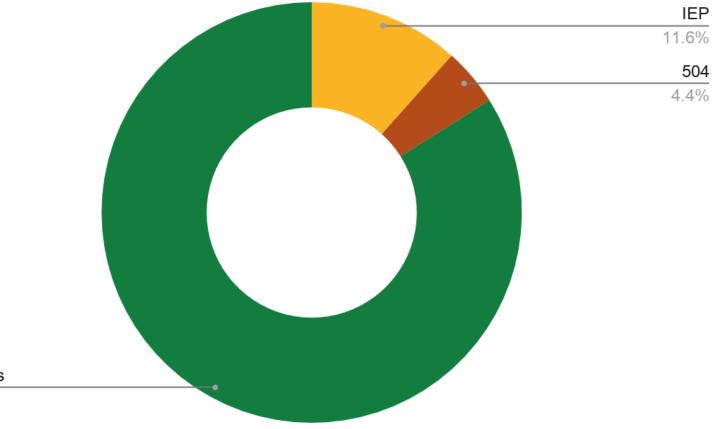
7

### Free/Reduced Lunch Count

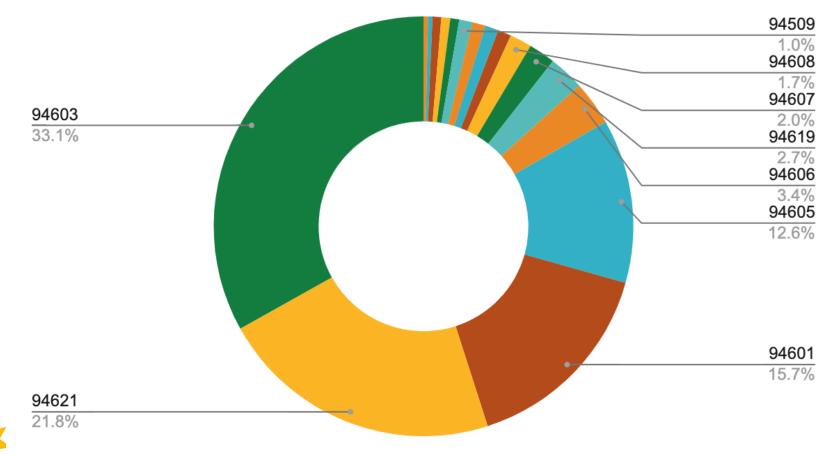


8

### Students with IEPs & 504 Plans



### Students by Zip Code

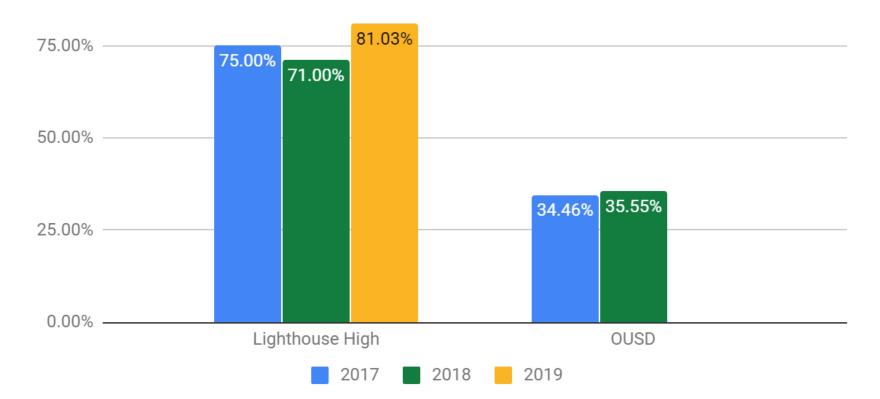


# **Graduation & College Matriculation/Completion Data**

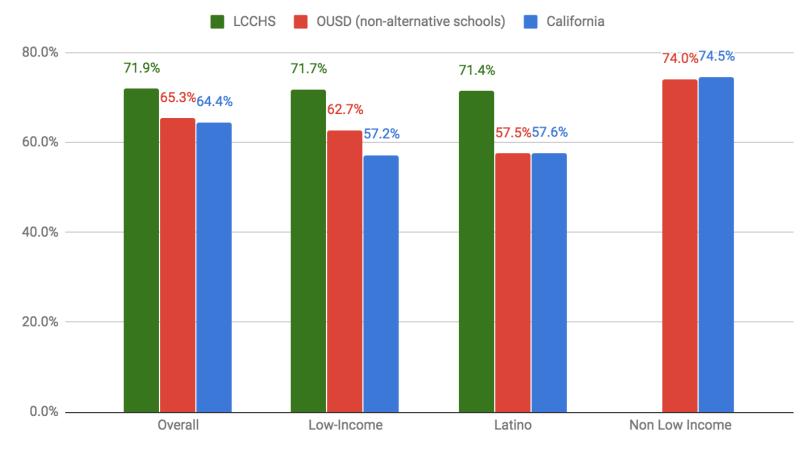


### Cohort A-G Graduation Rate, Classes of 2017-2019

100.00%



### College-Going Rates Comparison



### LCCHS graduates earning 4-year degrees

80%

60% 12% 2% 5% 8% 4% 52% 48% 40% -4%-6% 41% 40% 35% 35% 29% 20% 0% Class of 2009 Class of 2010 Class of 2011 Class of 2012 Class of 2013 Class of 2014 2009-2014 2-year degree 📒 Unconfirmed 📕 4-year degree



# All students, everyday.





# **QUALITY: All students, everyday.**

### **Instructional Program**

- $\circ$  A G courses
- Variety of Electives
- Honors Courses
- AP Spanish
- Students are required to take 4 years math and 3 years of lab science, new electives)
- CTE: Innovation and Design Pathway
- College and Career Program
- Student Advisory Program

### **Effective Instruction**

- Teacher Coaching
- Transformational Teaching Framework
- Weekly Professional Development
- Professional Learning Communities
- Robust Evaluation System





# **Ethnic Studies Program**





# **Product Innovation and Design Pathway**













## **CULTURE: All Belong.**

#### **STUDENTS**

#### **FAMILIES**

# • Crews focused on student belonging

- Counseling focused on student social emotional health and stress management
- Use of restorative practices
- Character development
- Clubs, sports, and after school programs

Student Surveys focus on hearing student feedback about school culture and classroom climates.

#### • Weekly Coffees for connection with each other, school staff, and input

- Family Learning Nights
- 4 x per year Student Led Conferences
- Family Leadership group

Parent Surveys focus on hearing feedback about quality of instruction and school experience. Biweekly coaching

STAFF

- meetings with managers
- Weekly Professional Development

 $\bullet$ 

- Collaboration with subject-alike peers
- Teacher Leadership
- Racial Affinity Groups

Staff surveys focus on staff engagement and satisfaction.

# Diversity, Equity, and Inclusion PD Focus

October PDI	January PDI	DEI Day!	April PDI
Asset-Based Language	Responding to Prejudice, Bias & Stereotypes	Building Alliances: Ally + Co-conspirator + Accomplice	Revisit DEI Commitments

# Student Council & Student Ambassadors





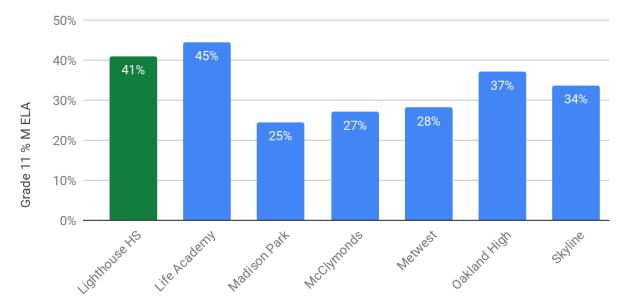


# **Areas for Improvement**



# SBAC - ELA District Comparisons - 2019

CAASPP ELA - 2019 MEET & EXCEED STANDARD

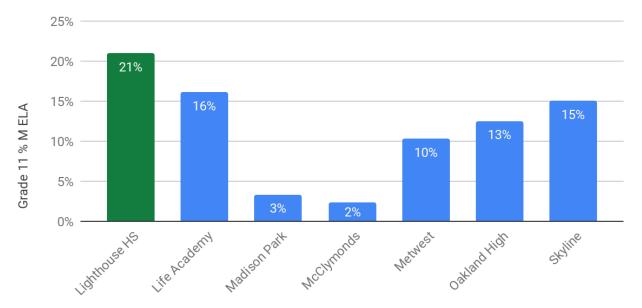




School

## SBAC - MATH District Comparisons - 2019

CAASPP Math - 2019 MEET & EXCEED STANDARD





School

## **Plans to Improve Overall Achievement**

### REFLECTION

- Students need intensive close reading instruction that builds college level reading skills.
- Students need support retaining math concepts, procedures, and processes as they advance through math classes.

### **ACTION PLAN**

- Engaged staff in cycle of inquiry around close reading strategies.
- Implement Reading & Math Intervention.
- Implement a progress monitoring system to assess for student mastery of skills and concepts and implement reteaching strategies when students struggle.



# **Plans to Improve Overall Achievement**

### REFLECTION

- Students need more intensive English and Social Studies Instruction
- Students want more access to a more diverse set of courses
- Students need increased experience preparing for SAT

### **ACTION PLAN**

- Implemented a new bell schedule to allow for separation of Humanities
- New bell schedule allows for increased number of electives
- Implemented PSAT for all and SAT class prep during after school hours



### **The Next Five Years**

Quality	Culture	Impact
All students, everyday.	All belong.	All In. In Oakland.
<ul> <li>Continued focus on rigorous curriculum implementation</li> <li>Addressing chronic absenteeism</li> <li>Seeking Gold certification of Pathway program</li> </ul>	<ul> <li>Continued racial equity work with staff and families</li> <li>Deepening student engagement via activities and college visits</li> <li>Continued listening to and engagement of staff</li> <li>Deepening family engagement by involving them in decision making</li> </ul>	<ul> <li>Addressing teacher shortage with partnership with Alder</li> <li>Increasing alumni engagement</li> </ul>