

SPSA Data Set

Life Academy of Health & Bioscience





Progress To Goals

2017-2018 Schoolwide Data

www.ousd.org 🚹 🗹 🐻 🖸 @OUSDnews



College Enrollment

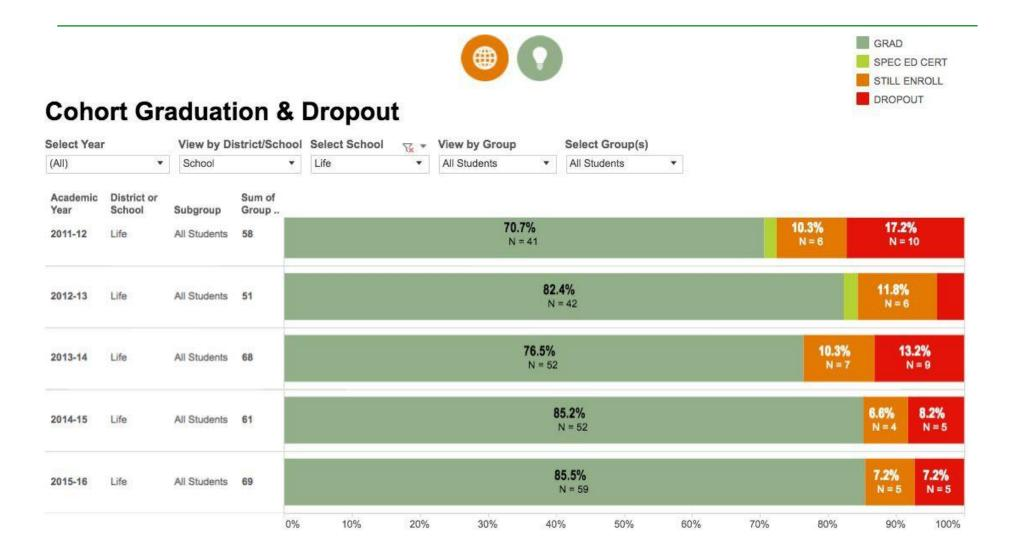
College Enrollment								
HS Grad Year	View by Dist/Schoo	/Pa Select Dist/Sch	ool 😨 🔻	View by Subgroup	Select Subgroup	2-year		
(All) 🔻	School	▼ Life	•	All Students 🔹	All Students 🔻	Not Enrolled		

HS Graduates Enrolling in College Within 1 Year of HS Graduation

Year of HS Grad Year	Select Dist/ School/Path		Total											
2012	Life	All Students	45	35.6% N = 16			22.2% N = 10		42.2% N = 19					
2013	Life	All Students	47	40.4% N = 19			31.9% N = 15		27.7% N=13					
2014	Life	All Students	53	35.8% N = 19				32.1% N = 17			32.1% N = 17			
2015	Life	All Students	55	41.8% N = 23			30.9% N = 17			27.3% N = 15				
2016	Life	All Students	62		37.1% N = 23			38.7% N = 24			24.2% N=15			
				0%	10%	20%	30%	40%	50% % of HS Gra	60%	70%	80%	90%	100%



Graduation Rate





On-Track/Off-Track Grade 10

On Track to Graduate





On-Track/Off-Track Grade 11

On Track to Graduate



Data was last updated on October 18, 2017. For more information about the data on this report, please contact Kevin Schmidke at kevin.schmidke@ousd.org.



Pathway

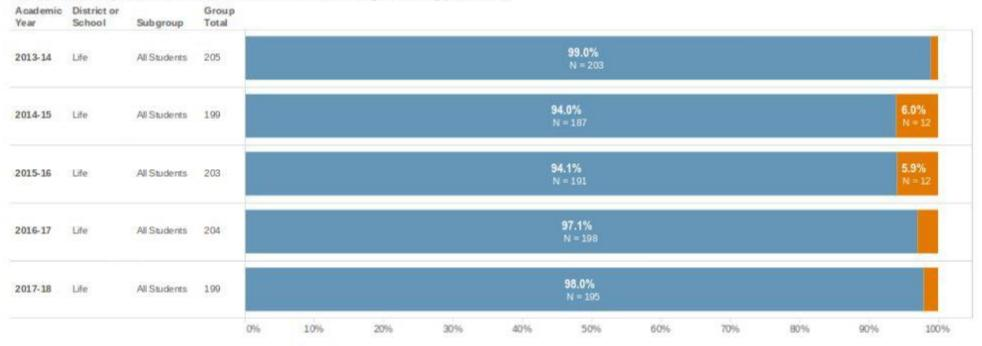
Pathway Enrollment

Pathway/SLC Enrollment

Non-Pathway

Select Select		View by	Select Transformed	View by	Select	
Academic Year Grade Level		District/School		Subgroup	Subgroup	
(Multiple values) *	(Multiple valu *	School •	Life 💌	All Students *	All Students 🔹	


Percent and Number of Students Enrolled in a Pathway - Grade(s) 10, 11, 12



17-18 SPSA Goals

FOCAL AREA	Long-Term Goal for 2020
Graduate Outcomes	We will maintain our baseline for graduation rate and 85% of the classes of 2017 and 2018 will graduate.
Post-Seconda ry Readiness	1) Formalize a alumni survey through which we gather information from students currently in college//career about skills gaps that have surfaced for them that we did not provdie opportunity for addressing at Life. 2) All students in grades 6-9 will grow their reading comprehension at minimum 1.5 years within one year.
Climate and Culture	1) 60% reduction in high school referrals. 40% reduction in middle school referrals. 2) An increase in graduation rate by 10% by the year 2019a culture and climate goal because these students who are off track and struggle behaviorally have a significant impact on whole school C&C, and because how we support our most struggling/vulnerable students is representative of the culture we hope to cultivate for all students 3) 75% of high school grade level teams have a unifying vision and goals that drive their collective work; are expertly facilitated toward this vision and goals; self report growth in relational trust.
Rigorous Academics	In grades 6-9, 35% of students currently reading multiple years below grade level grow 2+ years in reading level. The remaining 65% of students reading multiple years below grade level grow 1.5 years in reading. All students will show growth.
Pathway Development	We will develop a behavioral health course sequence for seniors that includes courses in AP Psychology as well as ap psychology 101 as a dual enrolled class.

18-19 SPSA Goals



EVERY STUDENT THRIVES!



00 Broadway, Suite 680, Oakland, CA 94607

www.ousdlorg f 🔽 🐻 🖸 @OUSDnews

Contact us for additional information [optional contact area] Phone: 510.555.5555 | Email: info@ousd.org