

## Superintendent's Report



Presented by Devin Dillon, Interim Superintendent

Presented to Board of Directors, OUSD

March 22, 2017

v3









#### **Our Vision**

OUSD students will find joy in their academic experience while graduating with the skills to ensure they are caring, competent, fully-informed, critical thinkers who are prepared for college, career, and community success.

#### I Am Oakland Unified

Our belief is that significant improvement in student outcomes is driven at the school level. Our every action centrally is in the service of one purpose: building quality community schools that prepare students for college, career, and community success.

#### **Our Mission**

Oakland Unified School District (OUSD) will build a Full Service Community District focused on high academic achievement while serving the whole child, eliminating inequity, and providing each child with excellent teachers, every day.











### Superintendent's Report

- Workplan Goal 2c:Special Education
- High School Network/Linked Learning Update











## Superintendent's Work Plan 2c.

March 22, 2017



Neena Bawa, Director of Schools Sondra Aguilera, Deputy Chief of Student Services











#### 2016-17 Superintendent Workplan: Deliverables

#### Sub-Goal 2c.

Support all schools in implementation of the District's Equity Policy & programs, specifically as it relates to outcomes for African American and Latino students, English Language Learners, and Students with Special Needs.







## **2c.** Cross Functional Workstreams

African American **Students** 

English Language Learners

Latino Students

Students with Special Needs



Central Policies and Structures









Programs



Engaged Community











#### 2c Framework

Priority 1: Policies and Structures	*	-Data Processes and Systems -Compliance
Priority 2: Programs for Equity		-Least Restrictive Environment -Continuum of Services
Priority 3: Culturally, Linguistically Responsive, & Inclusive Practices		-Professional Learning
Priority 4: Community Engagement	$\triangle$	-Community Engagement











# Special Education Context



- Council of Great City Schools Report: 11 recommendations on whole system alignment between general education and special education.
- Inequity: Quality of service, disparate caseloads between elementary and secondary, settlement agreements to families for overcrowded classrooms, providing other supports to classrooms when a teacher is over caseload, and quality of Individual Education Programs (IEPs).
- Increased referrals and students qualifying for Special Education (553 eligible initials August-January). Caseload overages in Resource and Special Day Classes.
- California Department of Education Oversight to assist with IEP compliance. Teachers are learning how to write quality IEPs.
- Fiscal Transparency: use of Non-Public Agencies and increased cost in Non-Public School services although reduced number of students in NPS settings.













#### **Priority 1: Data Processes and Systems**



- Complete integration between **Special Education Information** System (SEIS) and District **Student Information System** (AERIES). Continue to work with state on transition to a single State Data System (CALPADS).
- Timely and accurate accounting of students participating in Special Education Program.













## Priority 1: Improve Individual Education Program (IEP) Compliance and State Performance Indicators

- Graduation rates improving.
- California Department of Education stated improvement in IEP quality (February & March 2017 visit).

# Graduation Rates 80 69 69.25 70 46 40 30 20 10 0 2014 2015 2016





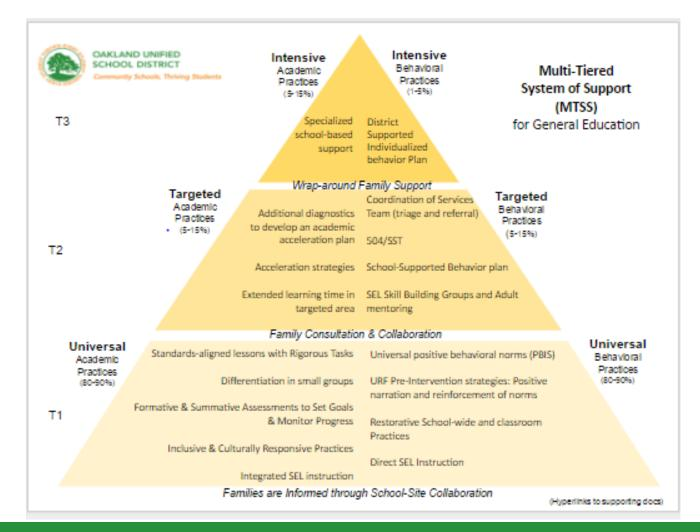








#### **Priority 2: Least Restrictive Environment Continuum of** Services: Multi Tiered System of Instruction
















#### **Priority 2: Least Restrictive Environment Continuum of**

**Services:** Inclusive Education Practices





It is the civil right of **every** student to meaningfully participate in general education classrooms and curricula with their age-group peers whenever appropriate. The inclusion educational setting teaches school staff, students, and community, the value of diversity, and provides an inclusive learning environment that prepares everyone involved for cooperative living in a diverse community.

Inclusive Practices are facilitated by a Special Educator and may have Special Education Support Staff assist in General Education classrooms. Inclusive Practices are offered in a variety of schools throughout the PreK-12 continuum and prioritizes serving students as close to their homes as possible. Decisions about appropriate student services are based on the specific needs of individual students reflected within each Individualized Education Program (IEP) designed by each IEP Team.











Inclusion Goal: 100% of schools receive training on how to support students in the least restrictive environment so students receive appropriate services at their home school.

#### 2016-2017

- -29 Schools received school based training to increase inclusive practices.
- -Central Office staff received a training on Inclusive practices, shared ownership, and necessary conditions for success across networks & departments.
- -Increasing inclusive practices and training to 15 new sites.
- -Updating Handbook to clarify Inclusive Practices approach.
- -Training will be extended to Community Advisory Committee (CAC) in May 2017.

#### 2017-2018

- -Continue Technical Support for 44 school sites
- -Train 30 schools in Inclusive Practices so they are prepared to transition into Inclusive approach.
- -Provide 2 training sessions to CAC: Fall and Spring.

#### 2018-2019

- -Continue Technical Support for 74 school sites
- -Train 30 schools in Inclusive Practices.
- -Provide 2 training sessions to CAC: Fall and Spring.













## **Priority 2: Least Restrictive Environment Continuum of Services:** Inclusive Practices





#### **Inclusion Highlights**

Students transitioning into Least Restrictive Environment.

- Coliseum College Prep Academy (CCPA)
- Bret Harte
- Encompass
- Castlemont









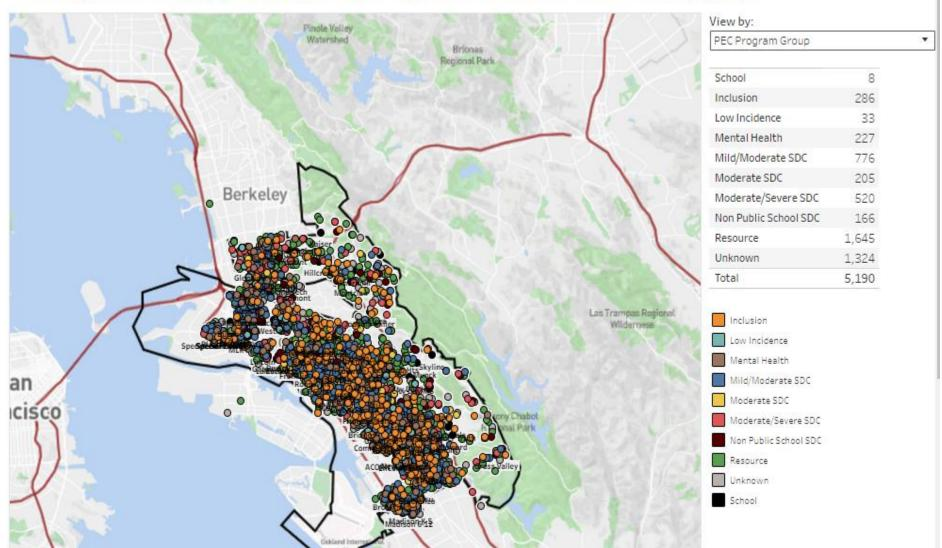




#### **Priority 2: Least Restrictive Environment Continuum of Services:**

Equitably Distribute Special Education Programs across Oakland

#### OUSD Special Education Programs for Exceptional Children 2016-17: All Students

















## Priority 2: Least Restrictive Environment (LRE) Continuum of Services: Equitably Distribute Special Education Programs across Oakland

- Research, Assessment, and Data (RAD) assisted us to map students and programs.
- Investigated ratios of teacher: students
- Utilizing Department funds to prioritize classrooms and resource program before central staffing.
- Request for Proposals Process underway to bring to life a Non-Public Schools opportunity.

Year	Total Students
12/2013	5,085
12/2014	5,288
12/2015	5,315
12/2016	5,458
3/2017	5,902 (SEIS)

Program	Percent over ratio
Resource Program	23%
SDC K-5	30%
SDC 6-8	28%
SDC 9-12	29%











## Priority 3: Professional Learning





- Professional Learning designed for new Special Education Educators, including partnership with New Teacher Support team;
- Monthly professional learning is shifting toward differentiated, job-alike cohorts and is often co-lead by classroom teachers;
- Instructional Support Staff are participating in on-line training to become Behavior Techs;
- Special Education Leadership began school walkthroughs to see how our programs are reaching intended outcomes;

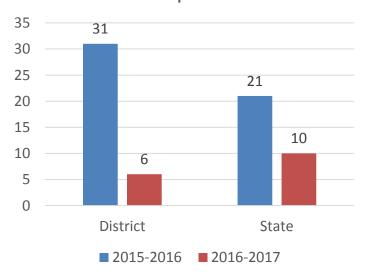




#### **Priority 4: Community Engagement**



#### **Complaints**



- Renew partnership with the Special Education Community Advisory Committee (CAC). CAC is lead by Co-Presidents; has an active Board including a student representative and meets regularly.
- Reduce number of parent complaints to District from 31 to 14. Currently at 6.
- Reduce the number of parent complaints to CA Department of Education from 21 to 10.
- Focus groups between April 2017-June 2017.











## **Every Student Thrives!**

The Pathway to Excellence!















## **Board of Education** Superintendent's Report

Linked Learning Pathway Development



Presented by Linked Learning High School Office March 22, 2017







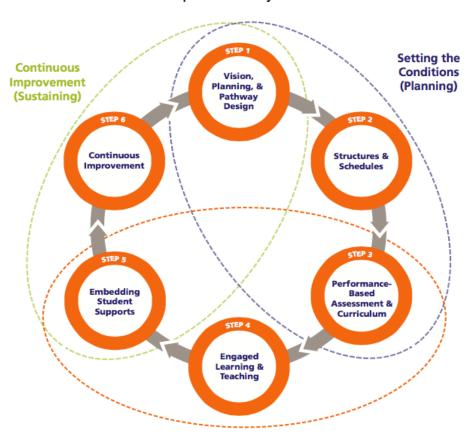




# Overview Pathway Design & Development



#### Six Steps to Pathway Success



Transforming Learning & Teaching (Implementing)

(adapted from ConnectEd: OPTIC Planning Phases)









#### Pathway Program of Study Template



A-G Academic Core Courses to meet UC/CSU

#### Vision of the Program-

What is the elevator pitch to engage, students, families, and teachers?

#### **CTE Program**

"linked" to
Academic Program,
Dual Enrollment,
Industry Certificates

What are **signature projects** that students do?

How is work based learning **integrated** into your academic program?

athway COP Meeting Time:	10th Grade Program Grade level meeting time:	11th Grade Program Grade level meeting time:	12th Grade Program Grade level meeting time:
Academic Core Student Cohort Integrity (Replace with course names linked to course descriptions)	English 10 Social Science Science	English 11 Social Science Science	English 12 Social Science Science
Math			
Technical Core/Theme (CTE Sequence) CTE Course Resources	[Link Course Description]	[Link Course Description]	[Link Course Description]
Dual Enrollment [Link to Dual Enrollment]			
Integrated Projects/ Common Performance Assessments	[Link to Integrated Project Folders]	[Link to Integrated Project Folders]	[Link to Integrated Project Folders]
Defenses or Capstones			Senior Seminar [Graduate Capstone
Other Courses / Electives			
Other Student Experiences post-session, intersession, rituals, lass trips, assemblies)			
Work Based Learning reference documents: VBL Continuum VBL Costs Calculator)	[Summary of Career Awareness WBL experiences] [Link to WBL Mapping Document]	[Summary of Career Exploration WBL experiences] [Link to WBL Planning Document]	[Summary of Career Preparation WB experiences] [Link to WBL Planning Document]









Student Leadership

## Linked Learning Pathway Development Readiness Rubric



Area	Criteria	Description	1	2	3	4
Vision &	Mission	<ul> <li>Proposal clearly states the vision of the school/pathway aligned to the Graduate Profile and clearly states the mission of the school/pathway</li> </ul>				
Equ	ity	<ul> <li>Pathway proposal describes how the pathway will address equity issues (demographics, achievement, all LCAP populations) both within the pathway, in the school, and across the district.</li> </ul>				
Pathway Theme	Industry and Career Outlook	Pathway aligns to industry and career areas that have high growth potential, high wage potential, and reflect student inferents and passions.     Evidence that the planning learn has neached out to potential industry pathress and communicated with them about the pathway theme and WBL experiences.				¥
	District Pathway Need in Region	Number of pathways within industry sector or themse in neighborhood/stahlicfs high school zones.     Distance that students would have to travel to gain access to pathway based on Live-Go data				
	CTE Scope and Sequence	The pathway has a clear sequence of CTE industry theme aligned courses that build from 9th through 12th grades at The pathway program of study aligns to similar pathways in the region and aligne for replicability and aligned support. Pathway offers nelevant Dust Errollmant courses and links to potential certificates or AA degree programs.				
	Staff Interest and Theme Expertise	There are current staff members with industry expertise and experience in area of thems, or a plan to secrut needed staff. There a legin literal in the thems among current staff entries. Pathway is right sized with 120 per cohort (4 pts.)64 (3 pts.).				
Instructional Plan	Curriculum Develop and Support Plan	Clear pian and theory of action for developing the curriculum, integrated projects, instructional strategies, and student supports measurely for successive supporting pathway development. Curriculum pian includes a performance assessment system aligned to the Graduate Capsitione. Has either internal coaching or a pathwiship with an organization to provide organic support, coaching and and curriculum development for the pathway.				
Engagement	Student, Parent and Community Interest	There is high interest based on both survey and focus groups from all statesholders.     Students across the dishird show high interest in that pathway and it disalely minors the fix of interest based on middle school survey and sentor eath survey data.				
	Site Visits and Research	Years of teachers have valids several different types of pathways both inside and outside of Oakland to understand best practices, program of study, curriculture, etc.     Pathway model is developed based on research of other designs.				

#### These are addressed in the Proposal:

- 1. Vision & Mission
- Equity (across all demographics & LCAP populations)
- 3. Pathway Theme
  - Industry and Career Outlook
  - District Pathway Need in Region
- 4. Instructional Plan
  - CTE Scope and Sequence
  - Staff Interest and Theme Expertise
  - Curriculum Development and Support Plan
- 5. Engagement
  - Student, Parent and Community Interest
  - Site Visits and Research



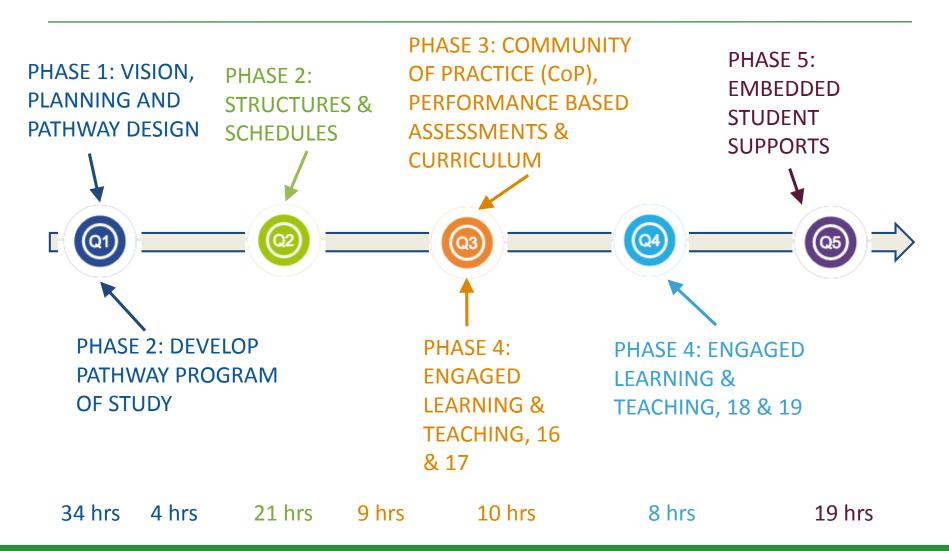






## OAKLAND UNIFIED SCHOOL DISTRICT Community Schools, Thriving Students

#### PATHWAY DEVELOPMENT TIMELINE





www.ousd.org





## New Pathway Development for 2017-18

School	Pathway	
Oakland Tech	Race, Policy, & Law - International Studies Pathway	
Madison Park Upper	Digital Design & Engineering Pathway  Two strands (Visual Design and Engineering) within one pathway (Design) in order to give students more choice	
Fremont	Consolidating 3 Pathways into 2 Pathways: Digital Media and Architecture and Construction and integrating the Newcomer Educational Support and Transition (NEST) Program	
Castlemont	In second year of design process of new pathway: Community Health Equity Academy	
McClymonds	Adding second pathway: <b>Business and Entrepreneurship Pathway</b> and <b>Engineering Pathway</b> as capstone of West  Oakland STEAM Corridor	









#### Measure N Evaluation



#### Participatory Action Research Evaluation (PARE)

- The PARE Team has been working to flesh out the PARE plan, roles, methodologies, and reporting formats.
- We have completed a PARE "One Pager" explanation of the PARE.
- We have developed partnerships with several Partners in the work:
  - The Student All City Council (ACC) that supports student engagement and student action research
  - The Gardner Center at Stanford to support some "short case study narratives" documentation and co-sponsor our 1st annual PARE "Summit"
  - David Fetterman, creator of Empowerment Evaluation, is an active Advisor for the PARE project
- Measure N Summit: June 14th, 2017 4:30-8:00













www.ousd.org









@OUSDnews

Contact us for additional information
Phone: 510.555.5555 | Email: info@ousd.org