
Community Day School



Middle School Graduates



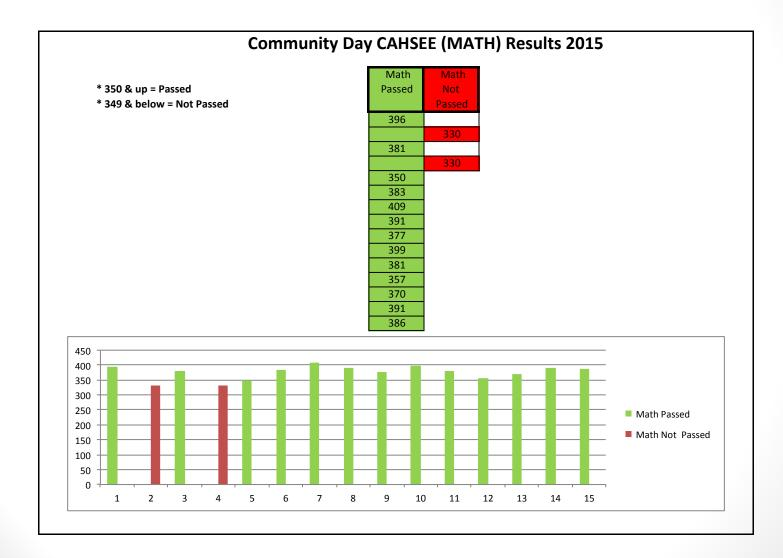
Small Group Instruction



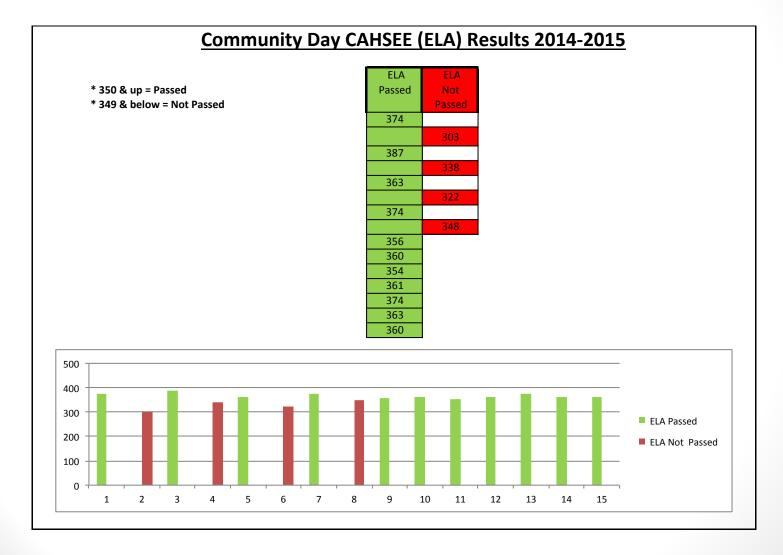
CAHSEE Results

			<u>CDS</u>	2015 C	AHSEE R	eport				
Student Name	ELA	Math	ELA	Math	ELA	Math	ELA	Math	ELA	Math
&	Passed	Passed	Not	Not	Waiting	Waiting	Not	Not	Focus	Focus
Grade			Passed	Passed	for Results	for Results	Taken	Taken	Strand	Strand
Student A/10	х	x								
Student B/6							х	х		
Student C/9							х	х		
Student D/9							х	х		
Student E/10			х	x					Writing Strat	Algebra 1
Student F/9							х	х		
Student G/11	x	x								
Student H/12	x	x								
Student I/9							х	х		
Student J/11					х	х				
Student K/10		x	х						Word Analy	
Student L/10	х	х								
Student M/12	x	x								
Student N/10			х	х					Writing Strat	Alg/Func
Student O/11		x	х						Writing Strat	
Student P/11	x					х				
Student Q/9							х	х		
Student R/9							х	х		
Student S/11	x	x								
Student T/10	x	x								
Student U/	x	х								
Student V/10	x	x								
Student W/9							х	х		
Student X/11		x			х					
Student Y/11					х	х				
Student Z/9							х	х		
Student AA/12		х	х						Word Analy	
Student BB/9							х	х		

CASHEE Math



CASHEE ELA



SRI Growth

	CDS S	RI Progress Rep	ort 2015		
		Current	Previous	Positive/Negative	Reading
Grade	Student	SRI Score	SRI Score	Movement	Grade Leve
10	Student CC	1236	1157	+79	At
6	Student DD	989	DNT	0	Above
9	Student EE	93	157	-64	Below
9	Student FF	786	815	-29	Below
10	Student GG	303	265	+38	Below
9	Studeent HH	636	DNT	0	1yr Below
12	Student II	1119	974	+145	Below
9	Student JJ	1024	1158	-134	1yr Below
10	Student KK	857	DNT	0	Below
12	Student LL	973	DNT	0	Below
10	Student MM	1193	1168	+25	Above
10	Student NN	715	794	-79	Below
11	Student OO	1062	1056	+8	Below
9	Student PP	998	DNT	0	Below
9	Student QQ	14	DNT	0	Below
11	Student RR	1086	841	+145	1yr Below
10	Student SS	995	847	+147	Below
12	Student TT	988	1009	-21	Below
10	Student UU	930	902	+28	Below
9	Student VV	548	617	-69	Below
11	Student WW	984	1040	-56	Below
11	Student XX	898	775	+123	Below
9	Student YY	681	611	+70	Below
12	Student ZZ	986	998	-12	Below
9	Student AAA	449	532	-83	Below

	SRI	Performance E		
Grade	Multiple Years	1 Year Below		
	Below Grade Level	Grade Level	At Grade Level	Above Grade Level
к	N/A	BR	BR to 789	190 and Above
1	BR	BR to 189	190 to 419	420 and Above
2	BR to 189	BR to 419	420 to 519	520 and Above
3	BR to 419	BR to 519	520 to 739	740 and Above
4	BR to 519	BR to 739	740 to 829	830 and Above
5	BR to 739	BR to 829	830 to 924	925 and Above
6	BR to 829	BR to 924	925 to 969	970 and Above
7	BR to 924	BR to 969	970 to 1009	1010 and Above
8	BR to 969	BR to 1009	1010 to 1049	1050 and Above
9	BR to 1009	BR to 1049	1050 to 1079	1080 and Above
10	BR to 1049	BR to 1079	1080 to 1184	1185 and Above
11/12	BR to 1078	BR to 1184	1185 to 1386	1387 and Above
egend:	DNT = Did Not Test	<u>BR</u> = Beginning R	leader	

After School Program Mural Artists



Check us out on http://ONews.me/2015/05/artisticcover-up-at-community-day/

Robotics Team

Check us out on the OUSD Districts ONews

 http://onews.me/2015/04/robot-battle-coming-up-forcommunity-day-team/

