

OAKLAND UNIFIED SCHOOL DISTRICT

**Community Schools, Thriving Students** 

## **GLENVIEW INTERIM SITE**

March 11, 2015 Mia Settles-Tidwell, Chief Operations Officer

VERSION 4 2.24.15

### **Board Policies Guiding our Work**



Asset Management Policy 7350 (2012) Section on Priority Order for Property Use

"Provide for temporary relocation of schools for major construction and modernization projects."



Community Engagement Policy 7155 (2014) *"For each major facilities project, the Superintendent shall ensure a community engagement process."* 

## Background

- Glenview Elementary will undergo a major 2-year construction project of its facilities 2016-2018 due to Seismic issues with the current building.
- Glenview students will need a "temporary" or "interim" site location during the major construction project.
- Two temporary or interim locations were considered in the community engagement process:

LAKEVIEW & SANTA FE SITES



## Background Continued...

- Community Engagement Process was led by Community Engagement Specialist- Heather Imboden
- An initial survey of the Glenview community priorities was administered in December 2014

  Proximity was identified as a primary value
- Different community perspectives about Santa Fe vs. Lakeview emerged



### Background Continued...

 Superintendent directed staff to design & engage in a more extensive community engagement process – December 2014 and January 2015:

A: Community Values Survey of staff and K-3 families with approx. 145 respondents (approx. 50% participation rate)

B: Two community forums to discuss and prioritize the value survey results with 60 participants

C: A site visit to both Lakeview and Santa Fe sites with approx. 75 Glenview Community members D: Cost Analysis of both site improvement needs

## **Glenview Engagement Findings**

A written report of the Glenview Community's preference for the **Santa Fe** Site based on the Community Engagement process findings was provided to the Superintendent January 2015 to inform his recommendation to the Board of Education.



## Santa Fe Community

- Santa Fe Community Action Network (Santa Fe CAN) Education Committee has a representative serving on the Glenview Interim Site Committee
- Superintendent has met with Santa Fe CAN members to discuss their interest in re-opening the Santa Fe School Site to serve that area of the community
- The Superintendent indicated an openness to receive proposals through a Call for Quality Schools process for an autonomous program at Santa Fe as early as the Fall of 2017

### Superintendent's Recommendation

During the 2016-2017 and 2017-2018 Open Enrollment Period, our Open Enrollment prioritization will be enacted for Glenview School located at Santa Fe in this order: Glenview Siblings (1<sup>st</sup>) priority, Glenview Neighborhood (2nd), Santa Fe Neighborhood (3rd), and General Lottery. No boundary changes are required, but identifying Santa Fe Neighborhood students as a priority in the Open Enrollment Process is established in this action.



### **Guiding Questions...**

- (1) How will this action impact other surrounding schools in the area?
- (2) How would this action be implemented?
- (1) What are the pros/cons of this action?

### **Glenview School Choice Data**

What were the first choices for kindergarten of families <u>living in</u> the Glenview attendance area **in 2014**?

First Choice School	Number	Percent
Glenview Elementary	31	44.29
Melrose Leadership		
Academy	6	8.57
Sequoia Elementary	5	7.14
Chabot Elementary	3	4.29
Cleveland Elementary	3	4.29
Joaquin Miller Elementary	3	4.29
La Escuelita Elementary	3	4.29
Manzanita SEED	3	4.29
Montclair Elementary	3	4.29
Bella Vista Elementary	2	2.86
Crocker Highlands		
Elementary	2	2.86
Garfield Elementary	2	2.86
Allendale Elementary	1	1.43
Kaiser Elementary	1	1.43
Peralta Elementary	1	1.43
Thornhill Elementary	1	1.43
Total	70	100

What were the first choices for kindergarten of families <u>living in</u> the Glenview attendance area **in 2013**?

First Choice School	Number	Percent
Glenview Elementary	54	52.43
Sequoia Elementary	11	10.68
Crocker Highlands Elementary	6	5.83
Montclair Elementary	5	4.85
Joaquin Miller Elementary	4	3.88
Franklin Elementary	3	2.91
Manzanita SEED	3	2.91
Thornhill Elementary	3	2.91
Chabot Elementary	2	1.94
Garfield Elementary	2	1.94
Hillcrest Elementary	2	1.94
Global Family	1	0.97
Greenleaf Elementary	1	0.97
Howard Elementary	1	0.97
Kaiser Elementary	1	0.97
Lincoln Elementary	1	0.97
Manzanita Community	1	0.97
Peralta Elementary	1	0.97
Redwood Heights Elementary	1	0.97
Total	103	100

### **School Choice**

# What were the first choices for kindergarten of families <u>enrolled in</u> Glenview **in 2014**?

First Choice School	Number	Percent
Glenview Elementary	55	76.39
Crocker Highlands		
Elementary	5	6.94
Chabot Elementary	3	4.17
Redwood Heights		
Elementary	3	4.17
Joaquin Miller Elementary	2	2.78
Cleveland Elementary	1	1.39
Hillcrest Elementary	1	1.39
Montclair Elementary	1	1.39
Sequoia Elementary	1	1.39
Total	72	100

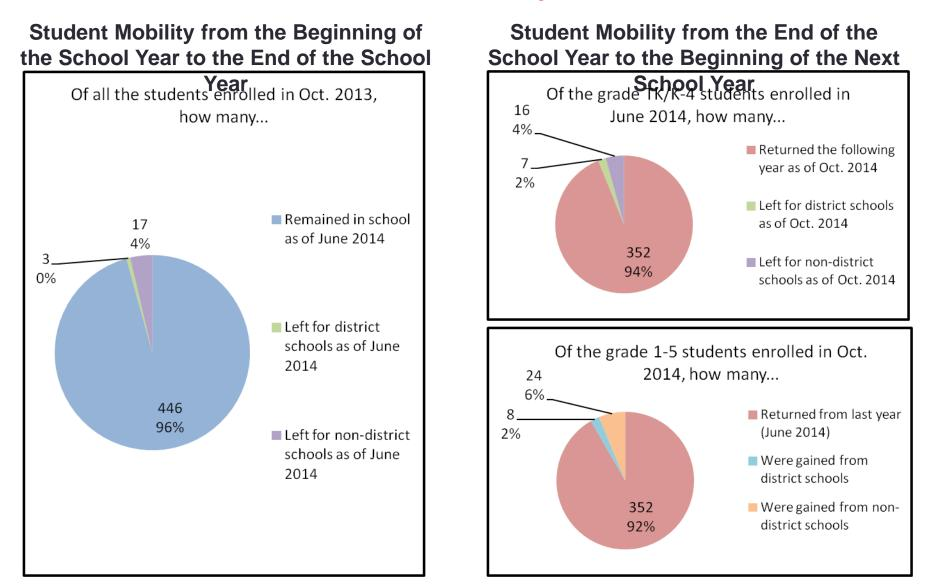
Of the 55 families who chose Glenview as their first choice, 30 of them live in the Glenview attendance

# What were the first choices for kindergarten of families <u>enrolled in</u> Glenview **in 2013**?

First Choice School	Number	Percent
Glenview Elementary	63	84
Lincoln Elementary	2	2.67
Redwood Heights Elementary	2	2.67
Sequoia Elementary	2	2.67
Cleveland Elementary	1	1.33
Crocker Highlands Elementary	1	1.33
Franklin Elementary	1	1.33
Hillcrest Elementary	1	1.33
Peralta Elementary	1	1.33
Thornhill Elementary	1	1.33
Total	75	100

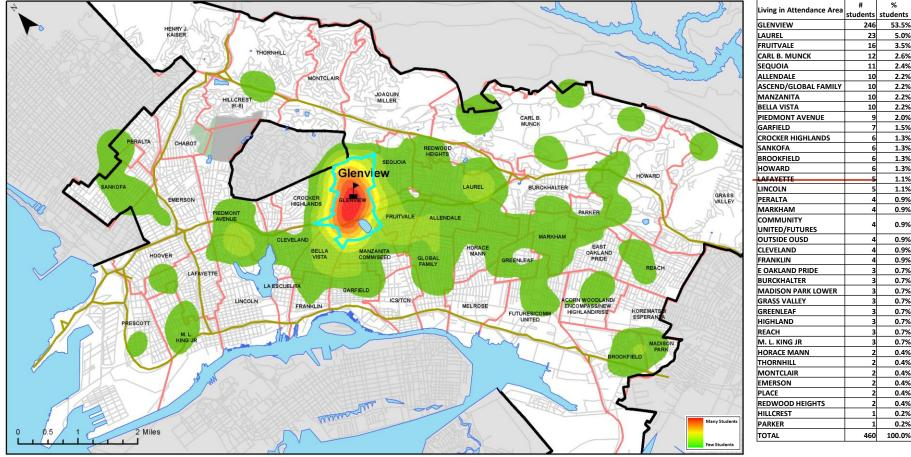
Of the 63 families who chose Glenview as their first choice, 39 of them live in the Glenview attendance

### **Glenview Student Mobility**





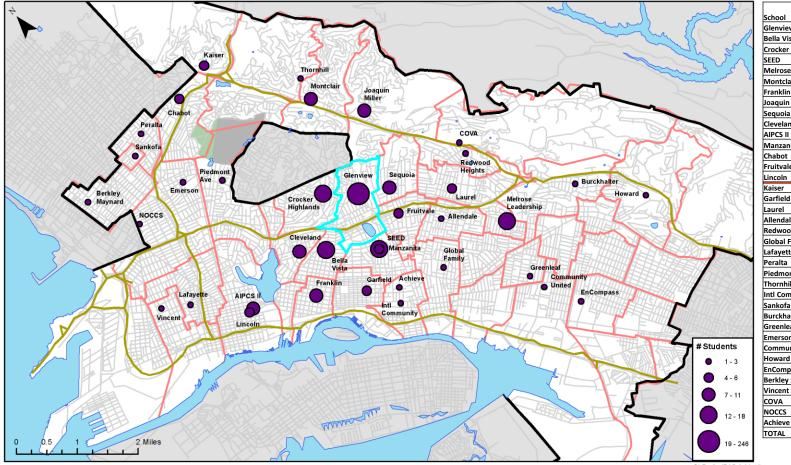
#### **Glenview Elementary K-5 Live/Go 2014-15:** Where Glenview K-5 students live



SLRadke/RAD 2.23.15



### Glenview Elementary K-5 Live/Go 2014-15: Where K-5 students living in Glenview attendance area go

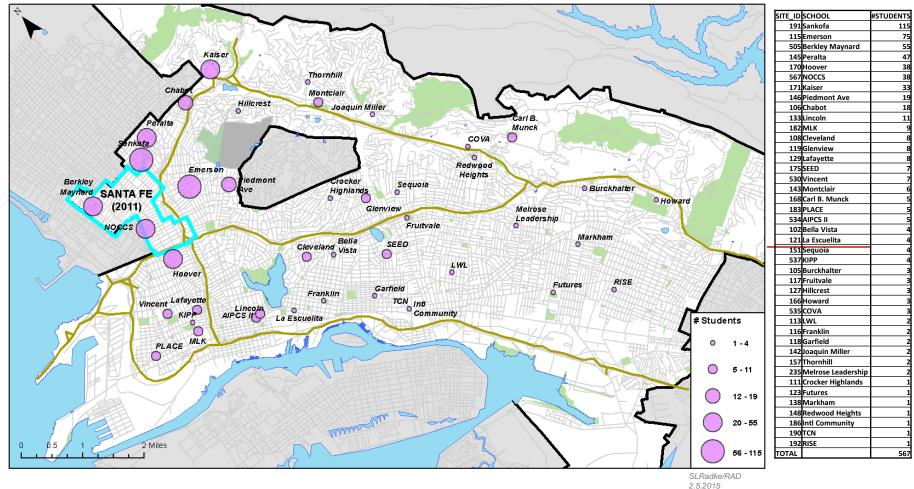


	#	%
School	1	Students
Glenview	246	58.6%
Bella Vista	18	
Crocker Highlands	14	3.3%
SEED	13	3.1%
Melrose Leadership	13	3.1%
Montclair	11	2.6%
Franklin	10	2.4%
Joaquin Miller	8	1.9%
Sequoia	8	1.9%
Cleveland	7	1.7%
AIPCS II	7	1.7%
Manzanita	6	1.4%
Chabot	5	1.2%
Fruitvale	5	1.2%
Lincoln	5	1.2%
Kaiser	5	1.2%
Garfield	4	1.0%
Laurel	4	1.0%
Allendale	3	0.7%
Redwood Heights	3	0.7%
Global Family	2	0.5%
Lafayette	2	0.5%
Peralta	2	0.5%
Piedmont Ave	2	0.5%
Thornhill	2	0.5%
Intl Community	2	0.5%
Sankofa	2	0.5%
Burckhalter	1	0.2%
Greenleaf	1	0.2%
Emerson	1	0.2%
Community United	1	0.2%
Howard	1	0.2%
EnCompass	1	0.2%
Berkley Maynard	1	0.2%
Vincent	1	0.2%
COVA	1	0.2%
NOCCS	1	0.2%
Achieve	1	0.2%
TOTAL	420	100.0%

SLRadke/RAD 2.23.15

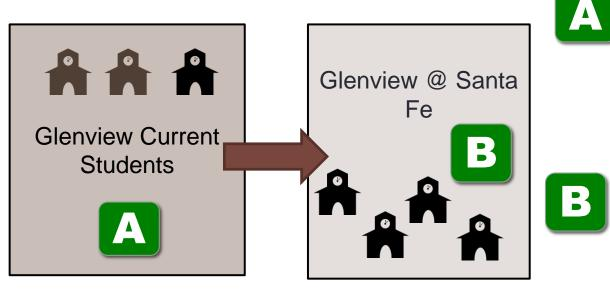
OAKLAND UNIFIED SCHOOL DISTRICT Community Schools, Thriving Students

## Schools attended by 2014-15 OUSD K-5 students living in Sante Fe attendance area



Top 4 District-Managed Sites Impacted by Action:(1) Sankofa(3) Peralta(2) Emerson(4) Hoover

#### **OPEN ENROLLMENT PRIORITIZATION**



Glenview Projected number of students for 15-16 & 16-17 @ 454 students K-5

Available space for students interested in attending Glenview @ Santa Fe is dependent upon the # of current Glenview students, Glenview siblings, and Glenview neighborhood

Open Enrollment Prioritization Process to fill remaining open projected spaces

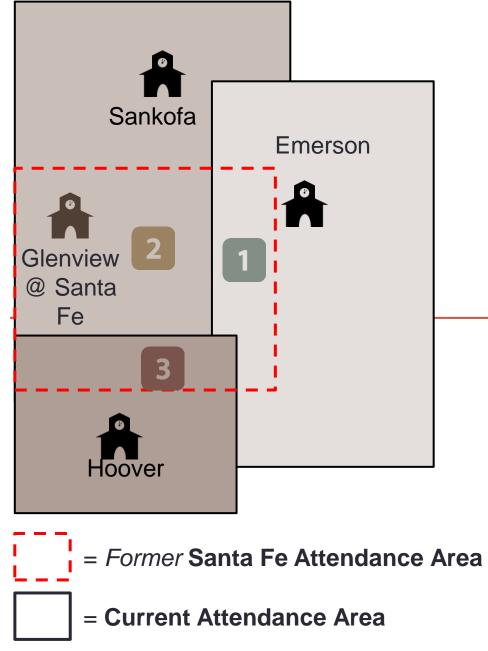
- (1) Glenview Siblings
- (2) Glenview Neighborhood
- (3) Santa Fe Applicant
- (4) General Lottery



#### **EXAMPLE: GLENVIEW @ SANTA FE OPEN ENROLLMENT PROCESS**

2

3



If #1 choice is current attendance area school *(Emerson in this example)*; application will receive attendance area priority for current school *(Emerson)* in assignment process.

- If #1 choice is Glenview @ Santa Fe; application will receive 3<sup>rd</sup> priority in assignment process after current Glenview student siblings & Glenview Neighborhood
- If **ALL** choices outside current attendance area, but choice is unavailable; current attendance area school will be default assignment *(Hoover in this example)*.

## Implications



- 1. Maintaining the enrollment in OUSD
- 2. Keeping the Glenview Community together and intact
- Recommendation informed by Glenview & Santa Fe Communities
- 4. Offer another quality option for students in the Santa Fe area



- Enrollment impacts to Sankofa & Slight impacts to Emerson & Hoover
- 2. Monitoring the enrollment of Glenview@ Santa Fe to avoid overcrowding once school site returns to Glenview new site



# **Every Student Thrives!**



OAKLAND UNIFIED SCHOOL DISTRICT

**Community Schools, Thriving Students**