Board Office Use: Legislative File Info.						
File ID Number	23-0104					
Introduction Date	1/24/2023					
Enactment Number						
Enactment Date						



## **Board Cover Memorandum**

To Measure G1 Districtwide Teacher Retention and Middle School Improvement Act

Oversight Commission

From Middle School Network

Meeting Date September 12, 2023

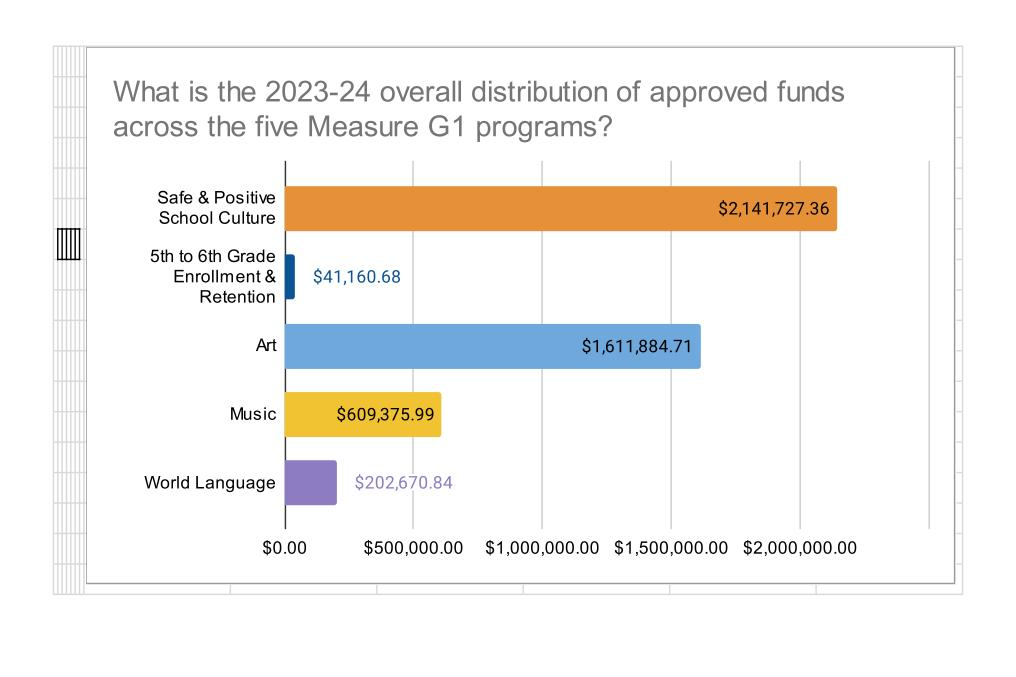
Subject Review and discussion of Measure G1 Dashboard 2023-24

**Ask of the** Review and discussion of Measure G1 Dashboard 2023-24 **Commission** 

**Discussion** Middle School Network is open to questions from the commission regarding the

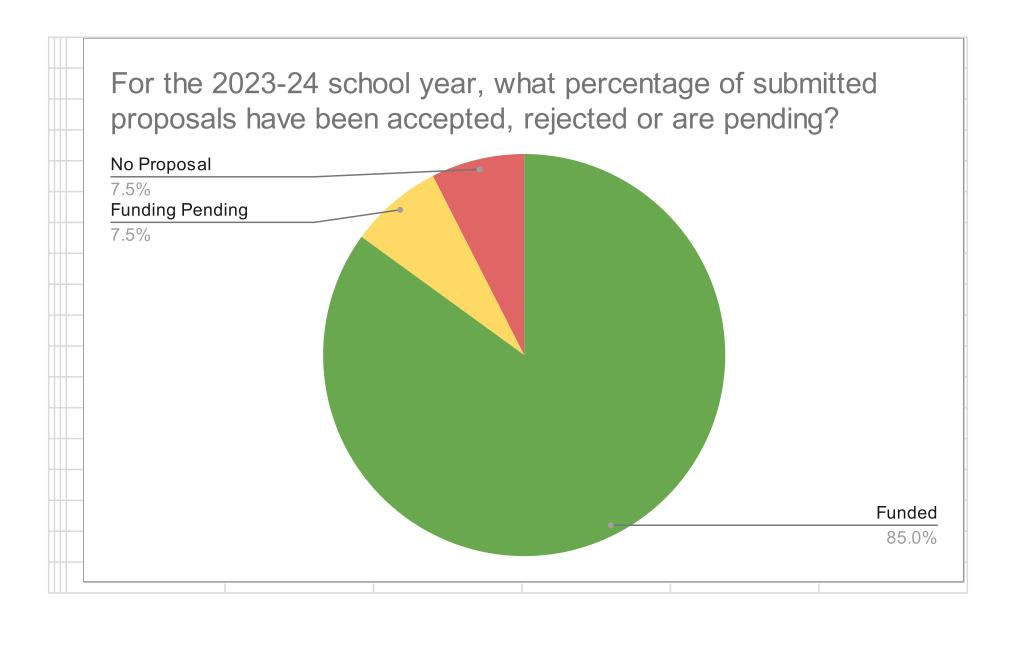
Review and discussion of Measure G1 Dashboard 2023-24.

Attachment(s) Draft of dashboard



Site Name	Program Type	Safe and Positive School Culture	Enrollment & Retention	Art	Music	World Language	TOTAL
AIPCSII	Charter	\$14,225.00	\$0.00	\$46,750.00	\$36,750.00	\$4,458.58	\$102,183.58
American Indian Public Charter School	Charter	\$12,060.96	\$0.00	\$47,250.00	\$38,250.00	\$3,000.00	\$100,560.96
Ascend Academy	Charter	\$92,724.72	\$0.00	\$0.00	\$0.00	\$0.00	\$92,724.72
Aspire Berkley Maynard Academy	Charter	\$72,872.50	\$0.00	\$0.00	\$0.00	\$0.00	\$72,872.50
Aspire Golden State College Preparatory Academy	Charter	\$120,000.00	\$0.00	\$3,000.00	\$6,373.75	\$0.00	\$129,373.75
Aspire Wilson (Lionel) College Preparatory Academy	Charter	\$25,160.66	\$0.00	\$83,016.26	\$0.00	\$0.00	\$108,176.92
Aurum Prep	Charter	\$30,750.00	\$174.56	\$29,300.00	\$4,250.00	\$24,050.00	\$88,524.56
Bay Area Technology School (Baytech)	Charter	\$5,000.00	\$5,000.00	\$58,697.87	\$0.00	\$0.00	\$68,697.87
Community School for Creative Education	Charter	\$10,732.94	\$0.00	\$20,300.00	\$0.00	\$4,352.00	\$35,384.94
Downtown Charter Academy	Charter	\$32,951.55	\$0.00	\$72,994.58	\$6,400.00	\$18,300.00	\$130,646.13
East Bay Innovation Academy (EBIA)	Charter	\$58,414.29	\$0.00	\$6,000.00	\$0.00	\$0.00	\$64,414.29
Envision Academy	Charter	\$0.00	\$0.00	\$44,010.85	\$0.00	\$0.00	\$44,010.85
KIPP Bridge Charter Academy	Charter	\$99,233.91	\$0.00	\$0.00	\$0.00	\$0.00	\$99,233.91
Lazear Charter	Charter	\$91,029.49	\$0.00	\$0.00	\$0.00	\$0.00	\$91,029.49
Lighthouse Community Charter	Charter	\$101,346.79	\$0.00	\$19,500.00	\$0.00	\$0.00	\$120,846.79
Lodestar Charter	Charter	\$107,699.34	\$3,600.00	\$2,000.00	\$2,000.00	\$1,000.00	\$116,299.34
Oakland Charter Academy	Charter	\$4,803.61	\$0.00	\$93,349.00	\$41,860.00	\$0.00	\$140,012.61
Oakland Military Institute (no plan submitted for 2023-24)	Charter	\$0.00	\$0.00	\$0.00	\$0.00	\$0.00	\$0.00
Oakland School for the Arts	Charter	\$23,305.18	\$0.00	\$0.00	\$11,642.69	\$0.00	\$34,947.87
Oakland Unity Middle School	Charter	\$59,552.22	\$0.00	\$0.00	\$0.00	\$0.00	\$59,552.22
Urban Montessori	Charter	\$18,398.54	\$0.00	\$0.00	\$0.00	\$0.00	\$18,398.54
Yu Ming (no plan submitted for 2023-24)	Charter	\$0.00	\$0.00	\$0.00	\$0.00	\$0.00	\$0.00
Bret Harte Middle	OUSD	\$140,145.48	\$32,560.68	\$77,277.67	\$0.00	\$0.00	\$249,983.83
Claremont Middle (Plan not approved as of 9/1/23)	OUSD	\$111,830.00	\$0.00	\$11,510.00	\$0.00	\$0.00	\$123,340.00
Coliseum College Prep Academy	OUSD	\$0.00	\$0.00	\$179,500.00	\$0.00	\$0.00	\$179,500.00
Edna Brewer Middle	OUSD	\$42,120.22	\$0.00	\$120,970.72	\$70,985.68	\$0.00	\$234,076.62
Elmhurst United	OUSD	\$315,494.06	\$0.00	\$61,000.00	\$9,401.51	\$54,685.34	\$440,580.91
Frick United	OUSD	\$27,037.00	\$0.00	\$0.00	\$37,096.00	\$109,895.92	\$174,028.92
Greenleaf TK-8 (Plan not approved as of 9/1/23)	OUSD	\$12,000.00	\$0.00	\$91,422.51	\$0.00	\$0.00	\$103,422.51
Hillcrest K-8	OUSD	\$0.00	\$0.00	\$0.00	\$0.00	\$6,979.00	\$6,979.00
Life Academy	OUSD	\$81,347.69	\$0.00	\$21,218.30	\$0.00	\$0.00	\$102,565.99
Madison Park Academy	OUSD	\$27,499.15	\$0.00	\$141,008.16	\$0.00	\$0.00	\$168,507.31

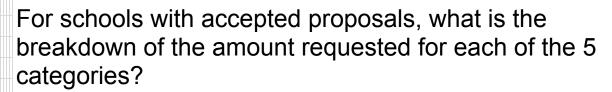
Site Name	Program Type	Safe and Positive School Culture	Enrollment & Retention	Art	Music	World Language	TOTAL
Melrose Leadership Academy	OUSD	\$59,772.98	\$0.00	\$0.00	\$0.00	\$0.00	\$59,772.98
Montera Middle	OUSD	\$0.00	\$0.00	\$0.00	\$203,755.22	\$0.00	\$203,755.22
Roosevelt Middle	OUSD	\$158,148.58	\$0.00	\$16,785.40 [1]	\$11,785.40	\$0.00	\$186,719.38
Sojourner Truth (no plan submitted for 2023-24)	OUSD	\$0.00	\$0.00	\$0.00	\$0.00	\$0.00	\$0.00
United for Success Academy	OUSD	\$61,692.00	\$0.00	\$152,658.34	\$16,284.17 [2]	\$0.00	\$230,634.51
Urban Promise Academy	OUSD	\$103,530.00	\$0.00	\$1,136.57 [3]	\$116,791.57	\$0.00	\$221,458.14
West Oakland Middle	OUSD	\$32,035.00	\$0.00	\$78,000.77	\$0.00	\$0.00	\$110,035.77
Westlake Middle	OUSD	\$0.00	\$0.00	\$157,091.21	\$0.00	\$0.00	\$157,091.21
TOTAL		\$2,152,913.86	\$41,335.24	\$1,635,748.21	\$613,625.99	\$226,720.84	\$4,670,344.14
TOTAL FOR ALL SCHOOLS		Safe and Positive School Culture	Enrollment & Retention	Art	Music	World Language	TOTAL
		\$2,141,727.36	\$41,160.68	\$1,611,884.71	\$609,375.99	\$202,670.84	\$4,606,819.58

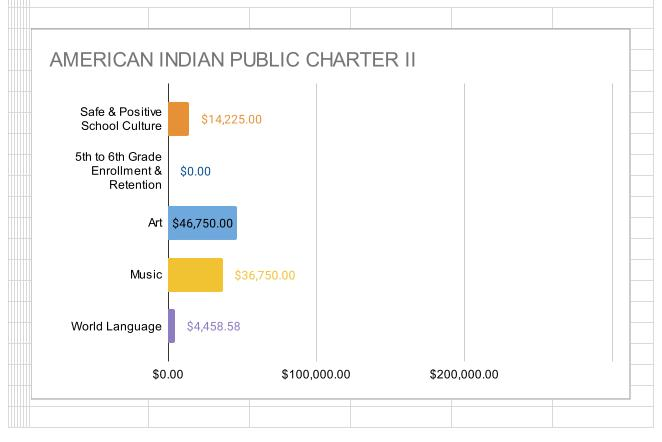


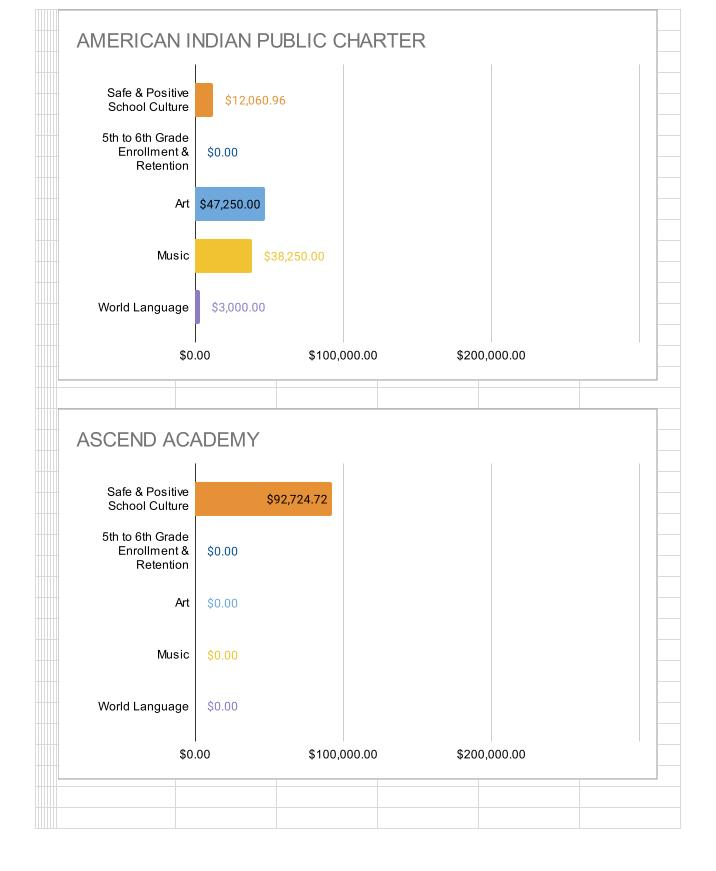
## For the 2023-24 school year, what is the status of each school's proposal?

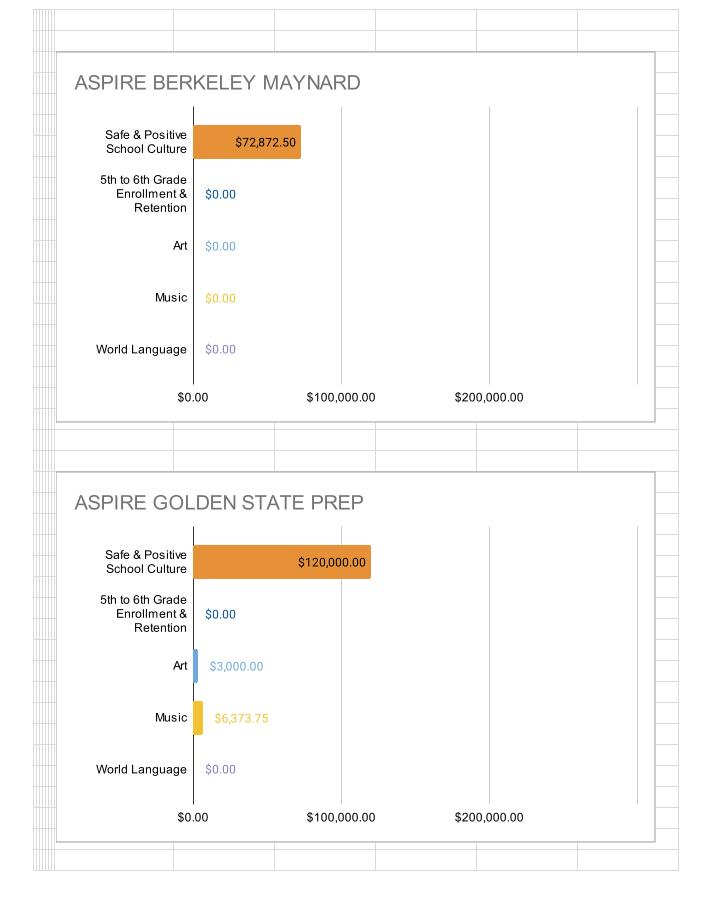
oudii odiiodi o pi op	each schools proposal:							
	School Governing Board	Funding Status						
AIPCSII	Charter	Approved						
American Indian Public Charter School	Charter	Approved						
Ascend Academy	Charter	Approved						
Aspire Berkley Maynard Academy	Charter	Approved						
Aspire Golden State College Preparatory Academy	Charter	Approved						
Aspire Wilson (Lionel) College Preparatory Academy	Charter	Approved						
Aurum Prep	Charter	Pending						
Bay Area Technology School (Baytech)	Charter	Approved						
Community School for Creative Education	Charter	Approved						
Downtown Charter Academy	Charter	Approved						
East Bay Innovation Academy (EBIA)	Charter	Pending						
Envision Academy	Charter	Approved						
KIPP Bridge Charter Academy	Charter	Approved						
Lazear Charter	Charter	Approved						
Lighthouse Community Charter	Charter	Approved						
Lodestar Charter	Charter	Approved						
Oakland Charter Academy	Charter	Approved						
Oakland Military Institute (no plan submitted for 2023-24)	Charter	No Proposal						
Oakland School for the Arts	Charter	Approved						
Oakland Unity Middle School	Charter	Approved						
Urban Montessori	Charter	Approved						
Yu Ming (no plan submitted for 2023-24)	Charter	No Proposal						
Bret Harte Middle	OUSD	Approved						
Claremont Middle (Plan not approved as of 9/1/23)	OUSD	Pending						
Coliseum College Prep Academy	OUSD	Approved						
Edna Brewer Middle	OUSD	Approved						
Elmhurst United	OUSD	Approved						
Frick United	OUSD	Approved						
Greenleaf TK-8 (Plan not approved as of 9/1/23)	OUSD	Pending						
Hillcrest K-8 (no plan submitted for 2023-24)	OUSD	No Proposal						
Life Academy	OUSD	Approved						
Madison Park Academy	OUSD	Approved						
Melrose Leadership Academy	OUSD	Approved						
Montera Middle	OUSD	Approved						
Roosevelt Middle	OUSD	Approved						
Sojourner Truth (no plan submitted for 2023-24)	OUSD	No Proposal						
United for Success Academy	OUSD	Approved						

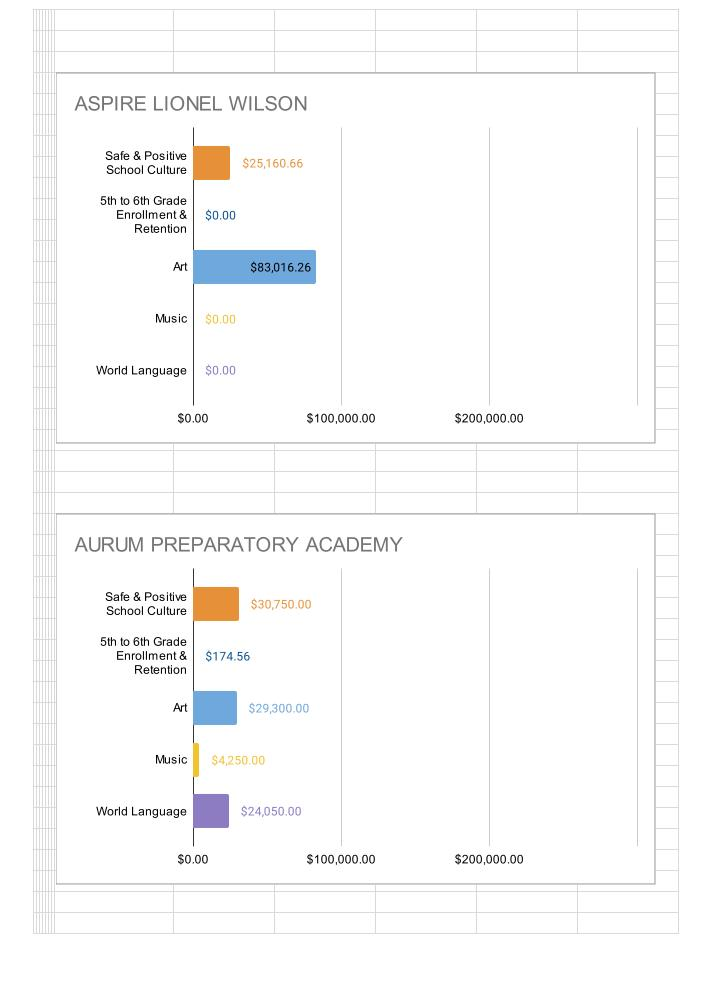
Urban Promise Academy	OUSD	Approved
West Oakland Middle	OUSD	Approved
Westlake Middle	OUSD	Approved

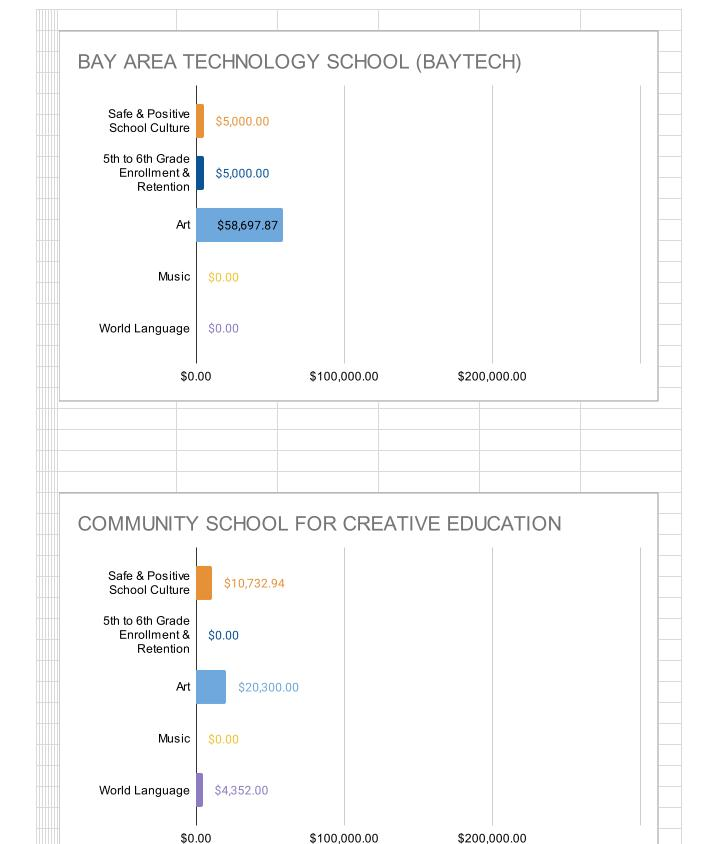


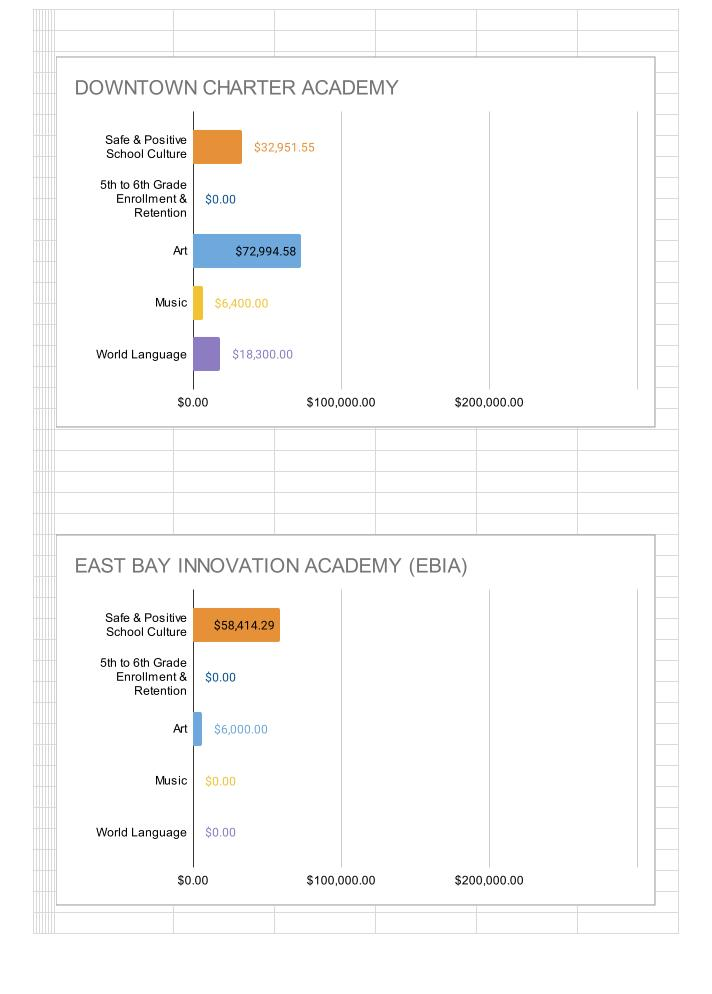


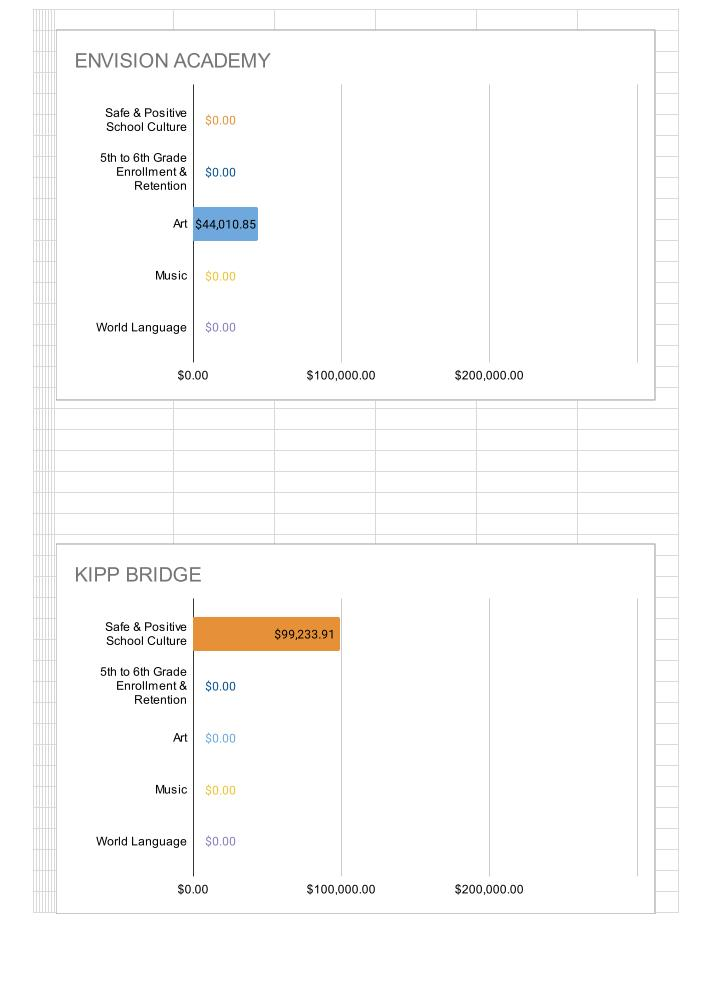


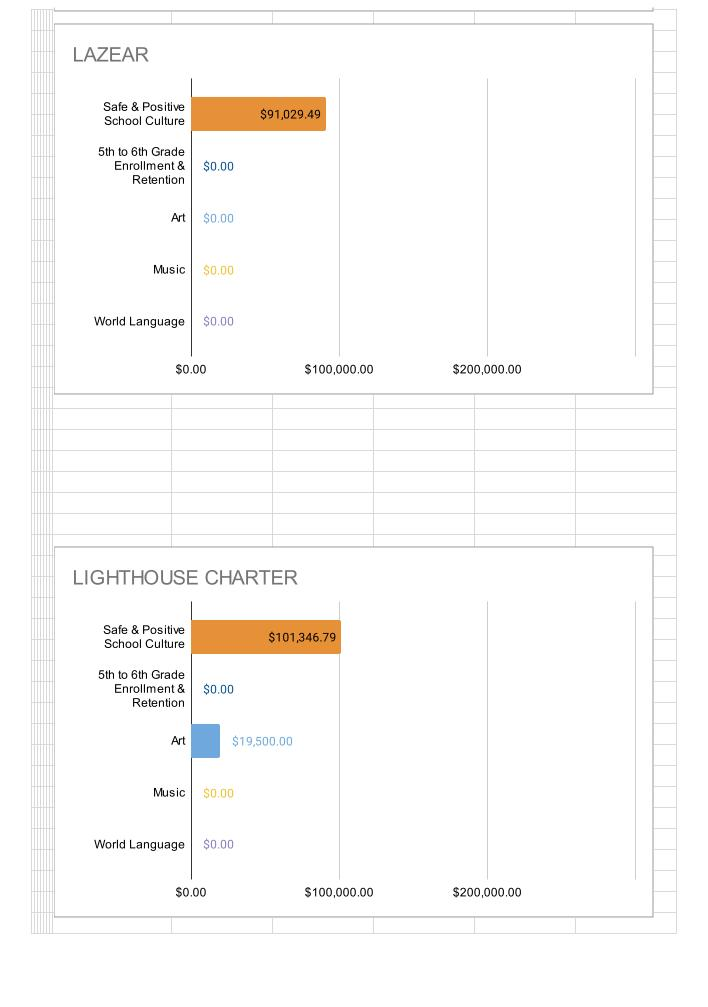


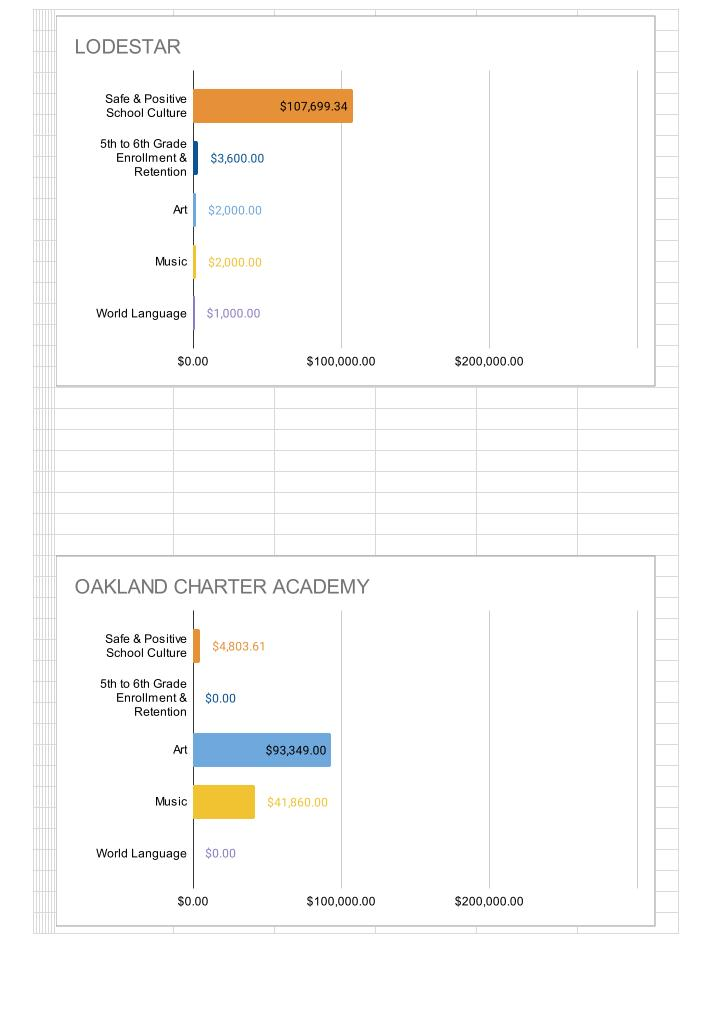


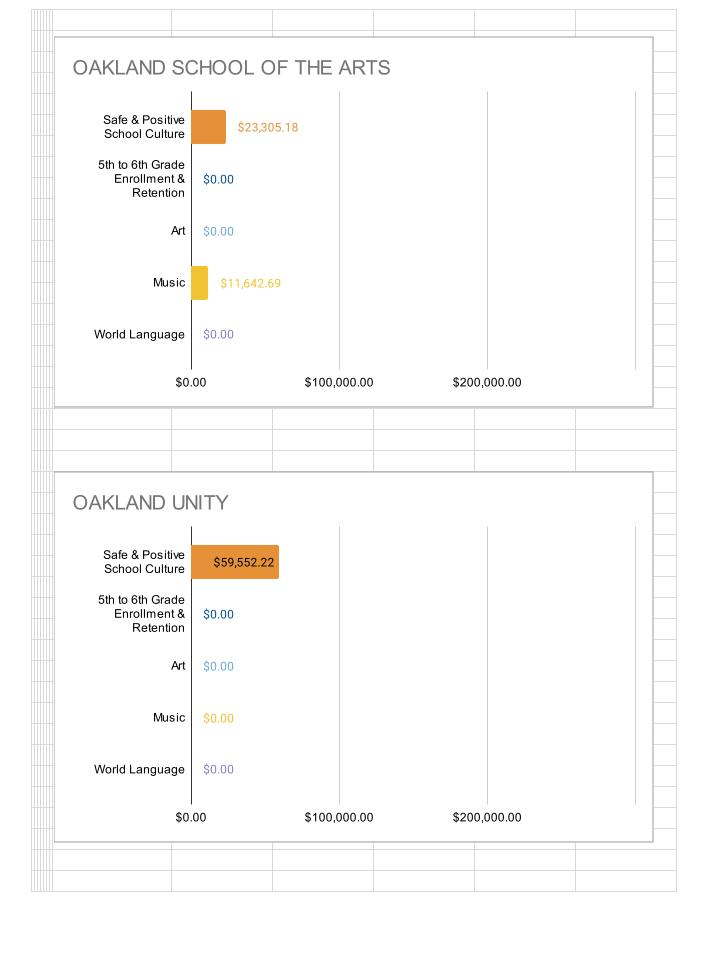


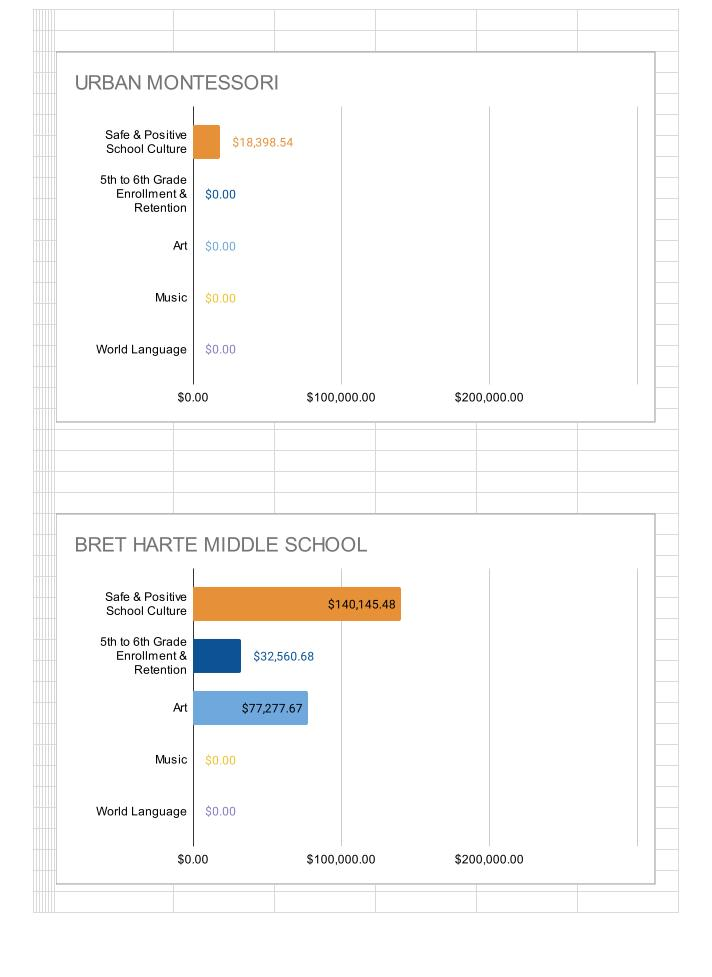


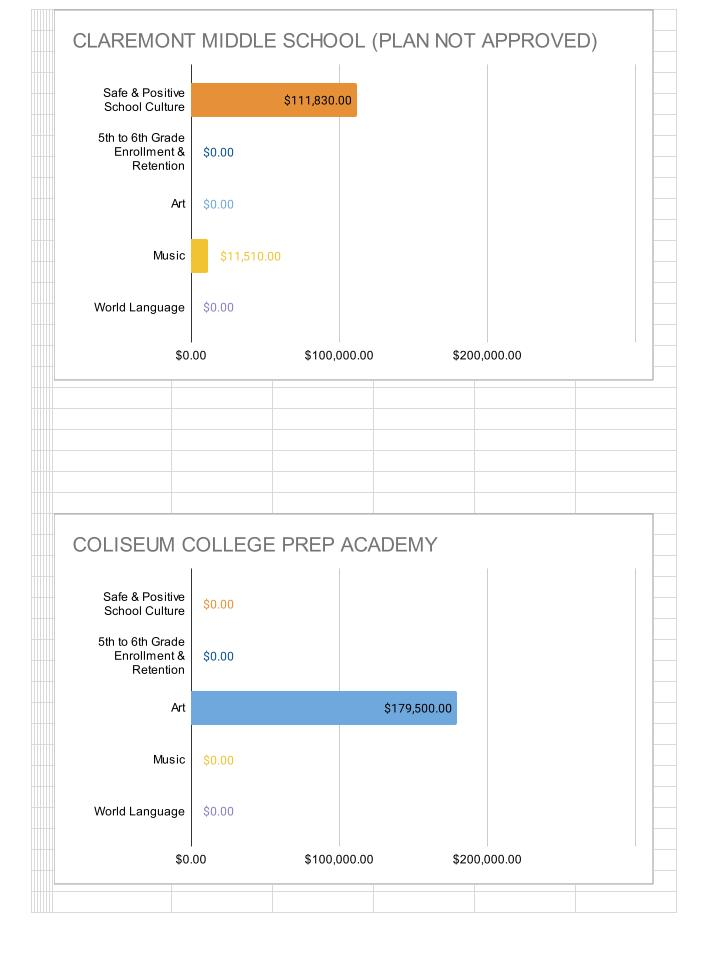


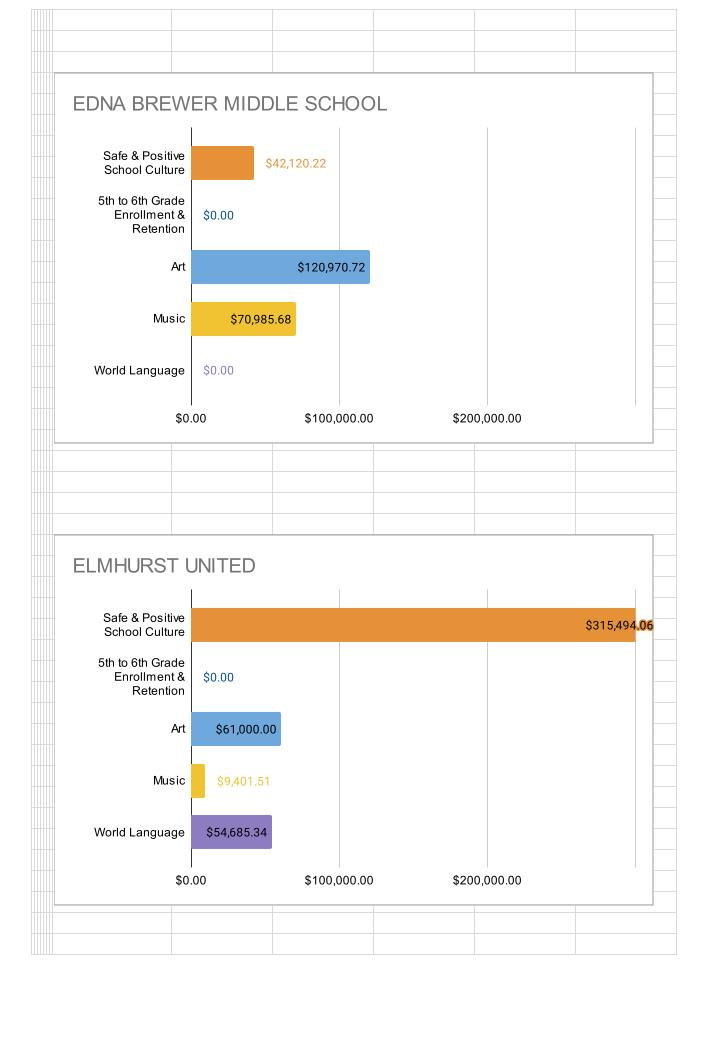


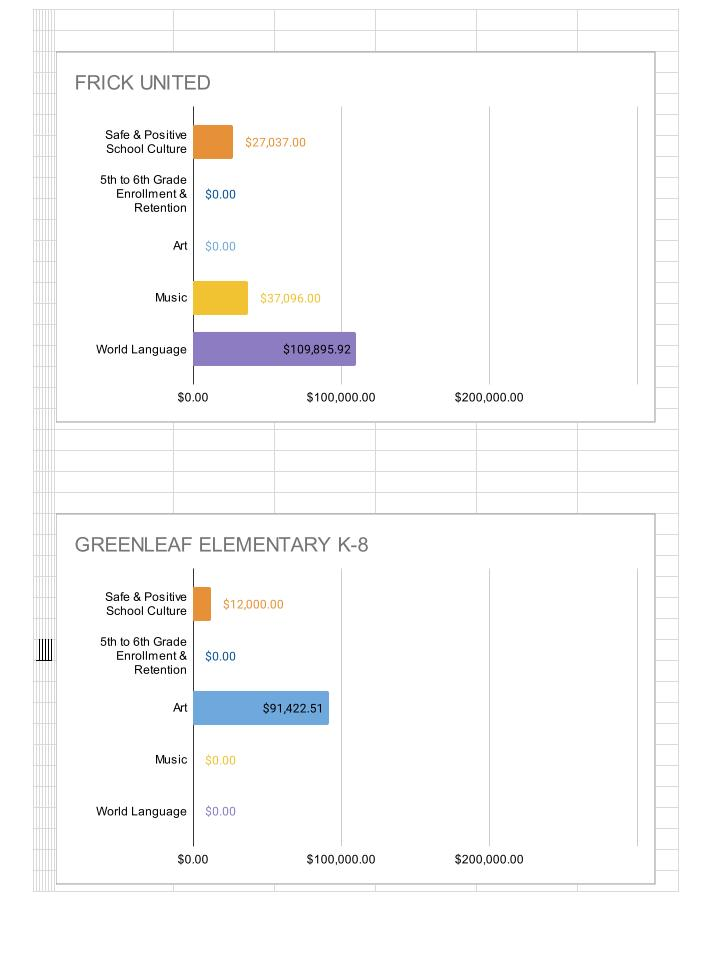


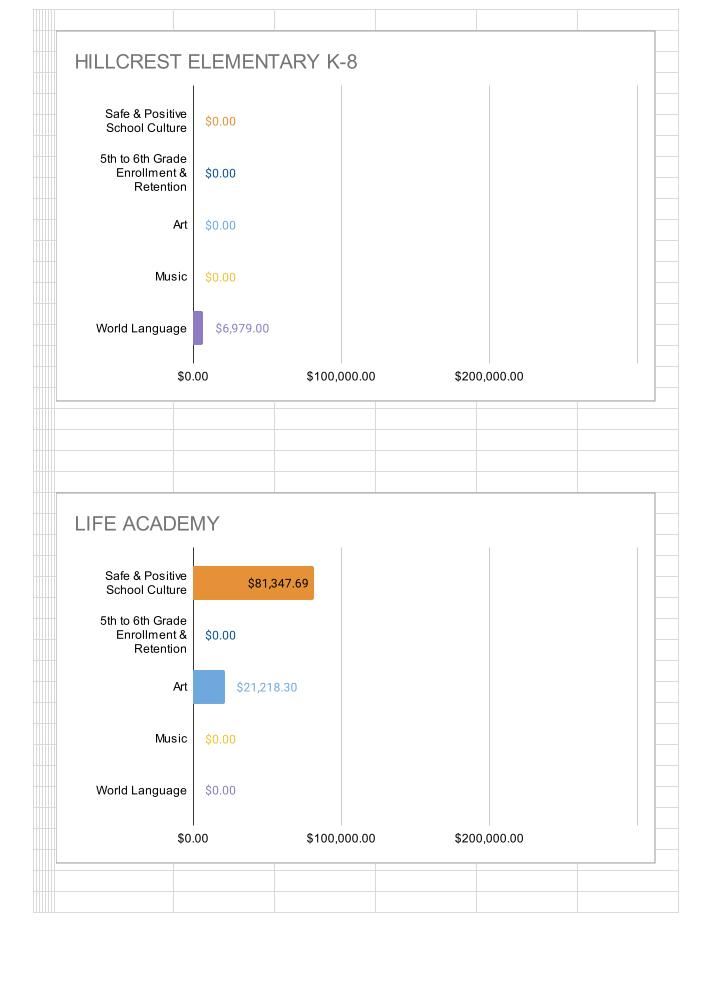


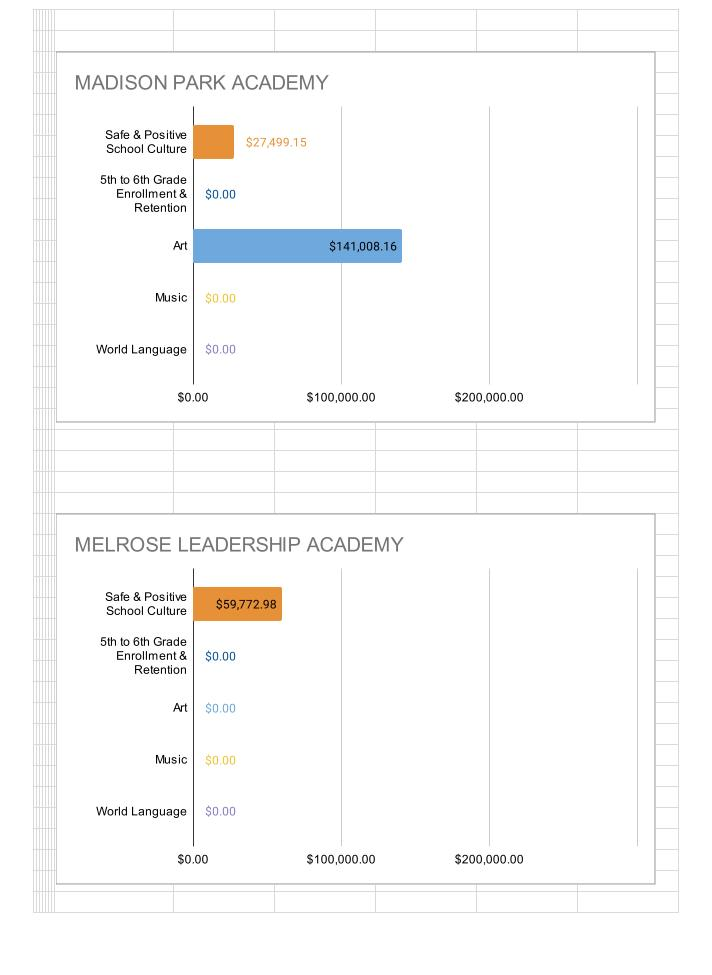


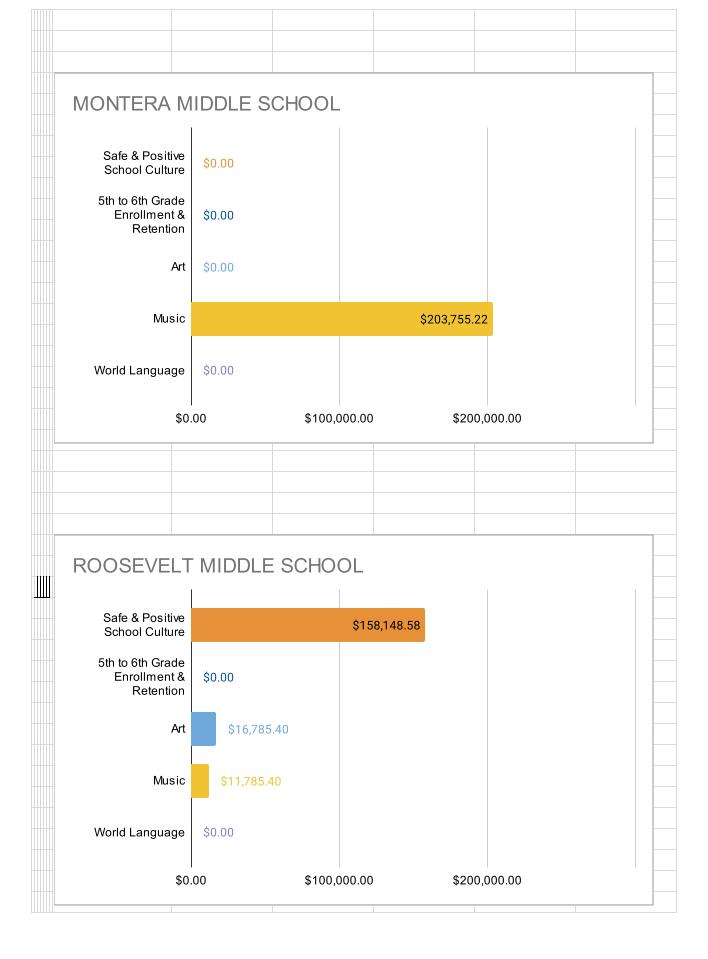


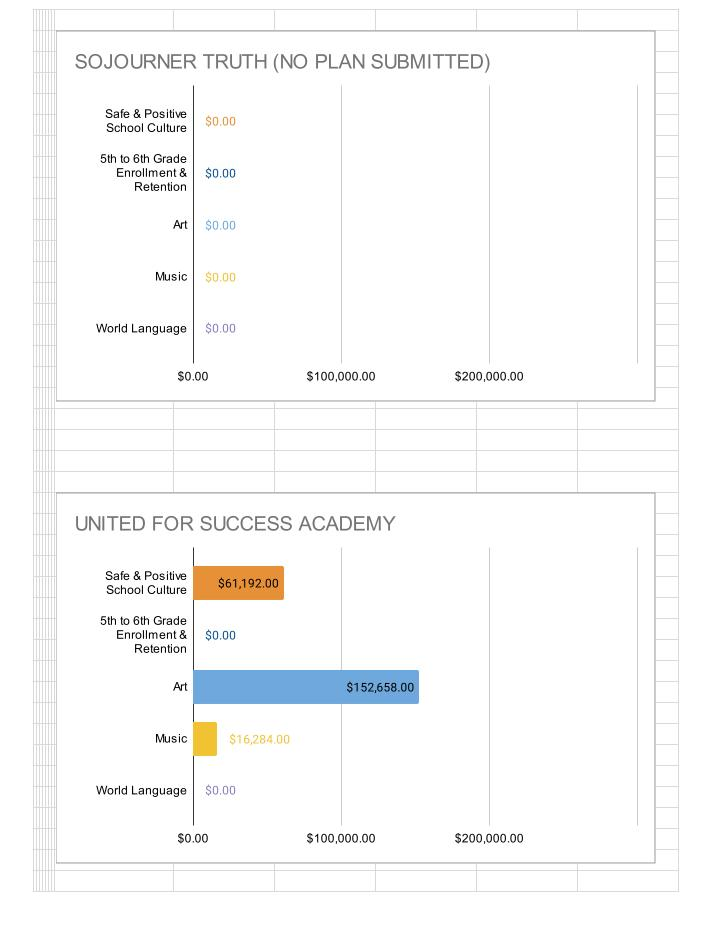


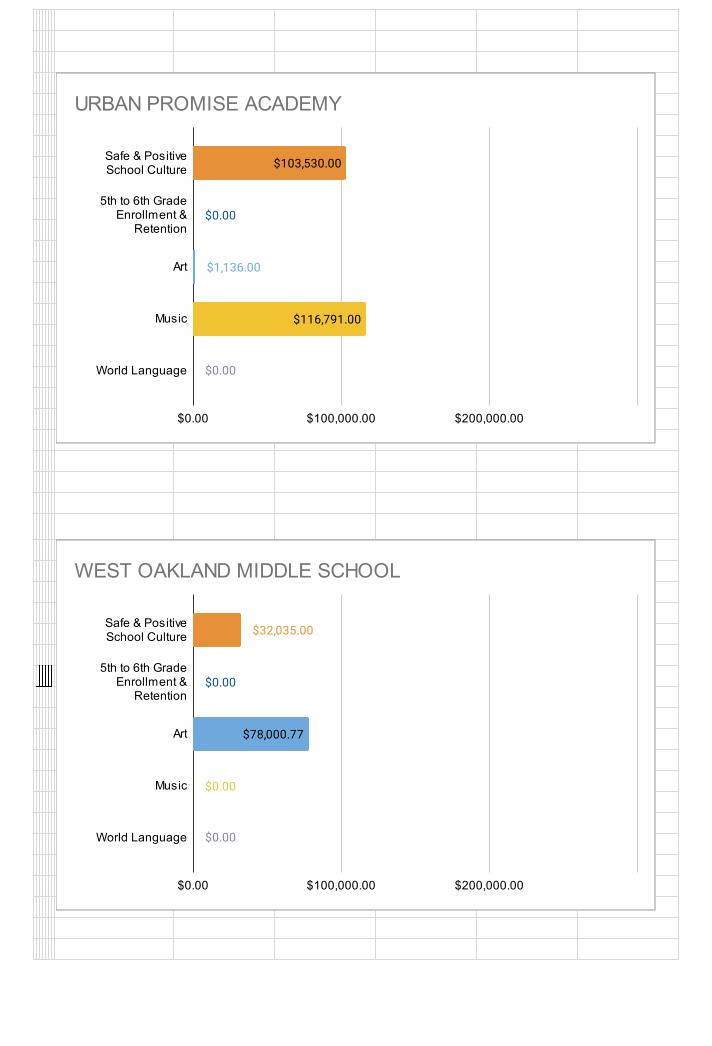


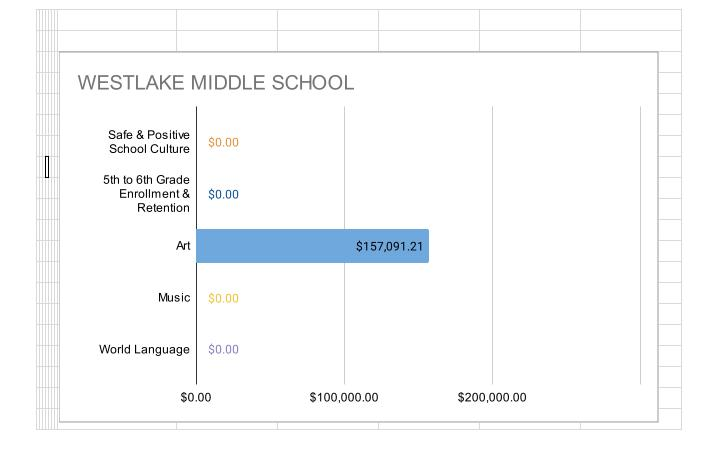












Site	Site Name	January 2022 Calpads Enrollment, Column E	3-Year Avg UPP 19-20,20- 21,21-22 Column L	G1 Enrolled Gr6-8 LCFF 22- 23: 2022 enrollment x 3 year UPP	Total UPP students OUSD and Charter for 23- 24 Allocations	23-24 Allocation @ \$487.86	23-=24 Surplus Spend of 130.52 approved 1.24.23	2023-24 Total Allocation Approved 1.24.23	2023-24 65% Central to OUSD and to Charter's For Teacher Salaries
	DISTRICT SCHOOLS								
210	Edna Brewer Middle	770	49.16%	379	8201	\$184,670.62	\$49,406.00	\$234,076.62	
229	Elmhurst United Middle	733	97.20%	712	8201	\$347,588.54	\$92,992.37	\$440,580.91	
215	Madison Park Academy 6-12	284	95.95%	272	8201	\$132,940.87	\$35,566.44	\$168,507.31	
232	Coliseum College Prep Academy	371	96.85%	359	8201	\$175,294.68	\$46,897.60	\$222,192.28	
	Melrose Leadership Academy	183	52.82%	97	8201	\$47,156.84	\$12,616.14	\$59,772.98	
211	Montera Middle	616	53.49%	329	8201	\$160,749.09	\$43,006.13	\$203,755.22	
112	Greenleaf Elementary	175	95.57%	167	8201	\$81,593.37	\$21,829.14	\$103,422.51	
212	Roosevelt Middle	571	94.61%	540	8201	\$263,553.24	\$70,509.92	\$334,063.16	
206	Bret Harte Middle	480	84.22%	404	8201	\$197,220.33	\$52,763.49	\$249,983.83	
201	Claremont Middle	479	41.64%	199	8201	\$97,306.41	\$26,032.94	\$123,339.35	
335	LIFE Academy	176	94.24%	166	8201	\$80,917.63	\$21,648.36	\$102,565.99	
228	United for Success Academy	383	97.38%	373	8201	\$181,954.90	\$48,679.44	\$230,634.34	
	Urban Promise Academy	371	96.53%	358	8201	\$174,715.50	\$46,742.64	\$221,458,14	
219	Frick United Academy of Language	316	95.76%	303	8201	\$147,627.22	\$39,495.56	\$187,122.78	
	Westlake Middle	277	91.71%	254	8201	\$123,934.34	\$33,156.87	\$157,091.21	
	West Oakland Middle	188	94.65%	178	8201	\$86,810.78	\$23,224.99	\$110.035.77	
	Sojourner Truth	184	84.91%	156	8201	\$76,220.51	\$20,391.71	\$96,612.23	
	Hillcrest Middle School	90	12.54%	11		\$5,505.99	\$1,473.05	\$6,979.04	
·	OUSD Total Enrollment			5248		\$2.560.254.89	\$684.959.76	\$3,245,214.64	\$4,753,731,98
	CHARTER SCHOOLS			0		\$0.00	\$0.00	\$0.00	905.83
	American Indian Public Charter	235	0.692	163	8201	\$79,335.79	\$21,225.16	\$100,560.96	\$147,306.07
	American Indian Public Charter II	218	0.758	165	8201	\$80,615.94	\$21,567.65	\$102,183.58	\$149,682.97
	ASCEND	166	0.9033	150	8201	\$73,153.53	\$19,571.19	\$92,724.72	\$135,827.22
	Aspire Berkley Maynard Academy	157	0.7506	118	8201	\$57,491.47	\$15,381.02	\$72,872.50	\$106,746.81
	Aspire Golden State College Preparatory Academy	236	0.8865	209	8201	\$102,067.14	\$27,306.61	\$129,373.75	\$189,512.32
	Aspire Lionel Wilson College Preparatory Academy	197	0.888	175	8201	\$85,344.28	\$22,832.65	\$108,176.92	\$158,462.28
	Bay Area Technology	153	0.7261	111	8201	\$54,197.98	\$14,499.90	\$68,697.87	\$100,631.64
	Downtown Charter Academy	271	0.7796	211	8201	\$103,070.96	\$27,575.17	\$130,646.13	\$191,376.15
	East Bay Innovation Academy	317	0.3286	104	8201	\$50,818.52	\$13,595.77	\$64,414.29	\$94,356.87
	Francophone Charter School of Oakland	41	0.3303	14	8201	\$6,606.75	\$1,767.54	\$8,374.29	\$12,267.02
	KIPP Bridge Academy	190	0.8446	160	8201	\$78,288.85	\$20,945.07	\$99,233.91	\$145,362.16
	Lighthouse Community Charter	214	0.9132	195	8201	\$95,339.94	\$25,506.84	\$120,846.79	\$177,021.65
	Lodestar: A Lighthouse Community Charter Public	230	0.8177	188	8201	\$91,752.32	\$24,547.03	\$116,299.34	\$170,360.35
	Oakland Charter Academy	246	0.9204	226	8201	\$110,460.48	\$29,552.13	\$140,012.61	\$205,096.58
	Oakland Military Institute, College Preparatory Acade	205	0.7859	161	8201	\$78,598.88	\$21,028.01	\$99,626.89	\$145,937.82
	Oakland School for the Arts	348	0.1624	57	8201	\$27,571.51	\$7,376.36	\$34,947.87	\$51,193.16
	Community School for Creative Education	68	0.8415	57	8201	\$27,916.32	\$7,468.62	\$35,384.94	\$51,833.40
	Envision	92	0.7736		8201	\$34,721.58	\$9.289.27	\$44,010.85	\$64,469.01

Site	Site Name	January 2022 Calpads Enrollment, Column E	3-Year Avg UPP 19-20,20- 21,21-22 Column L	G1 Enrolled Gr6-8 LCFF 22- 23: 2022 enrollment x 3 year UPP	Total UPP students OUSD and Charter for 23- 24 Allocations	23-24 Allocation @ \$487.86	23-=24 Surplus Spend of 130.52 approved 1.24.23	2023-24 Total Allocation Approved 1.24.23	2023-24 65% Central to OUSD and to Charter's For Teacher Salaries
	Lazear	164	0.8976	147	8201	\$71,816.11	\$19,213.38	\$91,029.49	\$133,343.97
	Oakland Unity	108	0.8917	96	8201	\$46,982.67	\$12,569.55	\$59,552.22	\$87,234.69
	Urban Montesori	77	0.3864	30	8201	\$14,515.20	\$3,883.34	\$18,398.54	\$26,950.98
	Aurum Preparatory	164	0.8729	143	8201	\$69,839.89	\$18,684.67	\$88,524.56	\$129,674.64
	Charter School Total Enrollment			2953		\$1,440,506.12	\$385,386.91	\$1,825,893.04	\$2,674,647.77
	Total Allocations To Schools					\$4,000,761.01	\$1,070,346.67	\$5,071,107.68	
	Total Allocations for Teachers Salaries					\$7,428,379.75		\$7,428,379.75	\$7,428,379.75
	Total Allocations Schools and Teachers					\$11,429,140.76	\$0.00	\$12,499,487.43	
	Suprlus Spend Total	\$1,070,435.36							
	Surplus Spend Per Pupil: 8201 Students	\$130.52							
	Annual Allocation after 1% to OUSD and 1.8% county	\$11,429,140.76							
	Total Allocation 2023-24 with Surplus Spend of \$1070,436.36	\$12,499,487.43							