Board Office Use: Legislative File Info.					
File ID Number	22-1595				
Introduction Date	6-29-2022				
Enactment Number	22-1337				
Enactment Date	6/29/2022 os				



Memo

To

Board of Education

From

Kyla Johnson-Trammell, Superintendent

Tadashi Nakadegawa, Deputy Chief, Facilities Planning and Management

Board Meeting Date

June 29, 2022

Subject

Amendment No. 8 Architectural Services Agreement –LCA Architects – Fremont High School New Construction Project - Division of Facilities Planning and

Management

Action Requested

Approval by the Board of Education of Amendment No. 8 to the Architectural Services Agreement between the **District** and **LCA Architects**, Oakland, California, to complete closeout documents for the **Fremont High School New Construction Project**, extending the term of Agreement from **June 30**, 2022 to **December 31**, 2022, (an additional 184 calendar days), and authorizing the President and Secretary of the Board to sign the Amendment for same with said Consultant, pursuant to the Amendment.

Discussion

This Amendment is for to complete closeout documents and one hundred and eighty-four (184) calendar days' time extension.

LBP (Local business participation

73.00%

Recommendation

Approval by the Board of Education of Amendment No. 8 to the Architectural Services Agreement between the **District** and **LCA Architects**, Oakland, California, to complete closeout documents for the **Fremont High School New Construction Project**, extending the term of Agreement from **June 30**, 2022 to **December 31**, 2022, (an additional 184 calendar days), and authorizing the President and Secretary of the Board to sign the Amendment for same with said Consultant, pursuant to the Amendment.

Fiscal Impact

Fund 21 Building Fund, Measure J

Attachments

- Amendment No. 8
- Amendment 1-7, and other documents
- Routing Form



99069.002 Rev. 10/30/08

Contract No.

AMENDMENT NO. 8

ARCHITECTURAL SERVICES AGREEMENT

This Amendment is entered into between the Oakland Unified School District (OUSD) and <u>LCA Architects.</u> OUSD entered into an agreement with CONTRACTOR for services on **March 13, 2016** ("Agreement"), and the parties agree to amend the Agreement for the Services with **Fremont New Construction Project** as follows and in the attached Exhibit A:

1.	Services	: X Th	e scope of work is <u>unchanged</u> .	☐ The scope of work has <u>c</u>	hanged.
			nged: Provide brief description of revised so rials, products, and/or reports; attach addition		on of expected final results
The Ph	e CONTRAC ase 4 Incren	CTOR agrees to prent, as describe	provide the following amended services: Thi d in the Proposal dated May 11, 201 attached	s amendment covers the constru d to this Amendment as Exhibit A	uction services for the A.
2.	If ter	m is changed:	ne term of the contract is <u>unchanged</u> . The contract term is extended by an action date is December 31, 2022 . The cu		y-Four days (184), and
3.	Compens	sation: X The	contract price is unchanged.	☐ The contract price has ch	anged.
	If the	compensation	is changed: The not to exceed contra	ct price is	
		Increas	ed by:		
		☐ Decreas	ed by dollars and no/	100 (\$).	
	a	mendment, the	ment, the not to exceed contract price not to exceed contract price will be:		<u></u>
			All other provisions of the Agreement, and as originally stated.	I prior Amendment(s) if any, s	shall remain unchanged
5.	Amendme	ent History:			
	☐ Th	ere are no previ	ous amendments to this Agreement. X	Γhis contract has previously bee	n amended as follows:
	No.	Date	General Description of Reaso	n for Amendment	Amount of Increase (Decrease)
	01	3-28-2018	Compensation		\$74,760.00
	02	5-9-2018	Compensation		\$30,000.00
	03	9-12-2018	Compensation		\$20,950.00
	04	1-9-2019	Term & Compensation		\$3,165,755.00
	05	2-26-2020	Term & Compensation		\$500,000.00
	06	2-24-2021	Term		\$0

P.O. No.

07 9-8-2021 Term & Compensation \$189,181.17

Approval: This Amendment is not effective, and no payment shall be made to Contractor based on this Amendment, until it is signed by Contractor and approved by the Board of Education.

Date

Date

OAKLAND UNIFIED SCHOOL DISTRICT

6/30/2022

Gary Yee, President, Board of Education

Date 6/30/2022

Kyla Johnson-Trammell, Superintendent and Secretary, Board of Education

Tadashi Nakadegawa, Deputy Chief, Facilities Planning and Management CONTRACTOR

Contractor Signature

6/15/2022

Date

Carl E Campos, CEO Print Name, Title

Approval as to form:

6/14/22

Arne Sandberg [name] General Counsel, Facilities, Planning and Management

EXHIBIT "A"Scope of Work for Amendment

Contractor Name: LCA Architects

- 1. Detailed Description of Services to be provided: No change to scope of work. Time extension only.
- 2. Specific Outcomes:
- 3. Alignment with District Strategic Plan: Indicate the goals and visions supported by the services of this contract:

0 Ensure a high quality instructional core	0 Prepare students for success in college and careers
0 Develop social, emotional and physical health	X Safe, healthy and supportive schools
X Create equitable opportunities for learning	x Accountable for quality
0 High quality and effective instruction	0 Full service community district

Amendment No. 8 – LCA Architects – Fremont High School New Construction Project - \$0

{SR357123} Rev. 7/2/03



DIVISION OF FACILITIES PLANNING AND MANAGEMENT ROUTING FORM

	Project Information		
Project Name	Fremont High School New Construction Project	Site	302
	Basic Directions		
Services cannot	be provided until the contract is awarded by the Board <u>or</u> is entered b authority delegated by the Board.	by the Superintend	ent pursuant to
Attachment Checkli	 x Proof of general liability insurance, including certificates and endo x Workers compensation insurance certification, unless vendor is a 		ct is over \$15,000


Contractor Information							
Contractor Name LCA Architects Agency's Contact Carl Campos							
OUSD Vendor ID # 002515 Title CEO							
Street Address	Street Address 245 Ygnacio Valley Road City Wali		nut Creek	State	CA	Zip	94596
Telephone 510-444-7959 Policy Expires							
Contractor History Previously been an OUSD contractor? X Yes No Worked as an OUSD employee? Yes X No					Yes X No		
OUSD Project # 13158							

	Term of	Original/Amended Contract	
Date Work Will Begin (i.e., effective date of contract)	3-13-2016	Date Work Will End By (not more than 5 years from start date; for construction contracts, enter planned completion date)	6-30-2022
		New Date of Contract End (If Any)	12-31-2022

Compensation/Revised Compensation				
If New Contract, Total Contract Price (Lump Sum)	\$	If New Contract, Total Contract Price (Not To Exceed)	\$	
Pay Rate Per Hour (If Hourly)	\$	If Amendment, Change in Price	\$ 0.00	
Other Expenses		Requisition Number		

		Budget Information		
If you ar	e planning to multi-fund	a contract using LEP funds, please contact the State and Federal Office <u>befo</u>	<u>ore</u> completing	g requisition.
Resource #	Funding Source	Org Key	Object Code	Amount
9650 9594	Fund 21 Measure J	210-9650-0-9594-8500-6271-302-9180-9905-9999-13158	6271	\$0.00

	Approval and Routing (in order of app	roval steps)		
Services services	s cannot be provided before the contract is fully approved and a Purchase Order is iss were not provided before a PO was issued.	sued. Signing this doc	ument affirms that	to your knowledge
	Division Head Phone	510-535-7038	Fax	510-535-7082
1.	Executive Director, Facilities Planning and Management			
	Signature #Chat	Date Approved	6.17.2	2
2.	General Counsei, Department of Facilities Planning and Management			
2.	Signature Lozano Smith, approved as to form	Date Approved	6/14/22	
	Deputy Chief, Facilities Planning and Management			
3.	Signature Chat FOR T.N	Date Approved	6.17.2	2
	Chief Financial Officer			
4.	Signature	Date Approved		
	President, Board of Education			
5.	Signature	Date Approved		



Board Office Use: Legislative File Info.				
File ID Number	21-1829			
Introduction Date	9-8-2021			
Enactment Number	21-1445			
Enactment Date	9/8/2021 lf			



Memo

To Board of Education

From Kyla Johnson-Trammell, Superintendent

Tadashi Nakadegawa, Deputy Chief, Facilities Planning and Management

Board Meeting Date September 8, 2021

Subject Amendment No. 7 Architectural Services Agreement -LCA Architects - Fremont High

School New Construction Project - Division of Facilities Planning and Management

Action Requested Approval by the Board of Education of Amendment No. 7 to the Architectural Services

Agreement between the District and LCA Architects, Oakland, CA, for the latter to provide construction services for the Increment Phase 4 for the Fremont High School New Construction Project in an additional amount of \$189,181.17, increasing Agreement not to exceed amount from \$9,107,465.00 to \$9,296,646.17, and extending the expiration of the Agreement from February 28, 2022 to June 30, 2022 (an additional 122 calendar days), and authorizing the President and Secretary of the Board to sign the Amendment for same

with said Consultant, pursuant to the Agreement.

Discussion This Amendment is for construction services for Increment Phase 4 and one hundred and

twenty-two (122) calendar days' time extension.

LBP (Local business participation percentage) 73.00%

Recommendation Approval by the Board of Education of Amendment No. 7 to the Architectural Services

Agreement between the District and LCA Architects, Oakland, CA, for the latter to provide construction services for the Increment Phase 4 for the Fremont High School New Construction Project in an additional amount of \$189,181.17, increasing Agreement not to exceed amount from \$9,107,465.00 to \$9,296,646.17, and extending the expiration of the Agreement from February 28, 2022 to June 30, 2022 (an additional 122 calendar days), and authorizing the President and Secretary of the Board to sign the Amendment

for same with said Consultant, pursuant to the Agreement.

Fiscal Impact Fund 21, Measure J

Attachments • Amendment No. 7 & Scope of work

Insurance Certificate



AMENDMENT NO. 7

ARCHITECTURAL SERVICES AGREEMENT

This Amendment is entered into between the Oakland Unified School District (OUSD) and <u>LCA Architects.</u> OUSD entered into an agreement with CONTRACTOR for services on **March 13, 2016** ("Agreement"), and the parties agree to amend the Agreement for the Services with **Fremont New Construction Project** as follows and in the attached Exhibit A:

1.	Services	: ХТ	he scope of work is unchanged.	☐ The scope of work has	changed.
			anged: Provide brief description of revision erials, products, and/or reports; attach ac		tion of expected final results,
			provide the following amended services: ed in the Proposal dated May 11, 201 att		
2.		m is changed	The term of the contract is <u>unchanged</u> . The contract term is extended by a stion date is <u>June 30, 2022</u> . The curr		enty-two days (122), and
3.	Compen		The contract price is <u>unchanged</u> . on is changed: The not to exceed co	X The contract price has cl	hanged.
			ed by: One Hundred Eighty-nine thou		dollars and seventeen
		☐ Decrea	sed by dollars and	d no/100 (\$).	
	<u>H</u>	Hundred Sixty-f	ment, the not to exceed contract prive dollars No/100 (\$9,107,465.00)illion Two Hundred Ninety-six Thous	and after this amendment, the n	ot to exceed contract price
	and in full Amendme	force and effect ent History:	All other provisions of the Agreement as originally stated.		
	No.	Date	General Description of R	eason for Amendment	Amount of Increase (Decrease)
	01	3-28-2018	Compensation		\$74,760.00

No.	Date	General Description of Reason for Amendment	Amount of Increase (Decrease)
01	3-28-2018	Compensation	\$74,760.00
02	5-9-2018	Compensation	\$30,000.00
03	9-12-2018	Compensation	\$20,950.00
04	1-9-2019	Term & Compensation	\$3,165,755.00
05	2-26-2020	Term & Compensation	\$500,000.00

99069.002 Rev. 10/30/08

Contract No.	P.O. No.
--------------	----------

06	2-24-2021	Term	
25/2			

6. Approval: This Amendment is not effective, and no payment shall be made to Contractor based on this Amendment, until it is signed by Contractor and approved by the Board of Education.

OAKLAND UNIFIED SCHOOL DISTRICT

Shanthi Gonzales, President Board of Education

Date

Kyla Johnson-Trammell, Superintendent and Secretary, Board of Education

Tadashi Nakadegawa, Deputy Chief, Facilities Planning and Management

Approval 25 to form:

Ame Sandberg [name]

General Counsel, Facilities, Planning and Management

Contractor Signature Date

Print Name, Title

7/23/21

Date

EXHIBIT "A"Scope of Work for Amendment

Contractor Name: LCA Architects

- 1. Detailed Description of Services to be provided: This amendment covers the construction services for the Phase 4 Increment, as described in the Proposal dated May 11, 201 attached to this Amendment as Exhibit A.
- 2. Specific Outcomes:
- 3. Alignment with District Strategic Plan: Indicate the goals and visions supported by the services of this contract:

0 Ensure a high quality instructional core	0 Prepare students for success in college and careers
0 Develop social, emotional and physical health	X Safe, healthy and supportive schools
X Create equitable opportunities for learning	x Accountable for quality
0 High quality and effective instruction	0 Full service community district

Amendment No. 7 – LCA Architects – Fremont High School New Construction Project - \$189,181.17

(SR357123) Rev. 7/2/03





ARCHITECT'S ADDITIONAL SERVICE REQUEST

Date: May 11, 2021 LCA Project #14019 ASR #20

Project: Fremont High School Modernization & New Construction Project

Owner: Oakland Unified School District

Under the conditions of the Architect's Contract for Professional Services with the Owner, as required, the Architect notifies the Owner and the Owner hereby authorizes the Architect to perform Additional Services as previously agreed.

To: Mr. Tadashi Nakadegawa

Subject: Fee Adjustment

Explanation: On 9/17/2014 the District officially awarded the Fremont High School Replacement

project to LCA Architects.

Per the Agreement for Architectural Services By and Between Oakland Unified School District and Loving & Campos (LCA) Architects for Fremont High School Replacement Project approved by the Oakland Unified School Board on 4/13/2016, **Article 6 Fee and Method of Payment, Section 6.1** states the following: "District shall pay Architect for all Services contracted for under this Agreement an amount equal to the following ("Fee"): An amount not to exceed Five million, three hundred sixteen thousand dollars and no cents (\$5,316,000.00), which represents an architectural fee of 9% of the current construction budget of \$57.4 million (results in a fee of \$5,166,000.00) plus an allowance of \$150,000.00 for reimbursable expenses, will be the fee including all Consultant(s)' fee(s). If the Construction budget is increased, then the Fee shall be increased at a rate of 9% based on the revised construction budget." [OUSD Legislative File ID No. 16-0232]

On 8/22/2018, the Board approved Resolution No. 1819-0007 "District's Capital (Facilities) Program – Revised Spending Plan – August 2018" in which Exhibit A Line Item 6 "Fremont High School – Replacement" increased the Project Cost from \$82,000,000.00 to \$133,200,000.00, resulting in a difference of \$51.2 million. The resulting LCA fee adjustment was approved as part of Amendment 4.

On 10/19/2019 LCA submitted an additional services proposal letter for the Building C Media and Library Renovation work (Exhibit C) which lists a 9% fee of \$269,800 based on the conceptual construction budget at \$3,000,000.00. The Proposed scope and fees were accepted by the District and made part of Amendment 5 accepted by the board and dated February 26, 2020 (Exhibit D) as follows: Approval by the Board of Education of Amendment No. 5, of an Agreement for Architectural Services between the District and LCA Architects, Walnut Creek, CA, for the latter to provide the following amended services: additional service requests #13 - Site design coordination/ study, #14 - Wellness center La Clinica coordination, #15 - Bldg. B envelope (exterior plaster and sunshades) and #16 - Bldg. B MPOE relocation, to include cost for the library exterior renovation, for the Fremont High School New Construction Project, in an additional amount of



ARCHITECT'S ADDITIONAL SERVICE REQUEST

Date: May 11, 2021 LCA Project #14019 ASR #20

\$500,000.00, which includes a contingency fee of \$55,380.00 increasing Agreement not to exceed amount from \$8,607,465.00 to \$9,107,465.00.

On May 11, 2021 Cahill provided the DSA submittal set GMP document dated 3/24/21 (Exhibit B) in which the cost increased for the Library scope from \$3,000,000 to \$5,102,013, resulting in a difference of \$2,102,013.

\$2,102,013 construction budget increase x 9% = \$189,181.17 fee adjustment requested per the terms of our Master Agreement.

ASR FEE SCHEDULE Amount Hours Rate **LCA Architects** TOTAL ADDITIONAL SERVICE REQUEST - FIXED FEE INCREASE \$189,181.17 \$2,102,013.00 x 9% = Contract increase amount to be billed as a percentage of project completion. \$189,181.17 TOTAL CONTRACT FEE ADUSTMENT AMOUNT DUE Thank you, Date Date OUSD Carl Campos, CEO Authorization of Additional Services indicated. LCA Architects Inc.

Attachments:

- Exhibit A 2021 LCA Hourly Fee Schedule (1 page)
- Exhibit B Cahill DSA submittal set GMP (4 pages)
- Exhibit C LCA proposal for Building C Media and library Renovation (10 pages)
- Exhibit D Amendment 5 Building C Media and library Renovation





OUSD Fremont High School - Increment #4A

DSA Submittal Set - GMP

Oakland Unified School District Owner:

Architect: LCA Architects Start Date: April 2021

RS - Adjustments from 3/23 in person review

3/24/2021

		Α .	В	c	D		E	G
	Line Item Description	Increment #5 GMP G/24/2021 TOTAL	LBE	SLBE	sue	Notes / Adjustments	AED	GMP AMENDMENT TO BOARD (DELTA FROM CO)
02-4000	Site Clearing, Demolition, and Abatement	\$431,921	\$365,804	\$66,117	D-Line (LBE)		\$280,000	\$151,92
03-3100	Concrete, Rebar, Micropiles, Dewatering	\$369,889	\$57,059	\$41,319	Berkeley Concrete / CFJV		\$250,000	\$119,889
03-4900	Glass Fiber Reinforced Concrete	\$0	\$0	\$0	No Scope		200	
05-1000	Structural Steel & Misc. Metals	\$176,087	\$31,080	\$22,506	Ahlborn Steel		\$125,000	\$51,087
06-1010	Rough Carpentry	\$126,242	\$73,221	\$53,022	Cahill / Focon		\$0	\$126,243
06-2000	Finish Carpentry	\$105,729	\$20,946	\$15,168	BK Mill	Added \$20k allow for casework, added cost to demo existing book cas	\$0	\$105,729
07-2100	Insulation and Firestopping	\$10,604	\$3,981	\$2,883	Accurate Firestop		50	\$10,604
07-5000	Roofing and Waterproofing	\$85,759	\$15,367	\$11,128	Alcal	Added \$30k roof repair allow	\$0	\$85,755
07-6000	Sheet Metal, Flashing, Louvers and Exp Jts	\$164,455	\$45,624		Bay City Mechanical		\$16,446	\$148,010
07-9000	Sealants and Caulking	\$48,320	\$28,026		Cahill / Focon		SO.	\$48,320
08-1000	Doors, Frames and Hardware	\$31,653	\$3,850		RT Western		\$0	\$31,653
08-3600	Overhead Folding Doors	\$0	\$0		No Scope			
08-4000	Windows, Storefronts, Glazing and Skylights	\$462,548	\$58,607		MAZ Glazing (SLBE)		\$351,000	\$111,548
09-2200	Metal Stud Framing, Drywall and Fireproofing	\$232,011	\$82,906		Innovative Drywall (SLBE)	Added scope for plaster patch at arched windows	\$0	\$232,013
09-2400	Exterior Plaster	\$296,692	\$51,533	1 2 1 1 2 2 2	Hartley (SLBE)	Added \$10k for zinc accessories, removed \$20k allow for out of seque	SO	\$296,697
09-3000	Tile and Stone	\$58,068	\$9,002		California Tile Installers		50	\$58,06
09-5000	Acoustical Ceilings	\$68,904	\$14,702		SF Interiors		SO	\$68,904
09-6400	Flooring - Carpet, Resilient, Wood	\$55,553	\$12,242		Madsen		\$0	\$55,553
09-6600	Terrazzo Flooring	\$0	\$0	\$0	No Scope			
09-9000	Painting	592,344	\$15,860	\$76,485	D&B Painting (SLBE)		50	\$92,344
10-0010	Misc. Specialties and Equipment	\$0	\$0	\$0	No Scope		3	
10-1400	Signage	\$8,588	\$2,170	\$1,571	Priority Architectural Graphics		\$0	\$8,588
10-2800	Toilet and Bath Accessories	\$0	\$0		No Scope			
11-4000	Food Service Equipment	\$0	\$0	\$0	No Scope			
11-6100	AV, Theater and Stage Equipment	\$0	\$0	\$0	No Scope		- 0	
11-6500	Sports Equipment	\$0	\$0	\$0	No Scope	31		
12-2000	Window Treatments	\$0	\$0	\$0	No Scope			
21-0010	Fire Sprinklers	\$0	\$0		No Scope			/
22-0010	Plumbing	\$0	\$0		No Scope			
23-0010	HVAC	\$108,077	\$13,902		N.V. Heathorn		\$42,000	\$66,077
26-0010	Electrical, Telephone, Data, and AV	\$416,552	\$61,666		Tulum (SLBE)	Added \$3.5k for title 24 testing	\$150,000	\$266,553
31-0010	Earthwork	\$0	\$0		No Scope			
32-1000	Asphalt Paving and Striping	\$0	\$0		No Scope			
32-1600	Site Concrete	\$0	\$0		In 03-3100			
32-8000	Landscape, Irrigation and Site Furnishings	\$0	\$0	\$0				
33-0010	Site Utilities	\$0	\$0		No scope			V
01-5450	Scaffold	\$72,014	\$21,320		NorCal Scaffolding		\$27,704	\$44,310
01-5640	Site Security	\$153,987	\$7,027		Elite Security (SLBE)		\$0	\$153,987
01-7423	Final Cleaning	\$29,462	\$6,471	\$4,686	Bay Maintenance Enterprise		\$0	\$29,462
SUBTOTAL		\$3,605,459	\$1,002,366	\$1,687,984			\$1,242,150	\$2,363,310
General Con	nditions & General Requirements	\$988,455	\$573,304	\$415,151			\$129,088	\$859,367
Preconstruc		\$49,795	\$49,795				\$49,795	SC
			\$8,359					
Oakland City							\$2,468	\$5,890
Builders Risk	k Insurance	\$7,500	\$7,500			1 1	\$7,500	\$0
Liability Insu	urance 1.409	6 \$70,405	\$70,405				\$20,034	\$50,371
Contractors	Fee 5.009	\$238,069	\$138,080	\$99,989			\$72,552	\$165,517
UBTOTAL		\$4,968,041	\$1,849,808	\$2,203,124			\$1,523,586	\$3,444,455
Developer C	Contingency 2.009	\$ 50	\$0		\$648,311 remaining in Dev. Contingency			SC
	Hold Allowance / Property Watch 0.509		\$0					SC
District Alloy		The second second	so		\$1,370,904 remaining in District Allow.			
			\$31,422		Value of the state			\$100,000
G.C. Bond	0.629						\$9,446	\$21,976
TOTAL		\$5,099,463	37.63%	44.07%			\$1,533,033	\$3,566,430
LEASE INTER	REST	\$2,550						\$2,550
GRAND TO	TAI	\$5,102,013						\$3,568,980

General Conditions

					ai Collu	10110			
				M&E		LABOR			
VP Code	ITEM / DESCRIPTION	QTY	UNIT	\$/UNIT	M&E	\$/UNIT	LABOR	TOTAL	REMARKS
	PROJECT STAFFING								
04 2440	Site Supervision			0.00	•		207.242		
01-3110 01-3120	Field Superintendent Senior Superintendent	39	wks	0.00	0	8,400.00	327,348	327,348	
01-3120	Senior Superintendent	"	wks	0.00	U	0.00	0	0	In Insurance Rate
	Project Management			i					
01-3130	President / VP - Nate K.	9	mos	0.00	0	3,000.00	27,000	27,000	12 hours/month
01-3131	Principle (FOCON) - Jabari H.	9	mos	0.00	0	3,000.00	27,000	27,000	12 hours/month
01-3140	Senior Project Manager - Nick M.	9	mos	0.00	0	7,577.50	68,198	68,198	1/4 Time
01-3150	Project Manager - Sabina N.	10	mos	0.00	0	19,918.00	199,180		Full Time
01-3160	Assist Project Manager (FOCON) - John L.	9	mos	0.00	0	18,186.00	163,674		Full Time
01-3170	Project Engineer	0	mos	0.00	0	14,722.00	0		Not Required
01-3191	BIM / Revit Technician	0	mos	0.00	0	0.00	0		Not Required
01-3184	Admin / Labor Compliance (FOCON) (Y. Gordon)	10	mos	0.00	0	6,191.90	61,919	61,919	4 hours/week
	TOTAL PROJECT STAFFING				0		874,319	874,319	
	FIELD OFFICES & SHEDS								
01-5213	Field Office & Shed Rental - Cahill	0	mos	1,000.00	0	0.00	0	0	Using exisitng office space
01-5213	Furniture / Office Equip	1	ls	2,500.00	2,500	0.00	o l	2.500	and state of the s
01-5214	Field Offices & Shed Delivery	0	trips	1,000.00	0	0.00	o	0	
01-5214	Connect Trailer Utilities - Phone, Power, Water	0	ls	2,500.00	0	0.00	0	0	Temp site utilities
01-5221	Telephone & Mobile Phones	9	mos	650.00	5,850	0.00	0	5,850	,
01-5222	Drinking Water	9	mos	250.00	2,250	0.00	0	2,250	
01-5222	Office Supplies	9	mos	250.00	2,250	0.00	0	2,250	
01-5223	Copier / Printer - Incl Ink & Paper	9	mos	300.00	2,700	0.00	0	2,700	
01-5222	Computers & IT - Equipment	1	ls	5,000.00	5,000	0.00	0	5,000	
01-5800	Project Sign	1	ea	400.00	400	0.00	0	400	
01-9920	Security Containers	9	mos	500.00	4,500	0.00	0	4,500	
	TOTAL FIELD OFFICES & SHEDS				25,450		0	25,450	
	GENERAL EXPENSES	_							
	Agency Fees								
01-4100	Building Permit	0	ls	0.00	0	0.00	0		By Owner
01-4110	CAL/OSHA Permit	1	ls	250.00	250	0.00	o	250	
01-4130	Street Closure / Special Traffic Permits	1	ls	5,000.00	5,000	0.00	0	5,000	
01-0080	Bonds for Street Excavations	1	ls	0.00	0	0.00	0	0	
	Miscellaneous Items								
01-5224	Messenger Delivery Service / Postage	39	wks	50.00	1,949	0.00	0	1,949	
J. JEL-1		55	*****	30.00	1,343	0.00	U	1,549	

General Conditions

			M&E		LABOR			
ITEM / DESCRIPTION	QTY	UNIT	\$/UNIT	M&E	\$/UNIT	LABOR	TOTAL	REMARKS
Travel, incl. Mileage, Bridge Toll	9	mos	800.00	7,200	0.00	0	7,200	For PM's / PE's
Parking (for General Conditions only)	0	mos	0.00	0	0.00	0	0	
Print Drawings / Blueprints	9	mos	500.00	4,500	0.00	0	4,500	
Draft As-Builts	1	ls	4,000.00	4,000	0.00	0	4,000	
Plan Grid Fees	9	mos	375.00	3,375	0.00	0	3,375	
Final Audit - Accounting Time	0	ls	0.00	0	0.00	0	0	Assume not Required
Other Misc. General Expenses	9	mos	1,500.00	13,500	0.00	0	13,500	·
General Requirements								
Chemical Toilets / Wash Stations	9	mos	1.500.00	13.500	0.00	ol	13.500	
Perimeter Fences & Gates	125	lf	35.00	4,375	0.00	ō		
Debris Boxes	39	wks	450.00	17,537	0.00	0	17,537	
On Site Safety Laborer / Covid Compliance	9	mos	1,000.00	9,000	0.00	0	9,000	
Small Tools & Equipment	9	mos	500.00	4,500	0.00	0	4,500	
TOTAL GENERAL EXPENSES				88,686		0	88,686	
GRAND TOTAL GENERAL CONDITIONS							988,455	
	Travel, incl. Mileage, Bridge Toll Parking (for General Conditions only) Print Drawings / Blueprints Draft As-Builts Plan Grid Fees Final Audit - Accounting Time Other Misc. General Expenses General Requirements Chemical Toilets / Wash Stations Perimeter Fences & Gates Debris Boxes On Site Safety Laborer / Covid Compliance Small Tools & Equipment	Travel, incl. Mileage, Bridge Toll Parking (for General Conditions only) Print Drawings / Blueprints Plan Grid Fees Final Audit - Accounting Time Other Misc. General Expenses General Requirements Chemical Toilets / Wash Stations Perimeter Fences & Gates Debris Boxes On Site Safety Laborer / Covid Compliance Small Tools & Equipment TOTAL GENERAL EXPENSES	Travel, incl. Mileage, Bridge Toll Parking (for General Conditions only) Print Drawings / Blueprints Plan Grid Fees Pinal Audit - Accounting Time Other Misc. General Expenses General Requirements Chemical Toilets / Wash Stations Perimeter Fences & Gates On Site Safety Laborer / Covid Compliance Small Tools & Equipment TOTAL GENERAL EXPENSES	TEM / DESCRIPTION	Travel, incl. Mileage, Bridge Toll 9 mos 800.00 7,200 Parking (for General Conditions only) 0 mos 500.00 0 Print Drawings / Blueprints 9 mos 500.00 4,500 Praft As-Builts 1 Is 4,000.00 4,000 Plan Grid Fees 9 mos 375.00 3,375 Final Audit - Accounting Time 0 Is 0,00 0 Other Misc. General Expenses 9 mos 1,500.00 13,500 General Requirements 125 If 35.00 4,375 Debris Boxes 39 wks 450.00 17,537 On Site Safety Laborer / Covid Compliance 9 mos 1,000.00 9,000 Small Tools & Equipment 9 mos 500.00 4,500 TOTAL GENERAL EXPENSES 88,686	TEM / DESCRIPTION	TEM / DESCRIPTION	TTEM / DESCRIPTION



OUSD Fremont High School - Increment #4A

GMP Bid

Owner Allowances

3/24/2021 - R5

Line	Description	Allowance \$	Comments
03-3100	Concrete Spalling Repair	\$40,000	We include a parge coat over exisiting surfaces but no repair beyond that
06-2000	Replace West Elevation Book Cases	\$20,000	Replace book cases under arched windows. Most likely they can't be
07-5000	Tile Roof Repairs	\$30,000	We include removal and replacement of existing tile for gutter install
09-2400	Decorative Plaster Repair	\$0	Removed, all decorative plaster is to be removed but not reinstalled.
09-2401	Redesign Jamb Foam Assemblies and install out of sequence	\$0	Not required anymore
09-5000	Replace L1 T-Bar	\$0	Included in base scope now
26-0010	Replacement of FA/IA devices	\$5,000	
	SUBTOTAL OF LINE ITEM ALLOWANCES	\$95,000	
	Overtime / Hold Allowance	\$0	
	District Allowance	\$100,000	
	TOTAL	\$195,000	





December 19, 2019

Tadashi Nakadegawa, Director of Facilities Oakland Unified School District 955 High Street, Oakland, CA 94601 510-535-7038 tadashi.nakadegawa@ousd.org

RE: Fremont High School / OUSD Project Site #302 Building C (Media and Library) Renovation

Dear Mr. Nakadegawa,

Thank you for the opportunity to submit a fee proposal for professional design services as follows.

1. Introduction

Background

In 2017 at the request of OUSD, ZFA Structural Engineers reviewed the Increment 1 drawings and calculations from the work completed at Fremont High School under DSA App #01-116833, as well as the renovation drawings of Building C dated January 28, 1976. ZFA issued a letter on October 27, 2017 recommending that,

"a seismic evaluation of the building be completed to determine what additional work could be performed to enhance the seismic performance of the building. At a minimum, we strongly recommend that the anchorage of the wood roof, horizontal steel bracing and wood trusses to the existing concrete walls be evaluated and strengthened if required to meet a Life Safety performance level. Although seismic strengthening or entire building retrofit is not required from a regulatory standpoint, we recommend that strategic strengthening be completed as part of the proposed renovations.

LCA ARCHITECTS

590 Ygnacro Valley Road Suite 310 Walnut Creek, CA 94596 T 925-944, 1626

1970 Broadway Suite 800. Oakland, CA 94612 **T** 510.272 1060 We also strongly recommend that the deteriorated façade condition be mitigated, if it has not already been completed."

LCA Architects and KPW Structural Engineers were authorized in February of 2018 to perform the recommended seismic analysis and façade retrofit through Amendment No. 1 to the Architectural Services Agreement dated April 13, 2016.

KPW performed the structural evaluation of the roof diaphragm, which included review of historical drawings, observation of existing conditions including selective demolition at key structural connections and performed ASCE 41-13 Tier 1 and limited Tier 2 evaluations of the building. On July 12, 2019 KPW issued their report concluding that the existing conditions are adequate for the life safety performance objective.

"As such, we recommend that additional seismic strengthening of the roof diaphragm is not required. Rehabilitation of the deteriorating cast-stone [façade] is still recommended."

While the structural analysis was being performed, LCA Architects collaborated with OUSD staff including Huy Hoang, Paul Orr, and JaQuan Cornish to understand the programming requirements and refine the scope of work to be associated with the renovation project. This included studying the possibility of renovating the academic courtyard as part of the project. Conceptual renderings of the courtyard and a 100% Schematic Design package for the library building renovation was provided to OUSD on August 2, 2019 which included the façade cladding retrofit along with other proposed exterior and interior upgrades that had been discussed with OUSD.

As directed verbally by Paul Orr, and at the request of Tadashi Nakadegawa, in October 2019 LCA began to study two other options for the style of exterior upgrades for the building. This work was intended to clarify where on the spectrum between historic and modern the renovation would fall. However, on November 25, 2019 LCA received new direction from Paul Orr via email to proceed with work based on the design from the SD package.

Summary

The scope of work associated with Amendment No. 1 has been significantly altered at the request of OUSD and as a result of the work already performed by LCA and KPW. Consequently, this proposal is necessary to clarify the scope of work requested by OUSD and to update the associated professional services fees required to complete the work.

The project will be consolidated into a single application and permit with DSA.

2. Conceptual Scope of Work

According to email direction received on 11/25/19, it is our understanding that the following scope of work is desired by OUSD (see Exhibit 3):

Exterior Renovations

Note: It is agreed that this scope of work is to be done with current contractor on site: CFJV team.

- 1. Remove failing exterior cladding and all through bolted detailing.
- Install new GFRC or cast concrete water tables details around building, windows arches and at select other locations.
- 3. Install new plaster and accent finishes (i.e. ceramic tile, fiber cement)
- 4. Paint building exterior.
- Replace all steel and ground floor wood windows/doors with new aluminum window system including appropriate
- Remove existing stair on West side and provide new metal guardrails around balcony and at basement access stair.
- 7. Clay tile roof to remain as is.
- 8. Cost Estimate of 100% DD package.

1st Floor Interiors

Note: This scope of work will be performed separately by OUSD selected Contractor.

- Renovate vice principal's office or construct a new office for additional VP within existing open office area.
- Install new flooring throughout existing to match Increment 1.
- 3. Install new lighting throughout existing to match Increment 1.
- As an Add/Alt to upgrade IT throughout 1st floor offices including Data/Telephone/Intrusion/Clock/PA.
- As an Add/Alt to Install new paint throughout existing, if budgeting will allow.
- As an Add/Alt to Install new ceiling grid/tile through existing. Fire alarm and mechanical system may be affected, if budgeting will allow.
- As an add/alt to partial demo of front wall @ Reception with (2) new storefront doors in curtainwall. (Need DSA Prelim to confirm acceptability without triggering formal DSA Rehabilitation process), if budgeting will allow.
- As an Add/alt to reprogram the Library/Admin building entire FA- IA systems sequencing to 2000 series to align with the balance of the project, if budgeting will allow.
- As an Add/alt to install new signage as required from the current M---- series to the 2000 series, if budgeting will allow.
- 10. Cost Estimate of 100% DD package.
- No scope to be included for 2nd floor or basement.

3. Conceptual Project Schedule

Our understanding of the project schedule is as follows:

CAHILL - Exterior Façade Renovations to be completed by November 2020

Programming		Performed under Amendment No. 1
Structural Analysis		Performed under Amendment No. 1
Schematic Design		Performed under Amendment No. 1
Design Development	1	month
Construction Drawings	1	month
DSA Review & Approval	4	months *
Bidding (concurrent with DSA)	(2	months)
Construction	4	months **
Close Out	1	<u>month</u>
TOTAL	11	months

PUBLIC BID - Interior Renovations to be completed by November 2021

Programming		Performed under Amendment No. 1
Schematic Design		Performed under Amendment No. 1
Design Development	1	months
Construction Drawings	1	months
DSA Review & Approval	4	months *
Bidding (concurrent with DSA)	(2	months)
Contract Award	2	months
Construction	7	months **
Close Out	1	<u>month</u>
TOTAL	16	months

- Estimated time for DSA process based on experience with projects of similar size and complexity. Time
 at DSA is an estimate and may take longer, in which case all subsequent phases will adjust accordingly.
- ** Estimated time for construction. Durotion serves as the basis for construction administration services provided by LCA Architects. If project extends longer than the stated duration, then construction administration services will be provided on an hourly fee basis (time & materials).

4. Conceptual Construction Budget

Our understanding of the construction budget for the conceptual scope of work defined above is as follows:

\$3,000,000.00 (2019USD)

5. Contract Services

As defined in Exhibit A – Responsibilities & Services of Architect that is part of the Agreement for Architectural Services – Loving and Campos (LCA) Architects – Fremont High School Replacement Project approved by OUSD board on April 13, 2016 (OUSD Legislative File ID No. 16-0232)

Additional Services

Additional Services will be those services not expressly set forth above and excluded per Exhibit 1 Section 4. Additional services will not be performed without the Owner's authorization. All Additional Services will be performed on an Hourly Fee Basis per Exhibit 2, and any required additional consultants not identified in this fee proposal will be billed at their cost + 15%.

6. Conclusion & Agreement

We appreciate the opportunity to assist you with this project and look forward to being of service. Please sign a copy of this letter to initiate this agreement.

Please call me if you have any questions.

Best regards,

Carl E. Campos, CEO LCA Architects Inc. Lic. No. C10482

AGREED & ACCEPTED:

Authorized Signature

Date

Please sign and return one copy of this proposal to initiate the agreement.

ATTACHMENTS:

- Exhibit 1 Project Fee Schedule (2 pages)
- Exhibit 2 LCA Hourly Fee Schedule (1 page)
- Exhibit 3 Conceptual Scope of Work (6 pages)
- Exhibit 4 Consultant Fee Proposals (6 pages)

EXHIBIT 1

1. Project Fee Schedule

Exterior Façade Renovations *

LCA Architects	Hours	Rate	Fee
1A. Programming			Amendment No. 1
1B. Structural Analysis			Amendment No. 1
1C. Schematic Design			Amendment No. 1
1D. Design Development	85	\$195	\$19,500.00
1E. Construction Documents	85	\$195	\$19,500.00
1F. DSA Approval	60	\$195	\$11,700.00
1G. Bidding *			* Included in ongoing contract
1H. Construction Administration *			* Included in ongoing contract * Included in
1J. Close Out *			ongoing contract
Architectural Fee Subtotal	230	\$195	\$44,850.00
Consultant Engineers (See EXHIBIT 4 – Consult	ant Fee Propos	als)	
D03 – Structural: KPW			\$30,000.00
D04 – MEP: EDesignC			\$6,500.00
D13 – Cost Estimator: Luster & Assoc.			\$8,550.00
Consultant Fee Subtotal			\$45,050.00
Exteriors Subtotal			\$89,900.00

^{*} Fees are reduced for Bidding, Construction Administration, and Closeout as a result of this scope of work being completed with Cahill while the work on the project associated with DSA App # 116833 is still ongoing.

Interior Renovations

LCA Architects	Hours	Rate	Fee
2A. Programming			Amendment No. 1
2B. Schematic Design			Amendment No. 1
2C. Design Development	85	\$195	\$19,500.00
2D. Construction Documents	85	\$195	\$19,500.00
2E. DSA Approval	60	\$195	\$11,700.00
2F. Bidding	40	\$195	\$7,800.00
2G. Construction Administration	320	\$195	\$62,400.00
2H. Close Out	60	\$195	\$11,700.00
Architectural Fee Subtotal	650	\$195	\$126,750.00
Consultant Engineers (See EXHIBIT 4 – Consult	ant Fee Propos	als)	
D04 – MEP: EDesignC			\$43,250.00
D13 – Cost Estimator: Luster & Assoc.			\$9,900.00
Consultant Fee Subtotal			\$53,150.00
Interiors Subtotal			\$179,900.00
* Project Grand Total			\$179,900.00 \$269,800.00

^{*} Project grand total is based on 9% of the stated construction budget of \$3,000,000 per the Agreement for Architectural Services — Loving and Campos (LCA) Architects — Fremont High School Replacement Project approved by OUSD board on April 13, 2016 (OUSD Legislative File ID No. 16-0232)

3. Fee Schedule Notes

- A. These fees will be billed in keeping with the progress of our work and are due and payable (with no retention) within 30 days upon the client's receipt of billing invoice from LCA Architects.
- B. This fee quote is good for 30 days.
- C. Proposal based on project commencing immediately and being completed as follows:

```
Scope A – completed by November 2020
Scope B – completed by October 2021
```

- D. Reimbursables: Defined per attached Exhibit 2. | BUDGET Included in Fee
- E. <u>Additional Services</u>: Services in addition to the basic scope of work shall be provided on an hourly basis or a mutually agreed upon fixed fee. The rates and multipliers for additional services shall be per the Hourly Fee Rate Schedules attached as <u>Exhibit 2</u>.

4. Base Fee Exclusions

- Civil Engineering
- Fire Protection Systems
- Security Systems (CCTV)
- Landscape Architecture
- Acoustical Consultant
- Construction Management
- Traffic Studies
- Agency Review and Permit Fees
- Topographical & Underground Utilities Surveys
- Boundary Survey
- Title Reports
- Hazardous Material Abatement (Owner to furnish HAZMAT report and specification)
- Destructive Testing
- CHPS / LEED Certification
- Movable Furniture Selection & Procurement
- CCTV Surveillance Camera System (site & building)
- Resolution of Unforeseen Conditions
- Construction Management Software, subscription and management
- Any consultant, engineer, or discipline not specifically identified in this proposal.

EXHIBIT 2

HOURLY FEE SCHEDULE*

DESCRIPTION	HOURLY RATE
Principal	\$215.00
Associate	\$190.00 to \$215.00
Project Manager	\$195.00
Construction Manager	\$150.00 to \$185.00
Project Architect	\$135.00 to \$185.00
Quality Control Manager	\$195.00
Specifications Writer	\$195.00
Job Captain	\$115.00 to \$130.00
Designer	\$95.00 to \$175.00
CAD Tech	\$95.00 to \$140.00
Project Coordinator	\$95.00 to \$135.00
Administration/Research/Presentations	\$90.00 to \$125.00
Clerical	\$105.00
Architectural Animation – Preparation of computer generated views, renderings and simulations of architectural interiors and exteriors. Preparation of video "fly-by's," walkthrough's, and other simulations.	\$170.00/hr.
Expert Witness – Review of documents, meetings, site visits, telephone conferences, administration of the documents and materials, research, deposition, testimony, court appearances, and travel time.	\$500.00/hr.
Perspective Sketches and Renderings, Visual Simulations	On a Per Drawing Basis
Mileage (outside of the Walnut Creek area) **as adjusted by IRS guidelines	0.58/mile**

Copies, prints, CADD plots, photography, preparing and compiling .pdf sets, scanning, colored print mounting, long distance phone calls, postage, express mail, and travel outside the Walnut Creek area will be billed on a reimbursable basis: at cost plus 15%.

Overtime - If overtime is required by staff, to meet a customer's timing request, additional hourly fee charges may apply. California employment law will apply.

^{*} Effective 01/01/2019. Subject to change quarterly.



CERTIFICATE OF LIABILITY INSURANCE

DATE (MM/DD/YYYY) 7/14/2021

THIS CERTIFICATE IS ISSUED AS A MATTER OF INFORMATION ONLY AND CONFERS NO RIGHTS UPON THE CERTIFICATE HOLDER. THIS CERTIFICATE DOES NOT AFFIRMATIVELY OR NEGATIVELY AMEND, EXTEND OR ALTER THE COVERAGE AFFORDED BY THE POLICIES BELOW. THIS CERTIFICATE OF INSURANCE DOES NOT CONSTITUTE A CONTRACT BETWEEN THE ISSUING INSURER(S), AUTHORIZED REPRESENTATIVE OR PRODUCER, AND THE CERTIFICATE HOLDER.

IMPORTANT: If the certificate holder is an ADDITIONAL INSURED, the policy(ies) must have ADDITIONAL INSURED provisions or be endorsed. If SUBROGATION IS WAIVED, subject to the terms and conditions of the policy, certain policies may require an endorsement. A statement on this certificate does not confer rights to the certificate holder in lieu of such endorsement(s).

this certificate does not confer rights to the certificate holder in lieu of such endorsement(s).											
	UCER				CONTACT						
AssuredPartners Design Professionals Insurance Services, LLC											
3697 Mt. Diablo Blvd Šuite 230 Lafavette CA 94549					PHONE FAX (A/C, No, Ext): (A/C, No): E-MAIL ADDRESS: DesignProCerts@AssuredPartners.com						
Larayette CA 94049						INSURER(S) AFFORDING COVERAGE				NAIC#	
License#: 6003745										11150	
INSUF				LCAARCH-01				surance Co PA		19445	
	A Architects, Inc.				INSURE	R C : Trumbull	I Insurance C	ompany		27120	
	Ygnacio Valley Road Suite 310 nut Creek CA 94596				INSURER D : Sentinel Insurance Company					11000	
Trainat Grook Grite 1666						INSURER E :					
						RF:					
COVERAGES CERTIFICATE NUMBER: 987113256								REVISION NUMBER:			
THIS IS TO CERTIFY THAT THE POLICIES OF INSURANCE LISTED BELOW HAVE BEEN ISSUED TO THE INSURED NAMED ABOVE FOR THE POLICY PINDICATED. NOTWITHSTANDING ANY REQUIREMENT, TERM OR CONDITION OF ANY CONTRACT OR OTHER DOCUMENT WITH RESPECT TO WHICH CERTIFICATE MAY BE ISSUED OR MAY PERTAIN, THE INSURANCE AFFORDED BY THE POLICIES DESCRIBED HEREIN IS SUBJECT TO ALL THE TIEXCLUSIONS AND CONDITIONS OF SUCH POLICIES. LIMITS SHOWN MAY HAVE BEEN REDUCED BY PAID CLAIMS.						WHICH THIS					
INSR LTR	TYPE OF INSURANCE	INSD	WVD	POLICY NUMBER		POLICY EFF (MM/DD/YYYY)	POLICY EXP (MM/DD/YYYY)	LIMIT	S		
D	X COMMERCIAL GENERAL LIABILITY	Υ	Y	57SBWBM4221		12/1/2020	12/1/2021	EACH OCCURRENCE DAMAGE TO RENTED	\$ 1,000	,000	
	CLAIMS-MADE X OCCUR							PREMISES (Ea occurrence)	\$ 1,000	,000	
	X Contractual Liab							MED EXP (Any one person)	\$ 10,00		
	Included							PERSONAL & ADV INJURY	\$ 1,000	,000	
	GEN'L AGGREGATE LIMIT APPLIES PER:							GENERAL AGGREGATE	\$2,000	,	
	POLICY X PRO- X LOC							PRODUCTS - COMP/OP AGG	\$ 2,000	,000	
	OTHER: AUTOMOBILE LIABILITY							COMBINED SINGLE LIMIT	\$		
	ANY AUTO							(Ea accident) BODILY INJURY (Per person)	\$		
-	OWNED SCHEDULED							BODILY INJURY (Per accident)	\$		
-	AUTOS ONLY AUTOS NON-OWNED							PROPERTY DAMAGE (Per accident)	\$		
-	AUTOS ONLY AUTOS ONLY							(Per accident)	\$		
В	X UMBRELLA LIAB X OCCUR	Y	Y	EBU045719541		12/1/2020	12/1/2021	EACH OCCURRENCE	\$ 10,00	0.000	
	EXCESS LIAB CLAIMS-MADE							AGGREGATE	\$ 10,00	,	
-	DED X RETENTION \$ 0							AGGREGATE	\$	<u> </u>	
	WORKERS COMPENSATION		Υ	57WEGAE2KY9		12/1/2020	12/1/2021	X PER STATUTE OTH-	Ψ		
	AND EMPLOYERS' LIABILITY ANYPROPRIETOR/PARTNER/EXECUTIVE Y / N							E.L. EACH ACCIDENT	\$ 1.000	.000	
	OFFICER/MEMBER EXCLUDED? (Mandatory in NH)	N/A						E.L. DISEASE - EA EMPLOYEE	• ,	,	
	If yes, describe under DESCRIPTION OF OPERATIONS below							E.L. DISEASE - POLICY LIMIT	\$ 1,000		
	Professional Liability			PAAEP0020104		12/1/2020	12/1/2021	Per Claim	\$2,00		
								Annual Aggregate	\$4,00	0,000	
DESCRIPTION OF OPERATIONS / LOCATIONS / VEHICLES (ACORD 101, Additional Remarks Schedule, may be attached if more space is required) FOR PROPOSAL PURPOSES ONLY											
CER	TIFICATE HOLDER				CANC	ELLATION	30 Day Notice	e of Cancellation			
	*** 0.3.4.51 5 ***				SHOULD ANY OF THE ABOVE DESCRIBED POLICIES BE CANCELLED BEFORE THE EXPIRATION DATE THEREOF, NOTICE WILL BE DELIVERED IN ACCORDANCE WITH THE POLICY PROVISIONS.						
*** SAMPLE ***					AUTHORIZED REPRESENTATIVE						

Christine Suan



THIS ENDORSEMENT CHANGES THE POLICY. PLEASE READ IT CAREFULLY.

WAIVER OF OUR RIGHT TO RECOVER FROM OTHERS ENDORSEMENT - CALIFORNIA

Policy Number: 57WEGAE2KY9 Endorsement Number:

Effective Date: 12/01/2020 Effective hour is the same as stated on the Information Page of the policy.

Named Insured and Address: LCA Architects, Inc.

590 Ygnacio Valley Road Suite 310 Walnut Creek, CA 94596

We have the right to recover our payments from anyone liable for an injury covered by this policy. We will not enforce our right against the person or organization named in the Schedule. (This agreement applies only to the extent that you perform work under a written contract that requires you to obtain this agreement from us.)

You must maintain payroll records accurately segregating the remuneration of your employees while engaged in the work described in the Schedule.

The additional premium for this endorsement shall be 2 % of the California workers' compensation premium otherwise due on such remuneration.

SCHEDULE

Person or Organization

Job Description

Any person or organization from whom you are required by written contract or agreement to obtain this waiver of rights from us

Countersigned by

Christine Suan

Authorized Representative


Form WC 04 03 06 (1) Printed in U.S.A.

Policy Expiration Date: 12/01/2021



DIVISION OF FACILITIES PLANNING & MANAGEMENT ROUTING FORM

				Project	Information						
Project Name						Site			302		
				Basic I	Directions						
Services	cannot b	e provided ui	ntil the contract i auth		by the Board ated by the Bo		entered by	the Sur	erintende	nt pu	rsuant to
Attachmen Checklist			iability insurance, sation insurance o						is over \$15	5,000	
				Contracto	r Information	1					
Contractor	Name	Agency's Contact Carl Campos									
OUSD Ven	-	LCA Archite 002515			Title		CEO				
Street Add	ress	245 Ygnacio	Valley Road		City	Wal	nut Creek	CA Z	CA Zip 94596		
Telephone		510-444-79	59		Policy Expires	3					
Contractor	History	Previously b	een an OUSD co	ntractor? X	Yes No	W	orked as ar	OUSD	employee?	, D	es X No
OUSD Pro	ect#	13158									
		1111	Term of	Origina	I/Amended	d Co	ntract				
Date Wo	rk Will Ra	agin (i.e.		Date V	Vork Will End	Ry In	ot more than	5 years	from etart		
	ate of contra		3-13-2016		construction cor						
					ate of Contra					6-3	0-2022
				-1: /5		_					
			Compens	sation/R	levised Con	npei	isation				
If New C	ontract,	Total			If New Contr	act,	Total Cont	ract	7		
The second secon		ump Sum)	\$	Price (Not To Exceed)			\$				
Pay Rate	Per Hou	Jr (If Hourly)	\$	If Amendme	Amendment, Change in Price			\$ 189,181.17			
Other Expenses					Requisition I	Numb	er				
				Budget	Information						
If you	are plannin	g to multi-fund	a contract using LE	P funds, plea	se contact the St	late an	d Federal Ol	fice <u>befor</u>	e completing	g requ	isition.
Resource #	Fund	ling Source		N. J.	Org Key				Object Code		Amount
9650 9594	Fund 2	21 Measure J	210-9650-0-9	594-8500-	6215-302-918	0-99	05-9999-9	9999	6215	\$1	89,181.17
					(in order of ap						
			contract is fully app before a PO was iss		Purchase Order	is issu	ed. Signing	this docu	ment affirms	that	to your
100000000000000000000000000000000000000	on Head	o not provided	balate a r o was los	Juou.	Phone		510-535-70	38	Fax	51	0-535-7082
A - 41-		Facilities Plan	ning and Managen	nent				-			
	1/	Chatm				T			2/11/2	100	/
Signa				Da	te Approved	8	0 11 10	00	1		
2. Gener	General Coursel Department of Facilities Planning and Management										
Signa	Signature Lozano Smith, as to form					y Date Approved 7/23/21					
Deputy Chief, Facilities Phairing and Management											
3. Signature				-		D	ate Approve	d 8	1/24		
Chief Financial Officer						11					
4. Signa	ture					D	ate Approve	d			
Presid	ient, Board	d of Education				17 7/					
5. Signa						D	ate Approve	d			
	1977										



Board Office Use: Le	gislative File Info.
File ID Number	21-0216
Introduction Date	2-24-2021
Enactment Number	21-0272
Enactment Date	2/24/2021 lf



Memo

To Board of Education

From Kyla Johnson-Trammell, Superintendent

Tadashi Nakadegawa, Deputy Chief, Facilities Planning and Management

Board Meeting Date February 24, 2021

Subject Amendment No. 6, Architectural Services Agreement - LCA Architects - Fremont

High School New Construction Project – Division of Facilities Planning and

Management

Action Requested Approval by the Board of Education of Amendment No. 6, Architectural Services

Agreement between the District and LCA Architects, Walnut Creek, CA, for the latter to provide Fremont High School New Construction Project, extending time only of Agreement by 365 additional calendar days, authorizing the President and Secretary of the Board to sign the Amendment for same with said Consultant revising the term from March 23, 2016 through February 28, 2021 to February 28,

2022, pursuant to the Amendment.

Discussion This Amendment is for three hundred sixty-five (365) calendar days' time

extension. No change to scope of work or price.

LBP (Local business participation

percentage)

73.00%

Recommendation Approval by the Board of Education of Amendment No. 6, Architectural Services

Agreement between the District and LCA Architects, Walnut Creek, CA, for the latter to provide Fremont High School New Construction Project, extending time only of Agreement by 365 additional calendar days, authorizing the President and Secretary of the Board to sign the Amendment for same with said Consultant revising the term from March 23, 2016 through February 28, 2021 to February 28,

2022, pursuant to the Amendment.

Fiscal Impact Fund 21, Measure J

Attachments • Amendment No. 6

• Insurance Certificate



AMENDMENT NO. 6

ARCHITECTURAL SERVICES AGREEMENT

This Amendment is entered into between the Oakland Unified School District (OUSD) and <u>LCA Architects.</u> OUSD entered into an agreement with CONTRACTOR for services on **March 13, 2016** ("Agreement"), and the parties agree to amend the Agreement for the Services with **Fremont New Construction Project** as follows and in the attached Exhibit A:

The term of the contract is unchanged. ed: The contract term is extended by biration date is February 28, 2022. The The contract price is unchanged. tion is changed: The not to exceed deased by: eased by: dollars are defined in the not to exceed contract price will be seed to exceed contract price will be seed as originally stated.
eased by dollars and the not to exceed contract plant the not to exceed contract plant to exceed to exce
eased by dollars and endment, the not to exceed contract the not to exceed contract price will be so that all other provisions of the Agreement.
eased by dollars and endment, the not to exceed contract the not to exceed contract price will be so that the not to exceed the not to exc
endment, the not to exceed contract the not to exceed contract price will be sometimes: All other provisions of the Agreemer
the not to exceed contract price will be seemed. s: All other provisions of the Agreemer
revious amendments to this Agreement
General Description of F
Compensation
Compensation
Compensation
Term & Compensation
Term & Compensation
18 18 19 20

P.O. No.

Contract No.

OAKLAND UNIFIED SCHOOL DISTRICT

marboy

2/25/2021

Shanthil Gonzales, President, Board of Education

Date

CONTRACTO

Contractor Signature

Print Name, Title

If the house

2/25/2021

Kyla Johnson-Trammell, Superintendent

Date

Board of Education

Tadashi Nakadegawa, Deputy Chief,

1/28/2021

Facilities Planning and Management

Date

Approval as to form.

1/26/21

Date

Arne Sandberg [name] Lozano Smith

General Counsel, Facilities, Planning and Management

EXHIBIT "A" Scope of Work for Amendment

Contractor Name: LCA Architects

- 1. Detailed Description of Services to be provided: No change to scope of work. Time extension only.
- 2. Specific Outcomes:
- 3. Alignment with District Strategic Plan: Indicate the goals and visions supported by the services of this contract:

Ensure a high quality instructional core	0 Prepare students for success in college and careers
0 Develop social, emotional and physical health	X Safe, healthy and supportive schools
X Create equitable opportunities for learning	x Accountable for quality
0 High quality and effective instruction	0 Full service community district



CERTIFICATE OF LIABILITY INSURANCE

DATE (MM/DD/YYYY) 1/21/2021

THIS CERTIFICATE IS ISSUED AS A MATTER OF INFORMATION ONLY AND CONFERS NO RIGHTS UPON THE CERTIFICATE HOLDER. THIS CERTIFICATE DOES NOT AFFIRMATIVELY OR NEGATIVELY AMEND, EXTEND OR ALTER THE COVERAGE AFFORDED BY THE POLICIES BELOW. THIS CERTIFICATE OF INSURANCE DOES NOT CONSTITUTE A CONTRACT BETWEEN THE ISSUING INSURER(S), AUTHORIZED REPRESENTATIVE OR PRODUCER, AND THE CERTIFICATE HOLDER.

IMPORTANT: If the certificate holder is an ADDITIONAL INSURED, the policy(ies) must have ADDITIONAL INSURED provisions or be endorsed. If SUBROGATION IS WAIVED, subject to the terms and conditions of the policy, certain policies may require an endorsement. A statement on this certificate does not confer rights to the certificate holder in lieu of such endorsement(s).

		(-)		
PRODUCER		CONTACT NAME: Christine Silan		
Dealey, Renton & Associates P. O. Box 12675			FAX (A/C, No): 510-452	2-2193
Oakland CA 94604-2675		E-MAIL ADDRESS: certificates@dealeyrenton.com		
		INSURER(S) AFFORDING COVERAGE		NAIC#
L	License#: 0020739 LCAARCH-01	INSURER A: Arch Insurance Company		11150
INSURED		INSURER B: National Union Fire Insurance Co PA		19445
LCA Architects, Inc. 590 Ygnacio Valley Road Suite 310		INSURER C: Trumbull Insurance Company		27120
Walnut Creek CA 94596		INSURER D: Sentinel Insurance Company		11000
		INSURER E:		
		INSURER F:		
		55,40,61,10,6		

COVERAGES CERTIFICATE NUMBER: 1841871645 REVISION NUMBER:

THIS IS TO CERTIFY THAT THE POLICIES OF INSURANCE LISTED BELOW HAVE BEEN ISSUED TO THE INSURED NAMED ABOVE FOR THE POLICY PERIOD INDICATED. NOTWITHSTANDING ANY REQUIREMENT, TERM OR CONDITION OF ANY CONTRACT OR OTHER DOCUMENT WITH RESPECT TO WHICH THIS CERTIFICATE MAY BE ISSUED OR MAY PERTAIN, THE INSURANCE AFFORDED BY THE POLICIES DESCRIBED HEREIN IS SUBJECT TO ALL THE TERMS, EXCLUSIONS AND CONDITIONS OF SUCH POLICIES. LIMITS SHOWN MAY HAVE BEEN REDUCED BY PAID CLAIMS.

NSR LTR		TYPE OF INSURANCE	ADDL INSD		POLICY NUMBER	POLICY EFF (MM/DD/YYYY)	POLICY EXP (MM/DD/YYYY)	LIMIT	s
D	Х	CLAIMS-MADE X OCCUR	Y	Υ	57SBWBM4221	12/1/2020	12/1/2021	EACH OCCURRENCE DAMAGE TO RENTED PREMISES (Ea occurrence)	\$ 1,000,000 \$ 1,000,000
	Х	Contractual Liab						MED EXP (Any one person)	\$10,000
		Included						PERSONAL & ADV INJURY	\$1,000,000
	GEN	L AGGREGATE LIMIT APPLIES PER:						GENERAL AGGREGATE	\$ 2,000,000
		POLICY X PRO- JECT X LOC						PRODUCTS - COMP/OP AGG	\$ 2,000,000
		OTHER:							\$
	AUT	OMOBILE LIABILITY						COMBINED SINGLE LIMIT (Ea accident)	\$
		ANY AUTO						BODILY INJURY (Per person)	\$
		OWNED SCHEDULED AUTOS ONLY AUTOS						BODILY INJURY (Per accident)	\$
		HIRED NON-OWNED AUTOS ONLY AUTOS ONLY						PROPERTY DAMAGE (Per accident)	\$
									\$
3	Χ	UMBRELLA LIAB X OCCUR	Y	Υ	EBU045719541	12/1/2020	12/1/2021	EACH OCCURRENCE	\$ 10,000,000
		EXCESS LIAB CLAIMS-MADE						AGGREGATE	\$ 10,000,000
		DED X RETENTION \$ 0							\$
		KERS COMPENSATION EMPLOYERS' LIABILITY		Υ	57WEGAE2KY9	12/1/2020	12/1/2021	X PER OTH- STATUTE ER	
	ANYF	PROPRIETOR/PARTNER/EXECUTIVE N	N/A					E.L. EACH ACCIDENT	\$1,000,000
	(Mandatory in NH)		14,7,4					E.L. DISEASE - EA EMPLOYEE	\$1,000,000
	If yes	, describe under CRIPTION OF OPERATIONS below						E.L. DISEASE - POLICY LIMIT	\$ 1,000,000
A	Profe	essional Liability			PAAEP0020104	12/1/2020	12/1/2021	Per Claim Annual Aggregate	\$2,000,000 \$4,000,000

DESCRIPTION OF OPERATIONS / LOCATIONS / VEHICLES (ACORD 101, Additional Remarks Schedule, may be attached if more space is required)

RE: Amendment No. 6, Fremont High School New Construction Project

Oakland Unified School District, the Construction Manager, their representatives, consultants, trustees, officers, officials, employees, agents, volunteers and directors are named as Additional Insureds as respects General Liability as required per written contract or agreement. General Liability insurance is Primary/Non-Contributory per policy form wording. Insurance coverage includes Waiver of Subrogation per the attached.

CERTIFICATE HOLDER	CANCELLATION 30 Day Notice of Cancellation
Oakland Unified School District	SHOULD ANY OF THE ABOVE DESCRIBED POLICIES BE CANCELLED BEFORE THE EXPIRATION DATE THEREOF, NOTICE WILL BE DELIVERED IN ACCORDANCE WITH THE POLICY PROVISIONS.
955 High Street Oakland CA 94601	Christine Sua

POLICY NUMBER: 57SBWBM4221

ADDITIONAL COVERAGES BY WRITTEN CONTRACT, AGREEMENT OR PERMIT

This is a summary of the coverage provided under the following form (complete form available):

BUSINESS LIABILITY COVERAGE FORM SS 00 08 04 05

Additional Insured When Required by Written Contract, Written Agreement or Permit

WHO IS AN INSURED under Section **C.** is amended to include as an additional insured, but only with respect to liability for "bodily injury", "property damage" or "personal and advertising injury" caused, in whole or in part, by your acts or omissions or the acts or omissions of those acting on your behalf:

- (a) In the performance of your ongoing operations;
- (b) In connection with your premises owned by or rented to you; or
- (c) In connection with "your work" and included within the "products completed operations hazard", but only if
 - (i) The written contract or written agreement requires you to provide such coverage to such additional insured; and
 - (ii) This Coverage Part provides coverage for "bodily injury" or "property damage" included within the "products completed operations hazard".

The person(s) or organization(s) are additional insureds when you have agreed, in a written contract, written agreement or because of a permit issued by a state or political subdivision, that such person or organization be added as an additional insured on your policy, provided the injury or damage occurs subsequent to the execution of the contract or agreement, or the issuance of the permit.

A person or organization is an additional insured under the provision only for that period of time required by the contract, agreement or permit.

With respect to the insurance afforded to the additional insured, this insurance does not apply to: "Bodily injury", "property damage" or "personal and advertising injury" arising out of the rendering of, or failure to render, any professional architectural, engineering or surveying services, including:

- (a) The preparing, approving, or failure to prepare or approve, maps, shop drawings, opinions, reports, surveys, field orders, change orders, designs or drawings and specification: or
- (b) Supervisory, inspection, architectural or engineering activities.

The limits of insurance that apply to additional insureds are described in Section D. Limits Of Insurance.

How this insurance applies when other insurance is available to an additional insured is described in the Other Insurance Condition in Section E. Liability And Medical Expenses General Conditions.

No person or organization is an insured with respect to the conduct of any current or past partnership, joint venture or limited liability company that is not shown as a Named Insured in the Declarations.

Other Insurance

If other valid and collectible insurance is available for a loss we cover under this Coverage Part, our obligations are limited as follows:

When You Add Others As An Additional Insured To This Insurance: That is other insurance available to an additional insured. However, the following provisions apply to other insurance available to any person or organization who is an additional insured under this Coverage Part:

- (a) Primary Insurance When Required By Contract: This insurance is primary if you have agreed in a written contract, written agreement or permit that this insurance be primary. If other insurance is also primary, we will share with all that other insurance by the method described in c. below.
- (b) Primary And Non-Contributory To Other Insurance When Required By Contract: If you have agreed in a written contract, written agreement or permit that this insurance is primary and non-contributory with the additional insured's own insurance, this insurance is primary and we will not seek contribution from that other insurance.

Rev 5.14 Page 1 of 2

Paragraphs (a) and (b) do not apply to other insurance to which the additional insured has been added as an additional insured.

c. Method Of Sharing

If all the other insurance permits contribution by equal shares, we will follow this method also. Under this approach, each insurer contributes equal amounts until it has paid its applicable limit of insurance or none of the loss remains, whichever comes first.

If any of the other insurance does not permit contribution by equal shares, we will contribute by limits. Under this method, each insurer's share is based on the ratio of its applicable limit of insurance to the total applicable limits of insurance of all insurers.

Waiver of Subrogation

If you have waived any rights of recovery against any person or organization for all or part of any payment, including Supplementary Payments, we have made under this Coverage Part, we also waive that right, provided you waived your rights of recovery against such person or organization in a contract, agreement or permit that was executed prior to the injury or damage

Rev 5.14 Page 2 of 2



THIS ENDORSEMENT CHANGES THE POLICY. PLEASE READ IT CAREFULLY.

WAIVER OF OUR RIGHT TO RECOVER FROM OTHERS ENDORSEMENT - CALIFORNIA

Policy Number: 57WEGAE2KY9 Endorsement Number:

Effective Date: 12/01/2020 Effective hour is the same as stated on the Information Page of the policy.

Named Insured and Address: LCA Architects, Inc.

590 Ygnacio Valley Road Suite 310 Walnut Creek, CA 94596

We have the right to recover our payments from anyone liable for an injury covered by this policy. We will not enforce our right against the person or organization named in the Schedule. (This agreement applies only to the extent that you perform work under a written contract that requires you to obtain this agreement from us.)

You must maintain payroll records accurately segregating the remuneration of your employees while engaged in the work described in the Schedule.

The additional premium for this endorsement shall be 2 % of the California workers' compensation premium otherwise due on such remuneration.

SCHEDULE

Person or Organization

Job Description

Any person or organization from whom you are required by written contract or agreement to obtain this waiver of rights from us

Countersigned by

Christine Suan

Authorized Representative

Form WC 04 03 06 (1) Printed in U.S.A.

Policy Expiration Date: 12/01/2021



DIVISION OF FACILITIES PLANNING & MANAGEMENT ROUTING FORM Project Information

Name	Frem	ont High Scr	nool New Constructi	on Project	Site		302	
			E	Basic Directions				
Services of	annot be	e provided un	ntil the contract is aw authority	varded by the Boaved delegated by the		by the S	uperintende	nt pursuant to
Attachment			ability insurance, inclu				ct is over \$15	5,000
Checklist	X VVOI	rkers compens	sation insurance certif	ication, unless ven	dor is a sole provi	der		
			Con	tractor Informat	ion			
Contractor N	lame	LCA Archite	ects	Agency's (ampos		
OUSD Vend		002515		Title	CEO			
Street Addre	ess	-	Valley Road	City	Walnut Cree	k Stat	te CA Z	ip 94596
Telephone Contractor F	lietory	510-444-795	een an OUSD contrac	Policy Exp ctor? X Yes □ No		an OUS	D employee	? ☐ Yes X No
OUSD Proje		13158	een an OOOD contrac	Not: X les No	Worked as	an Oos	D employee	□ Te3 X NO
	<u> </u>	10.00						
			Term of Or	iginal/Ameno	ded Contract			
Date Wor				Date Work Will E				
effective dat	e of contra	act)		date; for construction New Date of Con			pletion date)	2-28-2022
				New Bate of Con	illact End (II All)	')		2 20 2022
			Compensati	on/Revised C	ompensation	1		
If New Co					•	act, Total Contract		
		ımp Sum)	\$,	(Not To Exceed) \$			
Pay Rate		Jr (If Hourly)	\$			ent, Change in Price \$ 0.00		
Other Exp	enses			•	n Number			
If you a	re plannin	na to multi-fund a	Bu a contract using LEP fun	idget Informatio		Office het	fore completing	a requisition
Resource #		ing Source	a contract doing LET Turn	Org Key	o otato ana r odorar	<u> </u>	Object	Amount
9650 9594	Fund 2	21 Measure J	210-9650-0-9594-	8500-6215-302-9	9180-9905-9999	-99999	6215	\$0.00
			2.0 0000 0 0001		7.00 0000 0000	-	02.0	40.00
			Approval and Ro	uting (in order of	approval steps)			
			contract is fully approve before a PO was issued.	d and a Purchase Or	der is issued. Signii	ng this do	cument affirms	that to your
Divisio	n Head			Pho	ne 510-535-	7038	Fax	510-535-7082
1. Acting	Director,	Facilities Plann	ning and Management					
Signatu	ıre /		_ for Kenya	Chatman	Date Approv	ed 1/	28/2021	
Genera	I Counse	l. Department of	of Facilities Planning ar		23.37.196.37			
2. Signatury. Lozano Smith, as to form only				Date Approve	ed	1/26/21		
Deputy	Cniet, Fa		ng and Management					
3. Signature			es e	Date Approv	ved 1/	/28/2021		
Chief F	inancial (Officer						
4. Signatu	ire				Date Approv	/ed		
Preside	ent, Board	of Education						
5. Signatu								
•.	ire				Date Approv	/ed		



Board Office Use: Legislative File Info.				
File ID Number 20-0177				
Introduction Date	2-26-2020			
Enactment Number	20-0260			
Enactment Date	2/26/2020 o s			



Memo

To

Board of Education

From

Kyla Johnson-Trammell, Superintendent Tadashi Nakadegawa, Interim Deputy Chief, Facilities Planning and Management

Board Meeting Date

February 26, 2020

Subject

Amendment No. 5, of an Agreement for Architectural Services for the Fremont High School New Construction Project to LCA Architects

Action Requested

Approval by the Board of Education of Amendment No. 5, of an Agreement for Architectural Services between the District and LCA Architects, Walnut Creek, CA, for the latter to provide the following amended services: additional service requests #13 - Site design coordination/study, #14 - Wellness center La Clinica coordination, #15 - Bldg. B envelope (exterior plaster and sunshades) and #16 - Bldg. B MPOE relocation, to include cost for the library exterior renovation, for the Fremont High School New Construction Project, in an additional amount of \$500,000.00, which includes a contingency fee of \$55,380.00 increasing Agreement not to exceed amount from \$8,607,465.00 to \$9,107,465.00 authorizing the President and Secretary of the Board to sign the Amendment for same with said Consultant with the time extension to commence on December 31, 2020 and schedule to last until February 28, 2021, pursuant to the Amendment. The revised term end date is February 28, 2021.

Discussion

The scope of work is for additional service requests #13 - Site design coordination/study, #14 - Wellness center La Clinica coordination, #15 - Bldg. B envelope (exterior plaster and sunshades) and #16 - Bldg. B MPOE relocation, to include cost for the library exterior renovation, for the Fremont High School New Construction Project. Also time extension for additional 59 days.

LBP (Local business participation percentage)

73.00%

Recommendation

Approval by the Board of Education of Amendment No. 5, of an Agreement for Architectural Services between the District and LCA Architects, Walnut Creek, CA, for the latter to provide the following amended services: additional service requests #13 - Site design coordination/study, #14 - Wellness center La Clinica coordination, #15 - Bldg. B envelope (exterior plaster and sunshades) and #16 - Bldg. B MPOE relocation, to include cost for the library exterior renovation, for the Fremont High School New Construction Project, in an additional amount of \$500,000.00, which includes a contingency fee of \$55,380.00 increasing Agreement not to exceed amount from \$8,607,465.00 to \$9,107,465.00 authorizing the President and Secretary of the Board to sign the Amendment for same with said Consultant with the time extension to commence on December 31, 2020 and schedule to last until February 28, 2021, pursuant to the Amendment. The revised



term end date is February 28, 2021.

Fiscal Impact

Fund 21, Measure J

Attachments

- Amendment No. 5
- Proposal
- Insurance Certificate



Services:

99069.002 Rev. 10/30/08

Contract No.

AMENDMENT NO. 5

ARCHITECTURAL AGREEMENT

This Amendment is entered into between the Oakland Unified School District (OUSD) and <u>LCA Architects</u> OUSD entered into an agreement with CONTRACTOR for services on **March 13, 2016** ("Agreement"), and the parties agree to amend the Agreement for the Services with **Fremont High School New Construction Project** as follows:

X The scope of work has changed.

☐ The scope of work is <u>unchanged</u>.

			Inged: Provide brief description of revised scope of work incertals, products, and/or reports; attach additional pages as ne	
	#13 – and s In an	 Site design cod unshades and # additional amour 	agrees to provide the following amended services: This amordination/study; 14# - Wellness center La Clinica Coordination 16 - Bldg. B MPOE relocation. Also includes cost for the librat of \$500,000, which includes a contingency fee of \$55,380.00 ached and include further information regarding the scope.	on, #15 – Bldg. B envelope (exterior plaster ary exterior renovation add service request
2.	If ter	m is changed	The term of the contract is <u>unchanged</u> . X The term of the contract term is extended by an additional <u>Fifty-Nebruary 28, 2021</u> .	of the contract has <u>changed</u> . line Days, and the amended
3.	Compen			ct price has <u>changed.</u>
	If the	Programme and the second	n is changed: The not to exceed contract price is	
		X Increase	ed by: Five Hundred Thousand dollars, (\$500,000.00	with an \$55,380.00 contingency).
		☐ Decreas	sed by dollars and no/100 (\$).
4.	k (Remainin	e: <u>Nine Milli</u> \$9,107,465.00 g Provisions:	-Five Dollars (\$8,607,465.00), and after this amendment on, One Hundred Seven Thousand, Four Hundred. All other provisions of the Agreement, and prior Amendates as originally stated.	red Sixty-Five dollars and no/100
5.	Amendme	ent History:		
	□ TI	here are no pre	vious amendments to this Agreement. X This contract ha	s previously been amended as follows:
	No.	Date	General Description of Reason for Amendme	nt Amount of Increase (Decrease)
	01	3-28-2018	Compensation	\$74,760.00
	02	5-9-2018	Compensation	\$30,000.00
	03	9-12-2018	Compensation	\$20,950.00
				\$20,000.00

P.O. No.

OAKLAND UNIFIED SCHOOL DISTRICT

Ay AA 2/27/2020

lody London, President, Date

Jody London, President, Board of Education

Cido Johanna Trammall Sumarintandant

2/27/2020

Kyla Johnson-Trammell, Superintendent Secretary, Board of Education Date

Print Name, Title

Tadashi Nakakegawa, Interim Deputy Chief, Facilities Planning and Management

Date

Approval as to form:

9/20 Date

General Counsel, Facilities, Planning and Management

EXHIBIT "A" Scope of Work for Amendment

Contractor Name: LCA Architects

Detailed Description of Services to be provided: This amendment covers add service requests #13 – Site design coordination/study; 14# - Wellness center La Clinica Coordination, #15 – Bldg. B envelope (exterior plaster and sunshades and #16 – Bldg. B MPOE relocation. Also includes cost for the library exterior renovation add service request. In an additional amount of \$500,000, which includes a contingency fee of \$55,380.00.

- 2. Specific Outcomes:
- 3. Alignment with District Strategic Plan: Indicate the goals and visions supported by the services of this contract:

Ensure a high quality instructional core	0 Prepare students for success in college and careers
0 Develop social, emotional and physical health	X Safe, healthy and supportive schools
X Create equitable opportunities for learning	x Accountable for quality
0 High quality and effective instruction	0 Full service community district



Under the conditions of the Architect's Contract for Professional Services with the Owner, as required, the Architect notifies the Owner and the Owner hereby authorizes the Architect to perform Additional Services as previously agreed.

DATE:

September 17, 2019

LCA #14019

PROJECT:

Fremont High School Modernization & New Construction

OWNER:

Oakland Unified School District - Attn: Huy Hoang

WORK:

Site Design Coordination / Underground Utility / Survey

SCOPE OF SERVICES:

This Additional Service Request is for work performed to revise the construction documents in response to changing scope and unforeseen existing infrastructure that was not accurately documented in site survey information provided to the design team.

Bulletins 4-004, 4-004.1, 4-004.2, 4-004.3, 4-004.4, and 4-004.5 were issued to respond directly to underground utility coordination involving multiple iterations to the drawings. Bulletin 4-015 provided revised grading plans.

Landscape plans were revised for Increments 2, 3 and 4 as required to coordinate with the changes to civil plans.

For this work, we respectfully request the following compensation:

ASR FEE SCHEDULE

	Hours	Rate	Fee
LCA Architects	32	\$195	\$6,240.00
Calichi Design Group			
Increment 3 Plan Revisions			\$1,650.00
Increment 4 Plan Revisions			\$32,000.00
Keller Mitchell			
Amy Cupples	108.5	\$180	\$19,530.00
Irrigation Consultant	8	\$125	\$1,000.00
Total (fixed fee)			\$60 ,420.00



ADDITIONAL SERVICE REQUEST

13

If you have any questions, please let us know.

We look forward to being of assistance with this additional work.

Thank you

Carl Campos, ©EO LCA Architects 9/17/19 DATE

DISTRICT REPRESENTATIVE

DATE

hitects Authorization of Additional Services indicated

ATTACHMENTS

- Calichi Design Group ASR, dated September 16, 2019 (9 pages)
- Keller Mitchell ASR dated November 27, 2018 (1 page)
- Bulletin 4-004.5 and 4-015 (20 pages)







Under the conditions of the Architect's Contract for Professional Services with the Owner, as required, the Architect notifies the Owner and the Owner hereby authorizes the Architect to perform Additional Services as previously agreed.

PROJECT:

Fremont High School Modernization & New Construction LCA #14019

DATE:

September 13, 2018

OWNER:

Oakland Unified School District - Attn: Huy Hoang

WORK:

La Clinica Revisions

SCOPE OF SERVICES:

Following a meeting with La Clinica at OUSD on May 30, 2019 the design team was directed to proceed with additional revisions to the plans and specs to coordinate with requirements from La Clinica's dental exam team. Bulletin 4-010 was issued on July 8, 2019 and included 17 revised sheets of drawings from Architecture, Electrical, Plumbing and Mechanical as well as revised specs for specialty plumbing.

For this work, we respectfully request the following compensation:

ASR FEE SCHEDULE

	Hours	Rate	Fe e
LCA Architects Design	50	195	\$9,750.00
Guttman & Blaevoet – Mechanical, Plumbing, Fire Protection			\$14,800.00
EDesignC – Electrical, Low Voltage			\$2,750.00
Total (fixed fee)			\$27,300.00

If you have any questions, please let us know.

We look forward to being of assistance with this additional work.

Thank you

9/17/19

Carl Campos, CEO LCA Architects DATE

DISTRICT REPRESENTATIVE

tod

DATE

Authorization of Additional Services indicated

ATTACHMENTS

- Exhibit A 2019 Hourly Fee Schedule (1 page)
- Exhibit B Consultant Proposals G&B and EDesignC (4 pages)
- Exhibit C La Clinica Design Requirements Letter, IT and Equipment Markups
- Exhibit D Bulletin 4-010 (21 pages)



Exhibit A - 2019 HOURLY FEE SCHEDULE*

DESCRIPTION	HOURLY RATE
Principal	\$215.00
Associote	\$190.00 to \$215.00
Project Monager	\$195.00
Construction Monager	\$150.00 to \$185.00
Project Architect	\$135.00 to \$185.00
Quality Control Monager	\$195.00
Specifications Writer	\$195.00
Job Captain	\$115.00 to \$130.00
Designer	\$95.00 to \$175.00
CAD Tech	\$95.00 to \$140.00
Project Coordinator	\$95.00 to \$135.00
Administration/Research/Presentations	\$90.00 to \$125.00
Clerical	\$105.00
Architectural Animation – Preparation of computer generated views, renderings and simulations of architectural interiors and exteriors. Preparation of video "fly-by's," walkthrough's, and other simulations.	\$170.00/hr.
Expert Witness — Review of documents, meetings, site visits, telephone conferences, administration of the documents and materials, research, deposition, testimony, court appearances, and travel time.	\$500.00/hr.
Perspective Sketches and Renderings, Visual Simulations	On a Per Drawing Basis
Mileage (outside of the Walnut Creek area) **as adjusted by IRS guidelines	0.58/mile**

Copies, prints, CADD plots, photography, preparing and campiling .pdf sets, scanning, colored print mounting, long distance phone colls, postage, express mail, and travel outside the Walnut Creek area will be billed an a reimbursable basis: at cost plus 15%.

Overtime - If overtime is required by staff, to meet a customer's timing request, additional hourly fee charges may apply. California employment law will apply.

^{*} Effective 01/01/2019. Subject to change quarterly.



Under the conditions of the Architect's Contract for Professional Services with the Owner, as required, the Architect notifies the Owner and the Owner hereby authorizes the Architect to perform Additional Services as previously agreed.

PROJECT:

Fremont High School Modernization & New Construction LCA #14019

DATE:

September 13, 2018

OWNER:

Oakland Unified School District - Attn: Huy Hoang

WORK:

Building B Envelope (New Plaster and Sun Shades)

SCOPE OF SERVICES:

OUSD provided direction to the design team to proceed with work on replacing the exterior plaster on building B (email from Huy on 8/2/19) and providing new exterior sunshades in lieu of salvaging and repainting the existing perforated steel panels (email from Huy on 6/18/19).

Cahill provided cost estimates for this new scope totaling \$590,000 (\$165,000 for the sun shades and 425,000 for the plaster replacement). Design fees are based on 9% of the construction budget in accordance with Article 6 of the Agreement for Architectural Services dated April 13, 2016.

For this work, we respectfully request the following compensation:

ASR FEE SCHEDULE

Total (fixed fee)	\$53,100.00
KPW Structural Engineers	\$15,000.00
LCA Architects	\$38,100.00
·	Fee

If you have any questions, please let us know.

We look forward to being of assistance with this additional work.

Thank you

9/13/19

Carl Campos, CEO LCA Architects DATE DISTRICT REPRESENTATIVE

Authorization of Additional Services indicated

DATE

ATTACHMENTS

- Exhibit A 2019 Hourly Fee Schedule (1 page)
- Exhibit B Consultant Proposals KPW Structural Engineers (1 page)
- Exhibit C Cahill Cost Estimates (2 pages)
- Exhibit D Bulletin 3-006 and 3-006.1Plaster Replacement, and CCD 3-001 Sunshades (98 pages)



Exhibit A - 2019 HOURLY FEE SCHEDULE*

DESCRIPTION	HOURLY RATE	
Principal	\$215.00	
Associate	\$190.00 to \$215.00	
Project Manager	\$195.00	
Construction Manager	\$150.00 to \$185.00	
Project Architect	\$135.00 to \$185.00	
Quality Control Manager	\$195.00	
Specifications Writer	\$195.00	
Job Captain	\$115.00 to \$130.00	
Designer	\$95.00 to \$175.00	
CAD Tech	\$95.00 to \$140.00	
Project Coordinator	\$95.00 to \$135.00	
Administration/Research/Presentations	\$90.00 to \$125.00	
Clerical	\$105.00	
Architectural Animation – Preparation of computer generated views, renderings and simulations of architectural interiors and exteriors. Preparation of video "fly-by's," walkthrough's, and other simulations.	\$170.00/hr.	
Expert Witness – Review of documents, meetings, site visits, telephone conferences, administration of the documents and materials, research, deposition, testimony, court appearances, and travel time.	\$500.00/hr.	
Perspective Sketches and Renderings, Visual Simulations	On a Per Drawing Basis	
Mileage (outside of the Walnut Creek area) **as adjusted by IRS guidelines	0.58/mile**	

Copies, prints, CADD plots, photography, preparing and compiling .pdf sets, scanning, colored print mounting, long distance phone calls, pastage, express moil, and travel outside the Walnut Creek area will be billed on a reimbursable basis: ot cost plus 15%.

Overtime - If overtime is required by staff, to meet a customer's timing request, additional hourly fee charges may apply. California employment law will apply.

^{*} Effective 01/01/2019. Subject to change quarterly.



Under the conditions of the Architect's Contract for Professional Services with the Owner, as required, the Architect notifies the Owner and the Owner hereby authorizes the Architect to perform Additional Services as previously agreed.

PROJECT:

Fremont High School Modernization & New Construction LCA #14019

DATE:

September 17, 2018

OWNER:

Oakland Unified School District - Attn: Huy Hoang

WORK:

Building B MPoE Relocation

SCOPE OF SERVICES:

LCA facilitated a conference call with representatives from OUSD, Cahill, Calichi Design Group, and EDesignC on May 9th, 2019 to discuss underground utility coordination related to the Modernization of Bldg B and construction of new Gymnasium. That discussion led to direction from OUSD to proceed with redesign of site electrical systems to create a new Main Point of Entry (MPoE) for the campus on the ground floor of Building B as part of our Increment 3 work. This relieves congestion in the existing location in the basement of Building C and provides OUSD with a more convenient location to consolidate services for Fremont High School.

Followup site meetings occurred in conjunction with OAC meetings on May 15th and May 29th, and a conference call occurred on May 30th for final coordination prior to issuing the bulletins for Increments 2, 3 & 4, which documented the necessary revisions.

For this work, we respectfully request the following compensation:

ASR FEE SCHEDULE

	Fee
LCA Architects	\$5,000.00
Calichi Design Group - Civil	\$8,000.00
EDesignC Electrical Engineers	\$1,800.00
Total (fixed fee)	\$14,800.00

If you have any questions, please let us know. We look forward to being of assistance with this additional work.

Thank you

9/17/19

Carl Campos, CEC LCA Architects DATE

DISTRICT REPRESENTATIVE

DATE

A Architects Authorization of Additional Services indicated

ATTACHMENTS

- Exhibit A 2019 Hourly Fee Schedule (1 page)
- Exhibit B Consultant Proposals Calichi Design Group (7 pages), EDesignC (1 page)
- Exhibit C Bulletin 2-027 MPoE Tie In, 3-002 Bldg B MPoE, 4-016 Stadium Electrical (16 pages)



Exhibit A - 2019 HOURLY FEE SCHEDULE*

DESCRIPTION	HOURLY RATE	
Principal	\$215.00	
Associate	\$190.00 to \$215.00	
Praject Manager	\$195.00	
Construction Manager	\$150.00 to \$185.00	
Praject Architect	\$135.00 to \$185.00	
Quality Cantrol Manager	\$195.00	
Specifications Writer	\$195.00	
Job Captain	\$115.00 to \$130.00	
Designer	\$95.00 to \$175.00	
CAD Tech	\$95.00 to \$140.00	
Project Caardinator	\$95.00 to \$135.00	
Administration/Research/Presentations	\$90.00 to \$125.00	
Clerical	\$105.00	
Architectural Animation – Preparation of computer generated views, renderings and simulations of architectural interiors and exteriors. Preparation of video "fly-by's," walkthrough's, and other simulations.	\$170.00/hr.	
Expert Witness – Review of documents, meetings, site visits, telephone conferences, administration of the documents and materials, research, deposition, testimony, court appearances, and travel time.	\$500.00/hr.	
Perspective Sketches and Renderings, Visual Simulations	On a Per Drawing Basis	
Mileage (outside of the Walnut Creek area) **as adjusted by IRS guidelines	0.58/mile**	

Copies, prints, CADD plots, photography, preparing and compiling .pdf sets, scanning, colored print maunting, long distance phone calls, postage, express mail, and travel outside the Walnut Creek areo will be billed on a reimbursable basis: at cost plus 15%.

Overtime - If overtime is required by staff, to meet a customer's timing request, additional hourly fee charges may apply. California employment law will apply.

^{*} Effective 01/01/2019. Subject to change quarterly.

Keller Mitchell & Co.

Landscape Architecture

302 Fourth Street Oakland, CA 94607 T (510) 451-9987 F (510) 452-9987

November 27, 2018

Brent Randall LCA Architects 590 Ygnacio Valley Road, Suite 310 Walnut Creek, CA 94596

Subject:

Fremont High School Increment #2, 3 & 4

Landscape Architectural Services



We've had some changes to the drawings that are difficult for our firm to absorb at Fremont High School. In Increment #2, the bio retention has changed three times. For the third time our irrigation consultant will have to recalculate the water budget, modify the irrigation drawings and we will have to re work the planting to fit within the new configuration of the bio retention area.

Originally when we set up the project, we had 3 increment packages. When it went for 4 packages, we didn't charge an extra service even though it took time to re insert a new title block, add an additional set of specifications and re position the sheet layout. Lately, we have had to re work our drawings due to changes in the walls, moving the basketball court and adding trees for the Increment 4 package. Initially, it didn't appear to have an impact until last month and here is the time that has been spent.

Amy Cupples

84.5 hours @ \$180 = \$15,210 (October hours)

Amy Cupples

24 hours @ \$ 180 = \$ 4,320 (November hours)

Irrigation consultant

8 hours @ \$ 125 = \$ 1,000 (November hours)

TOTAL

\$ 20,530

Although our irrigation consultant has not started his work, he has seen the revisions and gave me an estimate.

Sincerely,

Jacque Keller President

m Kelm

www.kellermitchell.com California license no. 1060



September 16, 2019

Page 11

Mr. Joel Williams Architect LCA Architects, Inc. 590 Ygnacio Valley Road, Suite 310 Walnut Creek, CA 94596 (925) 944-1626

RE: Additional Service Request (ASR) #2 for Professional Civil Engineering and related services for the Fremont High School Campus Renovations Increments 3 and 4

Mr. Williams:

CaliChi Design Group ("CDG" or "the Consultant") is pleased to submit this Additional Service Request (the "ASR") to LCA Architects, Inc. ("the Client") to provide civil engineering and associated services for the above-referenced project ("The Project").

PROJECT UNDERSTANDING: This ASR #2 is based on the District issuing a revised topographic survey on March 12, 2018 for the site with additional information and utilities shown along with potholing efforts by the Contractor and subsequent coordination, redesign, and plan revisions issued resulting from the newly discovered underground utility information.

The following assumptions have been used to draft this ASR:

- There are no changes to the legal property boundary or easements.
- The standards and practices in effect at all agencies having jurisdiction at the time of this ASR will remain unchanged and in effect throughout the course of the Project. Should there be changes to the development code, or revisions to the standards that will result in changes to the scope of services or project as presented, CDG will provide revisions to the plans and supplemental studies, as required. This work will be completed under a separate contract.

The following items, if required, will be provided by others:

• Payment of all Permit or Impact Fees resulting from the revisions.

The following items, if required or desired, may be provided as an Additional Service:

- Physical Utility Exploration, Potholing, Mechanical Detection, Verification, Testing, or Inspections
- Certifications or Liability Releases

SCOPE OF SERVICES:

<u>Task 1: Increment 3 Plan Site, Grading, and Utility Revisions</u> – CDG revised the Construction Documents for Increment 3 to reflect the site features, doorways, and utilities added to the survey provided by the District.

In addition to adding existing utilities from the District provided as-builts to the District provided survey, an excessive number of bulletins were issued as a direct result of undocumented, or unforeseen utility coordination during construction. Hours spent to date on the revisions are provided as Attachment A.

Deliverable: Electronic copies (AutoCAD and pdf) of the revised plans.



Page | 2

<u>Task 2: Increment 4 Plan Site, Grading, and Utility Revisions</u> – CDG revised the Construction Documents for Increment 4 to reflect the site features, doorways, and utilities added to the survey provided by the District.

In addition to adding existing utilities from the District provided as-builts to the District provided survey, an excessive number of bulletins were issued as a direct result of undocumented, or unforeseen utility coordination during construction. Hours spent to date on the revisions are provided as Attachment A.

<u>Additional Services</u> - Any services not specifically and expressly listed in the Tasks above may be completed on an hourly basis. Subsequent iterations of any of the Tasks listed above can be undertaken using for the same scope and fee that appears above if undertaken within 6 months of the date of this ASR. Should Additional Services be undertaken on an hourly basis, and if requested by the Client, CDG will provide the Client with an hour estimate (with conditions) for the requested scope of services. In addition to this remedy, the Client has the option to renegotiate lump sum fees for additional consulting services.

<u>Information Provided By Client</u> - CDG shall be entitled to rely on the completeness and accuracy of all information provided by the Client. The following information shall be provided by the Client:

- Signed ASR
- Legal access to the site
- Previous project submittals, conditions of approval or other correspondence with agencies
- Comprehensive utility as-builts in pdf format for the site
- Any project fces due to any agency having jurisdiction.

<u>Schedule</u> - CDG will provide its services in a professional manner in order to meet a mutually agreed upon schedule.

<u>Use of Information</u> - The Client may use the information produced as part of its due diligence, but should not use it as the sole basis for the Client's decision making. CDG will endeavor to research site development issues and constraints to the extent practical given the scope, budget, and schedule agreed to with the Client. CDG's assessment is based in large part on information provided to us by others (agency staff, Utility Company Representatives, etc.) and therefore is only as accurate and complete as the information provided by others. New issues may arise during development because of changes in governmental rules and policy, changed circumstances, or unforeseen conditions. The scale of due diligence to be undertaken at this point in time is limited. To fully determine all site constraints additional studies will be required.

<u>Closure</u> - In addition to the matters set forth herein, our ASR shall include and be subject to, and only to, the terms and conditions in the attached Standard Provisions, which are incorporated by reference. As used in the Standard Provisions, the terms "the Consultant" and "CDG" shall refer to CaliChi Design Group, and the term "the Client" shall refer to LCA Architects, Inc.



Page |3

METHOD OF COMPENSATION: Additional Service Request (ASR) #2 for Professional Civil Engineering and related services for the Fremont High School Campus Renovations Increments 3 and 4

Task	Task Description		Labor Fee	
1	Increment 3 Plan Revisions		\$	1,650
2	Increment 4 Plan Revisions		\$	32,000

Fees listed above are Lump Sum unless specified otherwise. All Terms and Conditions shall be per the Base Contract dated December 16, 2015.

If you concur in all the foregoing and wish to direct us to proceed with the services, please execute this ASR in the spaces provided below and return a copy to us by email. Fees and times stated in this ASR are valid for thirty (30) days after the date of this letter.

We appreciate the opportunity to present this proposal to you. Please do not hesitate to contact me if you have any questions.

CaliChi Design Group

2 2>6

7	
BY:	Reco V. Prianto, P.E., LEED AP
TITLE:	Principal
DATE:	September 16, 2019



ATTACHMENT A

PROJECT TIME ENTRIES

PROJECT(MANAGER): 16.023.003 - 024 ASR Incr 4--Redesign from new topo (Prianto, Reco)

DATE	ACTIVITY	DESCRIPTION	HRS	CLIENT HOURS	COST	AMOUNT
Emrich, Brian				anaan arise — Sessee s	•	
9/13/2018	QC:	Includes internal and client QC Review/coordination, as well as internal comment pick-up	1.00	1.00	\$59.38	\$125.00
7/31/2018	TE Open Bal:	Time Entry Open Balance	4.00	4.00	\$237.52	\$500.00
		Emrich, Brian TOTAL:	5.00	5.00	\$296.90	\$625.00
Johnson, Mark						
11/21/2018	Base/Bldg Files:	BASE x-ref setup, Coordination with Design Team,	2.00	2.00	\$104.88	\$250.00
11/26/2018	Base/Bldg Files:	BASE x-ref setup, Coordination with Design Team,	8.00	8.00	\$419.52	\$1,000.00
12/7/2018	Reports:	Any report, e.g. Feasibility, Drainage, Sanitary Sewer, Hydraflows, Calculations, etc.	2.00	2.00	\$104.88	\$250.00
9/19/2018	Sheet Productio:	Includes: Labels, callouts, annotations, all sheets listed per contract, add'l as needed	2.00	2.00	\$104.88	\$250.00
9/21/2018	Sheet Productio:	Includes: Labels, callouts, annotations, all sheets listed per contract, add'l as needed	4.00	4.00	\$209.76	\$500.00
9/25/2018	Sheet Productio:	Includes: Labels, callouts, annotations, all sheets listed per contract, add"l as needed	4.00	4.00	\$209.76	\$500.00
12/7/2018	Sheet Productio:	Includes: Labels, callouts, annotations, all sheets listed per contract, add'l as needed	4.00	4.00	\$209.76	\$500.00

PROJECT TIME ENTRIES

PROJECT(MANAGER): 16.023.003 - 024 ASR Incr 4--Redesign from new topo (Prianto, Reco)

DATE	ACTIVITY	DESCRIPTION	HRS	CLIENT HOURS	COST	AMOUNT
7/31/2018	TE Open Bal:	Time Entry Open Balance	56.00	56.00	\$2,936.64	\$7,000.00
		Johnson, Mark TOTAL:	82.00	82.00	\$4,300.08	\$10,250.00
Landes, Stephen						
7/31/2018	TE Open Bal:	Time Entry Open Balance	9.50	9.50	\$781.00	\$1,187.50
		Landes, Stephen TOTAL:	9.50	9.50	\$781.00	\$1,187.50
Lau, Karl						
Lau, Nan						
9/12/2018	QC:	Includes internal and client QC Review/coordination, as well as internal comment pick-up	1.00	1.00	\$54.82	\$125.00
9/17/2018	QC:	Includes internal and client QC Review/coordination, as well as	1.00	1.00	\$54.82	\$125.00
3/17/2010	QC.	internal comment pick-up	1.00	1.00	W07.02	0120.00
9/19/2018	RFIs:	RFIs	0.25	0.25	\$13.71	\$31.25
9/11/2018	Sheet Productio:	Includes: Labels, callouts, annotations, all sheets listed per contract, add'l as needed	1.50	1.50	\$82.23	\$187.50
9/25/2018	Sheet Productio:	Includes: Labels, callouts, annotations, all sheets listed per	2.00	2.00	\$109.64	\$250.00
3/23/2010	Office(1 foddelio.	contract, add'l as needed				
9/25/2018	Sheet Productio:	Includes: Labels, callouts, annotations, all sheets listed per contract, add'l as needed	1.50	1.50	\$82.23	\$187.50
9/25/2018	Sheet Productio:	Includes: Labels, callouts, annotations, all sheets listed per contract, add'l as needed	1.00	1.00	\$54.82	\$125.00
12/12/2018	Sheet Productio:	Includes: Labels, callouts, annotations, all sheets listed per contract, add'l as needed	1.00	1.00	\$54.82	\$125.00
12/12/2018	Sheet Productio:	Includes: Labels, callouts, annotations, all sheets listed per contract, add'l as needed	0.50	0.50	\$27.41	\$62.50
5/14/2019	Sheet Productio:	includes: Labels, callouts, annotations, all sheets listed per contract, add'l as needed	2.50	2 .50	\$137.05	\$312.50
12/12/2018	SWCP & Question:	Prelim Stormwater analysis, C.3 question, supplement form for planning submittal, Prelim SWCP, Calc	1.50	1.50	\$82.23	\$ 187.50
7/31/2018	TE Open Bal:	Time Entry Open Balance	21.25	21.25	\$1,164.93	\$2,656.25
9/18/2018	Utility:	Includes preliminary Utility layout	0.50	0.50	\$27.41	\$62.50
5/6/2019	Utility:	includes preliminary Utility layout	1.75	1.75	\$95.94	\$218.75
5/7/2019	Utility:	Includes preliminary Utility layout	0.50	0.50	\$27.41	\$62.50
		Lau, Karl TOTAL:	37.75	37.75	\$2,069.46	\$4,718.75
Patol Jaion						
Patel, Jalpa						
8/1/2018	QC:	Includes internal and client QC Review/coordination, as well as internal comment pick-up	1.50	1.50	\$62.25	\$187.50

PROJECT TIME ENTRIES

PROJECT(MANAGER): 16.023.003 - 024 ASR Incr 4--Redesign from new topo (Prianto, Reco)

,	. ,	· · · · · · · · · · · · · · · · · · ·	- (,		
DATE	ACTIVITY	DESCRIPTION	HRS	CLIENT HOURS	COST	AMOUNT
8/2/2018	QC:	Includes internal and client QC Review/coordination, as well as internal comment pick-up	1.00	1.00	\$41.50	\$125.00
8/7/2018	QC:	Includes internal and client QC Review/coordination, as well as internal comment pick-up	2.00	2.00	\$83.00	\$250.00
8/8/2018	QC:	Includes internal and client QC Review/coordination, as well as internal comment pick-up	1.00	1.00	\$41.50	\$125,00
8/6/2018	Respnd Ext Comm:	Includes: QC pickup and validation of comments, Comment response letter	3.50	3.50	\$145.25	\$437.50
7/31/2018	TE Open Bal:	Time Entry Open Balance	10.50	10.50	\$435.75	\$1,312.50
8/13/2018	Util Modeling:	Utility Modeling	3.00	3.00	\$124.50	\$375.00
		Patel, Jalpa TOTAL:	22.50	22.50	\$933.75	\$2,812.50
Prianto, Reco						
7/31/2018	TE Open Bal:	Time Entry Open Balance	4.00	4.00	\$535.36	\$740.00
		Prianto, Reco TOTAL:	4.00	4.00	\$535.36	\$7 40.00
Schlehr, Patrick						
8/7/2018	Base/Bldg Files:	BASE x-ref setup, Coordination with Design Team,	3.50	3.50	\$279.90	\$437.50
9/14/2018	Base/Bldg Files:	BASE x-ref setup, Coordination with Design Team,	1,00	1.00	\$79.97	\$125.00
9/17/2018	Base/Bldg Files:	BASE x-ref setup, Coordination with Design Team,	8.00	8.00	\$639.76	\$1,000.00
9/25/2018	Base/Bldg Files:	BASE x-ref setup, Coordination with Design Team,	0.50	0.50	\$39.99	\$62.50
12/12/2018	Base/Bldg Files:	BASE x-ref setup, Coordination with Design Team,	2.50	2.50	\$199.93	\$312.50
5/2/2019	Base/Bldg Files:	BASE x-ref setup, Coordination with Design Team,	3.00	3.00	\$239.91	\$375.00
5/3/2019	Base/Bldg Files:	BASE x-ref setup, Coordination with Design Team,	4.00	4.00	\$319.88	\$500.00
5/6/2019	Base/Bldg Files:	BASE x-ref setup, Coordination with Design Team,	3.00	3.00	\$239.91	\$375.00
5/7/2019	Base/Bldg Files:	BASE x-ref setup, Coordination with Design Team,	4.25	4.25	\$339.87	\$531.25
5/8/2019	Base/Bldg Files:	BASE x-ref setup, Coordination with Design Team,	5.00	5.00	\$399.85	\$625.00
8/6/2018	Grading:	Grading	1.00	1.00	\$79.97	\$125.00
9/13/2018	Meetings:	Includes both in-person and over the phone or computer	1.00	1.00	\$79.97	\$125.00
11/26/2018	Meetings:	Includes both in-person and over the phone or computer	3.00	3.00	\$239.91	\$375.00
2/26/2019	Meetings:	Includes both in-person and over the phone or computer	0.75	0.75	\$59.98	\$93.75
8/10/2018	QC:	Includes internal and client QC Review/coordination, as well as internal comment pick-up	1.00	1.00	\$79.97	\$ 125.00
8/13/2018	QC:	Includes internal and client QC Review/coordination, as well as internal comment pick-up	4.00	4.00	\$319.88	\$500.00

PROJECT TIME ENTRIES

PROJECT(MANAGER): 16.023.003 - 024 ASR Incr 4--Redesign from new topo (Prianto, Reco)

DATE	ACTIVITY	DESCRIPTION	HRS	CLIENT HOURS	COST	AMOUNT
8/20/2018	QC:	Includes internal and client QC Review/coordination, as well as internal comment pick-up	0.25	0.25	\$19.99	\$31.25
8/27/2018	QC:	Includes internal and client QC Review/coordination, as well as internal comment pick-up	1.00	1.00	\$7 9.97	\$125.00
9/13/2018	QC:	Includes internal and client QC Review/coordination, as well as internal comment pick-up	5.00	5.00	\$399.85	\$625.00
9/14/2018	QC:	Includes internal and client QC Review/coordination, as well as internal comment pick-up	1.00	1.00	\$79.97	\$125.00
9/24/2018	QC:	Includes internal and client QC Review/coordination, as well as internal comment pick-up	0.75	0.75	\$59.98	\$93.75
10/1/2018	QC:	Includes internal and client QC Review/coordination, as well as internal comment pick-up	5.00	5.00	\$399.85	\$625.00
10/2/2018	QC:	Includes internal and client QC Review/coordination, as well as internal comment pick-up	4.50	4.50	\$359.87	\$562.50
10/11/2018	QC:	Includes internal and client QC Review/coordination, as well as internal comment pick-up	3.00	3.00	\$239.91	\$375.00
10/12/2018	QC:	Includes internal and client QC Review/coordination, as well as internal comment pick-up	0.75	0.75	\$59.98	\$93.75
10/23/2018	QC:	Includes internal and client QC Review/coordination, as well as internal comment pick-up	0.25	0.25	\$19.99	\$31.25
10/24/2018	QC:	Includes internal and client QC Review/coordination, as well as internal comment pick-up	3.25	3.25	\$259.90	\$406.25
12/5/2018	QC:	Includes internal and client QC Review/coordination, as well as internal comment pick-up	1.00	1.00	\$79.97	\$125.00
12/10/2018	QC:	Includes internal and client QC Review/coordination, as well as internal comment pick-up	0.25	0.25	\$19.99	\$31.25
12/12/2018	QC:	Includes internal and client QC Review/coordination, as well as internal comment pick-up	2.50	2.50	\$199.93	\$312.50
1/8/2019	QC;	Includes internal and client QC Review/coordination, as well as internal comment pick-up	4.00	4.00	\$319.88	\$50 0.00
1/9/2019	QC:	Includes internal and client QC Review/coordination, as well as internal comment pick-up	1.00	1.00	\$79.97	\$125.00
3/18/2019	QC:	Includes internal and client QC Review/coordination, as well as internal comment pick-up	0.25	0.25	\$19.99	\$31.25
3/22/2019	QC:	Includes internal and client QC Review/coordination, as well as internal comment pick-up	1.00	1.00	\$79.97	\$125.00
8/3/2018	Reports:	Any report, e.g. Feasibility, Drainage, Sanitary Sewer, Hydraflows, Calculations, etc.	0.25	0.25	\$19.99	\$31.25
9/19/2018	Sheet Productio:	Includes: Labels, callouts, annotations, all sheets listed per contract, add'l as needed	0.25	0.25	\$19.9 9	\$31.25

PROJECT TIME ENTRIES

PROJECT(MANAGER): 16.023.003 - 024 ASR Incr 4--Redesign from new topo (Prianto, Reco)

DATE	ACTIVITY	DESCRIPTION	HRS	CLIENT HOURS	COST	AMOUNT
9/28/2018	Sheet Productio:	Includes: Labels, callouts, annotations, all sheets listed per contract, add'l as needed	4.00	4.00	\$319.88	\$500.00
10/16/2018	Sheet Productio:	Includes: Labels, callouts, annotations, all sheets listed per contract, add'l as needed	2.25	2.25	\$179.93	\$281.25
10/31/2018	Sheet Productio:	Includes: Labels, callouts, annotations, all sheets listed per contract, add'l as needed	8.00	8.00	\$639.76	\$1,000.00
7/31/2018	TE Open Bal:	Time Entry Open Balance	51.25	51.25	\$4,098.46	\$6,406.25
		Schlehr, Patrick TOTAL:	146.25	146.25	\$11,695.61	\$18,281.25
•		16.023.003-024 TOTAL:	307.00	307.00	\$20,612.15	\$38,615.00

PROJECT(MANAGER): 16.023.003 - 023 ASR Incr 3--Redesign from new topo (Prianto, Reco)

DATE	ACTIVITY	DESCRIPTION	HRS CLI	ENT HOURS	COST	AMOUNT
Johnson, Mark	ve			**************************************	The state of the s	
7/31/2018	TE Open Bal:	Time Entry Open Balance	2.00	2.00	\$104.88	\$250.00
****		Johnson, Mark TOTAL:	2.00	2.00	\$104.88	\$250.00
Lau, Karl						
5/8/2019	Sheet Productio:	Includes: Labels, callouts, annotations, all sheets listed per contract, add'l as needed	1.00	1.00	\$ 54.82	\$125.00
		Lau, Karl TOTAL:	1.00	1.00	\$54.82	\$125.00
Patel, Jalpa						
1/17/2019	Respnd Ext Comm:	Includes: QC pickup and validation of comments, Comment response letter	4.00	4.00	\$166.00	\$500.00
1/18/2019	Respnd Ext Comm:	Includes: QC pickup and validation of comments, Comment response letter	1.00	1.00	\$ 41.50	\$125.00
1/21/2019	Respnd Ext Comm:	Includes: QC pickup and validation of comments, Comment response letter	1.00	1.00	\$41.50	\$125.00
1/22/2019	Respnd Ext Comm:	Includes: QC pickup and validation of comments, Comment response letter	1.00	1.00	\$41.50	\$125.00
7/31/2018	TE Open Bal:	Time Entry Open Balance	3.25	3.25	\$134.88	\$406.25
		Patel, Jalpa TOTAL:	10.25	10.25	\$425.38	\$1,281.25
		16.023.003-023 TOTAL:	13.25	13.25	\$585.08	\$1,656.25



DSA File # 1-H8
DSA Appl. # 01-116833
DSA P.T.N. # 61259 - 377

Bulletin 4-004.5 July 15, 2019 Date: Fremont High School Modernization & New Construction Project: DISTRIBUTION Increment #4 4610 Foothill Blvd., Oakland Ca. 94601 Owner Contractor Oakland Unified School District Owner: Inspector DSA THIS IS NOT A CHANGE ORDER Please submit an itemized quotation for changes in the Contract Sum and/or Time incidental to proposed modifications to the Contract Document described herein. **ACTION** You are authorized to proceed with this work at no increase in price. The District has authorized you to proceed with this work. Submit your cost for revised work. Submit your credit for revised work. You are not authorized to proceed with this work until DSA approval. DESCRIPTION Bulletin 4-004.5 Adjusted is the profile of the SD line to cross under the existing duct bank that Cahill found to terminate into the existing library that was previously unknown. o Added is a leg of the INC1 SD to INC4 to pick up the Northwest corner RWL from the existing library. o It would be best if the line from the SD lift station at the bottom of the stairs was also connected to this leg. Lowered are the storm line profile crossings of the grade beam on the west side of the gym near the track, to coordinate with structural and get the sleeves within the bottom 3rd of the Updated is the table of varies gravity line utility crossings. See table on sheet C6.0. o Updated is the invert elevation of the 4" SD Line that Dylan Strangmeyer brought to our attention on Thursday 7/11. Holding the downstream invert of 36.71 and a slope of 1%, the correct IE at the building is 36.86. Revised Bulletin 4-004.4 responds to communication from CFJV that a portion of SD line was already installed per 4-004.2. Inverts and crossings adjusted per phone conversation between Cahill, Calichi & LCA. Revised Bulletin 4-004.3 responds to RFI's 4-064 & 4-073 as well as additional information observed and provide by contractor regarding existing conditions that differ from as-built and survey information used in design. SD, Gas, and SS lines have been

BY: Joel Williams 7/15/19

Domestic water supply pipe size was also revised in coordination with plumbing requirements.

Bldg B.

coordinated around ductbank using info. provided by CFJV. Electrical utilities have been coordinated with needs for MPoE in

Revised Bulletin 4-004.2 responds to email from contractor to revise invert elevations between POC at building and main tie-ins.

(Description continued)

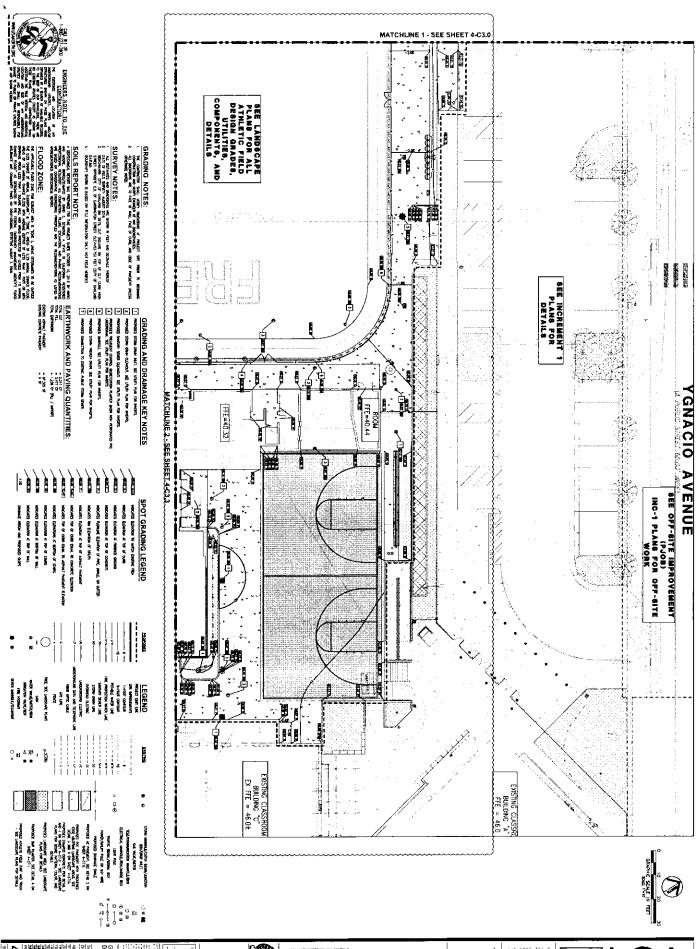
- Revised bulletin 4-004.1 adds two plumbing sheets (4-P2.01 and 4-P2.02) documenting revisions in response to RFI 4-037.1 and RFI 4-044 related to furring behind urinals and piping outside of walls.
- This bulletin provides revised civil utility plans and underground plumbing plans in response to the following RFI's: 4-039
 Plumbing Stub Outs, 4-040 FSR Location (see also CCD 4-003 pending DSA Approval), 4-045 Storm Drain, 4-049 Conc Duct & SD, 4-050 Utility Pole & SD.

Revision History

Table below shows sheets that have been issued in each version of this bulletin. Sheets listed in red were revised for that bulletin. Sheets listed in italic were revised for a previous bulletin and reissued. Bulletin 4-004.5 consolidates all previously issued sheets and is meant to supersede all previous versions.

Bulletin Revision Issues

4-004	4-004.1	4-004.2	4-004.3	4-004.4	4-004.5
				4-C1.3	4-C1.3
					4-C3.1
4-C6.0	4-C6.0	4-C6.0	4-C6.0	4-C6.0	4-C6.0
4-C6.1	4-C6.1	4-C6.1	4-C6.1		4-C6.1
4-C6.2	4-C6.2	4-C6.2	4-C6.2		4-C6.2
4-C6.3	4-C6.3	4-C6.3	4-C6.3	4-C6.3	4-C6.3
				4-C7.2	4-C7.2
4-P1.01	4-P1.01	4-P1.01			4-P1.01
4-P1.02	4-P1.02	4-P1.02			4-P1.02
	4-P2.01	4-P2.01			4-P2.01
	4-P2.02	4-P2.02			4-P2.02
			4-E1.00		4-E1.00



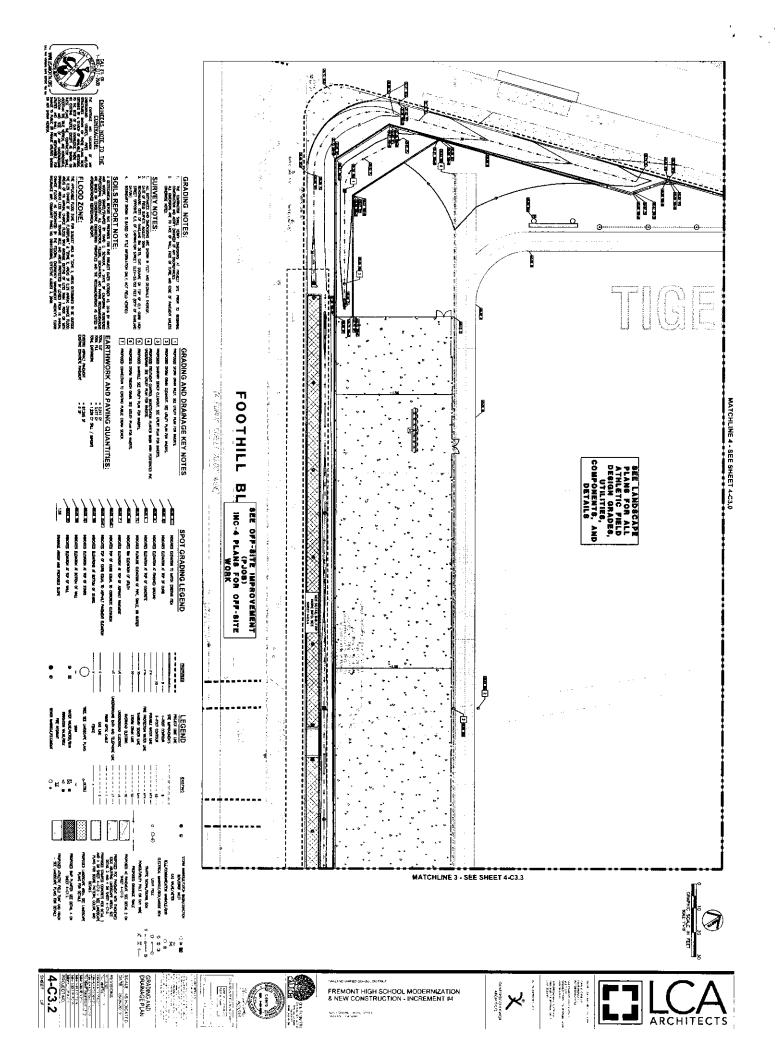






0.404.0







DSA File DSA Appl. DSA P.T.N. # 1-H8 # 01-116833 # 61259 - 377

Date:

June 26 2019

Bulletin 4-015

Project:

Fremont High School Modernization & New Construction

Increment #4

4610 Foothill Blvd., Oakland Ca. 94601

Owner:

Oakland Unified School District

DISTRIBUTION

X Owner
X Contractor
X Inspector
DSA

THIS IS NOT A CHANGE ORDER

Please submit an itemized quotation for changes in the Contract Sum and/or Time incidental to proposed modifications to the Contract Document described herein.

ACTION

Х	You are authorized to proceed with this work at no increase in price.
U	The Dietrict has authorized you to proceed with this work

x The District has authorized you to proceed with this work.
 Submit your cost for revised work.

Submit your cost for revised work.

Submit your credit for revised work.

You are not authorized to proceed with this work until DSA approval.

DESCRIPTION

Summary:

This bulletin provides revised grading plans, in coordination with storm drain design issued

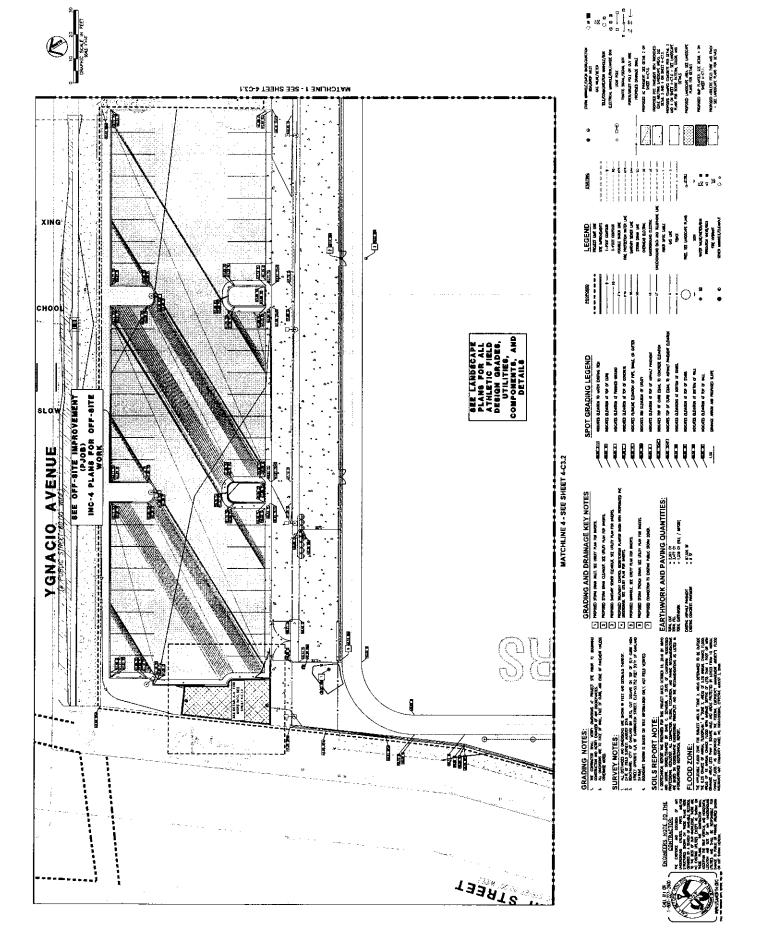
as part of Bulletin 4-004.3.

ATTACHMENTS

Grading and Drainage Sheets: 4-C3.0, 4-C3.1, 4-C3.2, 4-C3.3, 4-C3.4

BY: Joel Williams

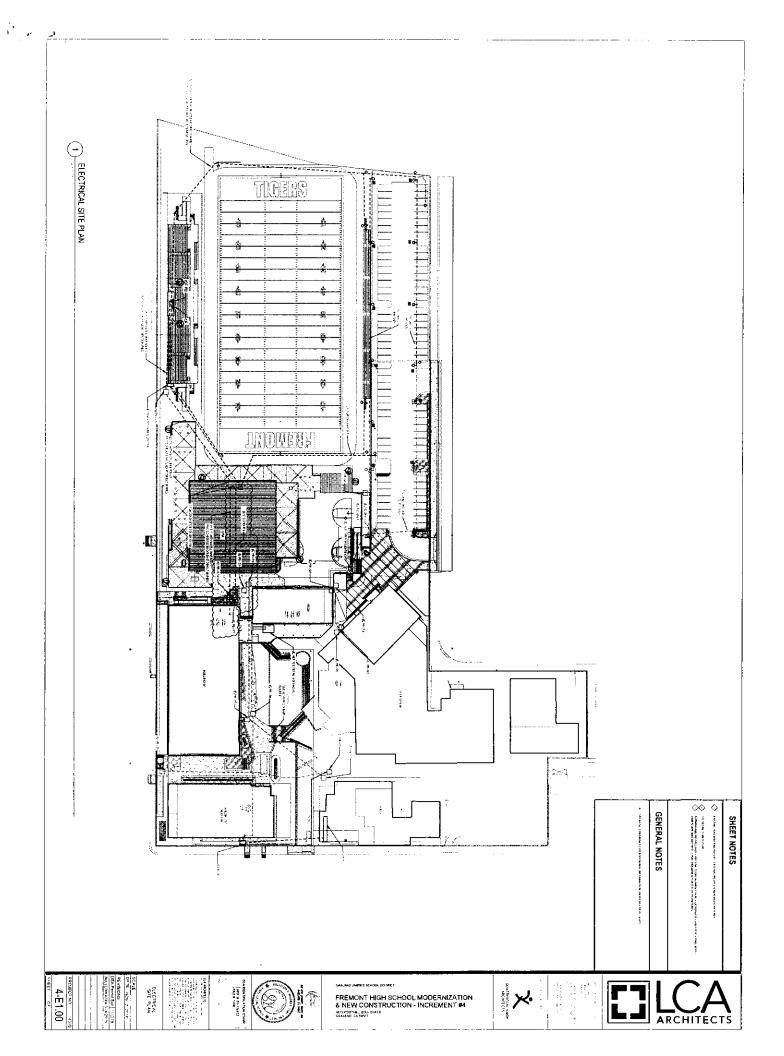
6/26/19

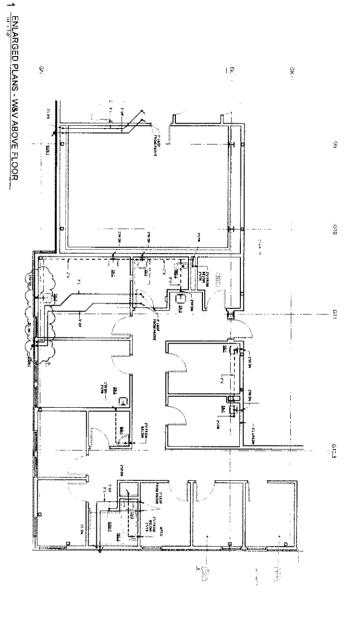


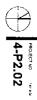














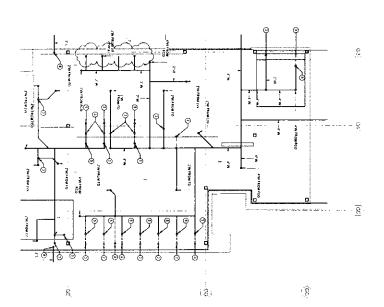




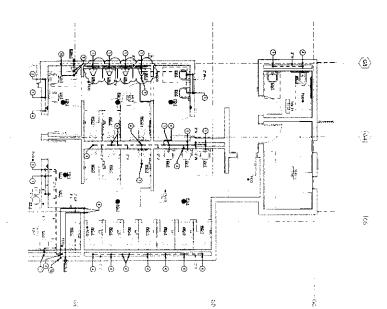
CHANGE FLOR

SCALE INTERNAL
DATE INSCRIM
REVISIONS
PLA CAMPAGE ALLEGATO
Z. Ballen ASM. SP42018

2 ENLARGED PLANS - W&V BELOW FLOOR



1 ENLARGED PLANS - W&V ABOVE FLOOR O THE SECOND CO. SHEET NOTES:











4-P1.02







SURMITS SAIR AND SAIR

1 GYM FLOOR PLAN - PLUMBING UNDERGROUND 57.5 . 3 9.€

SHEET NOTES

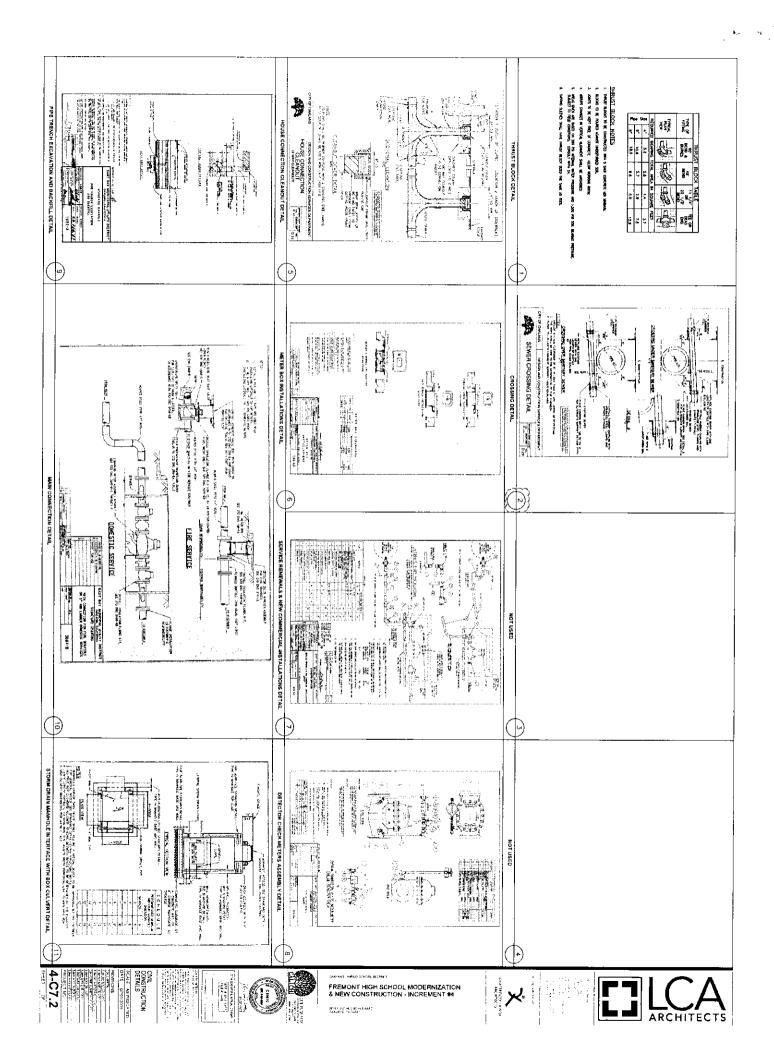
One control of the property of the control of the con

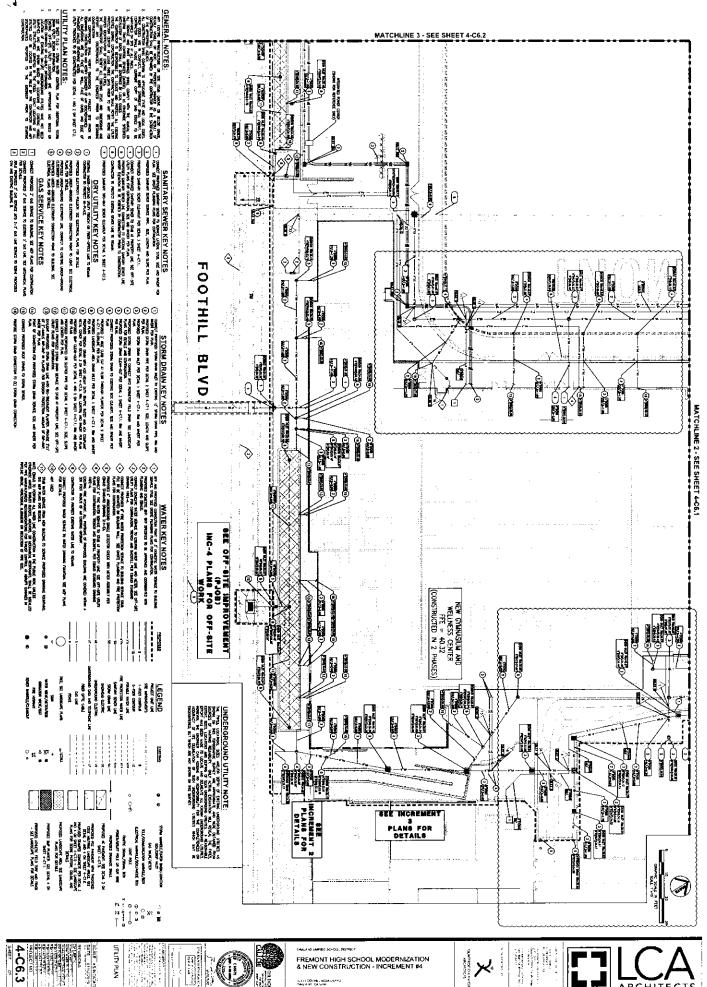




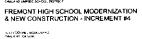






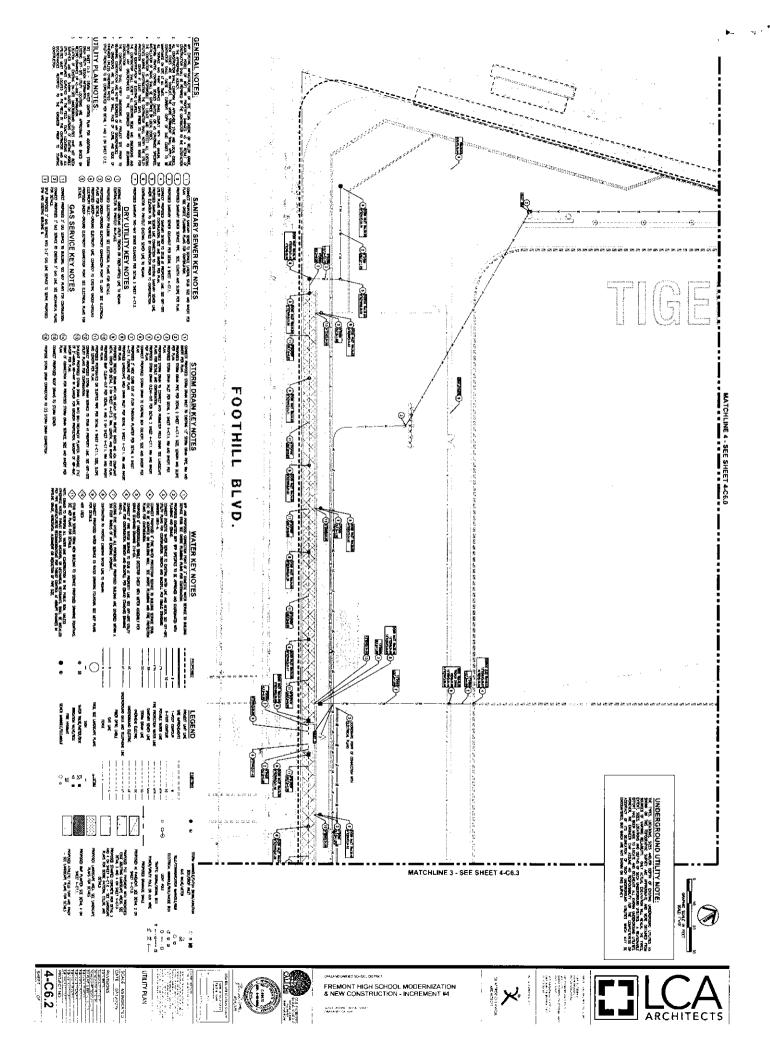










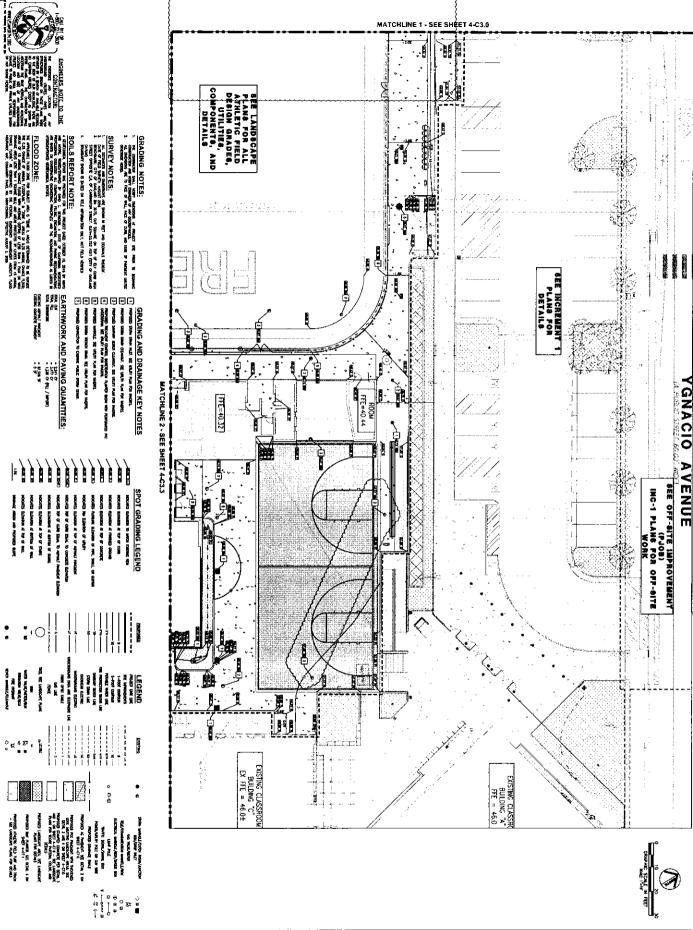

























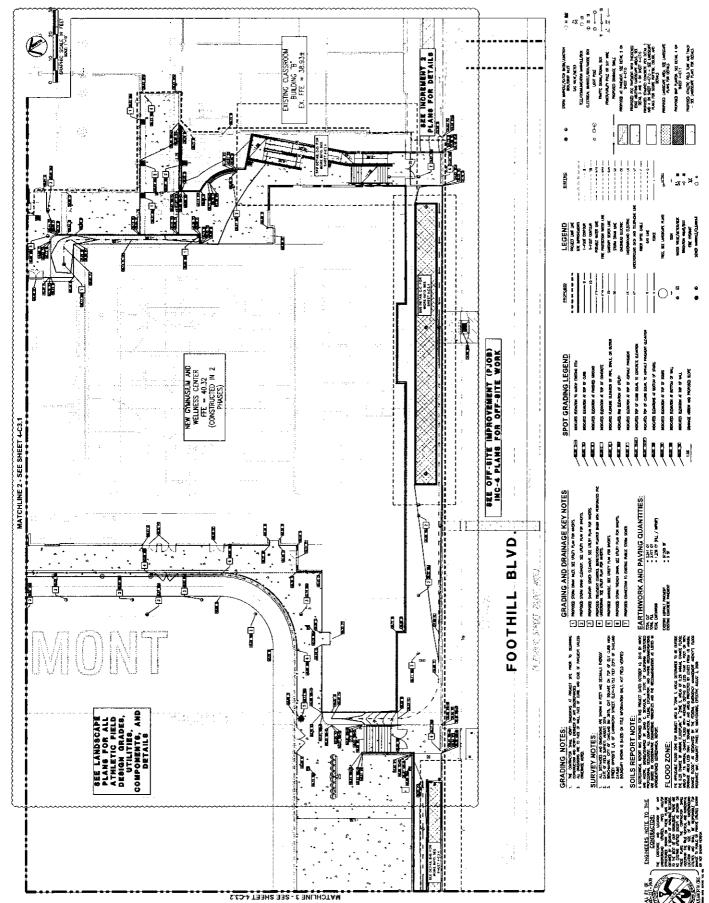


111



EXISTING CONDITION AND DEMOLITION PLAN

STATE BY WITH THE













* 4X 0 0 0 1 44

9



HOROGOD PCZ PARLOGNI WTH TALOGOE DCZ AMETRIC LANDICAPE WCS. SCI DCML J. MO. 14 WEST C. SCI. M. WORSOD STAUMED CORONET MCS. DA TO A. ON SMETT C. TO - SCI. LANDICA PLANT FOR SCIOL WITCH, COLOR, AND

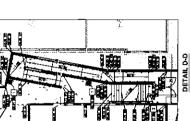


PROPERTY LANGEST ME, NO MERCENT FOR EXAM.

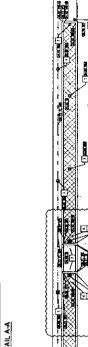
FRANCES AND FRANCE ST. ST. ST. CO. ST. CO.





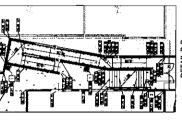








P



	•			•	•		
SPOT GRADING LEGEND	HOCKES BENDON TO WATCH COSTON ITEM	MONTS BENDOM AT TOP OF CURB	HOUSES ALMOTON A PROBLEM ORGAND	ADDRESS GLASSIN AT The OF CONCRETE,	ROCKES ROPLIE EEPROOF OF 1995, SWILE, ON GATOR	NATIONS HAS DESIRON OF URLING	
				•			

GRADING NOTES:

OF CONTROL BY ANY INC. TO STAND OF THE TO STAND OF STAND OF THE PROPERTY OF TH

	GRADING AN	GRADING AND DRAINAGE KEY NOTES		SPOT GRADING LEGEND
1	1 PROPERTY STORE TAKEN I	PROPOSED STUDIE DANN MACE SEE URBIT? MAIN TON WHENTS.		HOCKES BLYNDOW TO WATCH COSTONIN TIES
	2 HIGHERTS STORE SHARK (PROPOSED STORE DRAW GLANCE. SE URLIP PLAN FIR MODES.		SHOOTS BLOODS AT NOW OF CAME
	_	MODOLE SWINE SIND CLEVELS, SE URLE PLANTON INCOME.	1	POCATS BLYNDON A PROBED ORGAN
		MONTON SE WILLY NAMED SOCIOLOGICA PLANTO INSTANTANTO DE UNA PARTICIO P.C. MONTONIOS. SE UNLA PARTA PARTICIO.	•	SCHOOLS GLASSIN AT 72P OF CONCRUT.
ĕ		MIDNED WHALL SE UNITY PLAT FOR INDIES		RECORD ROWLE ELEVADOR OF PPE, SWIE, OIL GATHE
ì	HONORE STORE TROOPS	PROPOSED STORM TROMOS CONNE, SEE URLEY FILM FOR INVENTS.		MODELS HE ELDRING OF UTILITY
	7 REPUBBLIC CONNECTION TO	7) MONOSTO CONNECTION TO EXETING PUBLIC STORM SCHOOL		HODARS BLYWOOD AS YOR OF ARRAND PAREADOT
1	** 700000000000000000000000000000000000	CASTITUTE OF THE BASSICS OF THE PROPERTY OF TH	200	HORAES TOP OF DURI TOUR TO CONDET BLYMON
B	CAR DOOR A	TO PAYING COAN III ES		TO HORMAL LAWARY OF JUST BILLE OF YOU STEADER
	TON DATA	1 1 2 2 2 2 2 2 2 2 2 2 2 2 2 2 2 2 2 2		MINISTER DE PROPERTY OF STATES
	COSTAC ASPTACT PREDIBIT	# 60C/30 #	-	HOCKES BLYNDING AT THE OF STAND
	DENNG CONCRETE PARTIEUT	h 0 -		THE AS PRIMARY IN HOUSE OF THE
ž 8				Thru, JO JOL 25 HORROUTE SECOND

MACHINE A PROPERTY OF THE PROP	MODELS RESIDENT A BOTTLE OF THE	Appropriate Delivery of Web or ton

HATCHES HAY ELDINATION OF LITTLY	NOTABLE BLYWATCH AT 104 OF ARTHALT PHINESOF	HOTARS TOP OF DURI COM, TO CONCIET BLYBOOK	NOTIFIED TO STATE STATE TO ASSESS PRODUCTION OF STATES OF STATES.	INDICATES DEVANDARS AT BOTTOM OF STARS.	HOUSES BLYSNING AT THE OF STARTS	THE JO PRINCE OF HORSETH SECOND	This, JO JOL ST HOLONITE SOLUCION	
		22						

NECOSTS BLYWOLD AT 100 OF ABOVELT PANELEDIC	HOTAES TOP OF CURE STUM, TO CONCIETE BLYMON	NOTICE TO BE THE THE TO ASSET PRODUCTION	INDICATES PLEASINGS AT BOTTOM OF STARS.	BENES AS ACL S' HOMENTE SERVICE	THE JO PRINCE OF HORISTE SECOND	Thru, JD JOL ST HOLOWATE SOLOCOM	
\	**	200					W

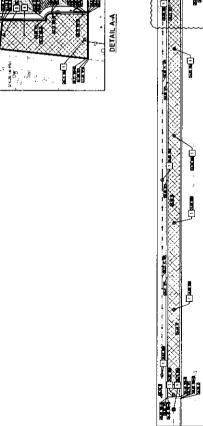
SPOT GRADING LEGEND	Section 2	LEGEND
		PROEST UNIT LINE
MILES STREET IS MADE TO SECURITY OF THE		STE NATIONALITY
AND AS A THE AS A CAME		II-POT CONTUIN
CALCAST CANADA S. NORTH CALCAST		S-FDSF CONTURE
The state of the s		PECALL WITH UP
MODELS STREETH AT The OF CONCUST.	 	PARE PROMICION WATER UPE
SCIENTS ROTLING ELPHANON OF 1995, SHILE, ON GATHER	1	Switzer state une
	5	STORE OPEN UR
MODELS No Givenor of URLY		OWNERS BETWEE
NOTIONAL BLYWARDY AT 100 OF ARRYALD PARENCE		CHILDEN DECEMBER
CONTRACTOR OF DARREST OF THE STATE OF THE ST	 	UNDICATED BY NO TEPHON UM
		HEATH OPTIC CARLE
MICKES 10° O' CLINE EQUE, TO ASSAULT PARAMER SULVANDA		31 93
INDICATE BLIMBON AT BOTTOM OF STARS.		ğ
NOCATE BLANCH A TO SE SPEED	C	THE SEE UNDOWN PLANS
THAT AS PREMION AS HOMEOUTH STROOMS) +	ā
THE JO JOIL OF HERMATE SECURIN	8	WITH WAY DETAILED
DAMAGE AND AND PROPERTY BOTH		THE STORM!
	4	TOTAL PROPERTY AND

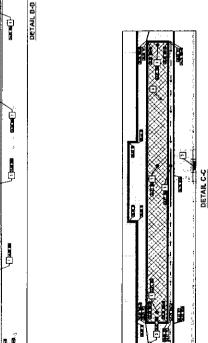
22 00	200					1,48
HOTARS FOR OF CURE COLOR. TO CONCIETE BLOWGOI	HODGES TOP OF EAST EQUAL TO ASSAULT PRESENT GLASTEN	INDICATES REMAINS AT BOTTOM OF STABS.	NOCES BLYSNIN AT TOP OF SPACE	MAN OF MATTER AT MATTER OF THE	This, JO AND IS INDIRATE SECURI	DAMPING AND IN THE THE PARTY NAMED IN THE
	,	,				













ADDITIONAL SERVICE REQUEST

14

Under the conditions of the Architect's Contract for Professional Services with the Owner, as required, the Architect notifies the Owner and the Owner hereby authorizes the Architect to perform Additional Services as previously agreed.

PROJECT: Fremont High School Modernization & New Construction LCA #14019

DATE: September 13, 2018

OWNER: Oakland Unified School District - Attn: Huy Hoang

WORK: La Clinica Revisions

SCOPE OF SERVICES:

Following a meeting with La Clinica at OUSD on May 30, 2019 the design team was directed to proceed with additional revisions to the plans and specs to coordinate with requirements from La Clinica's dental exam team. Bulletin 4-010 was issued on July 8, 2019 and included 17 revised sheets of drawings from Architecture, Electrical, Plumbing and Mechanical as well as revised specs for specialty plumbing.

For this work, we respectfully request the following compensation:

ASR FEE SCHEDULE

	Hours	Rate	Fee
LCA Architects Design	50	195	\$9,750.00
Guttman & Blaevoet – Mechanical, Plumbing, Fire Protection			\$14,800.00
EDesignC – Electrical, Low Voltage			\$2,750.00
Total (fixed fee)			\$27,300.00

If you have any questions, please let us know.

We look forward to being of assistance with this additional work.

Thank you

Carl Campos, CEO LCA Architects 9/17/19

DATE

DISTRICT REPRESENTATIVE

DATE

Authorization of Additional Services indicated

ATTACHMENTS

- Exhibit A 2019 Hourly Fee Schedule (1 page)
- Exhibit B Consultant Proposals G&B and EDesignC (4 pages)
- Exhibit C La Clinica Design Requirements Letter, IT and Equipment Markups
- Exhibit D Bulletin 4-010 (21 pages)



Exhibit A - 2019 HOURLY FEE SCHEDULE*

DESCRIPTION	HOURLY RATE
Principal	\$215.00
Associate	\$190.00 to \$215.00
Project Manager	\$195.00
Construction Monager	\$150.00 to \$185.00
Project Architect	\$135.00 to \$185.00
Quality Control Manager	\$195.00
Specifications Writer	\$195.00
Jab Captain	\$115.00 to \$130.00
Designer	\$95.00 to \$175.00
CAD Tech	\$95.00 to \$140.00
Project Coordinatar	\$95.00 to \$135.00
Administration/Research/Presentations	\$90.00 to \$125.00
Clerical	\$105.00
Architectural Animatian – Preparation of computer generated views, renderings and simulations of architectural interiors and exteriors. Preparation of video "fly-by's," walkthrough's, and other simulations.	\$170.00/hr.
Expert Witness – Review of documents, meetings, site visits, telephone conferences, administration of the documents and materials, research, deposition, testimony, court appearances, and travel time.	\$500.00/hr.
Perspective Sketches and Renderings, Visual Simulations	On a Per Drawing Basis
Mileage (autside of the Walnut Creek area) **as adjusted by IRS guidelines	0.58/mile**

Copies, prints, CADD plats, phatography, preparing and compiling .pdf sets, scanning, calored print mounting, long distance phone calls, pastage, express mail, and travel outside the Walnut Creek area will be billed on a reimbursable basis: at cost plus 15%.

Overtime - If overtime is required by staff, to meet a customer's timing request, additional hourly fee charges may apply. California employment law will apply.

^{*} Effective 01/01/2019. Subject to change quarterly.



June 14, 2019

Joel Williams
LCA Architects
590 Ygnacio Valley Road, Suite 310
Walnut Creek, CA 94596

Subject: Fremont High School - Oakland Unified School District

Additional Services Authorization Request #4
Mechanical and Electrical Design Services

Dear Joel.

We submit the following request for authorization of additional services on this project per request of LCA Architects beginning on June 12, 2019.

Scope and Description of Additional Services

This additional services request is to accommodate the client requested changes to the Wellness Center based on a meeting with La Clinica on May 30, 2019. The mechanical and plumbing systems require modification to accommodate the revised layouts. Mechanical Title-24 and CHIPS energy remodeling are included in this fee proposal.

This proposal is based on the following documents received: Tiger Clinic Drawing Edits, "Tiger Clinic_Equipment Placement - EC Markups For MP Scope Changes"; and Design Requirements Edits, "Fremont High School_Tiger Clinic_Drawing Edits_20190606.pdf" (dated June 6, 2019).

Assumptions

A. Assumptions in the Master Agreement shall apply to this request for additional services.

Schedule

These services shall be completed by June 28, 2019.

Guttmann & Blaevoet requires a minimum production time of ten (10) working days after the receipt of all background drawings and design information.

The fees on this document are in effect until June 21, 2019. Adjustments may be made after this date.

Fees

Our services under this additional service authorization shall be a fixed lump sum of \$14,800 billed monthly on a percentage of completion basis with reimbursable expenses charged in excess of this amount.

Joel Williams, LCA Architects
Fremont High School – Oakland Unified School District
Additional Services Authorization Request #4
Mechanical and Electrical Design Services
June 14, 2019
Page 2 of 3

Reimbursable Expenses

The following expenses shall be reimbursed at cost plus a ten percent (10%) handling charge:

- A. All plotting and reproduction to assemble documentation for required submissions, including those for contractors and consultant coordination packages.
- B. Courier, overnight, or other delivery service charges.
- C. Travel.

We estimate that reimbursable expenses could amount to \$300.

Other Terms and Conditions

- A. The Terms and Conditions from the Master Agreement are incorporated into, and made a part of, this work authorization and any contract made between the parties relating to this work.
- B. Payment shall be made in accordance with the terms of the Master Agreement.

Trusting this meets with your approval, please sign and return a copy to our office authorizing us to proceed. Work will begin upon receipt of your authorization.

We are committed to the successful completion of this project. We appreciate the opportunity to participate in this important project and look forward to discussing our services with you further.

If you have any questions, please feel free to call.

Very truly yours,

GUTTMANN & BLAEVOET

Kyamos:

Kobi Yamasaki Principal



Joel Williams, LCA Architects Fremont High School - Oakland Unified School District Additional Services Authorization Request #4 Mechanical and Electrical Design Services June 14, 2019 Page 3 of 3

Authorized on behalf of LCA Architects by:	
Signature	Date
Print Name, Title	

KY/mf
P:\LCA-001 OUSD Fremont High Schoof\Contract\AWAs\AWA-004 Gym Weilness Center Changes (Tiger Clinic)\AWA-004 Gym Weilness Center Changes (Tiger Clinic)\LCA-001.doc



EDesignC Incorporated

SEPTEMBER 16, 2019

LCA Architects Inc.

590 Ygnacio Valley Road, Suite 310, Walnut Creek, CA 94596 d 925.940.2218 m 925.357.7610 jwilliams@lca-architects.com

ATTENTION: Joel Williams

SUBJECT: OUSD Fremont High School – 4610 Foothill Blvd, Oakland, CA 94601

ADD SERVICE #02 - Permanent Wellness Center changes

SCOPE OF WORK OUTLINE:

- 1. Meeting with team to review changes.
- 2. Review mark-ups from La Clinica
- 3. Incorporate changes from meetings and mark-ups.
- 4. Issue bulletin 4-010

SCHEDULE & COMPENSATION BREAKDOWN:

Fixed Fee shall be billed at \$2,700. Work outside of scope noted above will not be completed without written authorization. Tentative schedule is estimated – delays from city agencies, owner, architect or client may exceed time noted. Schedule is based on updates of models and backgrounds being provided from the client to EDesignC no later than 3 weeks prior to the agreed upon deadline.

Contract History	rees
Initial Contracted Services	\$ 440,728.00
Add Service #01	\$ 18,750.00
Add Service #02	\$.2,700.00
Project Total	\$ 462,178.00

- Invoice progress by the end of each month for work completed on this project or as submittals are completed
- Payment is due 30 days from the invoice date unless otherwise specified

Contract History

• Payments not received by the due date shall bear interest at the rate of 10% per annum.

APPROVAL:

Please indicate your acceptance of this proposal by signing and dating this agreement on the space provided. Return to amber@edesigne.com, copying admin@edesigne.com when completed.

EXHIBIT C

Fremont High School Design Requirements Submitted on June 6, 2019

Reference: Drawing - Tiger Clinic_Equipment Placement.pdf

Reception:

- L-Shaped Reception Counter
- Equipment 2 computers, 1 printer, 1 credit card machine, 1 scanner
- Paper recycle bin
- Floor Model Copy/fax machine
- Door with card access and buzzer (to buzz in people from the Front Desk) to be placed between Reception and to the clinic area. Glass window in the door.

Biohazard Closet:

- 30" is insufficient for bin provided by Stericycle. Are smaller alternative bins available?
- is it okay to have smaller bins stored in the Dental Room and the Lab?

Cust/Haz Mat: Convert this Room to Dental Equipment Room

- Equipment Compressor, vacuum/suction cut sheets provided.
- Remote Switch to be installed in the Dental Exam Room near the sink
- Air, vacuum/suction to be provided at the foot of the chair
- Power at the foot of the chair
- Equipment to be placed on rack, allowing room for maintenance and for a storage shelf
- Leave floor drainage in room
- Room needs to be locked
- Need Beading around the door for noise reduction

Charting Room/Provider Room:

- Provision for 3 workstations, one of which is requested for the Dentist.
- Lockable upper cabinets

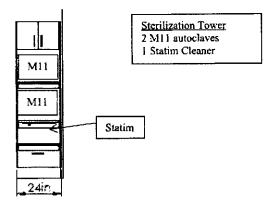
Dental Exam Room:

- Foot of chair is facing the window??
- Floor space needed around the chair for doctor stool and assistant stool, guest chair, computer cart, and mobile dental cart
- Storage Cabinets
 - o need some to be lockable
 - Request to have a countertop in the middle portion to allow a workstation with upper cabinets

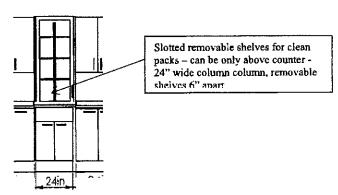
Lab:

- Blood Draw chair will be to the right of the doorway
- Starting from the right side of the countertop, this is the dirty area
 - Pass-through window from the toilet should be flush with the wall and away from the blood draw chair
 - On the counter First Biosonic Cleaner (Dental) to the right of the First Sink (Dirty Sink)

- Under Sink VistaCool & Vista Pure (Dental) need drains from base of cabinet to sink.
- Left of sink on the wall above the counter Air Line for Lubrication system for handpieces (Dental)
- Next on Counter Microscope (Medical)
- O Next to Microscope on counter Centrifuge need power.
- Left of sink Under Counter refrigerator (Medical)
- Next Stacked Column for Sterilizers equipment will be two M11 autoclaves and one Statim Cleaner (cut sheets provided)
 - On Pullout drawers
 - Drawing Below



- Counter Top on the window side = Clean Side
 - Slotted Storage for clean packs
 - Removable shelves
 - Part of millwork
 - Eyewash station at the clean sink



- Provision for waste disposal below counter one for medical and larger one for dental
- Upper and lower cabinets and drawers where possible
- Lockable cabinets

- Cabinet maker to coordinate with La Clínica and Henry Schein Inc. regarding design of cabinets.
- Wall on left side of door
 - o First from door Vaccine Freezer
 - o need power
 - Specs WXDXH 25"X25.5"X32.25"

http://www.migaliscientific.com/product/4-3-cuft-solid-door-pharmacy-refrigerator/?cat=clinical-laboratory

- o Second from door Vaccine Refrigerator
 - Need power
 - o Specs WXDXH 24.2"X24"73.4"
 - http://www.migaliscientific.com/products/vaccinestorage/
- o Third from door at window Computer Cart

Alcove near IT Room:

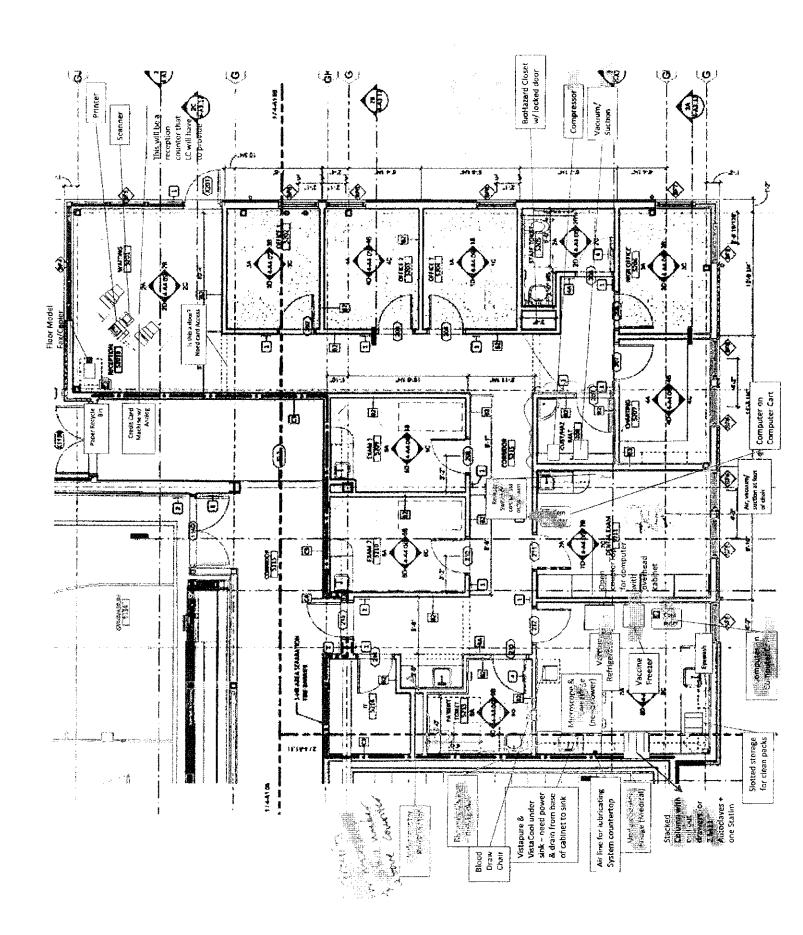
- o Counter top
- We need space for a full sized refrigerator and a Microwave
- o Room for small table and chairs in the hallway??

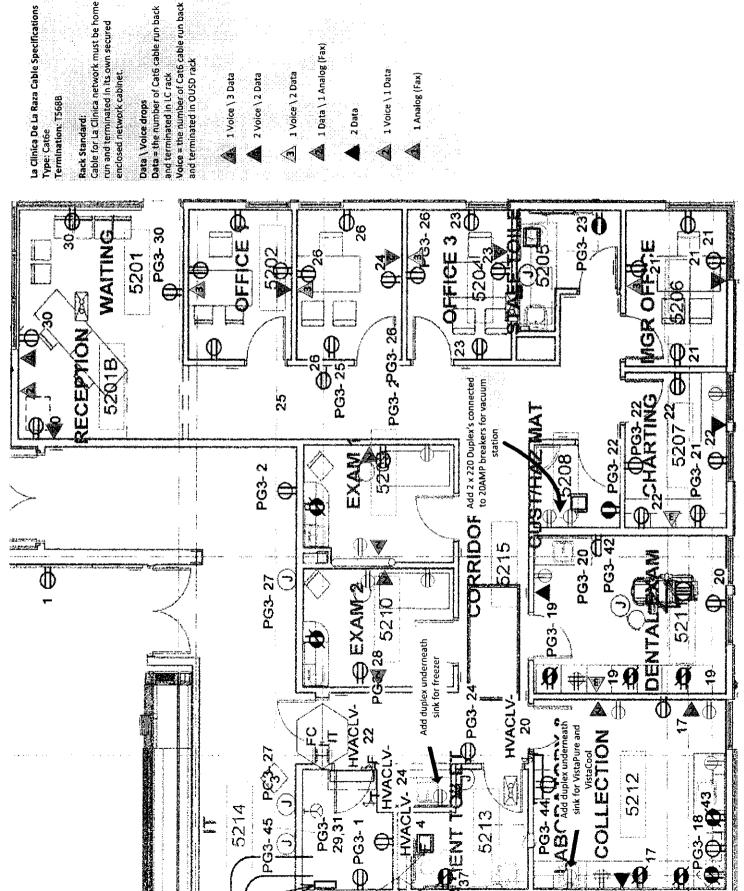
Exam Rooms:

- o Provision for space for computer on Computer cart
- Loockable cabinets (upper and lower)

Questions, Issues:

- 1. What is the height of the counter in the lab? It needs to be higher than what we have in the temporary location.
- 2. Is there any other storage space for the clinic adjacent to the clinic?
- 3. Is there some space for the staff break room outside the clinic? Per Union contract requirements, La Clínica is required to provide break room facilities.
- 4. Is there a separate entrance for the Community to the clinic and a separate one for the school?
- 5. All doors do not need the auto-close otherwise, we need a doorstop to keep the door open.
- 6. We need window coverings for the windows for patient confidentiality.
- 7. Please convey our needs to the cabinet contractor and we can meet with them to explain the layout.
- 8. Issue of the Biohazard space has to be resolved as this is a compliance requirement for the clinic.





La Clínica De La Raza Cable Specifications

Data = the number of Cat6 cable run back and terminated in LC rack Data \ Voice drops

1 Voice \ 3 Data

2 Voice \ 2 Data

1 Data \ 1 Analog (Fax)

2 1 Voice \ 1 Data

1 Analog (Fax)



EXHIBIT D

DSA File DSA Appl. DSA P.T.N. # 1-H8 # 01-116833 # 61259 - 377

Date:

July 8, 2019

Bulletin 4-010

Project:

Fremont High School Modernization & New Construction

Increment #4

4610 Foothill Blvd., Oakland Ca. 94601

Owner:

Oakland Unified School District

DISTRIBUTION

C Owner
C Contractor
Inspector
DSA

THIS IS NOT A CHANGE ORDER

Please submit an itemized quotation for changes in the Contract Sum and/or Time incidental to proposed modifications to the Contract Document described herein.

ACTION

You are authorized to proceed with this work at no increase in price.

The District has authorized you to proceed with this work.

x Submit your cost for revised work.

Submit your credit for revised work.

You are not authorized to proceed with this work until DSA approval.

DESCRIPTION

Summary:

This bulletin provides architectural, electrical, and plumbing revisions associated with Wellness Center markups from La Clinica, as authorized by OUSD. Includes addition of rack mounted compressor and vacuum system for dental exam, as well as electrical and casework revisions in lab and hallway wetbar. A new door is added for haz-mat storage closet with associated signage.

ATTACHMENTS

- Architectural Sheets: 4-A1.16, 4-A1.17, 4-A4.06, 4-A4-10, 4-A5.40, 4-A6.02, 4-A6.03, 4-A6.09
- Electrical Sheets: 4-E0.03, 4-E2.01, 4-E2.03, 4-E5.02, 4-E7.02
- Plumbing Sheets: 4-P1.01, 4-P2.02, 4-P2.03, 4-P5.01
- Spec Section: 22 60 00 Special Piping Systems

BY: Joel Williams

7/8/19

FLOOR PLAN NOTES

 Only spring a point spring when a point spring of spring of points of poi

G12.3

G12

ð

Washington of the Control of the Con

H

a DB SPA, Transaction of London money of or lace of School of Constituting of the RODE. ON VOYTHER PAYS FIRE "Must convolve the Improved producing Co.





 Oli Ber Dakezul S, Espek er Sich Akul under mann, in seit yn dels of ulagen yngeled Westerner, presek och sike of tree delse fatte (del Guiter E. St. KRWS), Recello. 	 Dish before on states were removed given also by as the PDB Cylingue Trace is sectional sequence. 	 Attend Settle and to delice these rationals setting the population of the company. Attend Settle and the setting the setting of the setting the setting of the s	 All and, awaren over all tograph to a more participations in the participation of the recognition of the region and provided with the participation of the region and the region.
mystellist i	1 flok hydra corus edenud S	the article and the	MANAGE SHOP AND THE SHOP AND TH

SAMP.



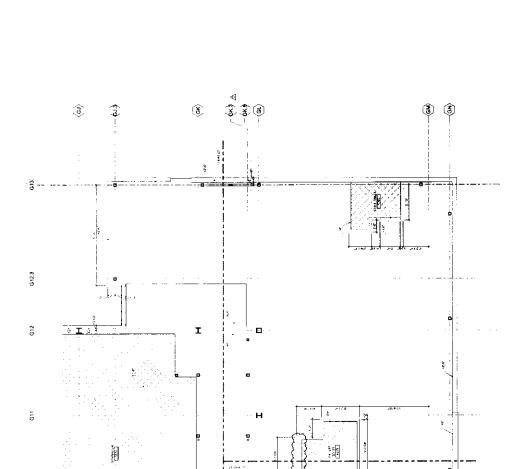








٠,



FLOOR PLAN NOTES

 High parton brows, stead service.
 High play an etchick parton has traven in a single brown short of the color A BELLER PROGRAMME (IN R. DROBER SPECKER IN P. 17)
 AT THE RY LOCKY CHARLES STREET

ARCHITECTS

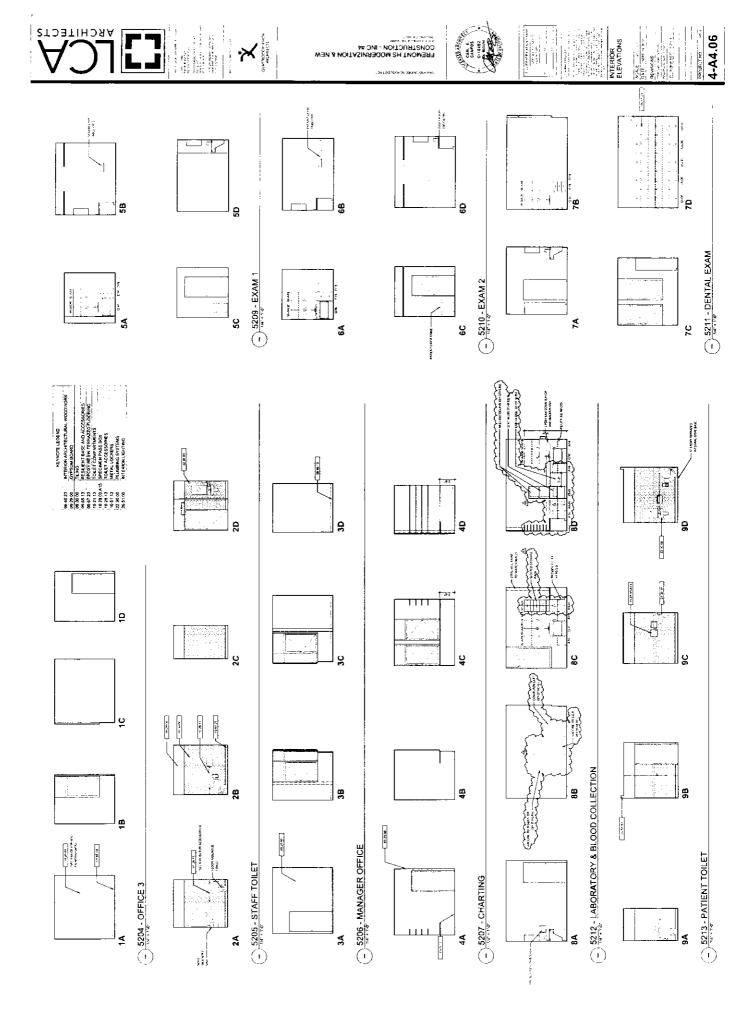
The pighted in process and dependent and program control of the pighted of the pighted of the control of the pighted of the control of the pighted of the pi FOR PROPERTY OF THE STANDARD STANDARD SECTION OF THE S THE CONTROL OF THE PROPERTY OF

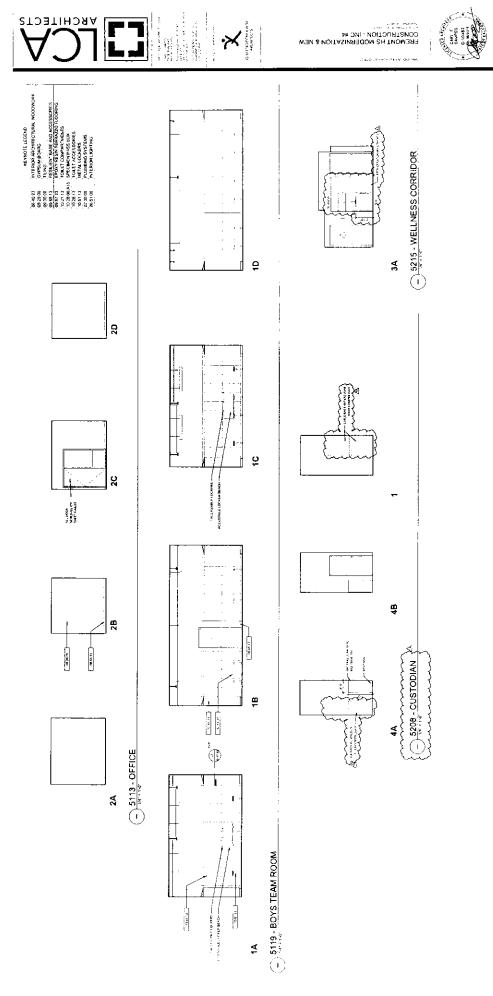
 de Linde in veta de privación. El verción de la properta de contra de la contra de la properta de la properta de la contra del la contra Michael M. Manna, A. Wang, Gung Maha, Ving Ding Chinds. "Medition on the dis-dimensation of comprehensive managed by a Communication of the Communication of Communication on Communication (Communication).

A CALL OF THE CALL

FREMOUT H\$ MODERNIZATION CONSTRUCTION - INC 44

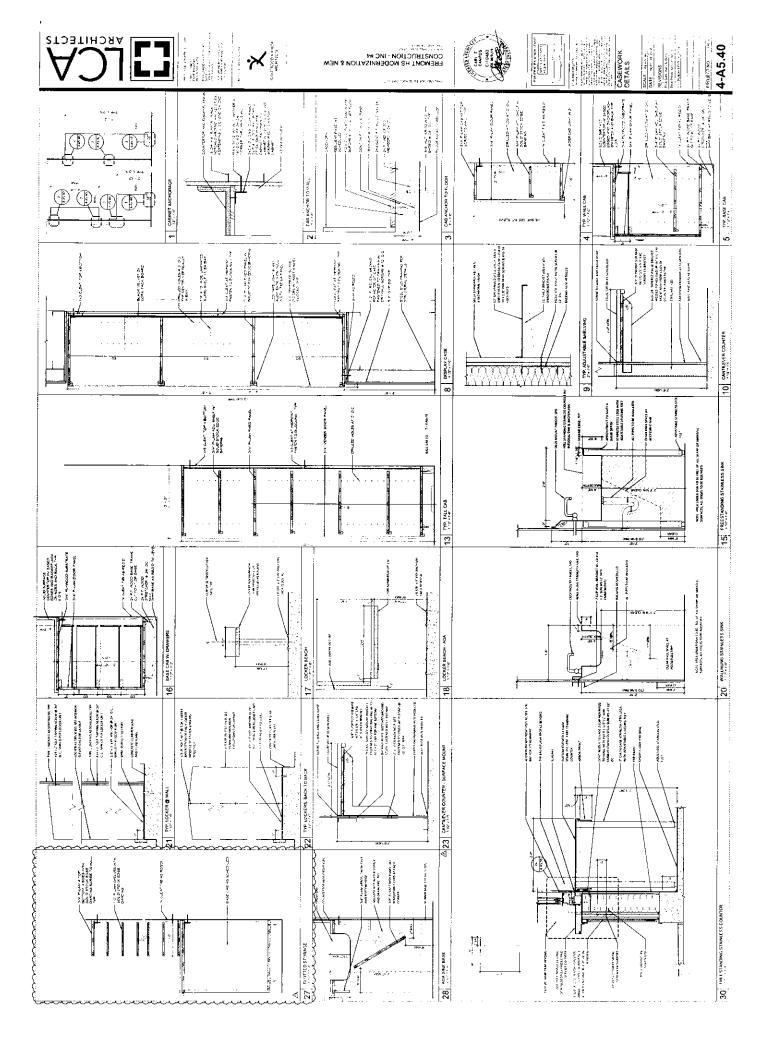






I TO THE STATE OF THE STATE OF

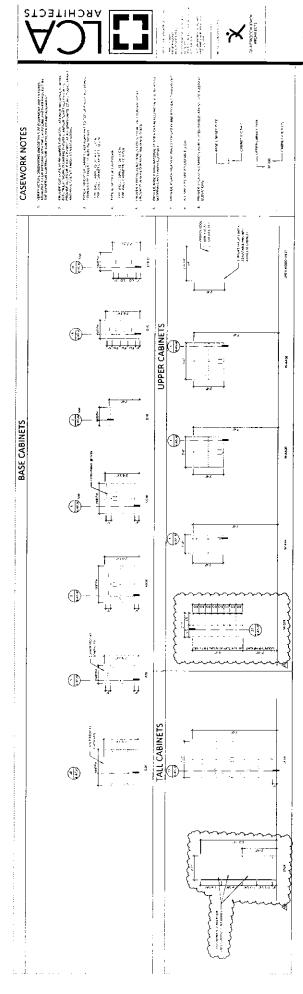
SCALE REPORTS OF REPORTS





\$1	PRCHITEC.	CONSUBRACION - INC B4 EBEWONT HS WODERNISVIION & NEW	COMPANY OF THE PROPERTY OF THE	SCHEDULE SCH
DOOR SCHEDULE NOTES	THE	OBLOOK BLOCK		
DOOR SCHEDULES	DA Maria Series Series Series NO		UPPER BLEACHER INTERIOR DOOR SCHEDULE The state of the	
DOOR TYPES	HOLLOW METAL FRAME TYPES			



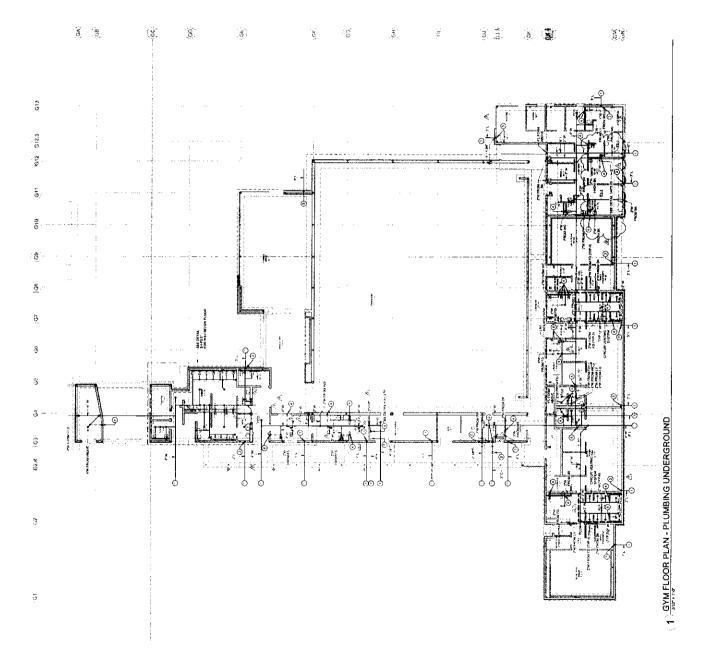












8

3

9

8

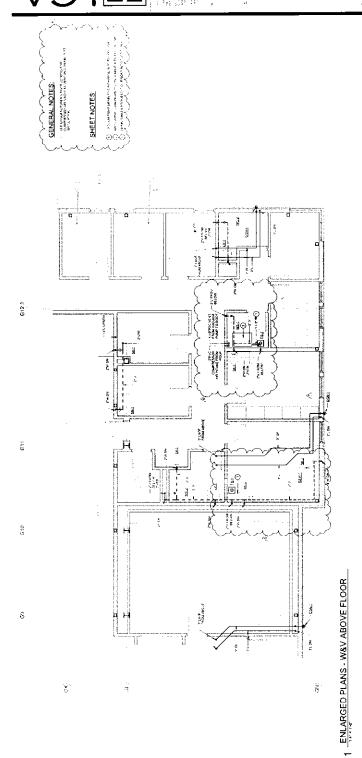
62.8

ARCHITECTS









2 ENLARGED PLANS - W&V ABOVE FLOOR

..5,

67.93

(N)

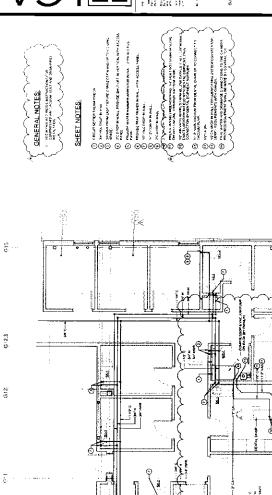








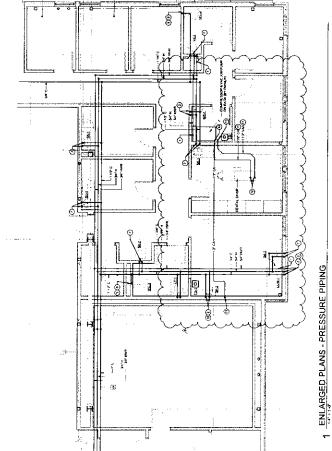


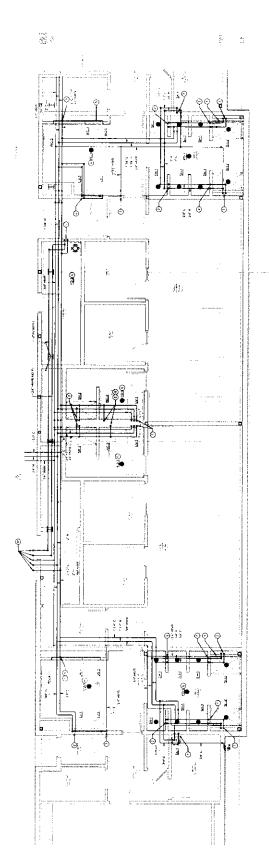


3 3

ð

815





2 ENLARGED PLANS - PRESSURE PIPING

SCALE STATE OF THE DATE OF THE STATE OF THE

o-J

The site anome meteor is provided and its profile profile at 5 me 1
 The anomaly meteor is provided and its profile at 5 me 1
 The anomaly meteor and incomment of the anomaly is the anomaly incomment of the ano

		T AMERICANS	+ -	$\overline{}$	DANE ROLL	Sec. Control		Service Services	T STARUFILLE	Acres Arrange			NFE ACCUME	
	Ě	SOUTH CANAL	AVERA CLOSE	ą	7	undben. ADA	CACALORY NALL NGURTERADA	See CONNERMONT ACCINEMA	See. Handi Purking ACCESSIGE	MORNING FLOOR NAMES OF	o Bandanés	3	Secondin	
	PIXTURE	3	3		į	V gg	ž	ā	à	- -	1 3		ā	í
		4			_			_					_	
		=				>	1	5	ā		٠			
DOLE	O FINAL MINECT	u	ž	ż		>	7.	÷	3.6	NC	ż	21		
SCHE	PIPING TO FINAL BRANCH CONNECTEN	>	÷.	`~	7	ì		7	, _	b.				
G FIX	**2	*	•	١.	1	١.	71	٨	-	h.		-		
PLUMBING FIXTURE PIPING CONNECTION SCHEDULE	DESCRIPTION		/*TP CL0SF1	'Ambr.	1	And ther		ž	AND SINA	Officeable	ACSE RES	h Whi elevis		
븝	FIXTURE		¥	5		š	á	á	89	å	ŧ	ı		

MULLICORDAY ONLY HIS HEALTH SOUTH SHE AS COMMINGER BY THACK SHAWS, SHELDING THE CONCURSING AN LATING BY THACK SHELD THE .	 PROMOS PROMOS SEAMLESS INVOLATOR CONFRS THE CRAIN AND SUPPLY UNES. 	 ANXART TO RECESSION OF REALPHER WAS CONTRACTED WITH ANY IN ANY INCOMPUTED AND THE ANY INCOMPUTED AND	74 - ZURN FLOCKRINGER, KARBER PTO SUCT	
	_	_	`	_

HTELL HOT 10551 GEN II NGTHYNGGLIS WATER HEATER 100 DISH MIC MPLITRATE 113 GPU STIGET RISE ALLF SPT 1442 DMSDSDORS, 2 DLINS YNDHAT.

MISCELLANEOUS EQUIPMENT SCHEDULE

DESCRIPTION HILWHILM EYE EXPANSION TANK

EOP. LOCATION

AMERICAN TO THE SALENCE HAS ADDIVING LIBROR, IT IN SALENCE.

GYM - GAS LOAD DEMAND CALCULATIONS
ESCHIPTICN OTY NBH TOTAL MBH REMANS

DESCRIPTION

BOLER WATER MEATER

PLUMBING AND HVAC EQUIPMENT

POWERS L'SHAME SPESIONE LOGGE PT 42 GINE NINTHALITS EAST CURLET.

THE MANDETATION WHEN WALVE

MALE TO COOK NOT THE RE-C1: 400r MV1.1 POCA

PHENDER RECORDED AND THE WALLINGS STATES OF STATES AND THE CHARGE RECORDS.

				DRAINS	DRAIN SCHEDULE	
		TEAP		GRATE	MANUFACTURER AND	
SYMBOL	LOCATION	8 ZZ (M)	HATERIAL	SLZE (IN)	MODEL MUMBER	REMARKS
101	HESTADOMS	2	2	ı	Pulsa apaa 155 A.v. arthu Tong St. Strandelle diag	FLOOR DOUGH INCOME TO THE SECONDARY BUTTER BUTTER AND HELPINGAF BATTE TO THE PRINCE THE PRINCE TO TH
F0.2	MECHANICAL ROOM	٠	8		AUG. TOTAL	FLUIS ORAN, HEAVEGUY WITH SIGNATHT BUCKET AND RELI-MEDI GALLI PROVIDE TRAPFISHER
ê	9EE PLON	'n	ō	ì.	ZURN szettiguse	PLOCK DAUM IYPE, BE' HOURID SHKAMEN WITH DEX O PEX FLANGE.
2	HP 14 338		ē	2172	Z.940842* NRUZ	FLOOR SIM WITH IT SUMP DEPTH AND LZ GRATT PROUND TRAFF PASSET
750	SEÉ PLAH	٠	18	26.4.26	devision 23 man2	SAND DATERCHOOM WITH ACTOR RESIDENT CHATED INTERERING PARMANIA
Abate.	RDOF	ж	5		PSI ZP NBÚZ	
DSN-1	PXLEMBOR WALLS	.cue	12H7109		DALZE NETZ	3727UN LINGSBURGO
3	LALINDRY ROCAL		Ū	TBIT	REPORT OF THE	LANYDRY PRENCH DRAIN AND INTERFECTION PERIONAGE STAN ESS STEEL AN SHIBIT PLONET.
GTD-1	POOK*	*	Ē	5-14	VANTS PREDISAR	GOFFER DRINKENDAY CONTED CAST MOR WITH ELYSHING CLANING CAST MICKEL BRONZE DOVE STRANER.
PLUMBING (2) PROVIDE (3) PRIOUDS	PLUMBING DRAM SCHEDULE NOTES: (7) PROVIN (FANWITH SERVICE POLES). (8) PRIVES TEMPORTH SIMP RECEIVER AND SECRETOR BLIDGET.	24 Swem suns	E			≪.

NATURAL GAS SYSTEM CALCULATIONS:

MACHEMANIA MACHEMAN SERVICE AND SERVICE PROPERTY OF THE SERVICE OF T

	₩		PUM	P SC	PUMP SCHEDULE						
		į.		_	TOTAL	S AURENCA 6			MOTOR		
SYMBOL	SERVICE	Ĕ	MODEL MANBER GPM HEAD (FT)	Ē	HEAD (FT)		PHASE	÷	RPM	PHASE HP RPM VOLTAGE	REMARKS
40123	DONGSTIC MATER SYSTEM	H.M.	DATACEOS DESCRIPCO	•	÷.		-	15	ž	71.	POAY TOP SET OF

ARCHITECTS

1

4-E0.03

65

83

6

ŏ

8

GYM 1ST PLOOR POWLE

· % 72

SCALE 19. 0
DATE mo. 2004
REVISIONS
A union con
A function
A function
The function

8

Ġ

T.

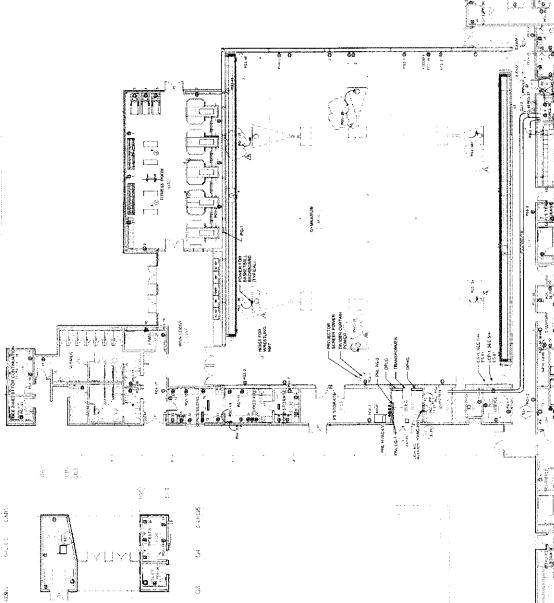
GENERAL NOTES

A CONCESSOR WITH THE STANDARD STAND	SHEET NOTES	ACTUAL SECRETAGE FOR HRUIF ACTUAL SECRETAGES OF THE SECRETAGE SECRETAGES OF THE SECRETAGES ACTUAL ELECTRON WITH THE SECRETAGES ACTUAL ELECTRON ACTUAL	DUPLE A RECEPTACLE FOR ALDICA UND OUR PHIL DEVICE MOUNT ON CENTERINE AT 115 AFF COCRETINATE FANCT LOCATION WITH ARCHITECTURAL UNAWARGS	NOTORIZED SHADES	C. MUNCTION BOX WITH 120V POWER FOR OUTLET A FACE OF BLEACHERS. COORDINAVE REQUIREMENTS WITH DRAWING 4-M. 5"
Ģ.			30		

5.55

or Of

33



977

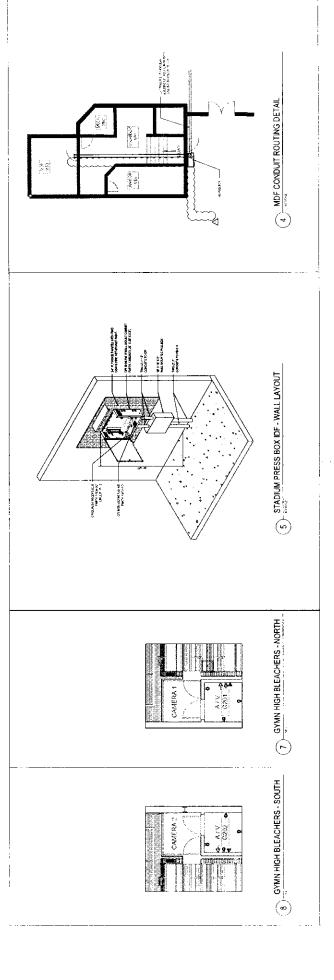
Ş

3,

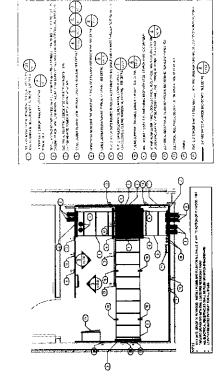
Ö

5

Ter Hear New - Line Vollage 1 4 T - 1 - IT



Control of the contro



(3) INCREMITE SECRET HE SECRET WITH THE SECRET WITH THE SECRET OF THE SE

C) II, E (1911) S. LAND WINDS BLOOM, (18) S. LAND (19) S. MRET STATE OF THE STATE OF THE

(T) BATTELL MEDITAL MEDICAL ME The State of the Company of the Company of the State of the Company of the Compan (a) UMELLA CONDUIT APPARATI NACIOLI FROMPILEO: PROFESIONED:
(b) UMELLA CONDUIT SETANDI NACIONAL FROMPILEO: PROFESIONED:
(c) UMELLA CONDUIT SETANDI NACIONAL FROMPILEO: PROFESIONED:
(c) UMELLA CONDUIT SETANDI NACIONAL FROMPILEO: PROFESIONED:
(d) UMELLA CONDUIT SETANDI NACIONAL FROMPILEO: PROFESIONED:
(d) UMELLA CONDUIT SETANDI NACIONAL FROMPILEO: PROFESIONED:
(d) UMELLA CONDUIT SETANDI NACIONAL FROMPILEO:
(d) UMELLA CONDUIT SETANDI NACIONAL FROMP

THE THE PARTY HOUSE STATE OF THE PARTY OF TH The print of the sale state of the state of the sale o

Trupo His Conception documents Service Institute -

ENLARGED TELECOM ROOM - IDF IT ROOM 5214

ê 3 (1)

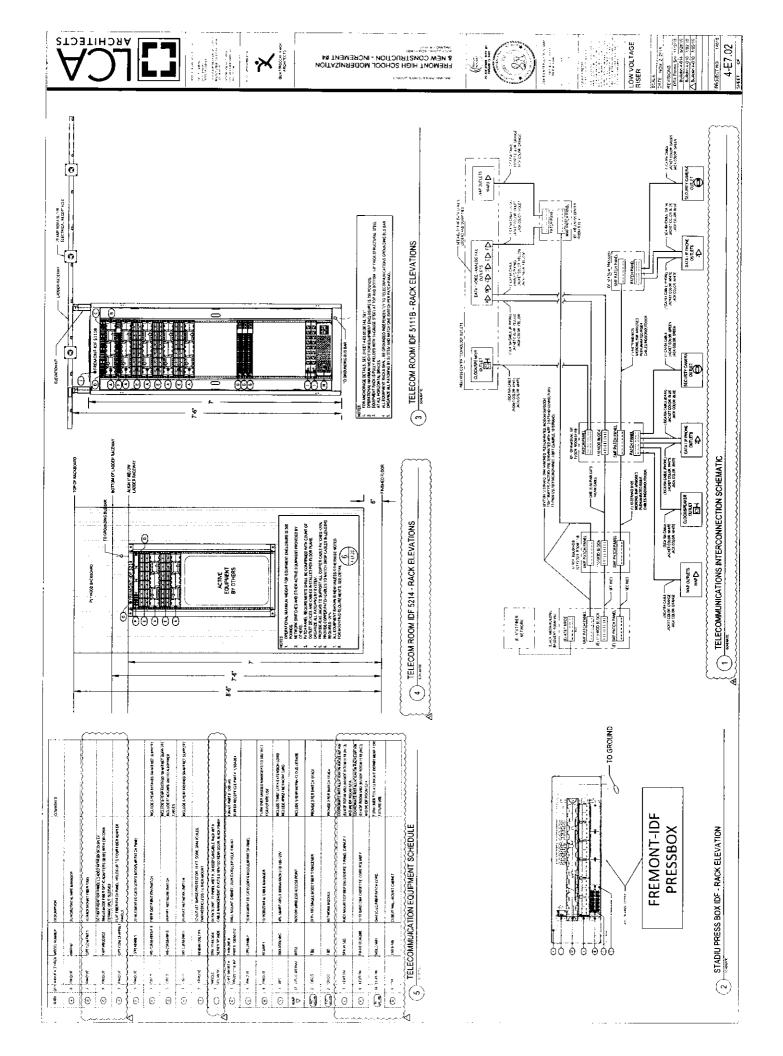
1955. 1957. See State of the Commission of the C





4-E5.02

REMONT HIGH SCHOOL MODERNIZATION BY THE SCHOOL MODERNIZATION WE SEEMENT BY THE SCHOOL MODERNIZATION



SECTION 22 60 00 SPECIAL PIPING SYSTEMS

PART 1 - GENERAL

1.01 DESCRIPTION

- A. Provide complete rough-in and final connections for an operative system for the following services:
 - Medical Compressed Air
 - Medical Vacuum

1.02 RELATED WORK SPECIFIED ELSEWHERE

- A. Section 220529: Support and Anchors
- B. Section 220523: Valves
- C. Section 221123: Plumbing Pumps
- D. Section 220548: Noise, Vibration and Seismic Control
- E. Section 223000: Plumbing Systems

1.03 QUALITY ASSURANCE

- A. Applicator (Erector) Qualifications:
 - All work shall be performed only by qualified, competent technicians who possess a
 brazing certificate issued by an organization/institution that uses brazing standards
 recognized by the American Welding Society (AWS), and who are experienced in making
 such installations of medical gases, medical compressed air.
- B. Requirements of Regulatory Agencies:
 - Work shall conform to requirements of NFPA 99, Chapter 4 as well as any applicable State and local codes.
 - Persons performing brazing shall possess a current brazing certificate issued by an organization/ institution that uses brazing standards recognized by the American Welding Society (AWS).

C. Reference Standards:

- CCR California Code of Regulations, Title 24.
 - a. Part 2, Chapter 2-10E, Health Facilities.
 - b. Part 4, California Mechanical Code.
 - c. Part 5, California Plumbing Code.
- CGA Compressed Gas Association, Pamphlet G-4.1, Cleaning Equipment for Oxygen Service.
- 3. NFPA National Fire Protection Association.
 - a. 2005 NFPA 99 Health Care Facilities, Chapter 4.
 - b. ANSI American National Standards Institute.
 - c. B16.22 "Solder-Joint Fittings, Pressure, Copper Alloy".
- 4. ANSI/AWS B5.8 Specification for Brazing Filler Metal.
- 5. UL Underwriter's Laboratories, Inc.

1.04 SUBMITTALS

- A. Product Data: Submit manufacturer's catalog sheets, diagrams, standard schematic drawings, and installation instructions for all manufactured or shop fabricated items.
- B. Certificates: Submit Test Certificates.
- C. Maintenance Data: Submit instructions.
- D. Submit for approval the name, qualifications and experience of the person/entity (independent from the installers) who will test the medical gas systems. The qualified person or testing entity shall be approved by the engineer of record.

PART 2 - PRODUCTS

2.01 ACCEPTABLE MANUFACTURERS

- A. Equipment:
 - Vacuum Pump (owner furnished): Air Techniques Mojave LT3.
 - 2. Compressor (owner furnished): Air Techniques AirStar AS12.

2.02 MATERIALS

- A. Piping Materials:
 - Piping shall be seamless Type K or L (ASTM B88) copper tubing, seamless ACR (ASTM B280) copper tubing for compressed air and PVC schedule 40 for vacuum system piping. Fittings shall be wrought copper, brass or bronze, suitable for brazed connections for compressed air and PVC schedule 80 for vacuum system.
 - 2. Brazing alloy, for all piping systems including vacuum, shall have a melting temperature in excess of 1000 degrees F. and shall comply with ANSI/AWS A5.8.
 - 3. Underground Conduit: Place copper gas pipe in Schedule 80 PVC outer pipe with solvent welded fittings. Provide spacers to center where pipe

PART 3 - EXECUTION

3.01 INSTALLATION

- A. Medical Compressed Air, and Vacuum Systems:
 - 1. All copper pipe, tubing, valves and fittings shall be reamed, sized, and precleaned.
 - 2. All joints in the piping, including the medical vacuum system, and excepting those at equipment requiring screwed connections, shall be made with silver brazing alloy or similar high melting point (at least 1000 degrees F) brazing metal. All brazed joints shall be made in accordance with NFPA 99, Chapter 4, paragraph 4-4.1.4.2.
 - Nitrogen Purge: During brazing of the pipe connections, the interior of the pipe shall be purged continuously with dry nitrogen. Use a flow meter and regulator to control flow rates.
 - 4. Threaded joints in piping systems shall be made in accordance NFPA 99, Chapter 4, paragraph 4-4.1.4.3.
 - All piping shall be supported with pipe straps or hangers at appropriate intervals and NOT supported by other piping.
 - Buried piping shall be adequately protected against frost, corrosion, and physical damage.

- 7. All pipe and tubing shall be labeled and painted to indicate its gas content. Labeling shall be done on a daily basis and shall not be left to be done at a later date. Painting may follow at a later date. Labeling shall appear on the piping at intervals of not more than 20 feet and at least once in each room and each story traversed by the piping system. Where supplementary color identification of piping is used, it shall be in accordance with the gases and colors indicated in CGA Pamphlet C-9.
- 8. Piping exposed to physical damage shall be adequately protected.
- 9. Do not install pipelines near high-voltage power lines.

3.02 FIELD QUALITY CONTROLS

A. Testing:

- After installation of the piping and valves, but before installation of the service outlets, alarm actuating switches and gauges, the line shall be blown clear by means of oil-free, dry air or nitrogen.
- 2. After installation of the rough-in portion of service outlets and area line pressure alarms, but before closing of the walls, each section of the piping system shall be subjected to a test pressure of one and one-half (1-1/2) times the maximum working pressure, but not less than 150 psig, with oil-free, dry air or nitrogen. This test pressure shall be maintained until each joint has been examined for leakage by means of soapy water or other effective means of leak detection safe for use with oxygen. All leaks shall be repaired and the section retested.
- 3. After completing the testing of each individual piping system, all of the medical gas systems shall be subjected to a 24-hour standing pressure test at one and one-half (1-1/2) times the maximum working pressure, but not less than 150 psig. The test gas shall be oil-free, dry air or nitrogen. The main line shut-off valve shall be closed during the test.
- 4. After completion of the above test procedure, the finishing assemblies of station outlets, alarms, and all components (e.g. pressure switches, gauges, relief valves, etc.) shall be installed and all medical gas piping systems shall be subjected to a 24-hour standing pressure test at 20-percent above the normal operating line pressure. The main line shut-off valve shall be closed during this test. Leaks, if any, shall be located, repaired and the system retested.

B. Certification:

- A qualified person or testing/certification entity for the medical gas system shall be selected by the governing board or authority of the health facility and approved by the Engineer of Record.
- Upon installation of the complete medical gas system, a service organization thoroughly familiar with and regularly engaged in the testing of such systems shall test the entire piping system in accordance with NFPA 99. The Medical Gas Alarm System shall also be tested in accordance with NFPA 99.
- A document of certification shall be submitted to the Architect. The document of certification shall include the following:
 - That the system is free of cross-connections.
 - b. That all system components perform to the design specifications.
 - c. That all system components, air and alarm systems have been adjusted in accordance with the manufacturer's recommendation.
 - That the concentration of oxygen delivered at each outlet designed for oxygen, medical air, and/or mixed gases containing oxygen is as prescribed.

END OF SECTION



Under the conditions of the Architect's Contract for Professional Services with the Owner, as required, the Architect notifies the Owner and the Owner hereby authorizes the Architect to perform Additional Services as previously agreed.

PROJECT:

Fremont High School Modernization & New Construction LCA #14019

DATE:

September 13, 2018

OWNER:

Oakland Unified School District - Attn: Huy Hoang

WORK:

Building B Envelope (New Plaster and Sun Shades)

SCOPE OF SERVICES:

OUSD provided direction to the design team to proceed with work on replacing the exterior plaster on building B (email from Huy on 8/2/19) and providing new exterior sunshades in lieu of salvaging and repainting the existing perforated steel panels (email from Huy on 6/18/19).

Cahill provided cost estimates for this new scope totaling \$590,000 (\$165,000 for the sun shades and 425,000 for the plaster replacement). Design fees are based on 9% of the construction budget in accordance with Article 6 of the Agreement for Architectural Services dated April 13, 2016.

For this work, we respectfully request the following compensation:

ASR FEE SCHEDULE

Total (fixed fee)	\$53,100.00
KPW Structural Engineers	\$15,000.00
LCA Architects	\$38,100.00
	Fee

If you have any questions, please let us know.

We look forward to being of assistance with this additional work.

Thank you

Carl Campos, CEO LCA Architects 9/13/19

DATE

DISTRICT REPRESENTATIVE

DATE

Authorization of Additional Services indicated

ATTACHMENTS

- Exhibit A 2019 Hourly Fee Schedule (1 page)
- Exhibit B Consultant Proposals KPW Structural Engineers (1 page)
- Exhibit C Cahill Cost Estimates (2 pages)
- Exhibit D Bulletin 3-006 and 3-006.1 Plaster Replacement, and CCD 3-001 Sunshades (98 pages)



Exhibit A - 2019 HOURLY FEE SCHEDULE*

DESCRIPTION	HOURLY RATE
Principal	\$215.00
Associate	\$190.00 to \$215.00
Project Manager	\$195.00
Construction Manager	\$150.00 to \$185.00
Project Architect	\$135.00 to \$185.00
Quality Cantral Monager	\$195.00
Specifications Writer	\$195.00
Jab Captain	\$115.00 to \$130.00
Designer	\$95.00 to \$175.00
CAD Tech	\$95.00 to \$140.00
Project Coordinator	\$95.00 to \$135.00
Administration/Research/Presentations	\$90.00 to \$125.00
Clerical	\$105.00
Architectural Animation – Preparation of computer generated views, renderings and simulations of architectural interiors and exteriors. Preparation of video "fly-by's," walkthrough's, and other simulations.	\$170.00/hr.
Expert Witness – Review of documents, meetings, site visits, telephone conferences, administration of the documents and materials, research, deposition, testimony, court appearances, and travel time.	\$500.00/hr.
Perspective Sketches and Renderings, Visual Simulations	On a Per Drawing Basis
Mileage (outside of the Walnut Creek areo) **os adjusted by IRS guidelines	0.58/mile**

Copies, prints, CADD plats, photography, preparing and compiling .pdf sets, scanning, calored print maunting, long distance phone calls, postoge, express mail, and travel outside the Walnut Creek area will be billed on a reimbursable basis: at cost plus 15%.

Overtime - If overtime is required by staff, to meet a customer's timing request, additional hourly fee charges may apply. California employment law will apply.

^{*} Effective 01/01/2019. Subject to change quarterly.



September 13, 2019

Mr. Joel Williams LCA Architects 590 Ygnacio Valley Road, Suite 310 Walnut Creek, CA 94596

Project: Fremont HS Modernization ASR#1 – Inc. 3 Sunshades, Dry rot repair, Inc. 4 Mockup

4610 Foothill Blvd, Oakland, CA 94601

KPW Proposal No. 19P563 KPW Project No. 19C172

Subject: Add Service Request for Additional Structural Engineering Services

Dear Joel,

This add service request is based the additional scope of work that was already or will be performed by KPW for Increment 3 and Increment 4 of the campus modernization project. Increment 3 additional scope includes the design of new sunshades and dry-rot repair evaluation/design of existing glulam beams. Increment 4 additional scope includes developing a BIM model and drawings for the exterior wall and steel frame mockup for the corner of the gym. Increment 3 scope was or will be documented in a CCD for DSA approval.

The following scope of work is included:

- 1. Inc 3 Design new sunshades, issue CCD, respond to DSA review comments.
- 2. Inc 3 Evaluate existing GLB dry rot, design repairs for beams, issue CCD, respond to DSA review comments
- 3. Inc 4 Issue Revit model and drawing for mockup at gym corner.

We propose to provide the above structural engineering services for the following lump-sum fees:

ASR#1 – Inc 3 New Sunshades	\$10,000
ASR#1 – Inc 3 Dry Rot Repair	\$5,000
ASR#1 – Inc 4 Mock-Up	\$2,500
Total Lump-Sum Fee:	\$17,500

We will bill per the terms noted in the original proposal. We hope you find this proposal acceptable. If the fees and terms provided herein are acceptable, this letter can serve as an interim agreement and our authorization to proceed. Please sign one copy of this letter and return it to our office. We look forward to hearing from you soon.

Very truly yours,	Accepted,
KPW Structural Engineers, Inc. Tanky Mmts Pardeep Stutti, SE	LCA Architects
	Ву:
Principal	Date:

CAHILL / FOCON JOINT VENTURE STATE CONTRACTORS LIC. # 1035872

EXHIBIT C

OUSD Fremont High School - Increment #3

REPLACE EXTERIOR ENVELOPE ROM

Owner:

Oakland Unified School District

Architect: LCA Architects

Date: 7/19/19

Line Item Description				Remarks
02-4000	Selective Demolition and Abatement		\$33,235	Silverado quote
06-1010	Rough Carpentry		\$38,044	Plywood sheathing
07-6000	Sheet Metal, Flashing, Louvers and Exp Jt	s	\$14,000	Allowance
09-2400	Exterior Plaster		\$304,350	Hartley bid at \$326k. Includes (1) layer of Tyvek+Paper+Lath & Plaster
09-9000	Painting		\$0	Include in base scope
01-5450	Scaffold		\$0	Included in base scope
SUBTOTAL			\$389,629	
SDI		1.50%	\$5,844	
Qakland (Lity Tax	0.18%	\$7 1 2	
Liability Ir	isurance	1.40%	\$5,547	
Contracto		5.00%	\$20,087	
G.C. Bond	<u> </u>	0.62%	\$2,615	
GRAND TO	DTAL		\$424,433	

From:

Katie McLelland < kmclelland@cahill-sf.com>

Sent:

Monday, June 10, 2019 12:17 PM

To:

Joel Williams; Nick Misakian

Cc: Subject: Huy Hoang; Brent Randall; Frank Musolino RE: 14019 Fremont HS | Bldg B Sunshades

Hi Joel & Huy,

We received a ROM of \$165k for the new sunshade design.

-Katie

From: Joel Williams < jwilliams@lca-architects.com>

Sent: Saturday, May 25, 2019 1:31 PM

To: Nick Misakian <nmisakian@cahill-sf.com>

Cc: Huy Hoang < huy.hoang@ousd.org >; Brent Randall < brandall@lca-architects.com >; Katie McLelland

<<u>kmclelland@cahill-sf.com</u>>; Frank Musolino <<u>fmusolino@cahill-sf.com</u>>

Subject: Re: 14019 Fremont HS | Bldg B Sunshades

Here's the McNichols product I was thinking of:

https://www.mcnichols.com/perforated-metal/round-hole/aluminum-al-17143813

Sent from my phone with two left thumbs

On May 25, 2019, at 11:03 AM, Nick Misakian < nmisakian@cahill-sf.com > wrote:

Hi Joel,

Cool idea to fold the panels. Do you have a cut sheet of the perforated aluminum your thinking of using?

Ill run this through our steel sub for review and cost and take a deeper look next week. I'll also check with BOK Modern to get a cost comparison.

Nick Misakian Sr. Project Manager Cell: (415) 328-5321

From: Joel Williams < iwilliams@lca-architects.com>

Sent: Friday, May 24, 2019 5:33 PM To: Huy Hoang; Nick Misakian

Cc: Brent Randall

Subject: 14019 Fremont HS | Bldg B Sunshades

Huy and Nick,



EXHIBIT D

DSA File DSA Appl. DSA P.T.N.

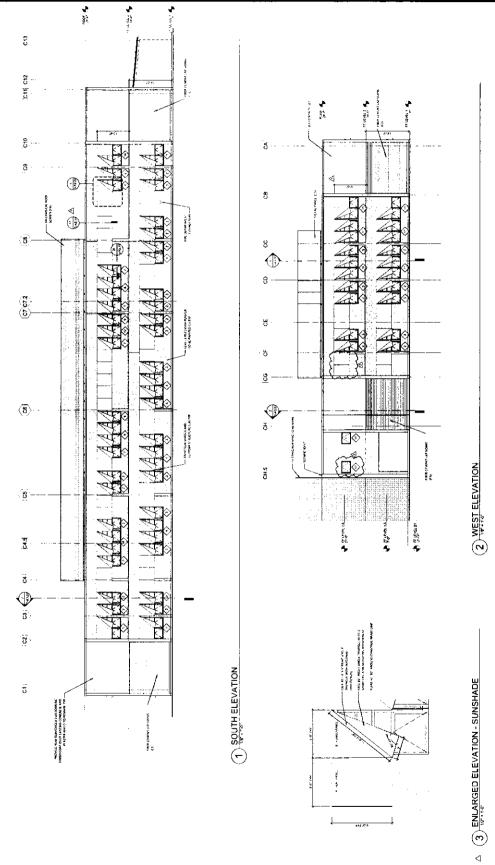
1-H8 # 01-116833 # 61259 - 377

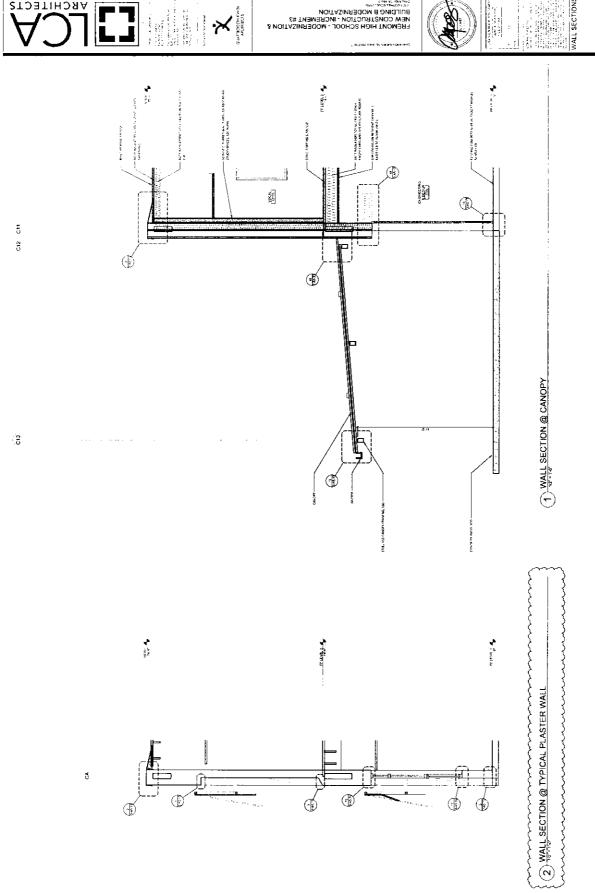
Bulletin 3-006 Date: August 27, 2019 Fremont High School Modernization & New Construction Project: DISTRIBUTION Increment #3 4610 Foothill Blvd., Oakland Ca. 94601 Owner Contractor Owner: Oakland Unified School District Inspector DSA THIS IS NOT A CHANGE ORDER Please submit an itemized quotation for changes in the Contract Sum and/or Time incidental to proposed modifications to the Contract Document described herein. **ACTION** You are authorized to proceed with this work at no increase in price. The District has authorized you to proceed with this work. Submit your cost for revised work. Submit your credit for revised work. You are not authorized to proceed with this work until DSA approval. DESCRIPTION This bulletin includes sheets documenting the direction to replace the plaster on the Summary: building, including new and revised details related to waterproofing of the new plaster installation as well as revisions to window sill elevations to create uniformity for all window sills. **ATTACHMENTS**

• Sheets 3-A2.02, 3-A3.04, 3-A5.13, 3-A5.15, 3-A5.16, 3-A6.05.

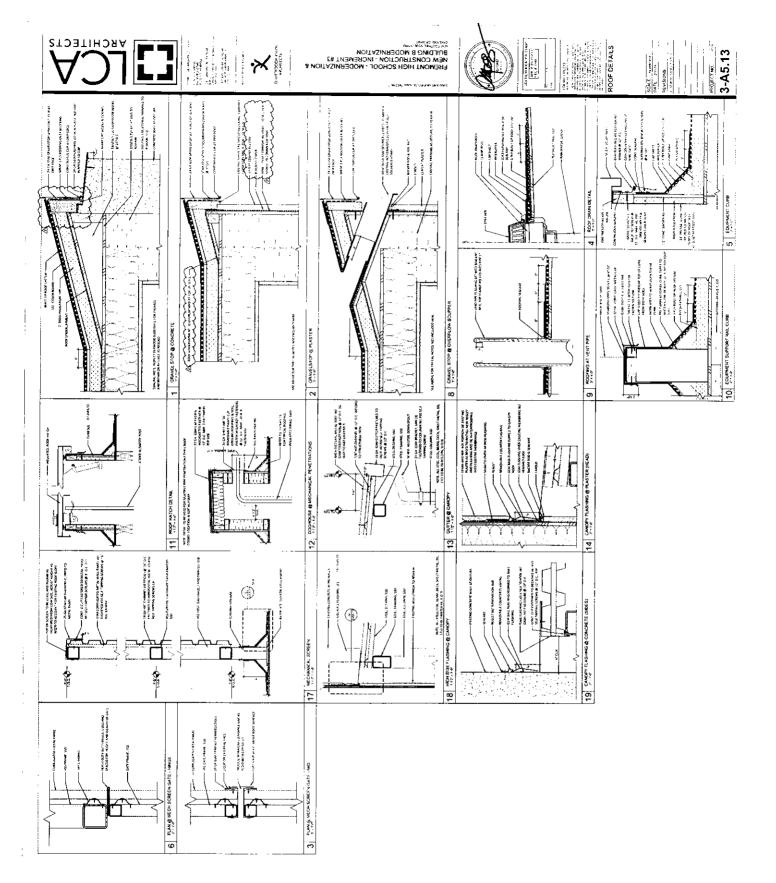
BY: Joel Williams

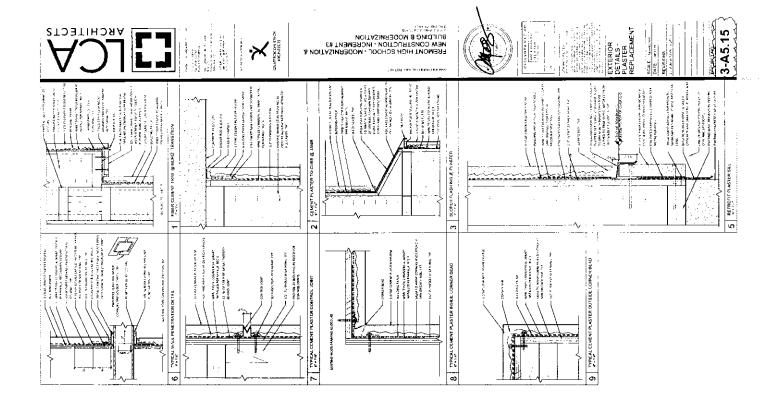
8/27/19

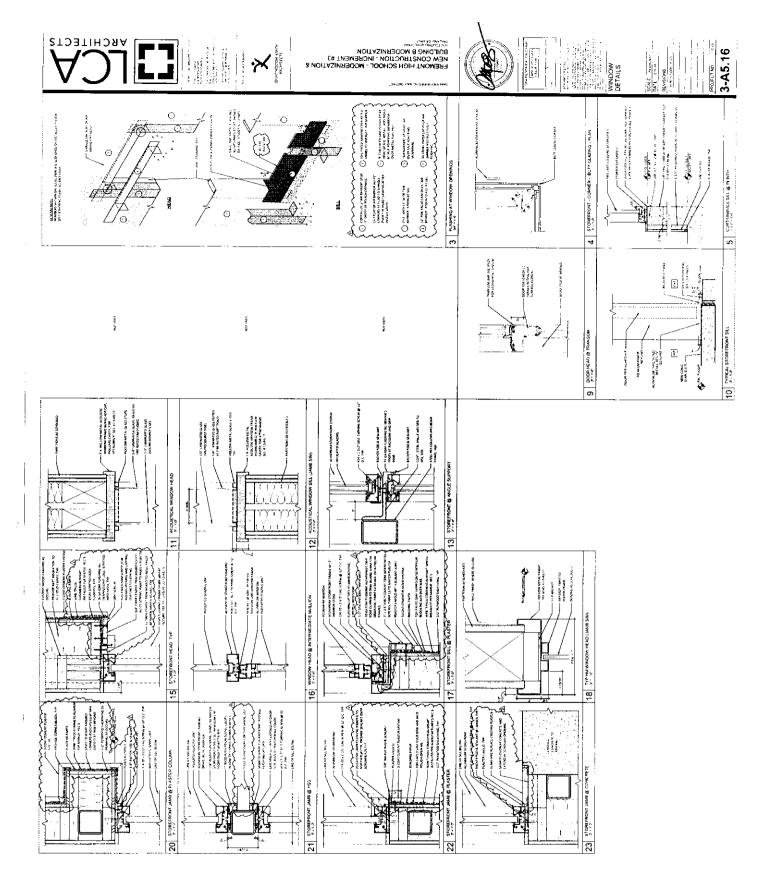




FREMONT HIGH SCHOOL - MODERNIZATION & NEW CONSTRUCTION - INCREMENT #3
BUILDING B MODERNIZATION
RECOMMENDATION
STREET STREET







3-A6.05



DSA File DSA Appl. DSA P.T.N. # 1-H8 # 01-116833 # 61259 - 377

Date: August 30, 2019

Bulletin 3-006.1

Project:

Fremont High School Modernization & New Construction

Increment #3

4610 Foothill Blvd., Oakland Ca. 94601

Owner:

Oakland Unified School District

DISTRIBUTION

X Owner
X Contractor
X Inspector
DSA

THIS IS NOT A CHANGE ORDER

Please submit an itemized quotation for changes in the Contract Sum and/or Time incidental to proposed modifications to the Contract Document described herein.

ACTION

	You are authorized to pr	roceed with this work at no	o increase in price.
--	--------------------------	-----------------------------	----------------------

x The District has authorized you to proceed with this work.

x Submit your cost for revised work.

Submit your credit for revised work.

You are not authorized to proceed with this work until DSA approval.

DESCRIPTION

Summary:

This bulletin includes sheets documenting the direction to replace the plaster on the building, including new and revised details related to waterproofing of the new plaster installation as well as revisions to window sill elevations to create uniformity for all window sills.

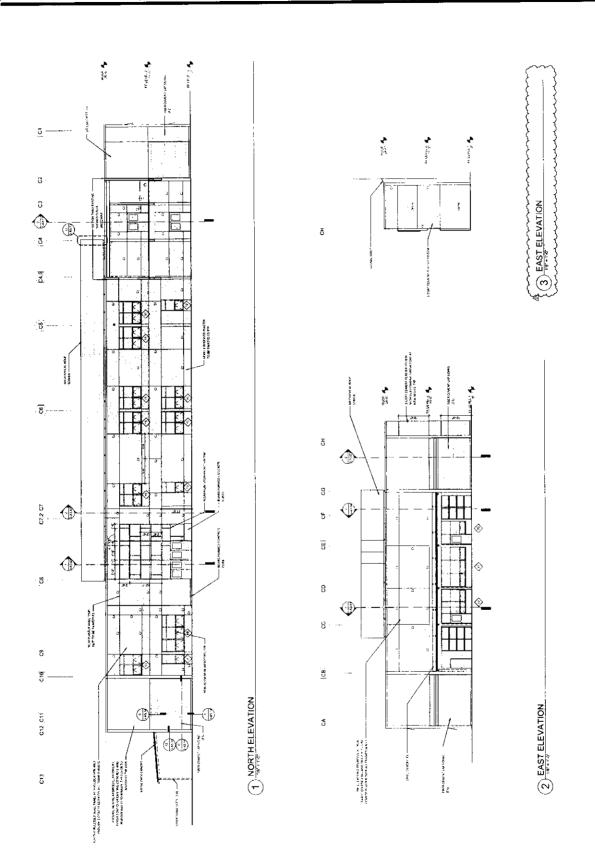
3-006.1 adds Sheet 3-A2.01 and identifies control joints on both elevation sheets. The other sheets are unchanged.

ATTACHMENTS

Sheets 3-A2.01, 3-A2.02


BY: Joel Williams

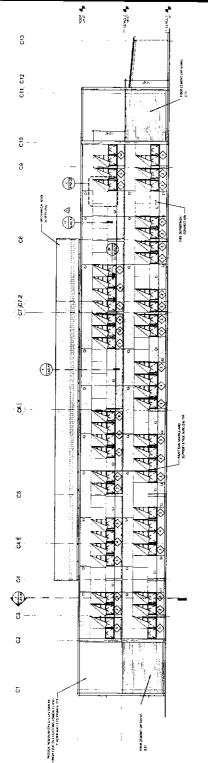
8/30/19

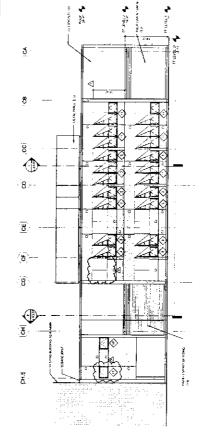



FREMONT HIGH SCHOOL - MODERNIZHIN & NEW CONSTRUCTION - INCREMENT #3 BUILDING B MODERNIZHION

3-A2.01









SOUTH ELEVATION

A 3 ENLARGED ELEVATION - SUNSHADE

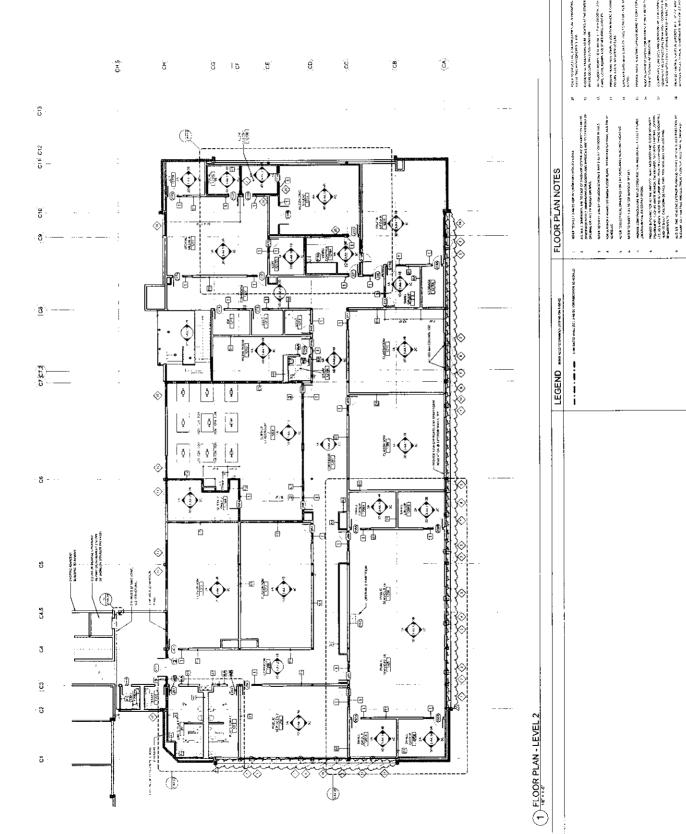
WEST ELEVATION



APPLICATION FOR APPROVAL OF CONSTRUCTION CHANGE DOCUMENT - CCD CATEGORY A/B

This application is for construction changes, as defined in IR A-6, to approved contract documents. This form shall be completed by the Design Professional in General Responsible Charge of the project, in accordance with California Code of Regulations, Title 24, Part 1, Section 4-338 (c) and in compliance with DSA IR A-6.

School District/Owner: Oakland Unified School District	DSA File #:		1 - h8	
Project Name/School: Fremont High School Modernization - Incre	ment 3	DSA App. #:	01	- 116833
APPLICANT			,	
CCD Cat. 🔀 A / 🔲 B, #: 3-001 Date Submitted:08/27/19	Attached	d Pages?: ☐No	⊠Yes (87 pages)
For CCD Cat. B, this is a voluntary submittal, DSA required	submittal	(attach DSA notific	ation requirir	ng submission).
Firm Name: LCA Architects	Contact	Name: Joel Willia	ams	
Email: jwilliams@lca-architects.com	Phone N	Number: (925) 94	4-2743	
Address: 590 Ygnacio Valley Road, Suite 310				
City: Walnut Creek	State: C	A	Zip: 945	596
A DSA 301-N, DSA 301-P, or 90-Day Letter has been issued f	or this pro	ject.		
For project currently under construction.				
To obtain DSA approval of existing uncertified building(s).				
DESIGN PROFESSIONAL IN GENERAL RESPONSIBLE	CHARGE			
Name of Design Professional in General Responsible Charg			_	
Professional License #: C-10482		ne: Architect		
Design Professional in General Responsible Charge Statement been examined by me for design intent and appear to meet the appropriations and the project specifications. They are acceptable for Signature:	ropriate re incorporat	equirements of Tit tion into the const	le 24, Califo	ornia Code of
CHECK THIS BOX: ☑ To confirm that all CCD drawings a calculations and specifications have been stamped and sign listed on DSA 1 for this this project.	nd, when	applicable, first		
Brief description of construction change (attach additional shapes) New steel outrigger frames to support perforated aluminum sunshaped Architectural and structural drawings and calcs are included for a construction of the structural drawings.	ides in pla	ce of existing stee	el mesh sha	ades.
List of DSA approved drawings affected by this CCD: 3-A1.0	, 3-A1.04,	3-A2.02, 3-A5.14, 3	-S3.4, 3-S5.3	3, 3-\$7.1, 3-\$8.4
DSA USE ONLY For business office use	only	DSA 09/06/2019 (Route:	Stamp KG -> JRL)	
SSS Date Approved / Disapproved / Not Req'd FLS AW Date 8/29/19 Approved Disapproved / Not Req'd Acs ZG Date 09/06/19 Approved Disapproved / Not Req'd Remarks		APPRODIV OF THE STA AC KG FLS APPL NO. 01-11683	OVED TE ARCHITE AW SS	u_







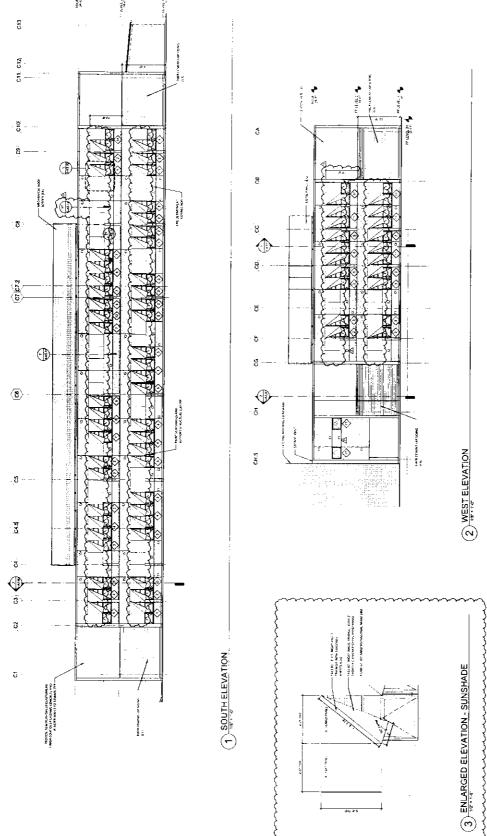


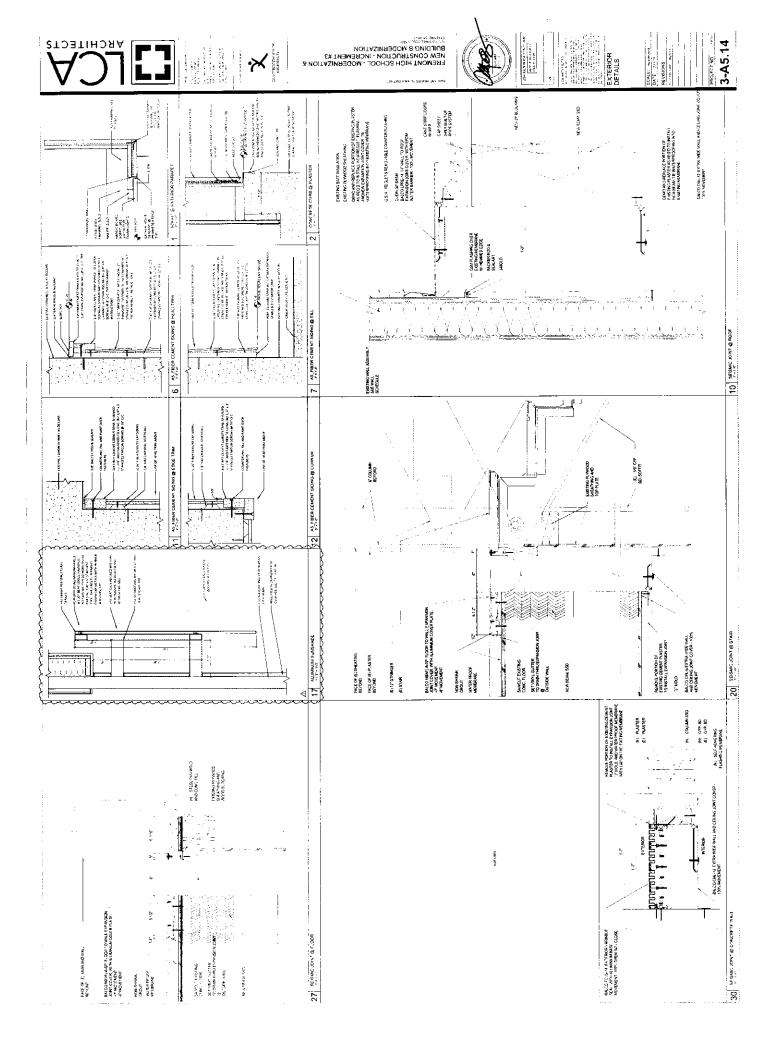


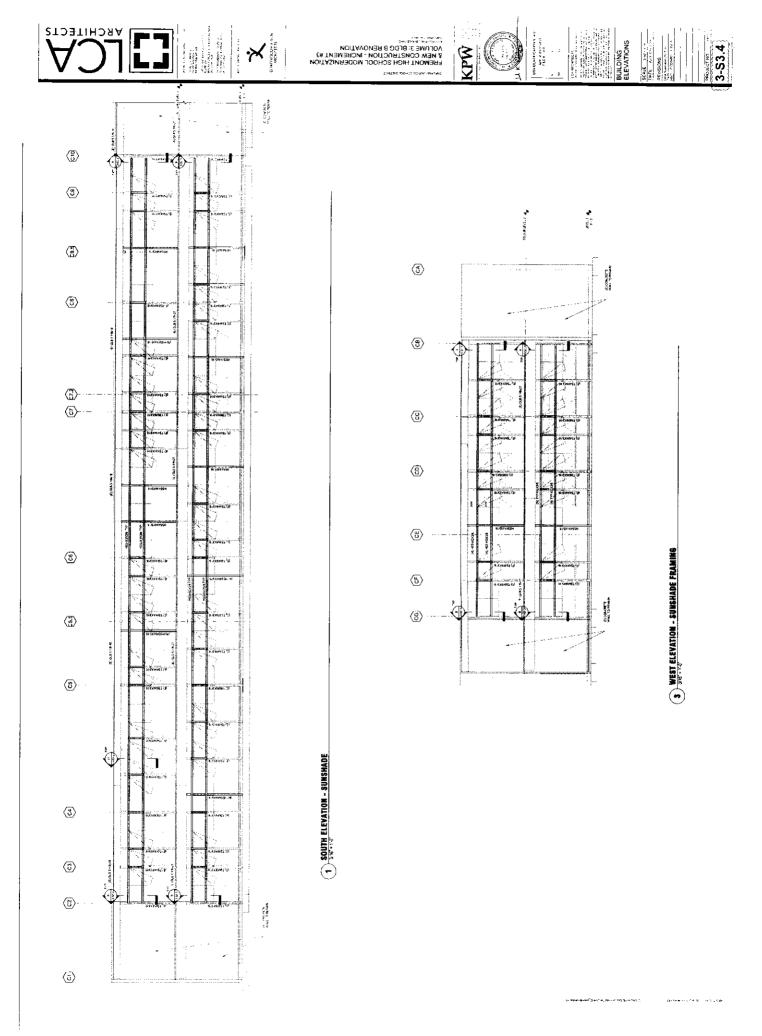


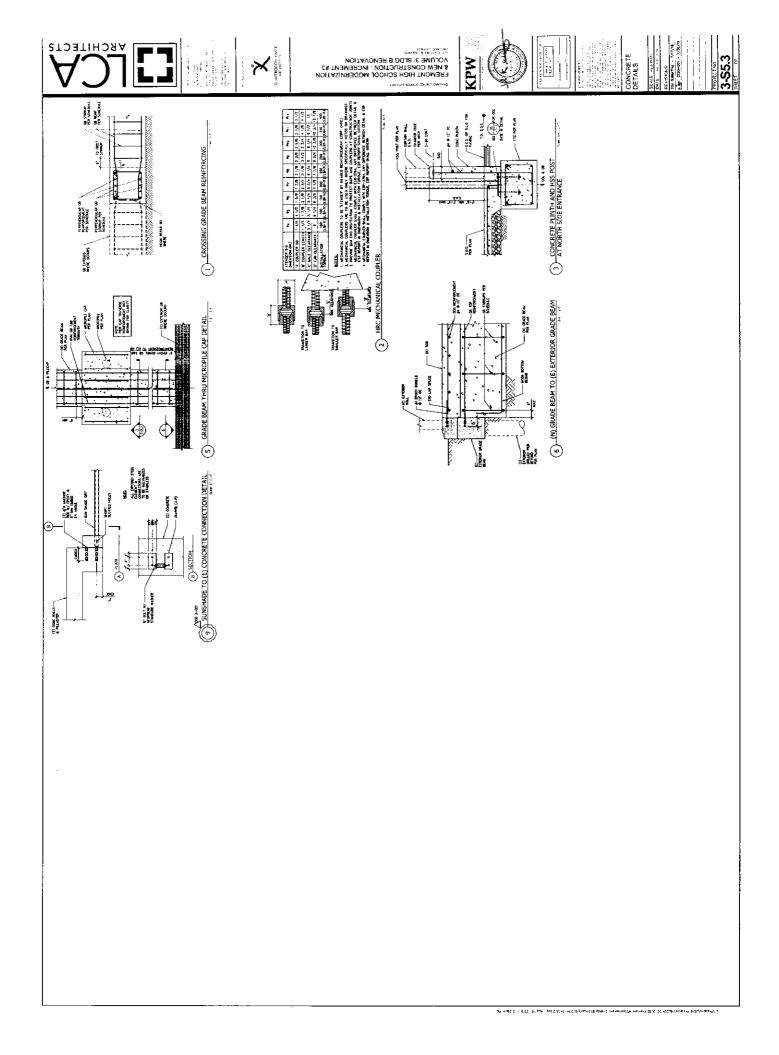


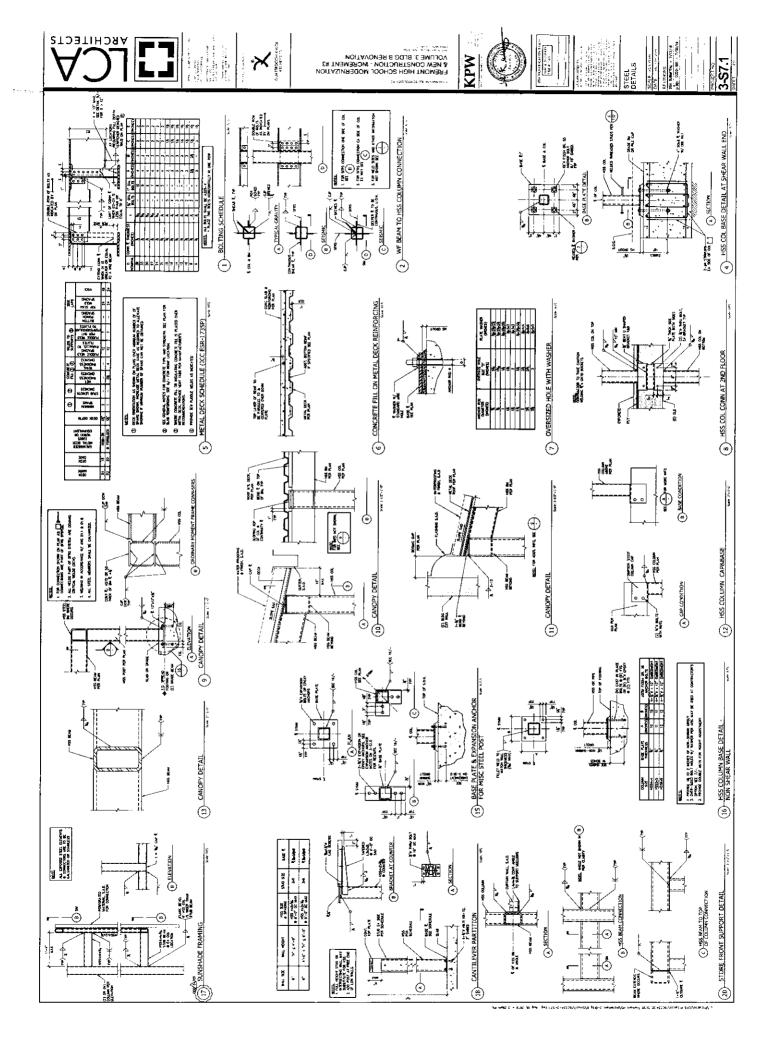
PRIOR DE CONCRA PARTE DE LA PROPRETE ALE LITTO DE MAY DESCANO LA CACETA LA PROLES MINISTER D'OUCAL, CONCRAMANT MATERIA NE LA TRADESTA MANORANA DE RANGA,

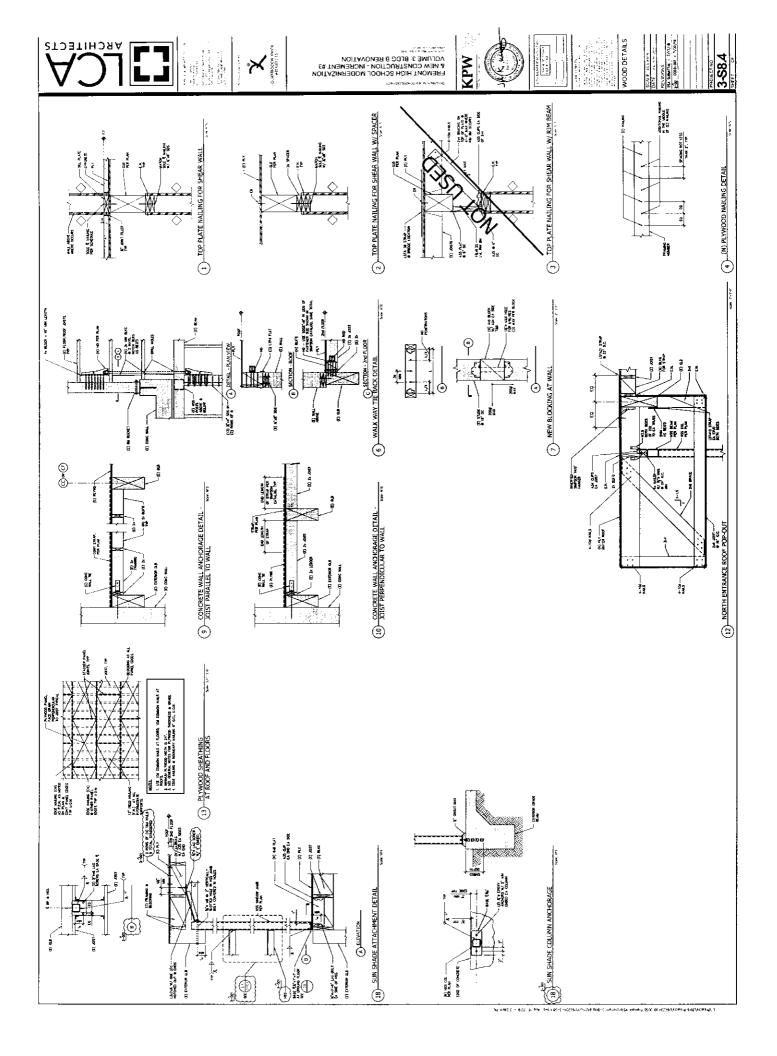












Structural Calculations CCD 3-001

Fremont High School Increment 3 Supplemental Calculations

4610 Foothill Blvd Oakland, CA 94601



For LCA Architects 590 Ygnacio Valley Road, Suite 310 Walnut Creek, CA 94596

> By KPW Structural Engineers, Inc. 55 Harrison Street, Suite 550 Oakland, CA 94607

> > Date: 8/16/19 KPW Project: 16C234





Fremont High School Building B: Classroom Building KPW Project No. 16C234

TABLE OF CONTENTS

Design Narrative	2
Sunshade Demands	
(N) Sunshade Framing Design	
(E) HSS Column Check	
Connection Design	
Connection Design	74



Fremont High School Building B: Classroom Building KPW Project No. 16C234

A.1 Design Narrative



Fremont High School – Building B: Classroom Building KPW Project No. 16C234
Structural Design Narrative

PROJECT DESCRIPTION

This calculation package includes the structural framing and connection design of HSS steel members and a structural check of existing HSS steel members for an architectural sunshade located on the southern and western building B elevations between the first floor and roof.

DESIGN PROCEDURE

Applicable Codes

2016 California Building Code AISC Steel Manual, 14th Edition ASCE 7-10 AWC NDS 2018

MATERIALS FOR NEW CONSTRUCTION/RETROFIT

Structural Steel:

Angles: ASTM A36, U.O.N.

Plates: ASTM A36 typical; A572, Grade 50 where noted

HSS Rectangular: ASTM A500, Grade B Machine Bolts: ASTM A307, Grade A

High Strength Bolts: ASTM A325N

Wood:

Beams, Posts: DF No.1

Studs: DF No.1

Plates, Blocking: DF No.1



Fremont High School Building B: Classroom Building KPW Project No. 16C234

B.1 Sunshade Demands

For reference only, from original permit set, page A.3.1.



55 Harrison Street, Suite 550 Oakland, CA 94607 V. 510 208-3300 F. 510 208-3303 WWW.KPWSE.COM

PROJECT	OUSD Fren	OUSD Fremont HS		
JOB NO.	16C234			
BY	LLD	DATE	6/20/2018	
SHEET NO.		OF		

Design Criteria - Flat Load Table

Roof Loads

MOOJ EDUGS					
Description	Beams	Girders	Column	Lateral	Comments
Roofing	5.0	5.0	5.0	5.0	
1/2" plywood	2.5	2.5	2.5	2.5	
Insulation	1.0	1.0	1.0	1.0	
Ceiling	3.0	3.0	3.0	3.0	
2x10 joists	4.0	4.0	4.0	4.0	2x10 @ 12" oc
Partitions	-	-		5.0	
Girder Self Weight	-	4.0	4.0	4.0	5 1/8" GLB
Column		-	0.5	0.5	TS 5x5x3/8
MEP	5.0	5.0	5.0	5.0	Fire sprinkers, etc
Miscellaneous	2.0	2.0	2.0	2.0	
Total DL (psf)	23.0	27.0	27.0	32.0	and the state of t
Total LL Typical (psf)	20.0	20.0	20.0	-	。在1995年1月1日 1月1日 -
Total Load (psf)	43.0	47.0	47.0	32.0	

2nd Flaor Loads

Description	Beams	Girders	Column	Lateral	Comments
Flooring	15.0	15.0	15.0	15.0	1.5" LWC
3/4" plywood	3.0	3.0	3.0	3.0	
Ceiling	3.0	3.0	3.0	3.0	
Joists	4.0	4.0	4.0	4.0	2x12 at 16" oc
Girder Self Weight	-	6.0	6.0	6.0	6 3/4" GLB Typ
Column	-	-	1.0	1.0	TS 6x6x3/8
MEP	3.0	3.0	3.0	3.0	Fire sprinkers, etc
Partitions	-	-	-	10.0	
Miscellaneous	2.0	2.0	2.0	2.0	
Total DL (psf)	30.0	36.0	37.0	47.0	independent of the second of the second of the second of
Total LL Typical (psf)	65.0	65.0	65.0	-	Includes 15 psf partition live load
Total Load (psf)	95.0	101.0	102.0	47.0	n Zamo z sa dia se angala mana dia dia dia mana ang

(E) Concrete Wall

Description	Gravity	Lateral	Comments
8" Walls	100,0	100.0	3000 psi NW concrete

WIND LOADING ANALYSIS - Wall Components and Cladding Per ASCE 7-10 Code for Buildings of Any Height Using Part 1 & 3: Analytical Procedure (Section 30.4 & 30.6) Job Name: Sun Shade Design - Framing Fremont HS Subject: 16C234.00 Job Number: Originator: IAJD Checker: Input Data: mph (Wind Map, Figure 26.5-1A-C) Wind Speed, V = 115 (Table 1.5-1 Risk Category) Bldg. Classification = III Exposure Category = C (Sect. 26.7) B Ridge Height, hr = 28.50 ft. (hr >= he) Eave Height, he = 28,50 ft. (he <= hr) Building Width = 200.00 ft. (Normal to Building Ridge) ft. (Parallel to Building Ridge) Building Length = 100.00 Monoslope Roof Type = (Gable or Monoslope) Plan Topo, Factor, Kzt = 1.00 (Sect. 26.8 & Figure 26.8-1) Direct, Factor, Kd = 0.85 (Table 26.6) Enclosed? (Y/N) Υ (Sect. 28.6-1 & Figure 26.11-1) Hurricane Region? N ٥θ Component Name = Wall (Girt, Siding, Wall, or Fastener) Effective Area, Ae = 30 ft.^2 (Area Tributary to C&C) Resulting Parameters and Coefficients: Elevation Roof Angle, θ = 0.00 ldea. Mean Roof Ht., h = 28.50 ft. (h = he, for roof angle <=10 deg.) Wall External Pressure Coefficients, GCp: GCp Zone 4 Pos. = 0.82 (Fig. 30.4-1, GCp is reduced by 10% for roof angle <=10 deg.) GCp Zone 5 Pos. = 0.82 (Fig. 30.4-1, GCp is reduced by 10% for roof angle <=10 deg.) GCp Zone 4 Neg. = -0.91(Fig. 30.4-1, GCp is reduced by 10% for roof angle <=10 deg.) GCp Zone 5 Neg. = -1.11 (Fig. 30.4-1, GCp is reduced by 10% for roof angle <=10 deg.) Positive & Negative Internal Pressure Coefficients, GCpi (Figure 26.11-1): +GCpi Coef. = 0.18 (positive internal pressure) -GCpi Coef. = -0.18 (negative internal pressure) If $z \le 15$ then: $Kz = 2.01*(15/zg)^{2}$ (16), if z > 15 then: $Kz = 2.01*(z/zg)^{2}$ (Table 30.3-1) $\alpha =$ 9.50 (Table 26.9-1) 900 (Table 26.9-1) zg = 0.97 (Kh = Kz evaluated at z = h)Kh = Velocity Pressure: $qz = 0.00256*Kz*Kzt*Kd*V^2$ (Sect. 30.3.2, Eq. 30.3-1) qh = 27.96 psf $qh = 0.00256*Kh*Kzt*Kd*V^2 (qz evaluated at z = h)$ Design Net External Wind Pressures (Sect. 30.4 & 30.6): For $h \le 60$ ft.: $p = qh^*((GCp) - (+/-GCpi))$ (psf) For h > 60 ft.: $p = q^*(GCp) - qi^*(+/-GCpi)$ (psf) where: q = qz for windward walls, q = qh for leeward walls and side walls qi = qh for all walls (conservatively assumed per Sect. 30.6)

Component	Z	Kh	qh	II Component	Net Design	Pressures (p	osf)
_	(ft.)		(psf)	Zone 4 (+)	Zone 4 (-)	Zone 5 (+)	Zone 5 (-
Wall	0	0.97	27.96	28.08	-30.60	28.08	-36.03
	15.00	0.97	27.96	28.08	-30.60	28.08	-36.03
	20.00	0.97	27.96	28.08	-30.60	28.08	-36.03
	25.00	0.97	27.96	28.08	-30.60	28.08	-36.03
For z = hr:	28.50	0.97	27.96	28.08	-30.60	28.08	-36.03
	,			N	1		
				\			
				L	/		
		l l	Using zon	e 4 \ <u>/</u> /			,
		۱	wind loadi	ng 💳			
		L	- 		***************************************	**************************	

					ar		
							THE RESIDENCE THE STATE OF THE
	Commence	and and the state of the state of					ne man manuel en un un ser et en un ser hortes der let
						en e	
					e commence commence comments of Carolia Co. a finalis-		
					The second secon		

					personal material and the state of the state		
For z = he:	28.50	0.97	27.96	28.08	-30.60	28.08	-36.03

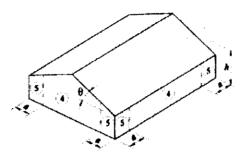
Notes: 1. (+) and (-) signs signify wind pressures acting toward & away from respective surfaces.

2. Width of Zone 5 (end zones), 'a' = 10.00 ft.
3. Per Code Section 30.2.2, the minimum wind load for C&C shall not be less than 16 psf.

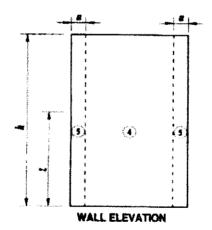
4. References: a. ASCE 7-10, "Minimum Design Loads for Buildings and Other Structures".

b. "Guide to the Use of the Wind Load Provisions of ASCE 7-02" by: Kishor C. Mehta and James M. Delahay (2004).

Wall Components and Cladding:



Wall Zones for Buildings with h <= 60 ft.



Wall Zones for Buildings with h > 60 ft.

ASCE 7-10 C+C Wind Loading For (N) HSS Column and Column Connections

WIND LOADING ANALYSIS - Wall Components and Cladding Per ASCE 7-10 Code for Buildings of Any Height Using Part 1 & 3: Analytical Procedure (Section 30.4 & 30.6) Sun Shade Design - (N) Column Subject: Job Name: Fremont HS Checker: 16C234.00 Originator: AJD Job Number: Input Data: mph (Wind Map, Figure 26.5-1A-C) Wind Speed, V = 115 Bldg. Classification = Ш (Table 1.5-1 Risk Category) В Exposure Category = Ċ (Sect. 26.7) Ridge Height, hr = 28.50 ft. (hr >= he) ft. (he <= hr) Eave Height, he = 28.50 Building Width = 200.00 ft. (Normal to Building Ridge) ft. (Parallel to Building Ridge) Building Length = 100.00 (Gable or Monoslope) Roof Type = Monoslope Plan (Sect. 26.8 & Figure 26.8-1) 1.00 Topo. Factor, Kzt = Direct. Factor, Kd = 0.85 (Table 26.6) (Sect. 28.6-1 & Figure 26.11-1) Enclosed? (Y/N) Υ Hurricane Region? Ν 0 0 Component Name = Wall (Girt, Siding, Wall, or Fastener) he ft.^2 (Area Tributary to C&C) Effective Area, Ae = 130 Resulting Parameters and Coefficients: Elevation Roof Angle, 0 = 0.00 Mean Roof Ht., h = 28.50 ft. (h = he, for roof angle <=10 deg.) Wall External Pressure Coefficients, GCp: (Fig. 30.4-1, GCp is reduced by 10% for roof angle <=10 deg.) GCp Zone 4 Pos. = 0.72 GCp Zone 5 Pos. = 0.72 (Fig. 30.4-1, GCp is reduced by 10% for roof angle <=10 deg.) -0.81 (Fig. 30.4-1, GCp is reduced by 10% for roof angle <=10 deg.) GCp Zone 4 Neg. = (Fig. 30.4-1, GCp is reduced by 10% for roof angle <=10 deq.) GCp Zone 5 Neg. = -0.91Positive & Negative Internal Pressure Coefficients, GCpi (Figure 26.11-1): +GCpi Coef. = 0.18 (positive internal pressure) -GCpi Coef. = -0.18(negative internal pressure) If $z \le 15$ then: $Kz = 2.01*(15/zg)^{2}$, if z > 15 then: $Kz = 2.01*(z/zg)^{2}$ (Table 30.3-1) α = 9.50 (Table 26.9-1) zg = 900 (Table 26.9-1) 0.97 (Kh = Kz evaluated at z = h)Kh = Velocity Pressure: qz = 0.00256*Kz*Kzt*Kd*V^2 (Sect. 30.3.2, Eq. 30.3-1) qh = 27.96 psf $gh = 0.00256*Kh*Kzt*Kd*V^2$ (qz evaluated at z = h) Design Net External Wind Pressures (Sect. 30.4 & 30.6): For $h \leq 60$ ft.: $p = qh^*((GCp) - (+/-GCpi))$ (psf) For h > 60 ft.: $p = q^*(GCp) - qi^*(+/-GCpi)$ (psf) where: q = qz for windward walls, q = qh for leeward walls and side walls gi = gh for all walls (conservatively assumed per Sect. 30.6)

	Wind L	oad Tabula	ation for Wa	all Component	s & Claddin	g	
Component	Z	Kh	qh	р	= Net Design	Pressures (p	sf)
	(ft.)		(psf)	Zone 4 (+)	Zone 4 (-)	Zone 5 (+)	Zone 5 (-)
Wall	0	0.97	27.96	25.25	-27.77	25.25	-30.37
	15.00	0.97	27.96	25.25	-27.77	25.25	-30.37
	20.00	0.97	27.96	25.25	-27.77	25.25	-30.37
	25.00	0.97	27.96	25.25	-27.77	25.25	-30.37
For z = hr:	28.50	0.97	27.96	25.25	-27.77	25.25	-30.37
				1	7	i	
				T T			
					/		
	****	Using					
	****	4 wind		<u> </u>			
		loading	a				
	***************************************		*****				No. 7 - Fell with response consistency continues consistency con-
	TANGAIS AND BANK A ABOUT A AND AND AND AND AND AND AND AND AND A	emenonement of comments of the color	1 s#. 4 eec			######################################	
	/W / 27/24/2 / / 20 / 20 / 20 / 20 / 20 / 20 / 20 / 20 / 20 / 20 / 20						****
					et till til til til til se ste delen er en sammer se till se til se		
		T. Caldanaman	***************************************		P. S.		7 to 5 d d d d d d d d d d d d d d d d d
jan La	······				TATT'Y 171. W taken ween varavava		
	······································	00.000 AN 11.11.1 / 5.24.1 W. 2000	AAN /AVAN/ . NAMY	the control of the co	***************************************	### 07.63.66 (A28.50mmmmmmmmmmmmmmmmmmmmmmmmmmmmmmmmmmmm	CONTRACTOR
For z = he:	28.50	0.97	27.96	25,25	-27.77	25.25	-30.37
For z = h:	28.50	0.97	27.96	25.25	-27.77	25.25	-30.37
1012-11.	20.00	0.37	27.30	20.20	741.11	20.20	-30.37

Notes: 1. (+) and (-) signs signify wind pressures acting toward & away from respective surfaces.

2. Width of Zone 5 (end zones), 'a' =

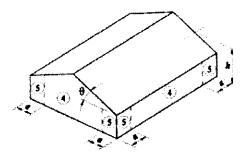
10.00 ft.

3. Per Code Section 30.2.2, the minimum wind load for C&C shall not be less than 16 psf.

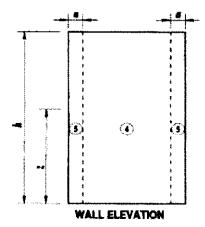
4. References : a. ASCE 7-10, "Minimum Design Loads for Buildings and Other Structures".

b. "Guide to the Use of the Wind Load Provisions of ASCE 7-02"
 by: Kishor C. Mehta and James M. Delahay (2004).

Wall Components and Cladding:



Wall Zones for Buildings with h <= 60 ft.



Wall Zones for Buildings with h > 60 ft.

WIND LOADING ANALYSIS - Wall Components and Cladding							
Per ASCE 7-10 Code for Buildings of Any Height Using Part 1 & 3: Analytical Procedure (Section 30.4 & 30.6)							
	remont HS	Subject:		Design - (E) Column			
	6C234.00	Originator:	AJD	Checker:			
					-		
Input Data:					-		
Wind Speed, V = Bldg. Classification = Exposure Category = Ridge Height, hr = Eave Height, he = Building Width = Building Length =	0.00 deg. 28.50 ft. (h = he, for roof angle	Ridge) Ridge) 8-1) 26.11-1) estener) C&C)	hr	Plan Belevation	B		
GCp Zone 4 Pos. = GCp Zone 5 Pos. = GCp Zone 4 Neg. = GCp Zone 5 Neg. = Positive & Negative Inter +GCpi Coef. = -GCpi Coef. =	0.74 (Fig. 30.4-1, GCp is red 0.74 (Fig. 30.4-1, GCp is red -0.83 (Fig. 30.4-1, GCp is red -0.94 (Fig. 30.4-1, GCp is red red red red red red red red red red red	uced by 10% uced by 10% uced by 10% Figure 26.11-1 re)	for roof angl for roof angl for roof angl	e <=10 deg.) e <=10 deg.)			
If z <= 15 then: Kz = 2.0 α = zg = Kh =	$0.1*(15/zg)^{(2/\alpha)}$, If z > 15 then: 9.50 (Table 26.9-1) 900 (Table 26.9-1) (Table 26.9-1) (Kh = Kz evaluated at z		zg) ^(2/α) (Τ	able 30.3-1)			
Velocity Pressure: qz = 0 qh =	0.00256*Kz*Kzt*Kd*V^2 (Sect. 30. 27.96 psf qh = 0.00256			luated at z = h)			
For h <= 60 ft.: p = qh*((For h > 60 ft.: p = q*(G0 where: q = qz for windw			alls				

z (ft.) 0 15.00 20.00 25.00 28.50		qh (psf) 27.96 27.96 27.96 27.96 27.96	Zone 4 (+) 25.68 25.68 25.68 25.68 25.68	Zone 4 (-) -28.20 -28.20 -28.20 -28.20 -28.20	Pressures (p Zone 5 (+) 25.68 25.68 25.68 25.68 25.68	Zone 5 -31.23 -31.23 -31.23
0 15.00 20.00 25.00	0.97 0.97 0.97 0.97	27.96 27.96 27.96 27.96 27.96 27.96	25.68 25.68 25.68 25.68 25.68	-28.20 -28.20 -28.20	25.68 25.68 25.68	-31.23 -31.23 -31.23 -31.23
20.00 25.00	0.97 0.97 0.97	27.96 27.96 27.96 27.96 sing zone	25.68 25.68 25.68	-28.20 -28.20	25.68 25.68	-31.23
20.00 25.00	0.97 0.97 0.97	27.96 27.96 27.96 27.96 sing zone	25.68 25.68	-28.20	25.68	
25.00	0.97 0.97	27.96 sing zone	25.68		l 	-31.23 -31.23
28.50	Us	sing zone		-28.20 1	25.68	-31.23
	Us	sing zone	4	1		
			4			
			4			
			4]		ļ · ·
						i
		مناممالم				
,,,,,,,,,,,,,,,,,,,,,,,,,,,,,,,,,,,,,,,	I	nd loadin	19			
					l	
						<u> </u>
						and and the state of the state

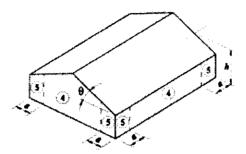
	······································					
war ngo y gggyar waana a wa waa a b	er er 100 ter 100000 v.a.v.a.v.a.v.a.v.a.v.a.v.a.v.a.v.a.v.a	•••••••••••••••••••••••••••••••••••••••	**************************************		***************************************	
- 100 mm - 1	***************************************	************************	**************************************			

28 50	N 97	27 96	25.68	-28 20	25.68	-31.23
**********						-31.23
	28.50 28.50				v	V. C.

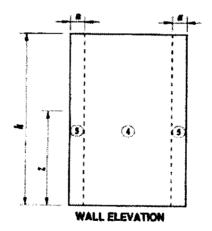
Notes: 1. (+) and (-) signs signify wind pressures acting toward & away from respective surfaces.

- 2. Width of Zone 5 (end zones), 'a' = 10.00 ft.
 3. Per Code Section 30.2.2, the minimum wind load for C&C shall not be less than 16 psf.
- 4. References : a. ASCE 7-10, "Minimum Design Loads for Buildings and Other Structures".
 - b. "Guide to the Use of the Wind Load Provisions of ASCE 7-02" by: Kishor C. Mehta and James M. Delahay (2004).

Wall Components and Cladding:



Wall Zones for Buildings with h <= 60 ft.

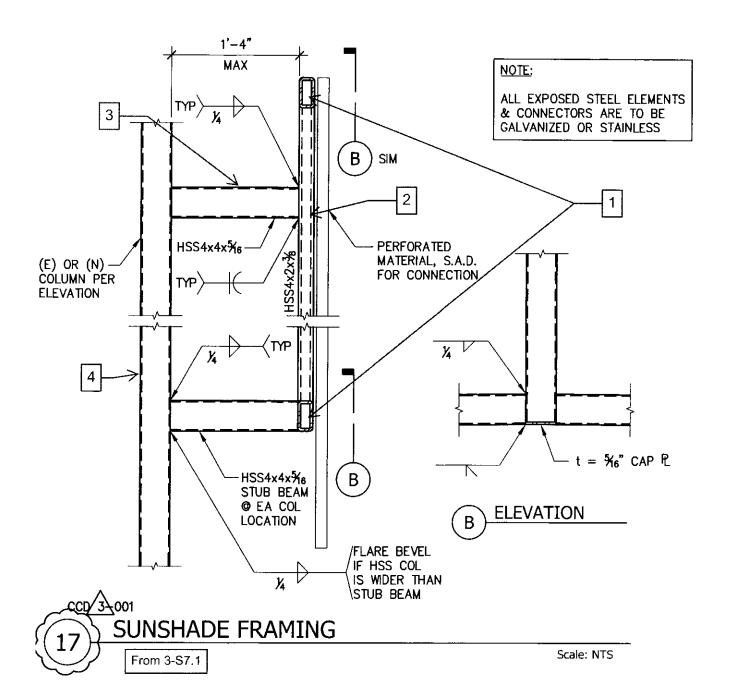


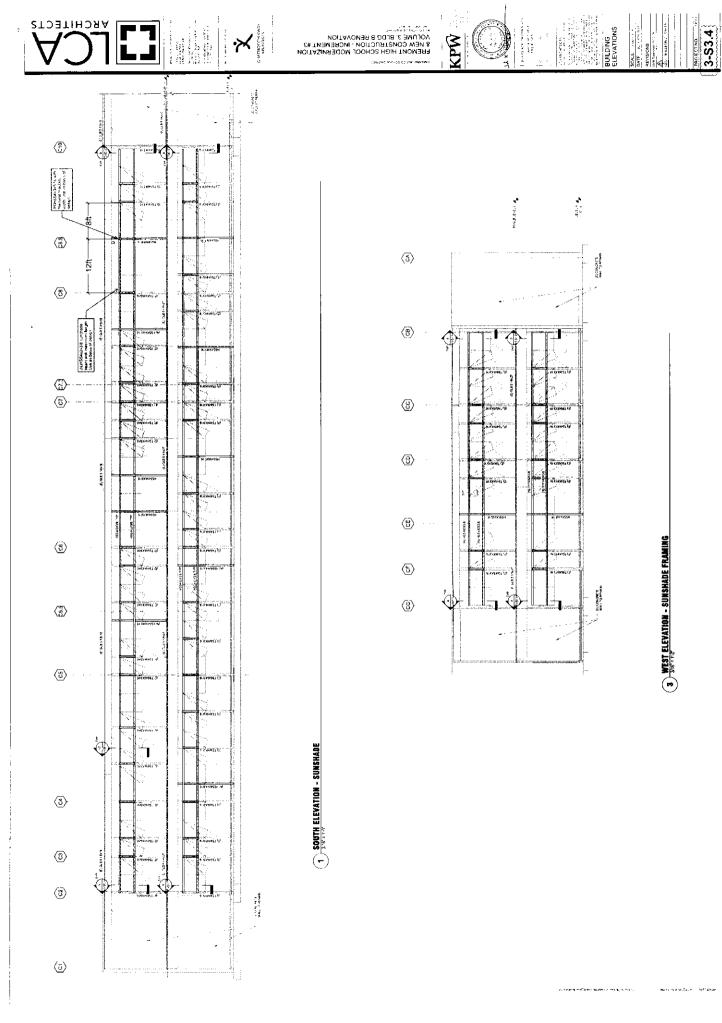
Wall Zones for Buildings with h > 60 ft.



Fremont High School Building B: Classroom Building KPW Project No. 16C234

C.1 (N) Sunshade Framing Design





KPW
STRUCTURAL ENGINEERS, INC

55 HARRISON STREET SUITE 550 OAKLAND, CA 94607 V. 510 208-3300 F. 510 208-3303 WWW.KPWSE.COM

PROJECT		
JOB NO.		
BY	DATE	
SHEET NO.	OF	

1) (M) Sunshade Beam Design - HSS 4×2×3/8
Lmax = 12' (from 3-53.4)
Height of will tributery to been = 25ft
Wine Prosoure (from B.1) = +28.08psf-36.03psf
Distribute lock along column length Max
$= 36.03psf \times 2.5ft = 90plf (W)$
SDL From Sunshale (from B.D)
= 2.5 × 5psf = 125plf (D)
- See attake from / Enercela
(N) HSS4×2×3/2/ Sushele Been (L=12)

Perforated aluminum panels weight about 3psf, conservative assumption

Steel Beam

File = F:\PROJEC-1\16C000-1\16C234-1\Design\CALCUL-1\Enercalc\16C234_Building B.ec6 . Software copyright ENERCALC, INC. 1983-2019, Build:10.19.1.30 KPW STRUCTURAL ENGINEERING, INC

Lic. #: KW-06007825

DESCRIPTION: (N) HSS 4x2x3/8 Sunshade Beam LRFD Design

CODE REFERENCES

Calculations per AISC 360-10, IBC 2015, CBC 2016, ASCE 7-10

Load Combination Set: ASCE 7-16

Material Properties

Analysis Method: Load Resistance Factor Design

Beam Bracing: Bending Axis:

Completely Unbraced Minor Axis Bending Fy: Steel Yield: E: Modulus :

46.0 ksi

29,000.0 ksi

D(0.0125) W(0.09)

HSS4x2x3/8

Span = 12.0 ft

Applied Loads

Service loads entered. Load Factors will be applied for calculations.

Beam self weight calculated and added to loading

Uniform Load: D = 0.01250, W = 0.090 k/fi, Tribulary Width = 1.0 ft, (Wind and Self-Weight)

DESIGN SUMMARY

Section used for this span

Span # where maximum occurs

0.180:1 HSS4x2x3/8

Span #1

1.435 k-ft

Maximum Shear Stress Ratio = Section used for this span Vu : Applied

0.043:1 HSS4x2x3/8 0.7176 k 16.523 k

Mn * Phi : Allowable Load Combination Location of maximum on span

7.970 k-ft +1.20D+0.50Lr+L+W+1.60H 0.000 ft

Load Combination Location of maximum on span Span # where maximum occurs

Vn * Phi : Allowable

+1.20D+0.50Lr+L+W+1.60H 0.000 ft Span #1

Design OK

Maximum Deflection

Max Downward Transient Deflection Max Upward Transient Deflection Max Downward Total Deflection Max Upward Total Deflection

Maximum Bending Stress Ratio =

Mu: Applied

0.068 in Ratio = 2,131>=240 0.000 in Ratio = 0 <240 0.112 in Ratio = 1290 >=240 0.000 in Ratio = 0 < 240

Maximum Forces & Stresses for Load Combinations

Load Combination	Max Stress Ratios				Summary of Moment Values				Summary of Shear Values				
Segment Length	Span #	М	V	max Mu +	max Mu -	Mu Max	Mny	Phi*Mny	Cb	Rm	VuMax	Vny	Phi*Vny
+1.40D+1.60H													
Dsgn. L = 12.00 ft	1	0.052	0.013	0.21	-0.41	0.41	8.86	7.97	2.38	1.00	0.21	18.36	16.52
+1.20D+0.50Lr+1.60L+1.60H	1												
Dsgn. L = 12.00 ft	1	0.045	0.011	0.18	-0.36	0.36	8.86	7.97	2.38	1.00	0.18	18.36	16.52
+1.20D+1.60L+0.50S+1.60H													
Dsgn, L = 12,00 ft	1	0.045	0.011	0.18	-0.36	0.36	8.86	7.97	2.38	1.00	0.18	18.36	16,52
+1.20D+1.60Lr+L+1.60H													
Dsgn. L = 12.00 ft	1	0.045	0,011	0.18	-0.36	0.36	8.86	7.97	2.38	1.00	0.18	18,36	16.52
+1,20D+1,60Lr+0,50W+1,60I	Н												
Dsgn. L = 12.00 ft	1	0.112	0.027	0.45	-0.90	0.90	8.86	7.97	2.38	1.00	0.45	18.36	16.52
+1.20D+L+1.60S+1.60H													
Dsgn. L = 12.00 ft	. 1	0.045	0.011	0.18	-0.36	0.36	8.86	7.97	2.38	1.00	0.18	18.36	16.52
+1.20D+1.60S+0.50W+1.60F	1												
Dsgn. L = 12.00 ft	1	0.112	0.027	0.45	-0.90	0.90	8.86	7.97	2.38	1.00	0.45	18.36	16.52
+1.20D+0.50Lr+L+W+1.60H													
Dsgn. L = 12.00 ft	1	0.180	0.043	0.72	-1.44	1.44	8.86	7.97	2.38	1.00	0.72	18.36	16.52
+1.20D+L+0.50S+W+1.60H													
Dsgn. L = 12.00 ft	1	0.180	0.043	0.72	-1.44	1.44	8.86	7.97	2.38	1.00	0.72	18.36	16.52
+0.90D+W+1.60H													
Dsgn. L = 12.00 ft	1	0.169	0.041	0.67	-1.35	1.35	8.86	7.97	2.38	1.00	0.67	18.36	16.52
+1.20D+L+0.20S+E+1.90H													
Dsgn. L = 12.00 ft	1	0.045	0.011	0.18	-0.36	0.36	8.86	7.97	2.38	1.00	0.18	18.36	16.52
+0.90D+E+0.90H	_												
Dsgn. L = 12.00 ft	1	0.033	0.008	0.13	-0.27	0.27	8.86	7.97	2.38	1.00	0.13	18.36	16.52

Steel Beam Lic. #: KW-06007825

File = F:\PROJEC~1\16C000~1\16C234~1\Design\CALCUL~1\Enercalc\16C234_Building B.ec6 .

Software copyright ENERCALC, INC, 1983-2019, Build:10.19.1.30: .

KPW STRUCTURAL ENGINEERING, INC.

DESCRIPTION: (N) HSS 4x2x3/8 Sunshade Beam LRFD Design

Overall Maximum Defl	ections					
Load Combination	Span	Max. "-" Defl	Location in Span	Load Combination	Max. "+" Defl	Location in Span
+D+0.750S+0.420W+H	1	0.1117	6.034		0.0000	0.000
Vertical Reactions			Suppor	t notation ; Far left is #1	Values in KIPS	
Load Combination	Support 1	Support 2		"	• • •	
Overall MAXimum	0.540	0.540	•		÷ • •	
Overall MINimum	0.089	0.089				
+D+H	0.148	0.148				
+D+L+H	0.148	0.148				
+D+Lr+H	0.148	0.148				
+D+S+H	0.148	0.148				
+D+0.750Lr+0.750L+H	0.148	0.148				
+D+0.750L+0.750S+H	0.148	0.148				
+D+0.60W+H	0.472	0.472				
+D+0.750Lr+0.450W+H	0.391	0.391				
+D+0.750S+0.450W+H	0.391	0.391				
+0.60D+0.60W+0.60H	0.413	0.413				
+D+0.70E+0.60H	0.148	0.148				
+D+0.750L+0.750S+0.5250E+H	0.148	0.148				
+0.60D+0.70E+H	0.089	0.089				
D Only	0.148	0.148				
Lr Only						
L Only						
S Only						
W Only	0.540	0.540				
E Only						
H Only						

KPW
STRUCTURAL ENGINEERS, INC

55 HARRISON STREET SUITE 550 OAKLAND, CA 94607 V. 510 208-3300 F. 510 208-3303 WWW.KPWSE.COM

PROJECT		
JOB NO.		
BY	DATE	· · · · · · · · · · · · · · · · · · ·
SHEET NO.	OF	

(2) (N) Sunshade Ja	imb Orskn HSS4x2x3/8
Approximation:	More Verz
+1'2"+ 3'10"-	
- Vu , My - from $D(N)$ Mu = 1.44 K.ft Vu = 0.72 K	
-Locals are objectly in enercete as wint to refactional (1.0×W for	factored enter odding so it is not all tool combinations)
- See attached from 1 (N) 1-155 4×2×3/3 Sur	

Steel Beam Lic. #: KW-06007825

File = F:\PROJEC~1\16C000~1\16C234~1\Design\CALCUL~1\Enercalc\16C234_Building B.ec6 .

Software copyright ENERCALC, INC. 1983-2019, Build:10.19.1.30

KPW STRUCTURAL ENGINEERING, INC.

DESCRIPTION: (N) HSS 4x2x3/8 Sunshade Jamb LRFD Design

CODE REFERENCES

Calculations per AISC 360-10, IBC 2015, CBC 2016, ASCE 7-10

Load Combination Set: ASCE 7-16

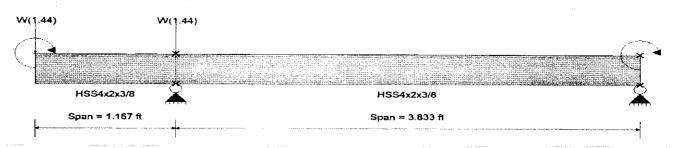
Material Properties

Analysis Method: Load Resistance Factor Design Beam Bracing: Completely Unbraced

Bending Axis: Minor Axis Bending Fy: Steel Yield;

46.0 ksi

E: Modulus : 29,000.0 ksi



Applied Loads

Service loads entered. Load Factors will be applied for calculations.

Beam self weight NOT internally calculated and added

Moment: W = -2.880 k-ft, Loc = 0.0 ft in span

Load(s) for Span Number 1 Point Load: W = 1.440 k @ 0.0 ft

Load(s) for Span Number 2

Point Load: W = 1.440 k @ 0.0 ft

Moment: W = -2.880 k-ft, Loc = 3.833 ft in span

DESIGN SUMMARY				Design OK	
Maximum Bending Stress Rat	io =	0.572 : 1	Maximum Shear Stress Ratio =	0.117 :	
Section used for this span		HSS4x2x3/8	Section used for this span	HSS4x2x3/8	
Mu : Applied		4.560 k-ft	Vu : Applied	1,941	k
Mn * Phi : Allowable	9	7.970 k-ft	Vn * Phi : Allowable	16.523	k
Load Combination	+1.20D-	+0.50Lr+L+W+1.60H	Load Combination	+1.20D+0.50Lr+L+W+1.60H	
Location of maximum on span		1.167ft	Location of maximum on span	1.167	ft
Span # where maximum occurs		Span # 1	Span # where maximum occurs	Span # 1	
Maximum Deflection					
Max Downward Transient Defle	ction	0.103 in Rat	io = 272 >=240		
Max Upward Transient Deflection	on	-0.029 in Rat	io = 1,581 >=240		
Max Downward Total Deflection)	0.103 in Rat	io = 273 >=240		
Max Upward Total Deflection		-0.029 in Rat	io = 1582 >=240		

Load Combination		Max Stress Ratios			5	Summary of Shear Values							
Segment Length	Span #	М	V	max Mu +	max Mu -	Ми Мах	Mny	Phi*Mny	Cb	Rm	VuMax	Vny	Phi*Vny
+1.40D+1.60H				•						-			
Dsgn. L = 1.17 ft	1		0.000				8.86	7.97	1.00	1.00	-0.00	18.36	16.52
Dsgn. L = 3.83 ft	2		0.000				8.86	7.97	1.00	1.00	-0.00	18.36	16.52
+1.20D+0.50Lr+1.60L+1.60	0H												
Dsgn. L = 1.17 ft	1		0.000				8.86	7.97	1.00	1.00	-0.00	18.36	16.52
Dsgn. L = 3.83 ft	2		0.000				8.86	7.97	1,00	1.00	-0.00	18.36	16.52
+1.20D+1.60L+0.50S+1.60)H												
Dsgn. L = 1.17 ft	1		0.000				8.86	7.97	1.00	1.00	-0.00	18.36	16.52
Dsgn. L = 3.83 ft	2		0.000				8.86	7.97	1.00	1.00	-0.00	18.36	16.52
+1.20D+1.60Lr+L+1.60H													
Dsgn. L = 1.17 ft	1		0.000				8.86	7.97	1.00	1.00	-0.00	18.36	16.52
Dsgn. L = 3.83 ft	2		0.000				8.86	7.97	1.00	1.00	-0.00	18.36	16.52
+1.20D+1.60Lr+0.50W+1.6	60H												

Stee		

File = F\PRQJEC~1\16C000~1\16C234~1\Design\CALCUL~1\Enercalc\16C234_Building B.ec6 .
Software copyright ENERCALC, INC. 1983-2019, Build:10.19.1.30 .
KPW STRUCTURAL ENGINEERING, INC.

		0.00											
DESCRIPTION: (N)	HSS 4x2			LKFD Des	-		anna Malia				Comm	ary of Shea	r Values
_oad Combination		Max Stres				Summary of Mo			CL	D		Vnx	Phi*Vnx
Segment Length	Span #	М	V	max Mu +	max Mu -	Mu Max	Mnx	Phi*Mnx	Cb	Rm ·	VuMax		
Dsgn. L = 1.17 ft Dsgn. L = 3.83 ft +1.20D+L+1.60S+1.60H	1 2	0.286 0.286	0.059 0.059	-0.00 1.43	-2.28 -2.28	2.28 2.28	8.86 8.86	7.97 7.97	1.00 2.20		0.97 0.97	18.36 18.36	16.52 16.52
Dsgn. L = 1.17 ft Dsgn. L = 3.83 ft	1 2		0.000 0.000				8.86 8.86	7.97 7.97	1.00 1.00	1.00 1.00	-0.00 -0.00	18.36 18.36	16.52 16.52
+1.20D+1.60S+0.50W+1.60 Dsgn. L = -1.17 ft	н 1	0.286	0.059	-0.00	-2.28	2.28	8.86	7.97	1.00	1.00	0.97	18.36	16.52
Dsgn. L = - 3.83 ft +1.20D+0.50Lr+L+W+1.60H	2	0.286	0.059	1.43	-2.28	2.28	8.86	7.97	2.20	1.00	0.97	18.36	16.52
Dsgn, L = 1.17 ft	1	0.572	0.117	-0.00	-4.56	4.56	8.86	7.97		1.00	1.94	18.36	16.52
Dsgn. L = 3.83 ft +1.20D+L+0.50S+W+1.60H		0.572	0.117	2.85	-4.56	4.56	8.86	7.97		1.00	1.94	18.36	16.52
Dsgn. L = 1.17 ft	1	0.572	0.117	-0.00	-4.56	4.56	8.86	7.97		1.00	1.94	18.36	16.52
Dsgn. L = 3.83 ft +0.90D+W+1.60H	2	0.572	0.117	2.85	-4.56	4.56	8.86	7.97		1.00	1.94 1.94	18.36 18.36	16.52 16.52
Dsgn. L = 1.17 ft Dsgn. L = 3.83 ft +1.20D+L+0.20S+E+1.90H	1 2	0.572 0.572	0.117 0.117	-0.00 2.85	-4.56 -4.56	4.56 4.56	8.86 8.86	7.97 7.97		1.00	1.94	18.36	16.52
Dsgn, L = 1.17 ft Dsgn, L = 3.83 ft	1 2		0,000 000,0				8.86 8.86	7.97 7.97		1.00 1.00	-0.00 -0.00	18.36 18.36	16.52 16.52
+0.90D+E+0.90H Dsgn. L = 1.17 ft Dsgn. L = 3.83 ft	1 2		0.000				8.86 8.86	7.97 7.97		1.00 1.00	-0.00 -0.00	18.36 18.36	16.52 16.52
•		otio no	0.000				0.00		.,,,,				
Overall Maximur	n Delle										D-A		
Load Combination		Span	Max. "-" De	fl Location	on in Span	Load Com	Dination			ма	x. "+" Defl	Location i	
+0.420W		1	0.102		0.000						0.0000		.000
+0.420W		2	0,001	1	3.542	+0.420W	ı				-0.0291	1	.165
Vertical Reactio	ns				Support	notation : Far	left is #1			Values	in KIPS		
Load Combination		Support 1	Support 2	Supp	ort 3								
Overall MAXimum			4.821	l -1	.941								
Overall MINimum +D+H			2.169	-0	.873								
+D+L+H +D+Lr+H +D+S+H +D+0.750Lr+0.750L+H													
+D+0.750L+0.750S+H +D+0.60W+H +D+0.750Lr+0.450W+H			2.893 2.169		.165 .873								
+D+0.750S+0.450W+H +0.60D+0.60W+0.60H +D+0.70E+0.60H			2.169 2.893		.873 .165								
+D+0.750L+0.750S+0.5 +0.60D+0.70E+H D Only Lr Only L Only	250E+H												
S Only W Only E Only			4.82	l -1	.941								



55 HARRISON STREET **SUITE 550** OAKLAND, CA 94607 v. 510 208-3300 f. 510 208-3303 WWW.KPWSE.COM

PROJECT		
JOB NO.		
BY	DATE	
SHEET NO.	OF	

Surshale Outhloger Destin HSS44x5/2

Conservative to not consider perforations in panel

Tributar Width = 12ft (Max) Hoght = 5ft

Ww= (+28.08psf, -36.03psf) (From B.1)

Ww= (28.08ps?,-36.03psf) × 12' ×5'

= 1685/bs, -2162/bs

Wo = (1209plf) × (5,f+ + 2×12f+)

HSS 4×2×3/6 Jumb Self work Length

Horrenta

+ (5ft) × (12ft) × (5psf)

Sunshale Self Which I

Wo = 650)bs



55 HARRISON STREET SUITE 550 OAKLAND, CA 94607 V. 510 208-3300 F. 510 208-3303 WWW.KPWSE.COM

PROJECT		
JOB NO.		
BY	DATE	
SHEET NO.	OF	

- Lash of upper outrigger

Tributy Hosht =
$$1^{2}$$
" + (3^{10}) " + 2)

= 3^{1} " = $.62 = Assume outriger takes

621. of bailing

0.62 (WW) = $(10451bs, 13401bs)$

0.62 (WO) = $4031bs$

- See attack from Enerceite

(N) HSS $4 \times 4 \times 5\%$ Outrigger OM$

Steel Column Lic. #: KW-05007825

File = F:\PROJEC~1\16C000~1\16C234~1\Design\CALCUL~1\Enercalc\16C234_Building B.ec6 . Software copyright ENERCALC, INC. 1983-2019, Build:10.19.1.30

KPW STRUCTURAL ENGINEERING, INC.

DESCRIPTION: (N) HSS 4x4x5/16 Sun Shade Outrigger LRFD Design

Code References

Calculations per AISC 360-10, IBC 2015, CBC 2016, ASCE 7-10

Load Combinations Used: ASCE 7-16

General Information

Steel Section Name: Analysis Method: Steel Stress Grade

HSS4x4x5/16

Load Resistance Factor

, A500, Grade B, Fy = 46 ksi, Carbon

46.0 ksi

Fy: Steel Yield E: Elastic Bending Modulus

29,000.0 ksi

Overall Column Height Top & Bottom Fixity

1.333 ft

Top Free, Bottom Fixed Brace condition for deflection (buckling) along columns:

X-X (width) axis:

Unbraced Length for buckling ABOUT Y-Y Axis = 1.333 ft, K = 2.1

Y-Y (depth) axis:

Unbraced Length for buckling ABOUT X-X Axis = 1.333 ft, K = 2.1

Service loads entered. Load Factors will be applied for calculations.

Applied Loads

AXIAL LOADS . . .

Wind Loading: Axial Load at 1.333 ft, W = -1.340 k

BENDING LOADS . . .

Sunshade Framing Weight: Lat. Point Load at 1.333 ft creating Mx-x, D = 0.4030 k

DESIGN SUMMARY

heck Results							
ending Stress Ratio =	0.0390	:1	Maximum Loa	d Reactions			
ination	+1.40D+1.60H		Top alo	ng X-X		0.0 k	
max.above base	0.0	ft	Bottom	along X-X		0.0 k	
n location values are , . ,			Top alo	ng Y-Y		0.0 k	
	0.0	k	Bottom	along Y-Y		0.4030 k	
Pn	164.035	k					
	-0.7521	k-ft	Maximum Loa	d Deflections			
Mn-x :	19.286	k-ft	Along Y-Y			1.333ft	above base
	0.0	k-ft	101 1084 0	JTODINGUOII.TDT	1		
Mn-y ;	19.286	k-ft	Along X-X	0.0 in	at	0.0ft	above base
			for load	combination:			
hear Stress Ratio =	0.01498	: 1					
ination	+1.40D+1.60H						
max.above base n location values are	0.0	ft					
Applied	0.5642	k					
Phi : Allowable	37.672	k					
	nding Stress Ratio = ination max.above base blocation values are Pn Mn-x: Mn-y: hear Stress Ratio = nation max.above base blocation values are	Inding Stress Ratio = ination 0.0390 Inax.above base on location values are 0.0 Pn 164.035 Inax.above base on location values are 0.0 Pn 19.286 Mn-x : 19.286 0.0 Mn-y : 19.286 0.0 Inear Stress Ratio = ination and inax.above base on location values are 0.0 Applied 0.5642	Noting Stress Ratio =	Inding Stress Ratio = ination 0.0390 : 1 Maximum Loa Top alor Bottom	Maximum Load Reactions Top along X-X	Maximum Load Reactions Top along X-X Bottom along X-X Top along X-X Top along Y-Y Bottom along Y	Maximum Load Reactions Top along X-X O.0 k

Load Combination Results

+D+L+H

	Maximum Axial +				L	0.	16.1.75	V I (D	<u>Maximum</u>		<u>itios</u>
Load Combination	Stress Ratio	Status	Location	C	bx	Cby	KxLx/Rx	KyLy/Ry	Stress Ratio	Status	Location
+1.40D+1.60H	0.039	PASS	0.00	ft 1.6	57	1.00	22.54	22.54	0.015	PASS	0.00 ft
+1.20D+0.50Lr+1.60L+1.60H	0.033	PASS	0.00	ft 1.6	57	1.00	22.54	22.54	0.013	PASS	0.00 ft
+1.20D+1.60L+0.50S+1.60H	0.033	PASS	0.00	ft 1.6	67	1.00	22.54	22.54	0.013	PASS	0.00 ft
+1.20D+1.60Lr+L+1.60H	0.033	PASS	0.00	ft 1.6	57	1.00	22.54	22.54	0.013	PASS	0.00 ft
+1.20D+1.60Lr+0.50W+1.60H	0.035	PASS	0.00	ft 1.€	57	1.00	22.54	22.54	0.013	PASS	0.00 ft
+1.20D+L+1.60S+1.60H	0.033	PASS	0.00	ft 1.6	67	1.00	22.54	22.54	0.013	PASS	0.00 ft
+1.20D+1.60S+0.50W+1.60H	0.035	PASS	0.00	ft 1.6	57	1.00	22.54	22.54	0.013	PASS	0.00 ft
+1.20D+0.50Lr+L+W+1.60H	0.038	PASS	0.00	ft 1.€	67	1.00	22.54	22.54	0.013	PASS	0.00 ft
+1.20D+L+0.50S+W+1.60H	0.038	PASS	0.00	ft 1.6	7	1.00	22.54	22.54	0.013	PASS	0.00 ft
+0.90D+W+1.60H	0.029	PASS	0.00	ft 1.6	7	1.00	22.54	22.54	0.010	PASS	0.00 ft
+1.20D+L+0.20S+E+1.90H	0.033	PASS	0.00	ft 1.6	7	1.00	22.54	22.54	0.013	PASS	0.00 ft
+0.90D+E+0.90H	0.025	PASS	0.00	ft 1.6	7	1.00	22.54	22.54	0.010	PASS	0.00 ft
Maximum Reactions								Note:	Only non-zer	o reaction	ns are listed.
	Axial F	Reaction	X-X Axis F	Reaction	k	Y-Y Axis	Reaction	Mx - End	Moments k-f	t My-I	End Moments
Load Combination	@	Base	@ Base	@ Top		@ Base	@ Top	@ Base	@ Тор	@ Ba:	se @ Top
+D+H						0.403		-0.537	7		

0.403

-0.537

Steel Column

File = F:\PROJEC=1\16C000=1\16C234=1\Design\CALCUL=1\Enercalc\16C234_Building B.ec6 .
Software copyright ENERCALC, INC. 1983-2019, Build:10.19.1.30 .
KPW STRUCTURAL ENGINEERING, INC.

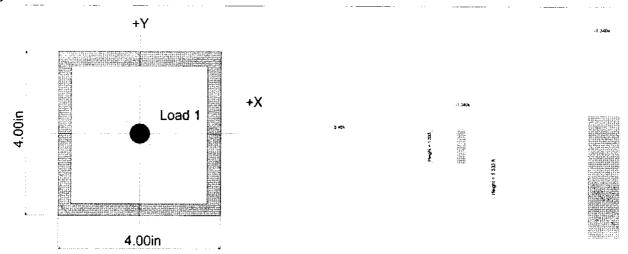
ic. # : KW-06007825									i i	(PW 21)	RUCTUR	AL ENGINEE	RING, IN
	HSS 4x4x5/16 S	Sun Shade Ou	trigger	LRFD De	sign								
Maximum Reactions									Note	: Only n	on-zero	reactions a	re listed.
		Axial Reaction	Х-Х	(Axis React		k	Y-Y Axis R			d Moment			
Load Combination		@ Base	@ E	Base @	Тор		@ Base	@ Top	@ Base	@	Тор	@ Base	@ Тор
+D+Lr+H		· -					0.403		-0.53				
+D+S+H							0.403		-0.5				
+D+0.750Lr+0.750L+H							0.403		-0.5				
+D+0.750L+0.750S+H							0.403		-0.5				
+D+0.60W+H		-0.804					0.403		-0.53 -0.53				
+D+0.750Lr+0.450W+H		-0,603					0.403 0.403		-0.5				
+D+0.750S+0.450W+H		-0.603 -0.804					0.403		-0.3				
+0.60D+0.60W+0.60H +D+0.70E+0.60H		-0.004					0.403		-0.5				
+D+0.750L+0.750S+0.52	50E+H						0.403		-0.5				
+0.60D+0.70E+H	.002711						0.242		-0.3				
D Only							0.403		-0.5				
Lr Only													
L Dnly													
S Only													
W Only		-1.340											
E Only													
H Only													
Extreme Reactions		2000-200								J 84			
tem	Extreme Value	Axial Reaction @ Base		X Axis Reac Base 🛭 🚳	tion ! Top	k	Y-Y Axis F @ Base	(eaction @ Top	@ Base	Moment @	is k-ft Top	@ Base	Moments @ Top
	Maximum	, @ 5836	٠.		—		0.403	(9 19)	-0.5				> :
Axial @ Base	Maximum Minimum	-1.340					0.403		-0.5	57			
Reaction, X-X Axis Base	Maximum	-1.540					0.403		-0.5	37			
T T T T T T T T T T T T T T T T T T T	Minimum						0.403		-0.5				
Reaction, Y-Y Axis Base	Maximum						0.403		-0.5	37			
н	Minimum												
Reaction, X-X Axis Top	Maximum						0.403		-0.5	37			
	Minimum						0.403		-0.5	37			
Reaction, Y-Y Axis Top	Maximum						0.403		-0.5				
,	Minimum						0.403		-0.5	37			
Moment, X-X Axis Base	Maximum												
"	Minimum			-0.537			0.403		-0.5				
Moment, Y-Y Axis Base	Maximum						0.403		-0.5				
" M	Minimum						0.403		-0.5 -0.5				
Moment, X-X Axis Top	Maximum						0.403 0.403		-0.5				
Moment, Y-Y Axis Top	Minimum Maximum						0.403		-0.5				
widingili, 1-1 Aus Top	Minimum						0.403		-0.5				
Marriana Daffaatiaa							51,100						
Maximum Deflection	is for Load Con					-	Nau VVD	of cotion	Distance				
Load Combination		Max. X-X Defle		Distance	: ft		Max. Y-Y Do						
			*				0.002	in	1.333	ft			
+D+H		0.0000	in	0.000			0.000	:	4 222				
+D+L+H		0.0000	in	0.000	ft		0.002		1.333	ft #			
+D+L+H +D+Lr+H		0.0000 0.0000 0.0000	in in	0.000 0.000	ft ft		0.002	in	1.333	ft			
+D+L+H +D+Lr+H +D+S+H		0.0000 0.0000 0.0000 0.0000	in ìn in	0.000 0.000 0.000	ft ft fl		0.002 0.002	in in	1.333 1.333	ft ft			
+D+L+H +D+Lr+H +D+S+H +D+0.750Lr+0.750L+H		0.0000 0.0000 0.0000 0.0000 0.0000	in in in in	0.000 0.000 0.000 0.000	ft ft fl ft		0.002 0.002 0.002	in in in	1.333 1.333 1.333	ft ft ft			
+D+L+H +D+Lr+H +D+S+H +D+0.750Lr+0.750L+H +D+0.750L+0.750S+H		0.0000 0.0000 0.0000 0.0000 0.0000 0.0000	in ìn in	0.000 0.000 0.000	ft ft fl		0.002 0.002	in in in in	1.333 1.333	ft ft			
+D+L+H +D+Lr+H +D+S+H +D+0.750Lr+0.750L+H		0.0000 0.0000 0.0000 0.0000 0.0000	in in in in in	0.000 0.000 0.000 0.000 0.000	ft ft ft ft		0.002 0.002 0.002 0.002	in in in in in	1.333 1.333 1.333 1.333	ft ft ft ft			
+D+L+H +D+Lr+H +D+S+H +D+0.750Lr+0.750L+H +D+0.750L+0.750S+H +D+0.60W+H		0.0000 0.0000 0.0000 0.0000 0.0000 0.0000 0.0000	in in in in in in	0.000 0.000 0.000 0.000 0.000 0.000	ft ft ft ft		0.002 0.002 0.002 0.002 0.002	in in in in in	1.333 1.333 1.333 1.333 1.333	ft ft ft ft			
+D+L+H +D+Lr+H +D+S+H +D+0.750Lr+0.750L+H +D+0.750L+0.750S+H +D+0.60W+H +D+0.750Lr+0.450W+H		0.0000 0.0000 0.0000 0.0000 0.0000 0.0000 0.0000	in in in in in in	0.000 0.000 0.000 0.000 0.000 0.000	ft ft ft ft ft		0.002 0.002 0.002 0.002 0.002 0.002	in in in in in in	1.333 1.333 1.333 1.333 1.333 1.333	ft ft ft ft ft ft			
+D+L+H +D+S+H +D+0.750Lr+0.750L+H +D+0.750L+0.750S+H +D+0.60W+H +D+0.750Lr+0.450W+H +D+0.750S+0.450W+H		0.0000 0.0000 0.0000 0.0000 0.0000 0.0000 0.0000 0.0000	in	0.000 0.000 0.000 0.000 0.000 0.000 0.000	ft ft ft ft ft ft		0.002 0.002 0.002 0.002 0.002 0.002 0.002	in in in in in in in	1.333 1.333 1.333 1.333 1.333 1.333 1.333 1.333	ft ft ft ft ft ft ft			
+D+L+H +D+S+H +D+0.750Lr+0.750L+H +D+0.750L+0.750S+H +D+0.60W+H +D+0.750Lr+0.450W+H +D+0.750S+0.450W+H +0.60D+0.60W+0.60H	250E+H	0.0000 0.0000 0.0000 0.0000 0.0000 0.0000 0.0000 0.0000 0.0000	in	0.000 0.000 0.000 0.000 0.000 0.000 0.000 0.000 0.000 0.000	ft ft ft ft ft ft ft		0.002 0.002 0.002 0.002 0.002 0.002 0.002 0.001 0.002	in in in in in in in in	1.333 1.333 1.333 1.333 1.333 1.333 1.333 1.333 1.333	ft ft ft ft ft ft ft ft			
+D+L+H +D+S+H +D+0.750L+0.750L+H +D+0.750L+0.750S+H +D+0.60W+H +D+0.750Lr+0.450W+H +D+0.750S+0.450W+H +0.60D+0.60W+0.60H +D+0.70E+0.60H	250E+H	0.0000 0.0000 0.0000 0.0000 0.0000 0.0000 0.0000 0.0000 0.0000 0.0000 0.0000	in i	0.000 0.000 0.000 0.000 0.000 0.000 0.000 0.000 0.000 0.000 0.000	ft ft ft ft ft ft ft ft ft ft ft ft ft f		0.002 0.002 0.002 0.002 0.002 0.002 0.001 0.002 0.002	in in in in in in in in	1.333 1.333 1.333 1.333 1.333 1.333 1.333 1.333 1.333 1.333	f f f f f f f f f f f f f f f f f f f			
+D+L+H +D+S+H +D+0.750L+0.750L+H +D+0.750L+0.750S+H +D+0.60W+H +D+0.750L+0.450W+H +D+0.750S+0.450W+H +0.60D+0.60W+0.60H +D+0.70E+0.60H +D+0.750L+0.750S+0.50 +0.60D+0.70E+H D Only	250E+H	0.0000 0.0000 0.0000 0.0000 0.0000 0.0000 0.0000 0.0000 0.0000 0.0000 0.0000 0.0000	in i	0.000 0.000 0.000 0.000 0.000 0.000 0.000 0.000 0.000 0.000 0.000 0.000	ft ft ft ft ft ft ft ft ft ft ft ft ft f		0.002 0.002 0.002 0.002 0.002 0.002 0.001 0.002 0.002 0.001	in in in in in in in in	1.333 1.333 1.333 1.333 1.333 1.333 1.333 1.333 1.333 1.333 1.333	fi fi fi fi fi fi fi fi fi fi fi fi fi f			
+D+L+H +D+S+H +D+0.750Lr+0.750L+H +D+0.750Lr+0.750S+H +D+0.60W+H +D+0.750Lr+0.450W+H +D+0.750S+0.450W+H +0.60D+0.60W+0.60H +D+0.70E+0.60H +D+0.750L+0.750S+0.50S+0	250E+H	0.0000 0.0000 0.0000 0.0000 0.0000 0.0000 0.0000 0.0000 0.0000 0.0000 0.0000	in	0.000 0.000 0.000 0.000 0.000 0.000 0.000 0.000 0.000 0.000 0.000	ft ft ft ft ft ft ft ft ft ft ft ft ft f		0.002 0.002 0.002 0.002 0.002 0.002 0.001 0.002 0.002	in in in in in in in in	1.333 1.333 1.333 1.333 1.333 1.333 1.333 1.333 1.333 1.333	f f f f f f f f f f f f f f f f f f f			

Steel Column

File = F1PROJEC-1/16C000-1/16C234-1/Design/CALCUL-1/Enercalc/16C234_Building B.ec6 .
Software copyright ENERCALC, INC. 1983-2019, Build:10.19.1.30 .

Lic. # : KW-060078									KPW STRUC	TURAL ENGINEERING, INC
DESCRIPTION:	` '	x4x5/16 Sun Sha		r LRFD Desi	ign					
Maximum Defle	ections for L	oad Combinati	ons							
Load Combination		Max. X-	X Deflection	Distance	M	ax. Y-Y Def	lection	Distanc	e	
S Only		Ó.	0000 in	0.000	ft .	0.000	in	0.000	- ft	
W Only		0.	0000 in	=	ft	0.000	in	0.000	ft	
E Only		0.	0000 in		ft	0.000	in	0.000	ft	
H Only		0.	0000 in		ft	0.000	in	0.000	ft	
Steel Section F	roperties :	HSS4x4	x5/16							
Depth	=	4.000 in	l xx	=	9.14 i	n^4		J	=	15.300 in^4
Design Thick	=	0.291 in	Sxx	=	4.57 i	n^3				
Width	=	4.000 in	R xx	=	1.490 i					
Wall Thick	=	0.313 in	Zx	=	5.590 i	n^3				
Area	=	4.100 in^2	Lyy	=	9.140 i			С	=	7.910 in^3
Weight	=	14.830 plf	Syy	=	4.570 i			-		1,010
		·	Ryy	=	1.490 ì					
Ycg	Ξ	0.000 in								

Sketches



KPW

55 Harrison Street Suite 550 Oakland, CA 94607 V. 510 208-3300 F. 510 208-3303

PROJECT		
JOB NO.		
ВҮ	DATE	
SHEET NO.	OF	

STRUCTURAL ENGINEERS, INC. WWW.KPWSE.COM D(N) Surshede Whom Desn-HSS 44×5/16 Winz Dannie:
-Max tributery width = 10ft (from 3-53.4) W (From B.1) = = 28.0 psf w == 28.0 psf ×10P+ == 280 plf W (point) vois from Sinstelle) = = 28.0psf × 5ft × 10ft = 1400lbs -Sunshade panels are perforated 30%. - Only consider 70% of Wink W= 980165 Gravity Demends: (From Flot Leel Table-B.1) Ruf: OL = 27.0psf 20.0psf 2" Flur OL = 37.0psf LL = 65.0psf Granty Tributy Area = 10,4 1612"= 130A2 (see offatel -Use 25 Floor Gravity Loads

PL = 6.04

10.54

KPW

STRUCTURAL ENGINEERS, INC.

55 HARRISON STREET SUITE 550 OAKLAND, CA 94607 V. 510 208-3300 F. 510 208-3303 WWW.KPWSE.COM

<u>PROJECT</u>		
JOB NO.		
BY	DATE	
SHEET NO.	OF	

w= +280Pl2 240/bs ±980/bs - Column takes half of tributary with - See oftended from Enerceile (M) HSS 4×4×5/16 Ou

Steel Column

File = F:\PROJEC~1\16C000~1\16C234~1\Design\CALCUL~1\Enercalc\16C234_Building B.ec6 .
Software copyright ENERCALC; INC. 1983-2019, Build:10.19.1.30 .

KPW STRUCTURAL ENGINEERING, INC.

Lic. #: KW-06007825

DESCRIPTION: (N) HSS 4x4x5/16 LRFD Capacity ASD Delfection Check

Code References

Calculations per AISC 360-10, IBC 2015, CBC 2016, ASCE 7-10

Load Combinations Used: ASCE 7-16

General Information

Steel Section Name : Analysis Method :

HSS4x4x5/16 Load Resistance Factor

Steel Stress Grade , A500, Grade B, Fy = 46 ksi, Carbon Fy: Steel Yield 46.0 ksi

E : Elastic Bending Modulus

29,000.0 ksi

Overall Column Height Top & Bottom Fixity 13.0 ft Top & Bottom Pinned

Brace condition for deflection (buckling) along columns:

X-X (width) axis:

Unbraced Length for buckling ABOUT Y-Y Axis = 13.0 ft, K = 1.0

Y-Y (depth) axis:

Unbraced Length for buckling ABOUT X-X Axis = 13.0 ft, K = 1.0

Service loads entered. Load Factors will be applied for calculations.

Applied Loads

Column self weight included: 192.790 lbs * Dead Load Factor

AXIAL LOADS . . .

Axial Load at 13.0 ft, D = 6.450, L = 10.50 k

BENDING LOADS . . .

Dead and Wind Loads From Outriggers: Lat. Point Load at 5.50 ft creating Mx-x, D = 0.240, W = -0.980 k

Dead and Wind Loads From Outriggers: Lat. Point Load at 9.333 ft creating Mx-x, D = -0.240, W = -0.980 k

C+C Wind Loading: Lat. Uniform Load from 2.750-->5.50 ft creating Mx-x, W = -0.280 k/ft

C+C Wind Loading: Lat. Uniform Load from 10.0-->11.750 ft creating Mx-x, W = -0.280 k/ft

DESIGN SUMMARY

Bending & Shear Check Results		
PASS Max. Axial+Bending Stress Ratio =	0.5671	: 1
Load Combination	+1.20D+0.50Lr+L-W+1.60H	
Location of max.above base At maximum location values are	5.497	ft
Pư	18.471	k
0.9 * Pn	81.199	k
Mu-x	7.367	k-ft
0.9 * Mn-x :	19.286	k-ft
Mu-y	0.0	k-ft
0.9 * Mn-y :	19.286	k-ft

PASS Maximum Shear Stress Ratio = 0.04930 : 1

Load Combination +1.20D+0.50Lr+L+W+1.60H
Location of max.above base 11.779 ft

At maximum location values are . . . Vu : Applied 1,857 k Vn * Phi : Allowable 37.672 k

Maximum Load Reactions . .

 Top along X-X
 0.0 k

 Bottom along X-X
 0.0 k

 Top along Y-Y
 1.134 k

 Bottom along Y-Y
 0.8261 k

Maximum Load Deflections . . .

Along Y-Y -0.3219 in at 6.544 ft above base

for load combination : +0.420W

Along X-X

0.0 in at

0.0 ft above base

for load combination:

Load Combination Results

	Maximum Axial +	Bending S	Stress Ratios					Maximum	Shear Ra	atios
Load Combination	Stress Ratio	Status	Location	Cbx	Cby	KxLx/Rx	KyLy/Ry	Stress Ratio	Status	Location
+1.40D+1.60H	0.115	PASS	0.00 ft	1.20	1.00	104.70	104.70	0.006	PASS	5.58 ft
+1.20D+0.50Lr+1.60L+1.60H	0.327	PASS	5.50 ft	1.20	1.00	104.70	104.70	0.005	PASS	5.58 ft
+1.20D+1.60L+0.50S+1.60H	0.327	PASS	5.50 ft	1.20	1.00	104.70	104.70	0.005	PASS	5.58 ft
+1.20D+1.60Lr+L+1.60H	0.249	PASS	5.50 ft	1.20	1.00	104.70	104.70	0.005	PASS	5.58 ft
+1.20D+1.60Lr+0.50W+1.60H	0.214	PASS	9.34 ft	1.20	1.00	104.70	104.70	0.026	PASS	11.78 ft
+1.20D+1.60Lr-0.50W+1.60H	0.252	PASS	5.50 ft	1.20	1.00	104.70	104.70	0.021	PASS	0.00 ft
+1.20D+L+1.60S+1.60H	0.249	PASS	5.50 ft	1.20	1.00	104.70	104.70	0.005	PASS	5.58 ft
+1.20D+1.60S+0.50W+1.60H	0.214	PASS	9.34 ft	1.20	1.00	104.70	104.70	0.026	PASS	11.78 ft
+1.20D+1.60S-0.50W+1.60H	0.252	PASS	5.50 ft	1.20	1.00	104.70	104.70	0.021	PASS	0.00 ft
+1.20D+0.50Lr+L+W+1.60H	0.524	PASS	5.50 ft	1.20	1.00	104.70	104.70	0.049	PASS	11.78 ft
+1.20D+0.50Lr+L-W+1.60H	0.567	PASS	5.50 ft	1.20	1.00	104.70	104.70	0.045	PASS	11.78 ft
+1.20D+L+0.50S+W+1.60H	0.524	PASS	5.50 ft	1.20	1.00	104.70	104.70	0.049	PASS	11.78 ft
+1.20D+L+0.50S-W+1.60H	0.567	PASS	5.50 ft	1.20	1.00	104.70	104.70	0.045	PASS	11.78 ft

Steel Column

File = F:\PROJEC-1\16C000-1\16C234-1\Design\CALCUL~1\Enercalc\16C234_Building B.ec6 :
Software copyright ENERCALC, INC. 1983-2019, Build:10:19,1.30 :
KPW STRUCTURAL ENGINEERING, INC. Lic. # : KW-06007825 DESCRIPTION: (N) HSS 4x4x5/16 LRFD Capacity ASD Delfection Check **Load Combination Results**

Load Combination R	esults											
	Maximum A	Axial + Be	endina St	ress Ratios	,					Maximum	Shear Rat	ins
Load Combination			Status	Location	4	Cbx	Cby	KxLx/Rx	KyLy/Ry	Stress Ratio		Location
+0.90D+W+1.60H		_	PASS	5.50	ft	1.20	1.00		104.70	0.049	PASS	11.78 ft
+0.90D-W+1.60H			PASS	5.50		1.20	1.00		104.70		PASS	11.78 ft
+1.20D+L+0,20S+E+1.90			PASS	5.50		1.20	1.00		104.70		PASS	5.58 ft
+0.90D+E+0.90H		.074 F		0.00		1.20	1.00		104.70	0.004		5.58 ft
Maximum Reactions		-			•					Only non-zer		
Maximum Mederiona		Axial Rea		X-X Axis F	Peaction	k	V V Avie	Reaction				
Load Combination		@ Ba		@ Base	@ Top		@ Base	@ Top	@ Base	Moments k-1 @ Top	nt my-⊏ @Basi	ind Moments e @ Top
+D+H			.643	@ 2555		-	0.071	-0.071	@ 2000	٠		
+D+L+H			.143				0.071	-0.071				
+D+Lr+H			.643				0.071	-0.071				
+D+S+H			.643				0.071	-0.071				
+D+0.750Lr+0.750L+H			.518				0.071	-0.071				
+D+0.750L+0.750S+H			.518				0.071	-0.071				
+D+0.60W+H			.643				-0.798	-1.134				
+D+0.750Lr+0.450W+H			.643				-0.581	-0.868				
+D+0.750S+0.450W+H			.643				-0.581	-0.868				
+0.60D+0.60W+0.60H			.986				-0.826	-1.106				
+D+0.70E+0.60H			.643				0.071	-0.071				
+D+0.750L+0.750S+0.525	50E+H		.518				0.071	-0.071				
+0.60D+0.70E+H			.986				0.042	-0.042				
Extreme Reactions												
		Axial Rea	ction	X-X Axis f	Reaction	k	Y-Y Axis	Reaction	Mx - End	Moments k-1	t Mv-E	nd Moments
Item	Extreme Value			@ Base	@ Top	1	@ Base	@ Top	@ Base	@ Top	@ Base	
Axial @ Base	Maximum	17	.143	_	·		0.071	-0.071	_		— · ī · —	
	Minimum		.986				-0.826	-1.106				
Reaction, X-X Axis Base	Maximum		.643				0.071	-0.071				
•	Minimum		.643				0.071	-0.071				
Reaction, Y-Y Axis Base	Maximum	6	.643				0.071	-0.071				
•	Minimum	3	.986				-0.826	-1.106				
Reaction, X-X Axis Top	Maximum	6	.643				0.071	-0.071				
	Minimum	6	.643				0.071	-0.071				
Reaction, Y-Y Axis Top	Maximum		.986				0.042	-0.042				
•	Minimum		.643				0.071	-0.071				
Moment, X-X Axis Base	Maximum		.643				0.071	-0.071				
	Minimum		.643				0.071	-0.071				
Mornent, Y-Y Axis Base	Maximum		.643				0.071	-0.071				
	Minimum		.643				0.071	-0.071				
Moment, X-X Axis Top	Maximum		.643				0.071	-0.071				
Mamant V V Avia Tan	Minimum		.643				0.071	-0.071				
Moment, Y-Y Axis Top	Maximum Minimum		.643 .643				0.071 0.071	-0.071 -0.071				
N							0.011	-0.07				
Maximum Deflections	s for Load Com								-			
Load Combination		Max. X-X			ance		Max. Y-Y [Distance			
+D+H		0.00) 000 ft		0.01			fl		
+D+L+H		0.00			f) 000		0.01		4.973	fl		
+D+Lr+H		0.00			ft 000		0.01		4.973	fi		
+D+S+H		0.00			n 000		0.01		4.973	ft		
+D+0.750Lr+0.750L+H		0.00			n 000		0.01		4.973	fl		
+D+0.750L+0.750S+H		0.00			fl 000		0.01		4.973	ft		
+D+0.420W+H		0.00			ft 000		-0.30		6.718	fi		
+D+0.750Lr+0.420W+H		0.00 0.00			1000 ft		-0.30 -0.30		6.718 6.718	fi fi		
+D+0.750S+0.420W+H +0.60D+0.420W+0.60H		0.00					-0.30		6,631	fi.		
+D+0.70E+0.60H		0.00			000 ft		0.01		4.973	ft.		
+D+0.750L+0.750S+0.52	50E+H	0.00			000 ft		0.01		4.973 4.973	fi.		
+0.60D+0.70E+H	JULTH	0.00			000 ft		0.01		4.973 4. 9 73	ft.		
· 0.00D · 0.(UE*I)		0.00	III	0.0	200 IL		0.01		7.313			

Steel Column

File = F:\PROJEC~1\16C000-1\16C234~1\Design\CALCUL~1\Enercalc\16C234_Building B.ec6 .
Software copyright ENERCALC, INC. 1983-2019, Build:10.19.1.30 .

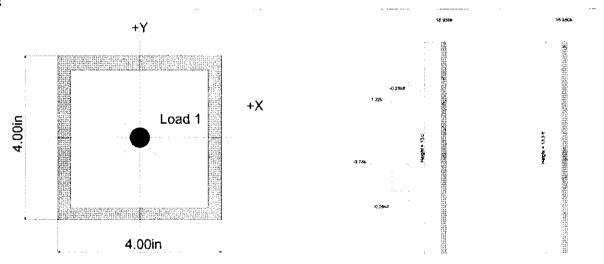
KPW STRUCTURAL ENGINEERING, INC.

Lic. #: KW-06007825 KPW STRUCTURAL ENGINEERING

DESCRIPTION: (N) HSS 4x4x5/16 LRFD Capacity ASD Delfection Check

Load Combination			Max. X-X Do	eflection	Distance		Max. Y-Y Defi	lection	Distanc	e			
D Only			0.0000	in	0.000	ft	0.018	in	4.973	ft			
Lr Only			0.0000	in	0.000	ft	0.000	in	0.000	ft			
L Only			0.0000	in	0.000	ft	0.000	in	0.000	ft			
S Only			0.0000	in	0.000	ft	0.000	in	0.000	ft			
+0.420W			0.0000	in	0.000	ft	-0.322	in	6.544	ft			
E Only			0.0000	in	0.000	ft	0.000	in	0.000	ft			
H Only			0.0000	in	0.000	ft	0.000	in	0.000	ft			
Steel Section Pr	operties :	H	HSS4x4x5/	16									
Depth	=	4.000	in	Lxx	= .		9.14 in [^] 4		J		=	15.300 in^4	
Design Thick	=	0.291	in	Sxx	=		4.57 in^3						
Width	=	4.000	in	R xx	=		1.490 in						
Wall Thick	=	0.313	in	Zx	±		5.590 in^3						
Area	=	4.100	in^2	Lyy	=		9.140 in^4		С		=	7.910 in^3	
Weight	=	14.830	plf	Syy	=		4.570 in^3						
•			,	R yy	=		1.490 in						
Ycg	=	0.000	in										

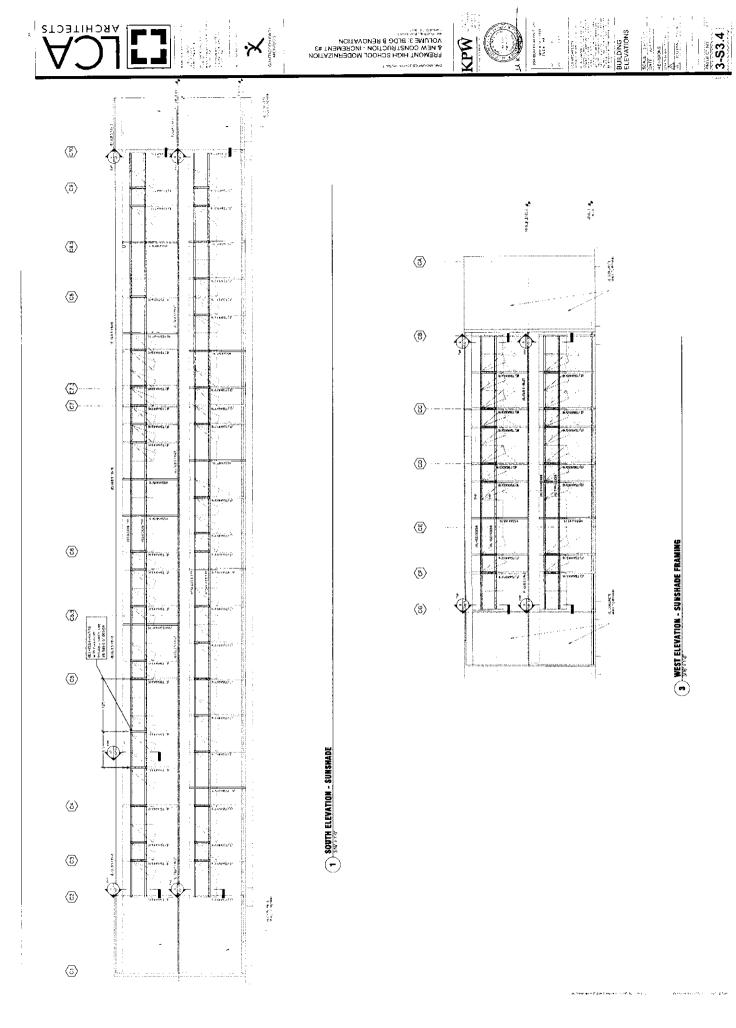
Sketches

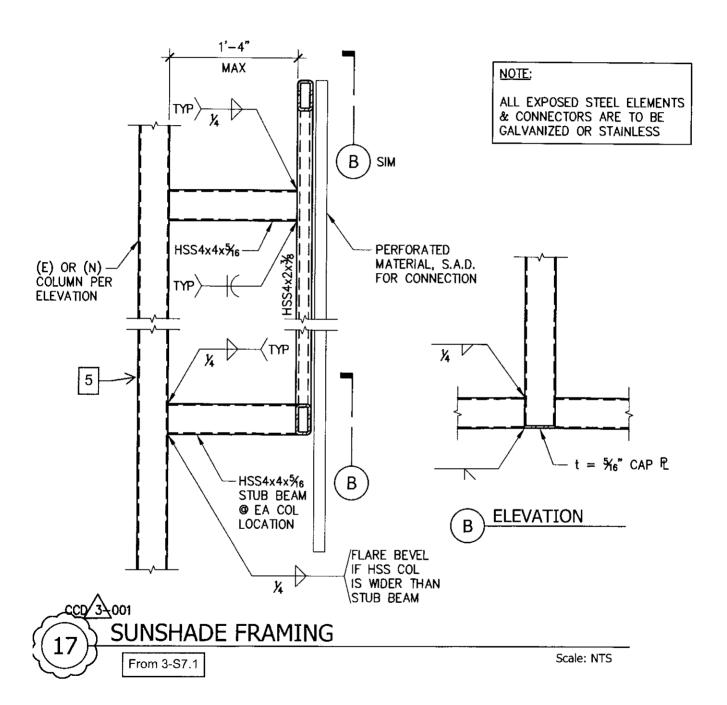




Fremont High School Building B: Classroom Building KPW Project No. 16C234

D.1 (E) HSS Column Check





KPW

STRUCTURAL ENGINEERS, INC

55 HARRISON STREET SUITE 550 OAKLAND, CA 94607 V. 510 208-3300 F. 510 208-3303 WWW.KPWSE.COM

PROJECT		
JOB NO.		
BY	DATE	
SHEET NO	OF	

Check (E) HSSYxYx3/16 Capitely - New tributer with = 10ft -Outrigious transfer deal with of sunstable as T+C couple ND = (12.09 plf) × (5A + 10A ×2) + (59:7) (5psp) = 553/65 $C = \int = \frac{100 \times 114^{11}}{3100^{11}} = 1920 \text{bs}$ W (From B.1) = = 28.2 psf ((neurobue) w = = 28.2psf x 10ff = +282plf W (point loss from surstable) = = 252n=15= 1910)bs

		D	V	V	

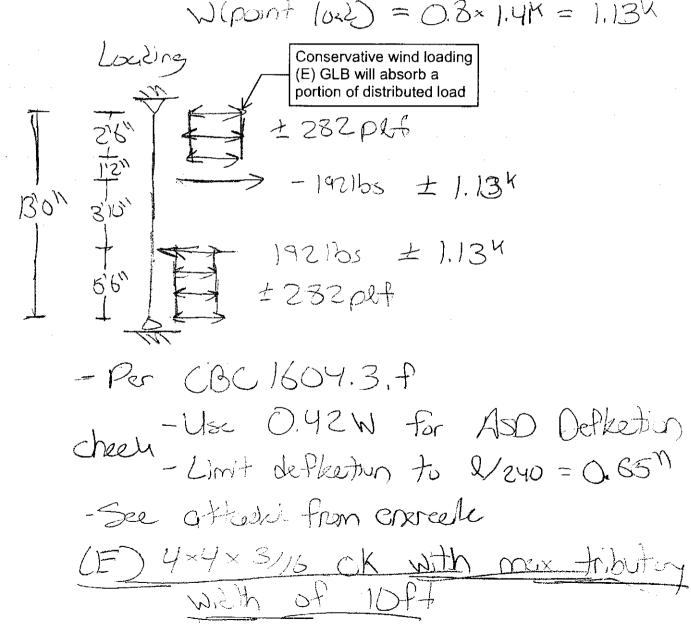
OAKLAND, CA 94607 v. 510 208-3300 F. 510 208-3303 STRUCTURAL ENGINEERS, INC.

WWW.KPWSE.COM

55 HARRISON STREET **SUITE 550**

PROJECT		
JOB NO.		
BY	DATE	
SHEET NO	OF	·

- Copy horizental localing from (M) Sardredz Wumn IT Seeten (1) ((9)) - Consider 20% perforations = Consecutive W(point low) = 0.8x 1.4K = 1.13K



Steel Column

File = F:\PROJEC~1\16C000-1\16C234~1\Design\CALCUL~1\Enercalc\16C234_Building B.ec6 .

Software copyright ENERCALC, INC. 1983-2019, Build:10.19.1.30 .

KPW STRUCTURAL ENGINEERING. INC.

Lic. #: KW-05007825

DESCRIPTION: (E) HSS 4x4x3/16 LRFD Capacity ASD Delfection Check

Code References

Calculations per AISC 360-10, IBC 2015, CBC 2016, ASCE 7-10

Load Combinations Used: ASCE 7-16

General Information

Steel Section Name : Analysis Method :

HSS4x4x3/16 Load Resistance Factor

, A500, Grade B, Fy = 46 ksi, Carbon 46.0 ksi

Fy: Steel Yield 46.0 ksi E: Elastic Bending Modulus 29,000.0 ksi Overall Column Height Top & Bottom Fixity

13.0 ft Top & Bottom Pinned

Brace condition for deflection (buckling) along columns :

X-X (width) axis:

Unbraced Length for buckling ABOUT Y-Y Axis = 13.0 ft, K = 1.0

Y-Y (depth) axis:

Unbraced Length for buckling ABOUT X-X Axis = 13.0 ft, K = 1.0

Service loads entered. Load Factors will be applied for calculations.

Applied Loads

Steel Stress Grade

Column self weight included: 122.460 lbs * Dead Load Factor

AXIAL LOADS ...

Axial Load at 7.417 ft, D = 0.5530 k

BENDING LOADS . . .

Dead and Wind Loads From Outriggers: Lat. Point Load at 5.50 ft creating Mx-x, D = 0.1920, W = 1.130 k

Dead and Wind Loads From Outriggers: Lat. Point Load at 9.333 ft creating Mx-x, D = -0.1920, W = 1.130 k

C+C Wind Loading: Lat. Uniform Load from 0.0->5.50 ft creating Mx-x, W = 0.2820 k/ft

C+C Wind Loading: Lat. Uniform Load from 10.50-->13.0 ft creating Mx-x, W = 0.2820 k/ft

DESIGN SUMMARY

DEGICIT COMMINION						
Bending & Shear Check Results						
PASS Max. Axial+Bending Stress Ratio	= 0.6822	: 1	Maximum Load	Reactions		
Load Combination	+1.20D+0.50Lr+L+W+1.60H		Top along	g X-X	0.0 k	
Location of max.above base	5.497	ft	Bottom a	long X-X	0.0 k	
At maximum location values are.	• • •		Top along	g Y-Y	2.255 k	
Pu	0.8106	k	Bottom a	•	2.261 k	
0.9 * Pn	54.038	k		·		
Mu-x	8.543	k-ft	Maximum Load	Deflections		
0.9 * Mn-x :			Along Y-Y	0.5801 in at	6.369ft	above base
U.5 WIN-X .	12.662	K-II	for load cor	mbination : +D+0.420'	W+H	
Mu-y	0.0	k-ft	101 1000 001		•••	
0.9 * Mn-y :	12.662	k-ft	Along X-X	0.0 in at	0.0ft	above base
			for load co	ombination :		
PASS Maximum Shear Stress Ratio =	0.09297	: 1				
Load Combination	+1.20D+0.50Lr+L+W+1.60H					
Location of max.above base At maximum location values are.	0.0	ft				
i a maximum rocution values are .						

2.329 k

25.054 k

Load Combination Results

Vu : Applied Vn * Phi : Allowable

	Maximum Axial +	Bending S					<u>Maximum</u>	Shear R	atios	
Load Combination	Stress Ratio	Status	Location	Cbx	Cby	KxLx/Rx	KyLy/Ry	Stress Ratio	Status	Location
+1.40D+1.60H	0.043	PASS	5.50 ft	1.19	1.00	100.65	100.65	800.0	PASS	5.58 ft
+1.20D+0.50Lr+1.60L+1.60H	0.037	PASS	5.50 ft	1.19	1.00	100.65	100.65	0.006	PASS	5.58 ft
+1.20D+1.60L+0.50S+1.60H	0.037	PASS	5.50 ft	1.19	1.00	100.65	100.65	0.006	PASS	5.58 ft
+1.20D+1.60Lr+L+1.60H	0.037	PASS	5.50 ft	1.19	1.00	100.65	100.65	0.006	PASS	5.58 ft
+1.20D+1.60Lr+0.50W+1.60H	0.360	PASS	5.50 ft	1.19	1.00	100.65	100.65	0.048	PASS	0.00 ft
+1.20D+1.60Lr-0.50W+1.60H	0.301	PASS	5.50 ft	1.19	1.00	100.65	100.65	0.048	PASS	13.00 ft
+1.20D+L+1.60S+1.60H	0.03 7	PASS	5.50 ft	1.19	1.00	100.65	100.65	0.006	PASS	5.58 ft
+1.20D+1.60S+0.50W+1.60H	0.360	PASS	5.50 ft	1.19	1.00	100.65	100.65	0.048	PASS	0.00 ft
+1.20D+1,60S-0.50W+1,60H	0.301	PASS	5.50 ft	1.19	1.00	100.65	100.65	0.048	PASS	13.00 ft
+1.20D+0.50Lr+L+W+1.60H	0.682	PASS	5.50 ft	1.19	1.00	100.65	100.65	0.093	PASS	0.00 ft
+1.20D+0.50Lr+L-W+1.60H	0.623	PASS	5.50 ft	1.19	1.00	100.65	100.65	0.093	PASS	13.00 ft
+1.20D+L+0.50S+W+1.60H	0.682	PASS	5.50 ft	1.19	1.00	100.65	100.65	0.093	PASS	0.00 ft
+1.20D+L+0.50S-W+1.60H	0.623	PASS	5.50 ft	1.19	1.00	100.65	100.65	0.093	PASS	13.00 ft

Steel Column

File = F1PROJEC-1\16C000-1\16C234-1\Design\CALCUL-1\Enercalc\16C234_Building B.ec6 .

Software copyright ENERCALC, INC. 1983-2019, Build-10.19.1.30 .

KPW STRUCTURAL ENGINEERING, INC.

Lic. #: KW-06007825

DESCRIPTION: (E) HSS 4x4x3/16 LRFD Capacity ASD Delfection Check

Load Combination Results

						•	•	**			
				ress Ratios	_				<u>Maximu</u>	<u>m Shear R</u>	<u>latios</u>
Load Combination	Stres	s Ratio S	tatus	Location	C	bx Cby	KxLx/Rx	KyLy/Ry	Stress Ratio	Status	Location
+0.90D+W+1.60H	C).673 P	ASS	5.50 ft	1.1	1.00	100.65	100.65	0.092	PASS	0.00 ft
+0.90D-W+1.60H			ASS	5.50 ft	1.1	1.00		100.65	0.092	PASS	13.00 ft
+1.20D+L+0.20S+E+1.9			ASS	5.50 ft	1.1	1.00		100.65	0.006		5.58 ft
+0.90D+E+0.90H	C).028 P	ASS	5.50 ft	1.1	9 1.00	100.65	100.65		PASS	5.58 ft
Maximum Reactions								Note	: Only non-ze	ero reactio	ons are listed.
		Axial Rea	ction	X-X Axis Rea	action	k Y-Y Axis	Reaction	-			- End Moments
Load Combination		@ Bas			@ Top	@ Base	@ Top	@ Base		(-it iviy: @Ba	
+D+H			675		- · · · · · · · · · · · · · · · · · · ·			@ Dasc			ase @ Top
+D+L+H			675			0.057 0.057	-0.057				
+D+Lr+H			675			0.057	-0.057 -0.057				
+D+S+H			675			0.057	-0.057				
+D+0.750Lr+0.750L+H			675			0.057	-0.057				
+D+0.750L+0.750S+H			675			0,057	-0.057				
+D+0.60W+H			675			1.413	1.296				
+D+0.750Lr+0.450W+H			675			1.074	0.958				
+D+0.750S+0.450W+H		0.	675			1.074	0.958				
+0.60D+0.60W+0.60H		0.	405			1.391	1.319				
+D+0.70E+0.60H		0.	6 75			0.057	-0.057				
+D+0.750L+0.750S+0.52	50E+H		675			0.057	-0.057				
+0.60D+0.70E+H			405			0.034	-0.034				
D Only		0.	675			0.057	-0.057				
Lr Only											
L Only											
S Only											
W Only						2.261	2.255				
E Only H Only											
EL OHIA											
•											
Extreme Reactions		4 / 15									
Extreme Reactions	Colorado Malos	Axial Read		X-X Axis Rea			Reaction				End Moments
Extreme Reactions	Extreme Value	@ Bas	е		ection @ Top	@ Base	@ Тор	Mx - End @ Base	Moments k	-ft My- @Ba	
Extreme Reactions	Maximum	@ Bas									
Extreme Reactions Item Axial @ Base	Maximum Minimum	@ Bas 0,6	e 675			@ Base 0.057	@ Top -0.057				
Extreme Reactions	Maximum Minimum Maximum	@ Bas 0.6 0.6	e 675 675			@ Base 0.057 0.057	@ Top -0.057 -0.057				
Extreme Reactions Item Axial @ Base Reaction, X-X Axis Base	Maximum Minimum Maximum Minimum	@ Bas 0.6 0.6	e 675			@ Base 0.057 0.057 0.057	@ Top -0.057 -0.057 -0.057				
Extreme Reactions Item Axial @ Base	Maximum Minimum Maximum Minimum Maximum	@ Bas 0.6 0.6	e 675 675			@ Base 0.057 0.057	@ Top -0.057 -0.057				
Item Axial @ Base Reaction, X-X Axis Base Reaction, Y-Y Axis Base	Maximum Minimum Maximum Minimum Maximum Minimum	@ Bas 0.6 0.6	e 375 375 375			@ Base 0.057 0.057 0.057 2.261	@ Top -0.057 -0.057 -0.057 2.255				
Extreme Reactions Item Axial @ Base Reaction, X-X Axis Base	Maximum Minimum Maximum Minimum Maximum Minimum Maximum	@ Bas 0.6 0.6 0.6	e 675 675 675 675			@ Base 0.057 0.057 0.057 2.261	@ Top -0.057 -0.057 -0.057 2.255 -0.057				
Item Axial @ Base Reaction, X-X Axis Base Reaction, Y-Y Axis Base Reaction, X-X Axis Top	Maximum Minimum Maximum Minimum Maximum Minimum Maximum Minimum	@ Bas 0,6 0,6 0,6 0,6	e 675 675 675 675 875			@ Base 0.057 0.057 0.057 2.261 0.057 0.057	@ Top -0.057 -0.057 -0.057 2.255 -0.057 -0.057				
Item Axial @ Base Reaction, X-X Axis Base Reaction, Y-Y Axis Base	Maximum Minimum Maximum Minimum Maximum Minimum Minimum Maximum Maximum Minimum Maximum	@ Bas 0.6 0.6 0.6 0.6 0.6	e 675 675 675 675 675 675			@ Base 0.057 0.057 0.057 2.261 0.057 0.057 1.413	@ Top -0.057 -0.057 -0.057 -2.255 -0.057 -0.057 1.296				
Extreme Reactions Item Axial @ Base Reaction, X-X Axis Base Reaction, Y-Y Axis Base Reaction, X-X Axis Top Reaction, Y-Y Axis Top	Maximum Minimum Maximum Minimum Maximum Minimum Minimum Maximum Minimum Minimum Maximum Minimum	@ Bass 0.6 0.6 0.6 0.6 0.6 0.6	e 675 675 675 675 675 675			@ Base 0.057 0.057 0.057 2.261 0.057 0.057 1.413 0.057	@ Top -0.057 -0.057 -0.057 2.255 -0.057 -0.057 1.296 -0.057				
Item Axial @ Base Reaction, X-X Axis Base Reaction, Y-Y Axis Base Reaction, X-X Axis Top	Maximum Minimum Maximum Minimum Maximum Minimum Minimum Maximum Maximum Minimum Maximum	@ Bass 0.6 0.6 0.6 0.6 0.6 0.6 0.6	e 675 675 675 675 675 675 675 675 675 675			@ Base 0.057 0.057 0.057 2.261 0.057 0.057 0.057 0.057 1.413 0.057 0.057	@ Top -0.057 -0.057 -0.057 2.255 -0.057 -0.057 1.296 -0.057 -0.057				
Extreme Reactions Item Axial @ Base Reaction, X-X Axis Base Reaction, Y-Y Axis Base Reaction, X-X Axis Top Reaction, Y-Y Axis Top	Maximum Minimum Maximum Minimum Maximum Minimum Minimum Maximum Minimum Maximum Maximum Maximum Minimum	@ Bass 0.6 0.6 0.6 0.6 0.6 0.6 0.6	e 675 675 675 675 675 675			@ Base 0.057 0.057 0.057 2.261 0.057 0.057 1.413 0.057	@ Top -0.057 -0.057 -0.057 2.255 -0.057 -0.057 1.296 -0.057				
Item Axial @ Base Reaction, X-X Axis Base Reaction, Y-Y Axis Base Reaction, X-X Axis Top Reaction, Y-Y Axis Top Moment, X-X Axis Base	Maximum Minimum Maximum Minimum Maximum Minimum Maximum Maximum Minimum Maximum Maximum Minimum Minimum Maximum	@ Bass 0.6 0.6 0.6 0.6 0.6 0.6 0.6 0.6	e 675 675 675 675 675 675 675 675 675 675			@ Base 0.057 0.057 0.057 0.057 0.057 0.057 0.057 0.057 0.057 0.057 0.057 0.057	@ Top -0.057 -0.057 -0.057 2.255 -0.057 -0.057 1.296 -0.057 -0.057 -0.057				
Item Axial @ Base Reaction, X-X Axis Base Reaction, Y-Y Axis Base Reaction, X-X Axis Top Reaction, Y-Y Axis Top Moment, X-X Axis Base	Maximum Minimum Maximum Minimum Minimum Minimum Maximum Minimum Maximum Maximum Minimum Maximum Maximum Maximum Maximum Maximum Maximum	@ Bass 0.6 0.6 0.6 0.6 0.6 0.6 0.6 0.6	e 675 675 675 675 675 675 675 675 675			@ Base 0.057 0.057 0.057 0.057 0.057 0.057 0.057 0.057 0.057 0.057 0.057 0.057 0.057	@ Top -0.057 -0.057 -0.057 2.255 -0.057 -0.057 1.296 -0.057 -0.057 -0.057				
Item Axial @ Base Reaction, X-X Axis Base Reaction, Y-Y Axis Base Reaction, Y-Y Axis Top Reaction, Y-Y Axis Base Moment, X-X Axis Base Moment, Y-Y Axis Base	Maximum Minimum Maximum Minimum Maximum Minimum Maximum Minimum Minimum Maximum Minimum Minimum Maximum Minimum Minimum Minimum Minimum Minimum Minimum	@ Bass 0.6 0.6 0.6 0.6 0.6 0.6 0.6 0.6 0.6	e 675 675 675 675 675 675 675 675 675 675			@ Base 0.057 0.057 0.057 0.057 0.057 0.057 0.057 0.057 0.057 0.057 0.057 0.057 0.057 0.057 0.057	@ Top -0.057 -0.057 -0.057 2.255 -0.057 -0.057 1.296 -0.057 -0.057 -0.057 -0.057				
Item Axial @ Base Reaction, X-X Axis Base Reaction, Y-Y Axis Base Reaction, X-X Axis Top Reaction, Y-Y Axis Top Moment, X-X Axis Base Moment, Y-Y Axis Base	Maximum Minimum Maximum Minimum Maximum Minimum Maximum Minimum Maximum Minimum Minimum Maximum Minimum Maximum Minimum Maximum Minimum Maximum Minimum Maximum Minimum Maximum Maximum Maximum Maximum Maximum Maximum	@ Bass 0,6 0.6 0.6 0.6 0.6 0.6 0.6 0.6 0.6 0.6 0.	e 875 875 875 875 875 875 875 875 875 875			@ Base 0.057 0.057 0.057 0.057 0.057 0.057 0.057 0.057 0.057 0.057 0.057 0.057 0.057 0.057 0.057 0.057 0.057 0.057	@ Top -0.057 -0.057 -0.057 2.255 -0.057 -0.057 1.296 -0.057 -0.057 -0.057 -0.057 -0.057 -0.057 -0.057				
Item Axial @ Base Reaction, X-X Axis Base Reaction, Y-Y Axis Base Reaction, Y-Y Axis Top Reaction, Y-Y Axis Base Moment, X-X Axis Base Moment, Y-Y Axis Base	Maximum Minimum Maximum Minimum Maximum Minimum Maximum Minimum Maximum Minimum Minimum Maximum Minimum Maximum Minimum Maximum Minimum Maximum Minimum Maximum Minimum Maximum Minimum	@ Bass 0,6 0.6 0.6 0.6 0.6 0.6 0.6 0.6 0.6 0.6 0.	e 875 875 875 875 875 875 875 875 875 875			@ Base 0.057 0.057 0.057 0.057 0.057 0.057 1.413 0.057 0.057 0.057 0.057 0.057 0.057 0.057 0.057 0.057 0.057 0.057 0.057	@ Top -0.057 -0.057 -0.057 2.255 -0.057 -0.057 1.296 -0.057 -0.057 -0.057 -0.057 -0.057 -0.057				
Item Axial @ Base Reaction, X-X Axis Base Reaction, Y-Y Axis Base Reaction, Y-Y Axis Top Reaction, Y-Y Axis Base Moment, X-X Axis Base Moment, Y-Y Axis Base	Maximum Minimum Maximum Minimum Maximum Minimum Maximum Minimum Minimum Minimum Minimum Maximum Minimum Minimum Maximum Minimum Minimum Maximum Minimum Maximum Minimum Maximum Minimum Maximum Minimum Minimum Minimum Minimum	@ Bass 0,6 0.6 0.6 0.6 0.6 0.6 0.6 0.6 0.6 0.6 0.	e 675 675 675 675 675 675 675 675 675 675			@ Base 0.057 0.057 0.057 0.057 0.057 0.057 0.057 0.057 0.057 0.057 0.057 0.057 0.057 0.057 0.057 0.057 0.057 0.057	@ Top -0.057 -0.057 -0.057 2.255 -0.057 -0.057 1.296 -0.057 -0.057 -0.057 -0.057 -0.057 -0.057 -0.057				
Item Axial @ Base Reaction, X-X Axis Base Reaction, Y-Y Axis Base Reaction, Y-Y Axis Top Reaction, Y-Y Axis Top Moment, X-X Axis Base Moment, Y-Y Axis Base Moment, Y-Y Axis Top	Maximum Minimum Maximum Minimum Maximum Minimum Maximum Minimum Minimum Minimum Minimum Maximum Minimum Minimum Maximum Minimum Minimum Maximum Minimum Maximum Minimum Maximum Minimum Maximum Minimum Minimum Minimum Minimum	@ Bass 0,6 0.6 0.6 0.6 0.6 0.6 0.6 0.6 0.6 0.6 0.	9 675 675 675 675 675 675 675 675 675 675		<u>@</u> Тор	@ Base 0.057	-0.057 -0.057 -0.057 -0.057 -0.057 -0.057 -0.057 -0.057 -0.057 -0.057 -0.057 -0.057 -0.057 -0.057	@ Base			
Item Axial @ Base Reaction, X-X Axis Base Reaction, Y-Y Axis Base Reaction, X-X Axis Top Reaction, Y-Y Axis Top Moment, X-X Axis Base Moment, Y-Y Axis Base Moment, Y-Y Axis Top Moment, Y-Y Axis Top Moment, Y-Y Axis Top	Maximum Minimum Maximum Minimum Maximum Minimum Maximum Minimum Minimum Minimum Minimum Maximum Minimum Minimum Maximum Minimum Minimum Maximum Minimum Maximum Minimum Maximum Minimum Maximum Minimum Minimum Minimum Minimum	@ Bass 0.6 0.6 0.6 0.6 0.6 0.6 0.6 0.6 0.6 0.6	e 675 675 675 675 675 675 675 675 675 675	@ Base (е	@ Base 0.057 0.057 0.057 0.057 0.057 0.057 0.057 0.057 0.057 0.057 0.057 0.057 0.057 0.057 0.057 0.057	@ Top -0.057 -0.057 -0.057 -0.057 -0.057 -0.057 -0.057 -0.057 -0.057 -0.057 -0.057 -0.057 -0.057 -0.057 -0.057	@ Base	@ Top		
Item Axial @ Base Reaction, X-X Axis Base Reaction, Y-Y Axis Base Reaction, X-X Axis Top Reaction, Y-Y Axis Top Moment, X-X Axis Base Moment, Y-Y Axis Base Moment, Y-Y Axis Top	Maximum Minimum Maximum Minimum Maximum Minimum Maximum Minimum Minimum Minimum Minimum Maximum Minimum Minimum Maximum Minimum Minimum Maximum Minimum Maximum Minimum Maximum Minimum Maximum Minimum Minimum Minimum Minimum	@ Bass 0.6 0.6 0.6 0.6 0.6 0.6 0.6 0.6 0.6 0.6	e 675 675 675 675 675 675 675 675 675 675	Distance 0.000	@ Top e ft	@ Base 0.057	@ Top -0.057 -0.057 -0.057 2.255 -0.057 -0.057 -0.057 -0.057 -0.057 -0.057 -0.057 -0.057 -0.057 -0.057 -0.057 -0.057	@ Base Distance 4.973	@ Top 		
Item Axial @ Base Reaction, X-X Axis Base Reaction, Y-Y Axis Base Reaction, X-X Axis Top Reaction, Y-Y Axis Top Moment, X-X Axis Base Moment, Y-Y Axis Base Moment, Y-Y Axis Top Load Combination +D+H	Maximum Minimum Maximum Minimum Maximum Minimum Maximum Minimum Minimum Minimum Minimum Maximum Minimum Minimum Maximum Minimum Minimum Maximum Minimum Maximum Minimum Maximum Minimum Maximum Minimum Minimum Minimum Minimum	@ Bass 0,6 0,6 0,6 0,6 0,6 0,6 0,6 0,6 0,6 0,6	e 675 675 675 675 675 675 675 675 675 675	@ Base (e ft	@ Base 0.057	@ Top -0.057 -0.057 -0.057 -0.057 -0.057 -0.057 -0.057 -0.057 -0.057 -0.057 -0.057 -0.057 -0.057 -0.057 -0.057 -0.057 -0.057	@ Base Distance 4.973 4.973	@ Top		
Item Axial @ Base Reaction, X-X Axis Base Reaction, Y-Y Axis Base Reaction, X-X Axis Top Reaction, Y-Y Axis Top Moment, X-X Axis Top Moment, Y-Y Axis Base Moment, Y-Y Axis Base Moment, Y-Y Axis Top Moment, Y-Y Axis Top Moment, Y-Y Axis Top Load Combination +D+H +D+L+H	Maximum Minimum Maximum Minimum Maximum Minimum Maximum Minimum Minimum Minimum Minimum Maximum Minimum Minimum Maximum Minimum Minimum Maximum Minimum Maximum Minimum Maximum Minimum Maximum Minimum Minimum Minimum Minimum	@ Bass 0,6 0,6 0,6 0,6 0,6 0,6 0,6 0,6 0,6 0,6	e 675 675 675 675 675 675 675 675 675 675	© Base (0) Distance 0,000 (0,0) (0,000 (0,0) (0,000 (0,0) (0,000 (0,0) (0,000 (0,0) (0	e ft ft	@ Base 0.057	@ Top -0.057 -0.057 -0.057 -0.057 -0.057 -0.057 -0.057 -0.057 -0.057 -0.057 -0.057 -0.057 -0.057 -0.057 -0.057 -0.057	© Base Distance 4.973 4.973 4.973	@ Top 		
Item Axial @ Base Reaction, X-X Axis Base Reaction, Y-Y Axis Base Reaction, Y-Y Axis Top Reaction, Y-Y Axis Top Moment, X-X Axis Top Moment, Y-Y Axis Base Moment, Y-Y Axis Top Moment, Y-Y Axis Top Moment, Y-Y Axis Top Load Combination +D+H +D+L+H +D+L+H	Maximum Minimum Maximum Minimum Maximum Minimum Maximum Minimum Minimum Minimum Minimum Maximum Minimum Minimum Maximum Minimum Minimum Maximum Minimum Maximum Minimum Maximum Minimum Maximum Minimum Minimum Minimum Minimum	@ Bass 0,6 0,6 0,6 0,6 0,6 0,6 0,6 0,6 0,6 0,6	e 675 675 675 675 675 675 675 675 675 675	Distance 0.000 0.000 0.000	e ft ft	@ Base 0.057	@ Top -0.057 -0.057 -0.057 2.255 -0.057 -0.057 -0.057 -0.057 -0.057 -0.057 -0.057 -0.057 -0.057 -0.057 -0.057 -0.057 -0.057	© Base Distance 4.973 4.973 4.973	@ Top		
Item Axial @ Base Reaction, X-X Axis Base Reaction, Y-Y Axis Base Reaction, Y-Y Axis Top Reaction, Y-Y Axis Top Moment, X-X Axis Top Moment, Y-Y Axis Base Moment, Y-Y Axis Base Moment, Y-Y Axis Top Moment, Y-Y Axis Top Load Combination +D+H +D+L+H +D+L+H +D+S+H	Maximum Minimum Maximum Minimum Maximum Minimum Maximum Minimum Minimum Minimum Minimum Maximum Minimum Minimum Maximum Minimum Minimum Maximum Minimum Maximum Minimum Maximum Minimum Maximum Minimum Minimum Minimum Minimum	@ Bass 0.6 0.6 0.6 0.6 0.6 0.6 0.6 0.6 0.6 0.6	9 675 675 675 675 675 675 675 675 675 675	Distance 0.000 0.000 0.000 0.000	e ft ft ft	@ Base 0.057	@ Top -0.057 -0.057 -0.057 2.255 -0.057 -0.057 -0.057 -0.057 -0.057 -0.057 -0.057 -0.057 -0.057 -0.057 -0.057 -0.057	© Base Distance 4.973 4.973 4.973 4.973	@ Top		

Steel Column

File = F:\PROJEC~1\16C000-1\16C234-1\Design\CALCUL~1\Enercalc\16C234_Building B.ec6 .
Software copyright ENERCALC, INC. 1983-2019, Build:10.19.1.30 .
KPW STRUCTURAL ENGINEERING, INC.

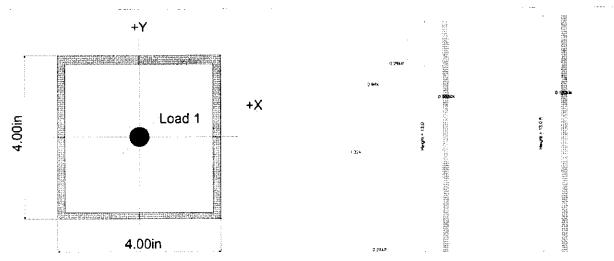
Lic. #: KW-06007825 DESCRIPTION: (E) HSS 4x4x3/16 LRFD Capacity ASD Delfection Check

Maximum Deflections for Load Load Combination	Max. X-X Defle	ction	Distance		Max. Y-Y Def	lection	Distanc	e		
+D+0.420W+H	0.0000	in	0.000	ft	0.580	in	6.369	ft		
+D+0.750Lr+0.420W+H	0.0000	in	0.000	ft	0.580	in	6.369	ft		
+D+0.750S+0.420W+H	0.0000	in	0.000	ft	0.580	in	6.369	ft		
+0.60D+0.420W+0.60H	0.0000	in	0.000	ft	0.573	in	6.369	ft		
+D+0.70E+0.60H	0.0000	in	0.000	ft	0.021	in	4.973	ft		
+D+0.750L+0.750S+0.5250E+H	0.0000	in	0.000	ft	0.021	in	4.973	ft		
+0.60D+0.70E+H	0.0000	in	0.000	ft	0.013	in	4.973	fl		
D Only	0.0000	in	0.000	ft	0.021	in	4.973	ft		
Lr Only	0.0000	in	0.000	ft	0.000	in	0.000	ft		
L Only	0.0000	in	0.000	ft	0.000	in	0.000	ft		
S Only	0.0000	in	0,000	ft	0.000	in	0.000	ft		
+0.420W	0.0000	in	0.000	ft	0.562	in	6.456	ft		
E Only	0.0000	in	0.000	ft.	0.000	in	0.000	ft		
H Only	0.0000	in	0.000	ft	0.000	in	0.000	ft		
Iteel Section Properties:	HSS4x4x3/16									
	1.000 in 1				6.21 in/M		.1		=	10.000

Steel Section Properties:	HSS4x4	x3/16						
Depth	, - =	4.000 in	l xx	=	6.21 in^4	J	=	10.000 in^4
Design Thick	=	0.174 in	Sxx	=	3.10 in^3			
Width	=	4,000 in	R xx	=	1,550 in			
Wall Thick	=	0.187 in	Zx	=	3.670 in^3			
Area	=	2.580 in^2	lуy	=	6.210 in^4	С	=	5.070 in^3
Weight	=	9.420 plf	S yy	=	3.100 in^3			
-		,	Ryy	Ξ	1.550 in			

0.000 in Ycg

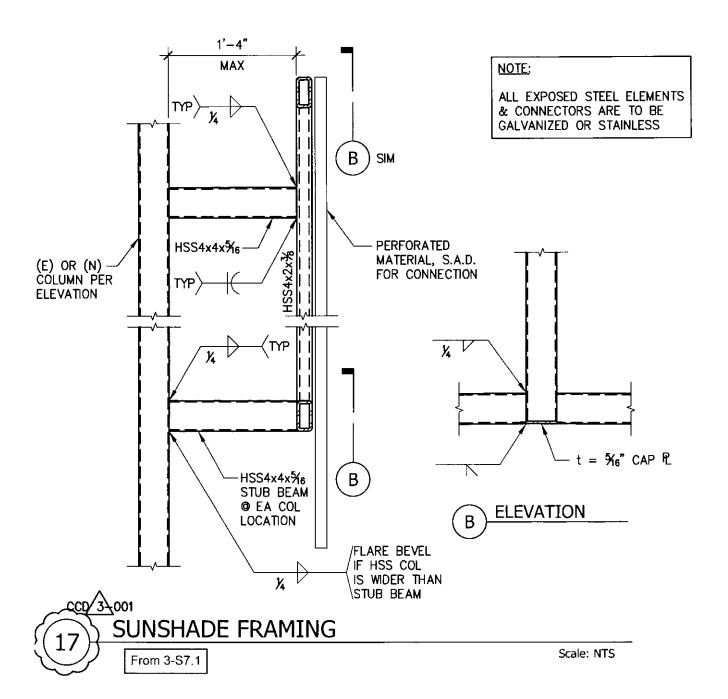
Sketches





Fremont High School Building B: Classroom Building KPW Project No. 16C234

E.1 Connection Design



KPW
STRUCTURAL ENGINEERS, INC

55 HARRISON STREET SUITE 550 OAKLAND, CA 94607 V. 510 208-3300 F. 510 208-3303 WWW KPWSE.COM

PROJECT		
JOB NO.		
BY	DATE	
SHEET NO	OF.	

1) Suisheide Bearn Weld

Correction Detail:

'4" Fillet + Growe on each size

Just check fillets $\phi R_n = 1.39201$ $\phi R_n = 1.39201$ $\phi R_n = 1.392 \times 4 \times 2 = 11 \text{ Kips} \times 2 = 22 \text{ Mps}$

Ru = 0.724 + 1,44. Ft (From Eroscoic) - On by ingreating

KPW

55 Harrison Street Suite 550 Oakland, CA 94607 v. 510 208-3300 f. 510 208-3303

Or by inspection

PROJECT		
JOB NO.	MANAGE TO THE STATE OF THE STAT	
BY	DATE	
SHEET NO.	OF	

v. 510 208-3300 F. 510 208-3303 STRUCTURAL ENGINEERS, INC WWW.KPWSE.COM

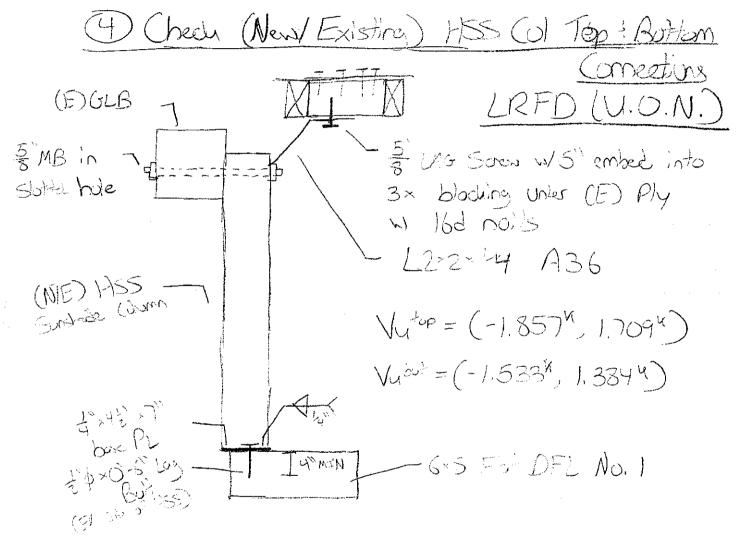
> Sun Shute Jumb Wolds 3 Allet wills + I growe 120= 1.392 Dl D= 4 l= 4" PRO = 22.3 Kips × 2 = 44.6 Wps Ru = 1.944 + 4.56 Wift -Ou by inspection Outrieges Connection - Outerside already on from (2) 2 filet wells on Irrer side 120 = 1.302 Dl 0=4 l=2 $\phi R_0 = 11.14 \times 2 = 22.3 \text{ K}$ Ry = Vu + Ry (tonsion) = 5651hs(V) + 1,3h (>)

KPW

STRUCTURAL ENGINEERS, INC

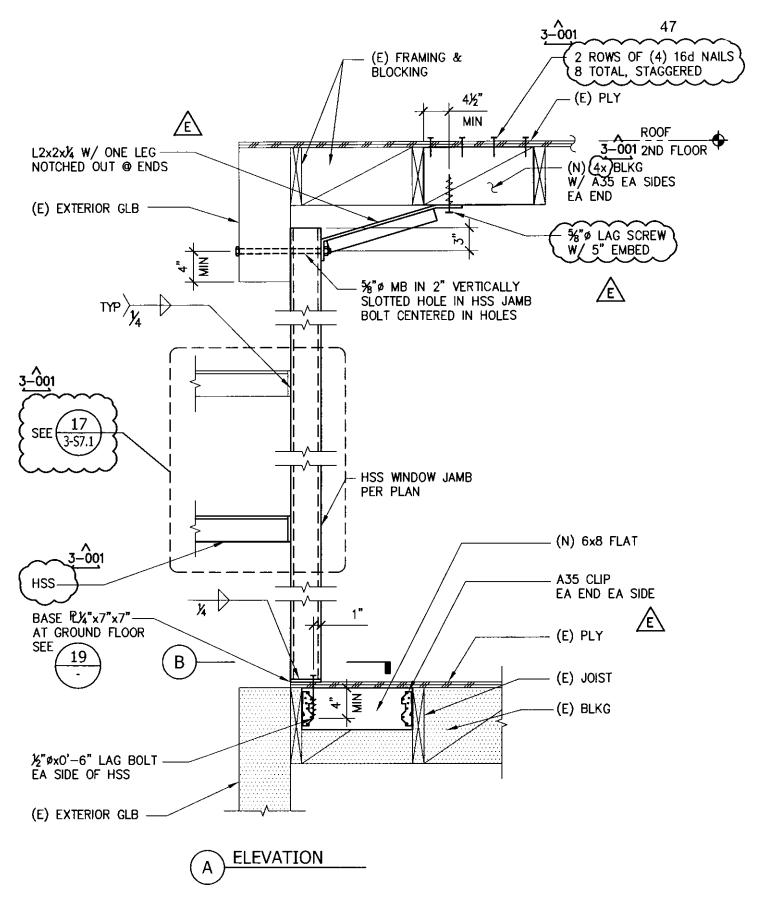
55 HARRISON STREET SUITE 550 OAKLAND, CA 94607 V. 510 208-3300 F. 510 208-3303 WWW.KPWSE.COM

PROJECT		
JOB NO.		
ВҮ	DATE	
SHEET NO.	OF	



Bottom:

Well between 1755 and Base Plate:
- Oh by inspection

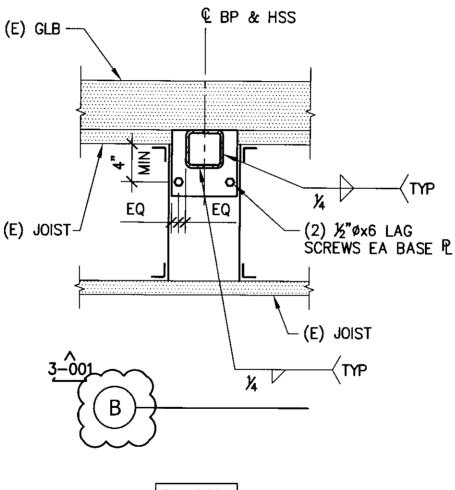


SUN SHADE ATTACHMENT DETAIL

From 3-S8.4

18

Scale: NTS



From 3-S8.4

K	P	V	V
STRUC	TURAL EN	IGINEERS	. INC

55 HARRISON STREET SUITE 550 OAKLAND, CA 94607 V. 510 208-3300 F. 510 208-3303 WWW.KPWSE.COM

PROJECT		
JOB NO.		
BY	DATE	
SHEET NO.	OF	

At base of column
ゼウ× 0'-6" LAG BuHs (2): At base of column
- Using NOS Yield Limit Equations (Table 1231)
42 but = 7831bs - See affective
-Use 2 bolts
$\phi Z' = 157316s$
Zy = 1535165
92' > Zy OCR = 0.97,
-(2) = 0 -6" LAG BOH du
(E) Correction at column base ou
6×8 0FL Chedy compression
Flu = Foi = Cn = Cn = Cn = Cn = KF = A
FC4 = 625psi Cm=1.0 = G = Ci = Cb
\$=0.90 KF = 1.67
Fc1 = 940psi
Bests Area = 7" + 3" = 21:02

KPW

STRUCTURAL ENGINEERS, INC

55 HARRISON STREET SUITE 550 OAKLAND, CA 94607 V. 510 208-3300 F. 510 208-3303 WWW.KPWSE.COM JOB NO.

BY DATE
SHEET NO. OF

ΦPn = 19.74K R= 18.5K [OCR = 0.94] G×8 OFL No.1 Ou

JUP:

5/8/4MB A307

Vu = 18574

fy = 36 ls; (A 300 bolf)

Ab= m(58)2/4 = 0.312

Fy = Fy Ab = 10.84

\$Fy = 0.9×10.8 = 9.724

\$Fy = Vy [DCR = 0.19]

5/8" P MB A307 Ou

LZ-2×14 A36:

OMn = Ox Z > Fy

 $= 0.9 \times 0.44 \cdot n3 \times 36 \text{Usi} = 14.3 \text{ Kin}$

Mu = 1.857 × Distance between MB and Long Screw

KPV	V
-----	---

STRUCTURAL ENGINEERS, INC

55 Harrison Street Suite 550 Oakland, CA 94607 v. 510 208-3300 f. 510 208-3303 www.kpwse.com

PROJECT		
JOB NO.		<u>. </u>
BY	DATE	
SHEET NO	OF.	~

		X
The second second	-	

 $2 \times m_{\text{ex}} = 14.3 \text{ min} / 1.857^{\text{K}} = 7.7^{\text{M}}$ $6 \times M_{\text{ex}}$ $6 \times M_{\text{ex}}$ $6 \times M_{\text{ex}}$ $6 \times M_{\text{ex}}$

DCR = 0.78 L2224 04

5/8 \$ LAG Soru > 5" embel - A307

12

Vu= 1.857₩

Comparents buse on a Sheer on withdrawl

d = 00 - Are Sheer

a = 909 - Pure withdrawl

\$2 (Via NOS YIC) Equetars 123.1A - See at took ()

KPW

STRUCTURAL ENGINEERS, INC.

55 HARRISON STREET SUITE 550 OAKLAND, CA 94607 V. 510 208-3300 F. 510 208-3303 WWW.KPWSE.COM JOB NO.

BY DATE

SHEET NO. OF

$$W' = W \times (m^2 \times (4 \times Ce_5 \times Gro \times K_F \times \phi)$$
 $Cm = 1.0 = G = Ce_5 = Gro$
 $K_F = 3.32$
 $\phi = 0.65$
 $W(NOS Tuble 12.2A) = 4471bs/in. embre

 $W' = 9661bs/in embre$
 $Erribed = 6$
 $\phi W' = 48231bs$

- Check Introction: Healthoun Formula

 $Za = Z'W'$
 $Z'Shia + Wcosia$
 $least when $a = 0$

- Recent on formula

 $A = 0$
 $A = 0$$$

K	PV	V
---	----	---

STRUCTURAL ENGINEERS, INC.

55 HARRISON STREET SUITE 550 OAKLAND, CA 94607 V. 510 208-3300 F. 510 208-3303 WWW.KPWSE.COM

PROJECT		
JOB NO.		
BY	DATE	
SHEET NO.	OF	

2u' = 1.857)bs 421=2221165 (Conservative assumption) 021 > Zu' 100R = 3 \$ LAG Sow × 5" embel 04 Cheel 16d noils our (E) Ply -ASO - Using NOS Table 12N Z = 105/bs 2 = 2 × Co × Cm × (+ × Cg × Co × Ceg × Cd) × (+n Co=1.6 Cn=(+=(g=Co=Ceg=C+n=1.0) Cdi = 1.1 Z = 1851hs Zy = 11341bs (From energic ASD Data) - Use: (8) 162 nails Z'= 1480 lbs>Zy / OCR= 0.7 -Use (2) rows of (4) 162 noils, stopped

NDS Yield Limit Check For Bottom Connection - 0.5"Ø x 0'-6" Lag Bolt



STRUCTURAL ENGINEERS INC				SHEET	10.	OF	B) 1-1/2015
	NDS 2018 C	onnection	Yield Limit (Check			
		Inpu	ts				
D - fastener diameter (in.)						0.5 in	
I_m - Dowel bearing length in main member						4 in	
ls - Dowel bearing length in side member						0.25 in	
F _{em} - Dowel bearing strength of main mem						5600 p si	
F _{es} - Dowel bearing strength of side memb						75000 psi	
F _{yb} - Bending yield strength of fastener (ps	i)					45000 psi	
0 - Angle between direction of load and di						0	
	Co	efficents a	nd Ratios				
				. \	R. + 2R. 2(1 + R, +	R_t^2) + $R_t^2 R_e^3$ - $R_e (1 + R_t)$ 1 + R_e)	•
R _e	0.07			1	ı	1 + R _e)	•
					ſ	25 /1 + 28 ×0 ²	
	6.00			k.2 . ** *	1 4 (2 1 + R _{ig}) +	2F _{yb} (1 + 2F _e)D ² 3F _{em} ℓ _m	
	0.49				1	Jen III	
l e e e e e e e e e e e e e e e e e e e	0.50			K~ ≃ ·	-1 + 2(1 + R _e)	3F _{em} (2 + R _e)D ²	
k ₃	7.56			3	V R _e	$3F_{\rm term}\ell_{\rm s}^{-2}$	
				R _c	= F/F_		
				R,	$= F_{em}/F_{em}$ $= \ell_m/\ell_s$		
		Single Si	hoar		_		
l _m	2800 lbs	_					
	2344 lbs	i,,	$Z = \frac{D \ell_m F_{am}}{R_d}$		(12.3-1)		
	1276 lbs	4	$Z = \frac{D C_3 F_{ex}}{R_a}$		(12.3-2)		
	1518 lbs				(,		
··· III _s	797 lbs	H	$Z = \frac{k_x D \ell_x F_t}{R_t}$	**	(12.3-3)		
ıv	977 lbs		•				
		111 _m	$Z = \frac{k_2 D \ell_m F_1}{(1 + 2R_n)}$	R,	(12.3-4)		
Z _{min} =	797 lbs	1114	$Z = \frac{k_3 D \ell_3 F_8}{(2 + R_8) R_8}$	<u>n</u>	(12.3-5)		i
					(14.5.5)		
)V	$Z \approx \frac{D^2}{R_s} \sqrt{\frac{2 F_{sin}}{3 (1 + $	F ₇₀	(12.3-6)		
				(4)			
	Арр	oly NDS Co	efficents				
C _m Wet Service Factor(Table 11.3.3)			1				
C _t - Temperature Factor (Table 2.3.3)			1				
			1				
C _g - Group Action Factor (See attached)			91				
C _o Geomertry Factor (Table 12.5.1A)		C).5				
C _{eg} End Grain Factor (12.5.2)			1				
C _{di} Diaphragm Factor (12.5.3)			1				
C _{tn} Toe-Nail Factor (12.5.4)			1				
K _f Format Conversion Factor			32				į
φ - Resistance Factor		0.0					
λ - Time Effect Factor (Table N3)		_	1				
Z' No. Bolts		78	83 lbs 2				
	Connection Strength	15/	57 lbs	7			
	DESIGN OK	23(., IN3				

C_g Calculation $C_{g} = \left[\frac{m(1 - m^{2n})}{n \left[(1 + R_{EA} m^{n})(1 + m) - 1 + m^{2n} \right]} \right] \left[\frac{1 + R_{EA}}{1 - m} \right]$ (11.3-1) Inputs 2 n - Number of fasteners in a row 0.56 R_{EA} - Stiffness Ratio Comparison E_m - Modulus of elasticity, main member (psi) 2200000 psi E_s - Modulus of elasticity, side member (psi) 29000000 psi 41.25 in² A_m - Gross cross sectional area of main member (in²) 1.75 in² A_s - Sum of cross sectional area of side members (in²) 6.5 in s - Center to center spacing between adjacent fasteners in row (in) 95459.42 lbs/in γ - tabulated load/slip modulus for a connection (lbs/in) Ratios Coefficents $m = u - \sqrt{u^2 - 1}$ 1.009532 $u = 1 + \gamma \frac{s}{2} \left[\frac{1}{E_m A_m} + \frac{1}{E_s A_s} \right]$ 0.871132 m C_g 0.91

NDS Yield Limit Check For Top Connection - 0.5"Ø x 5" embed Lag Screw



PROJECT	Fremont	HS Sun Shade	
ICB NO.	16C234		·
BY	AJD	JATF	8/14/2019
CULCETAGE			

STRUCTURAL ENGINEERS, INC	3		SHEET NO.	OF OF	8/14/2019
		nnection Yield Limit		<u> </u>	
		Inputs			<u>-</u> -
D - fastener diameter (in.)				0.625 in	
l_m - Dowel bearing length in main mer	nber (in.)			S in	
ls - Dowel bearing length in side memb				0.25 in	
F _{em} - Dowel bearing strength of main m	ember (psi)			5600 psi	
F _{es} - Dowel bearing strength of side me	mber (psi)			54000 psi	
F _{yb} - Bending yield strength of fastener	(psi)			45000 psi	
θ - Angle between direction of load and	direction of grain			30	
	Coe	fficents and Ratios		<u>.</u>	
			√R + 2R 2 (1 + R.	+R- ² 1+R- ² H ³ - P (1+R-	
			k	$+R_{1}^{2})+R_{1}^{2}R_{2}^{3}-R_{2}(1+R_{1})$ $-(1+R_{2})$	
R _e	0.10			······	
R,	20.00		k2 = -1 + (2(1 + R _a)	2F ₃₅ (1 + 2R ₄)D ⁴	
k ₁	0.83		$k_2 = -1 + \sqrt{2(1 + R_0)}$	9F _{€m} € _m *	
k ₂	0.52		$k_3 = -1 + \sqrt{\frac{2(1 + R_0)}{R_0}}$) 2Fyb (2 + R _e)D ²	
k ₃	8.58		K ₃ = -1 + √ R _n	3Fem. (2	
			n – r /r	, ,	
			$R_{c} = F_{cos}/F_{cs}$ $R_{c} = \ell_{cs}/\ell_{s}$		
	<u>,</u>		10 Legits		
1	4020 (Single Shear			
^l m	4038 lbs	I., Z = D €, F.,	(12.3-1)		
l ₅	1947 lbs	_ Dℓ,F _m	#10.0 O		
II III	1806 fbs	$I_{r} = \frac{D \ell_{s} F_{ss}}{R_{o}}$	(12.3-2)		
III _m	2171 lbs	$T = \frac{k_1 D \ell_s}{R_s}$	F _{ms} (12.3-3)		
III _s	1029 lbs				
IV	1390 lbs	III_{∞} $Z = \frac{k_2 D \ell_m}{(1 + 2R_m)}$	F _{een} (12.3-4)		
Z _{min} =	1029 lbs				
∠min —	1029 103	$III_s \qquad Z = \frac{k_3 D \ell_s f}{(2 + R_s)!}$	$\frac{8^{n}}{R_{p}}$ (12.3-5)		
		IV $Z = \frac{D^2}{R_a} \sqrt{\frac{2F_a}{3(1)}}$	(12.3-6)		
		$IV \qquad Z = \frac{1}{R_s} \sqrt{\frac{3}{3}} $	+R _s)		
 :	Appl	y NDS Coefficents		·	
C Load Duration Factor (ASD ONLY) (Tal	ala 2.23\	4.5			
C _d Load Duration Factor (ASD ONLY) (Tal	JIC 2.3.2)	1.6			
C _m Wet Service Factor(Table 11.3.3)		1			
C _t - Temperature Factor (Table 2.3.3)		1			
C _g - Group Action Factor		1			
C _∆ Geomertry Factor (Table 12.5.1A)		1			
C _{eg} End Grain Factor (12.5.2)		1			
C _{di} Dìaphragm Factor (12.5.3)		1			
C _{tn} Toe-Nail Factor (12.5.4)		1			
K _f Format Conversion Factor		3.32			
φ - Resistance Factor		0.65			
λ - Time Effect Factor (Table N3)		1			
Z' No Polte		2221 lbs			
No. Bolts	Connection Strength	1 2221 ibs			
	DESIGN OK				

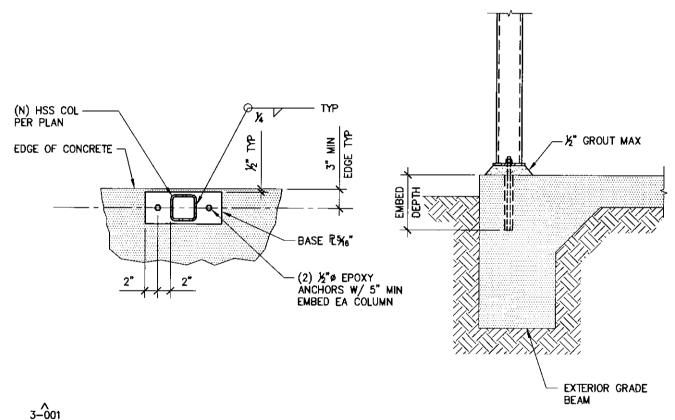
KPW

STRUCTURAL ENGINEERS, INC.

55 HARRISON STREET SUITE 550 OAKLAND, CA 94607 V. 510 208-3300 F. 510 208-3303 WWW.KPWSE.COM

PROJECT		
JOB NO.		
BY	DATE	
SHEET NO.	OF	

First Floor Botton Correction: 型 HILTI KB-TZ Anchor II4" conside slab $V_{4} = (-1.5334, 1.384h)$ Ards Profile: - See attalker from HILTI Profis (2) HILLTT KB-TZ & \$ x 3.25" embed uh DUR = 0,86



SUN SHADE COLUMN ANCHORAGE

Scale: NTS

From 3-S8.4



HILTI Profis Report For KB-TZ anchors at column first floor bottom connection into concrete grade beam

www.hilti.com

Company:

KPW

55 Harrison Street, Suite 550, Oakland CA, 94607

Specifier:

Address: Phone I Fax: Design:

Page: E-Mail:

Fastening point:

Sunshade First Floor Concrete Anchorage

Date:

8/14/2019

Specifier's comments:

1 Input data

Anchor type and diameter:

Kwik Bolt TZ - CS 1/2 (3 1/4)

Item number:

not available

Effective embedment depth:

 $h_{ef,act} = 3.250 \text{ in., } h_{nom} = 3.625 \text{ in.}$

Material:

Carbon Steel

Evaluation Service Report:

ESR-1917

Issued I Valid:

3/1/2019 | 5/1/2019

Proof:

Design Method ACI 318-14 / Mech

Stand-off installation:

 $e_b = 0.000$ in. (no stand-off); t = 0.313 in.

Conservative assumption, as-built shows 3000 psi concrete for slab on grade

Anchor plate^R:

I_x x I_y x t = 5.000 in. x 10.000 in. x 0.312 in.; (Recommended plate thickness: not calculated)

Profile:

no profile

Base material:

cracked concrete, 2500, $f_c' = 2,500 \text{ psi; } h = 6.000 \text{ in.}$

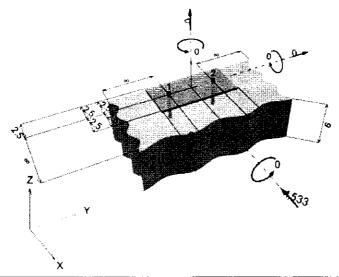
Installation:

hammer drilled hole, Installation condition: Dry

Reinforcement: tension: condition B, shear: condition B; no supplemental splitting reinforcement present

edge reinforcement: none or < No. 4 bar

Geometry [in.] & Loading [lb, in.lb]



Input data and results must be checked for conformity with the existing conditions and for plausibility! PROFIS Engineering (c) 2003-2018 Hilti AG, FL-9494 Schaan Hilti is a registered Trademark of Hilti AG, Schaan

R - The anchor calculation is based on a rigid anchor plate assumption.



www.hilti.com

Company: KPW Page:
Address: 55 Harrison Street, Suite 550, Oakland CA, 94607 Specifier:

Phone I Fax: 5102083300 | E-Mail:

Design: Sunshade First Floor Concrete Anchorage Date: 8/14/2019
Fastening point:

1.1 Design results

_				
Case	Description	Forces [lb] / Moments [in.lb]	Seismic	Max. Util. Anchor [%]
1	Combination 1	$N = 0; V_x = -1,533; V_y = 0;$	no	86
		$M_{ii} = 0$; $M_{ii} = 0$; $M_{ii} = 0$;		

2 Load case/Resulting anchor forces

Load case: Design loads

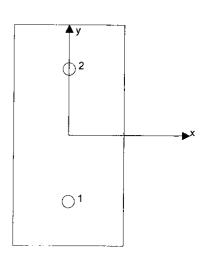
Anchor reactions [lb]

Tension force: (+Tension, -Compression)

Anchor	Tension force	Shear force	Shear force x	Shear force y
1	0	767	-767	0
2	0	767	-767	0

 $\begin{tabular}{ll} max. concrete compressive strain: & - [\%] \\ max. concrete compressive stress: & - [psi] \\ resulting tension force in (x/y)=(0.000/0.000): & 0 [lb] \\ resulting compression force in (x/y)=(0.000/0.000): & 0 [lb] \\ \end{tabular}$

Anchor forces are calculated based on the assumption of a rigid anchor plate.



3 Tension load

	Load N _{ua} [lb]	Capacity ϕ N _n [lb]	Utilization $\beta_N = N_{ua}/\phi N_n$	Status	
Steel Strength*	N/A	N/A	N/A	N/A	_
Pullout Strength*	N/A	N/A	N/A	N/A	
Concrete Breakout Failure**	N/A	N/A	N/A	N/A	

^{*} highest loaded anchor **anchor group (anchors in tension)



www.hilti.com

Company: Address: Phone I Fax:

55 Harrison Street, Suite 550, Oakland CA, 94607

5102083300 | Sunshade First Floor Concrete Anchorage Page: Specifier: E-Mail: Date:

8/14/2019

3

Design: Fastening point:

4 Shear load

	Load V _{ua} [lb]	Capacity ∮ V _n [lb]	Utilization $\beta_V = V_{ua}/\phi V_n$	Status
Steel Strength*	767	3,572	22	ОК
Steel failure (with lever arm)*	N/A	N/A	N/A	N/A
Pryout Strength**	1,533	7,274	22	OK
Concrete edge failure in direction x-**	1,533	1,792	86	OK

^{*} highest loaded anchor **anchor group (relevant anchors)

4.1 Steel Strength

 V_{sa} = ESR value $\phi V_{steel} \ge V_{ua}$ refer to ICC-ES ESR-1917 ACI 318-14 Table 17.3.1.1

Variables

Calculations

$$\frac{V_{sa}[lb]}{5,495}$$
 $\frac{\Phi}{0.650}$ $\frac{\Phi}{0.650}$ $\frac{V_{sa}[lb]}{3,572}$ $\frac{V_{ua}[lb]}{767}$



www.hilti.com

Company: Address:

KPW

55 Harrison Street, Suite 550, Oakland CA, 94607

Page: Specifier:

Phone I Fax:

5102083300 I

E-Mail:

Design: Fastening point: Sunshade First Floor Concrete Anchorage

Date:

8/14/2019

4.2 Pryout Strength

$$V_{cpg} = k_{cp} \left[\left(\frac{A_{Nc}}{A_{Nc0}} \right) \psi_{ec,N} \psi_{ed,N} \psi_{c,N} \psi_{cp,N} N_b \right]$$

ACI 318-14 Eq. (17.5.3.1b)

ACI 318-14 Table 17.3.1.1

 $\phi \ V_{cpg} \ge V_{ua}$ see ACI 318-14, Section 17.4.2.1, Fig. R 17.4.2.1(b)

 $A_{Nc0} = 9 h_{ef}^2$

ACI 318-14 Eq. (17.4.2.1c)

ACI 318-14 Eq. (17.4.2.4)

 $\psi_{\text{ed,N}} = 0.7 + 0.3 \left(\frac{c_{\text{a,min}}}{1.5h_{\text{ef}}} \right) \le 1.0$

ACI 318-14 Eq. (17.4.2.5b)

 $\psi_{cp,N} = MAX \left(\frac{c_{a,min}}{c_{ac}}, \frac{1.5h_{ef}}{c_{ac}} \right) \le 1.0$ $N_b = k_c \lambda_a \sqrt{f_c} h_{ef}^{1.5}$

ACI 318-14 Eq. (17.4.2.7b)

ACI 318-14 Eq. (17.4.2.2a)

Variables

 K _{cp}
2

h_{ef} [in.] 3.250

e_{c1,N} [in.] 0.000

e_{c2,N} [in.] 0.000

c_{a,min} [in.] 2.500

 $\Psi_{c,N}$ 1.000 c_{ec} [in.] 7.500

 k_c 17

λa 1.000 f_c [psi] 2,500

Calculations

A _{Nc} [in. ²]	
116.16	

A_{Nc0} [in.²] 95.06

Ψ _{ec1,N} 1.000

 $\Psi_{ec2,N}$ 1.000

 $\Psi_{ed,N}$ 0.854

 $\psi_{cp, \underline{\textbf{N}}}$ 1.000

N_b [lb] 4,980

Results

φ concrete 0.700

φ V_{cpg} [lb] 7,274

 V_{ua} [lb] 1,533



Company: Address: Phone I Fax:

Design: Fastening point: 55 Harrison Street, Suite 550, Oakland CA, 94607

5102083300

Sunshade First Floor Concrete Anchorage

Page:

Specifier: E-Mail:

Date:

8/14/2019

4.3 Concrete edge failure in direction x-

$$V_{cbg} = \left(\frac{A_{Vc}}{A_{Vc0}}\right) \Psi_{ec,V} \Psi_{ed,V} \Psi_{c,V} \Psi_{h,V} \Psi_{parallel,V} V_{b}$$

ACI 318-14 Eq. (17.5.2.1b) ACI 318-14 Table 17.3.1.1

ACI 318-14 Eq. (17.5.2.1c)

$$\psi_{\text{ec,V}} = \left(\frac{1}{1 + \frac{2e_{v}}{3c_{a1}}} \right) \le 1.0$$

 $A_{Vc0} = 4.5 c_{a1}^2$

ACI 318-14 Eq. (17.5.2.5)

$$\psi_{\text{ed,V}} = 0.7 + 0.3 \left(\frac{c_{a2}}{1.5c_{a1}} \right) \le 1.0$$

$$\psi_{\text{h,V}} = \sqrt{\frac{1.5c_{a1}}{h_a}} \ge 1.0$$

ACI 318-14 Eq. (17.5.2.6b)

$$\psi_{h,V} = \sqrt{\frac{1.5c_{a1}}{h_a}} \ge 1.0$$

ACI 318-14 Eq. (17.5.2.8)

$$V_b = \left(7 \left(\frac{I_e}{d_a}\right)^{0.2} \sqrt{I_a}\right) \lambda_a \sqrt{f_c} c_{a1}^{1.5}$$

ACI 318-14 Eq. (17.5.2.2a)

Variables

c _{a1} [in.]	c _{a2} [in.]	e _{cV} [in.]	Ψ c,V	h _a [in.]
2.500	-	0.000	1.000	6.000

$$I_{e}$$
 [in.] λ_{a} d_{a} [in.] f_{c} [psi] $\Psi_{parallel,V}$ 3.250 1.000 0.500 2,500 1.000

Calculations

A_{Vc} [in. ²]	A_{Vc0} [in. 2]	$\Psi_{\rm ec,V}$	$\Psi_{\text{ed,V}}$	Ψ _{h,V}	V _ь [lb]
50.63	28 13	1.000	1.000	1,000	1,422

$$\frac{V_{cbg}}{[lb]}$$
 $\frac{\phi}{concrete}$ $\frac{\phi}{concrete}$ $\frac{V_{cbg}}{[lb]}$ $\frac{V_{ua}}{[lb]}$ 2,560 0.700 1,792 1,533



www.hilti.com

Company:

KPW

55 Harrison Street, Suite 550, Oakland CA, 94607

Page:

6

Address: Phone I Fax:

5102083300 /

Sunshade First Floor Concrete Anchorage

Specifier: E-Mail: Date:

8/14/2019

Design: Fastening point:

5 Warnings

- The anchor design methods in PROFIS Engineering require rigid anchor plates per current regulations (AS 5216:2018, ETAG 001/Annex C, EOTA TR029 etc.). This means load re-distribution on the anchors due to elastic deformations of the anchor plate are not considered the anchor plate is assumed to be sufficiently stiff, in order not to be deformed when subjected to the design loading. PROFIS Engineering calculates the minimum required anchor plate thickness with CBFEM to limit the stress of the anchor plate based on the assumptions explained above. The proof if the rigid anchor plate assumption is valid is not carried out by PROFIS Engineering. Input data and results must be checked for agreement with the existing conditions and for plausibility!
- Condition A applies where the potential concrete failure surfaces are crossed by supplementary reinforcement proportioned to tie the potential
 concrete failure prism into the structural member. Condition B applies where such supplementary reinforcement is not provided, or where pullout
 or pryout strength governs.
- Refer to the manufacturer's product literature for cleaning and installation instructions.
- · For additional information about ACI 318 strength design provisions, please go to https://submittals.us.hilti.com/PROFISAnchorDesignGuide/
- Hilti post-installed anchors shall be installed in accordance with the Hilti Manufacturer's Printed Installation Instructions (MPII). Reference ACI 318-14, Section 17.8.1.

Fastening meets the design criteria!



www.hilti.com

Company: Address:

KPW

55 Harrison Street, Suite 550, Oakland CA, 94607

5102083300 |

Phone I Fax: Design: Fastening point:

Sunshade First Floor Concrete Anchorage

Page:

Date:

Specifier: E-Mail:

8/14/2019

6 Installation data

Profile: no profile

Hole diameter in the fixture: $d_f = 0.563$ in.

Plate thickness (input): 0.313 in.

Recommended plate thickness: not calculated

Drilling method: Hammer drilled

Cleaning: Manual cleaning of the drilled hole according to instructions for use is

required.

Anchor type and diameter: Kwik Bolt TZ - CS 1/2 (3 1/4)

Item number: not available Installation torque: 480 in.lb

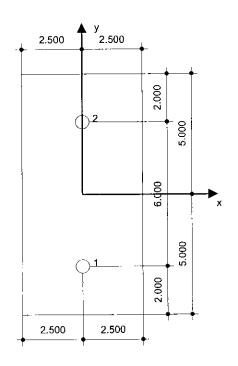
Hole diameter in the base material: 0.500 in. Hole depth in the base material: 4.000 in.

Minimum thickness of the base material: 6.000 in.

Hilti KB-TZ stud anchor with 3.625 in embedment, 1/2 (3 1/4), Carbon steel, installation per ESR-1917

6.1 Recommended accessories

Setting Cleaning Drilling Torque controlled cordless impact tool Suitable Rotary Hammer · Manual blow-out pump Torque wrench · Properly sized drill bit Hammer



Coordinates Anchor in.

Anchor	x	У	C-x	C+x	C _{.y}	C _{+y}
1	0.000	-3.000	2.500	-	-	-
2	0.000	3.000	2.500	-	-	-

Input data and results must be checked for conformity with the existing conditions and for plausibility! PROFIS Engineering (c) 2003-2018 Hilti AG, FL-9494 Schaan Hilti is a registered Trademark of Hilti AG. Schaan



www.hilti.com

Fastening point:

Company: KF

Address: 55 Harrison Street, Suite 550, Oakland CA, 94607 Phone I Fax: 5102083300 I

Design: Sunshade First Floor Concrete Anchorage

Page:

Date

Specifier: E-Mail:

8/14/2019

7 Remarks; Your Cooperation Duties

- Any and all information and data contained in the Software concern solely the use of Hilti products and are based on the principles, formulas and security regulations in accordance with Hilti's technical directions and operating, mounting and assembly instructions, etc., that must be strictly complied with by the user. All figures contained therein are average figures, and therefore use-specific tests are to be conducted prior to using the relevant Hilti product. The results of the calculations carried out by means of the Software are based essentially on the data you put in. Therefore, you bear the sole responsibility for the absence of errors, the completeness and the relevance of the data to be put in by you. Moreover, you bear sole responsibility for having the results of the calculation checked and cleared by an expert, particularly with regard to compliance with applicable norms and permits, prior to using them for your specific facility. The Software serves only as an aid to interpret norms and permits without any guarantee as to the absence of errors, the correctness and the relevance of the results or suitability for a specific application.
- You must take all necessary and reasonable steps to prevent or limit damage caused by the Software. In particular, you must arrange for the regular backup of programs and data and, if applicable, carry out the updates of the Software offered by Hilti on a regular basis. If you do not use the AutoUpdate function of the Software, you must ensure that you are using the current and thus up-to-date version of the Software in each case by carrying out manual updates via the Hilti Website. Hilti will not be liable for consequences, such as the recovery of lost or damaged data or programs, arising from a culpable breach of duty by you.

KPW
STRUCTURAL ENGINEERS, INC

55 HARRISON STREET SUITE 550 OAKLAND, CA 94607 V. 510 208-3300 F 510 208-3303 WWW.KPWSE.COM

PROJECT		
JOB NO.		
BY	DATE	
SHEET NO	OF.	

Sunsher to (E) (one Well Connection	
LG=4×6/8 LG=4×6/8 LG=4×6/8 LG=4×6/8 LG=4×6/8 LG=4×6/8 LG=4×6/8 LG=4×6/8 Plan Plan	
- Design epoxy order for sheer locking due to wink axial locking due to deed one live - Cheek 1/2" & both for sheer due to wink	
- Lou combinations: (CBC 2016) 1.20 + 1.0W + 0.5 L 1.20 + 1.6L	
Dear Local: Length of bears = 8ft of comed D = (12.09 plf × 8ft) (Self-worth) + 8ft × 25ft × 5pf Son Show Worth	から
= 200165	

KPW	•
------------	---

55 HARRISON STREET SUITE 550 OAKLAND, CA 94607 V. 510 208-3300 F. 510 208-3303 WWW.KPWSE.COM

PROJECT		
JOB NO.		
BY	DATE	
SHEET NO.	OF	

STRUCTURAL ENGINEERS, INC. Win Land! W= + 36.03pst W= 36.03psfx 8ft x 2.5 ft W = 7201hs Live Loca: Assume with of sunshade = 6" L = 6" × 8ft × 20 psf = 301bs Conceter Loris-Mobel as simple bearn (Consorbible) J Vr= wxL Vu = & Vtotal VOIL = 70/bs - 82 comoling for

t" "S"end only on TOCR = 0.24

KI	M	I
STRUCTURAL	ENGINEERS	INC

55 HARRISON STREET SUITE 550 OAKLAND, CA 94607 V 510 208-3300 F. 510 208-3303

PROJECT		
JOB NO.		
BY	DATE	
SHEET NO.	OF	

 $\frac{1}{5}$ ϕ A307 Bull:

1.0W ÷ 2 = 360)bs ϕ Vn = 0.85 × Ab × fy

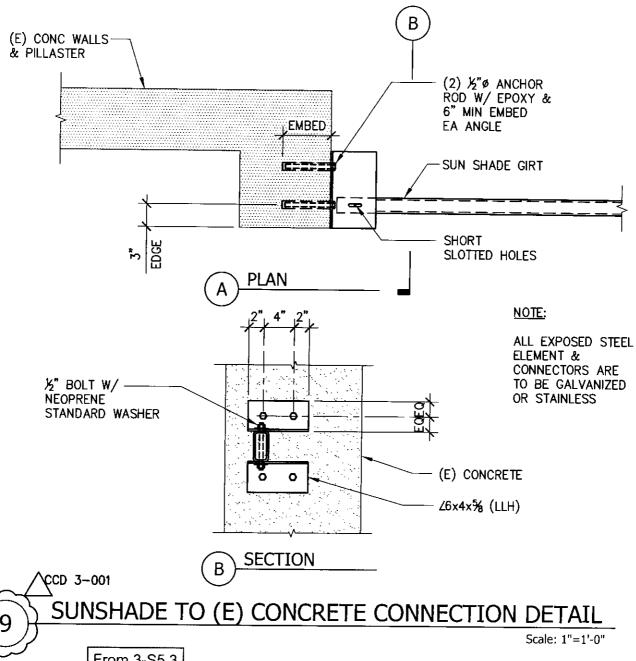
= 0.85 × N ($\frac{1}{2}$)² ÷ 4 × 36 lsi

= 7 x >> 3601bs [OCR= 0.05]

- $\frac{1}{2}$ A307 Bull Oh

 $L_{6} \times 4 \times 5/8:$ $M_{u} = (V_{u} + V_{0+e}) \div 4 \times 6^{u}$ (construction, use full legate of horizontal leg

 $Mu = (1.0W + 1.2D + 0.5C) + 4 \times 6^{11}$ $= 15001bs \cdot in = 1.5 W \cdot in$ $\phi Mn = 0.9 \times Z_4 \times f_4$ $= 0.9 \times 4.56 in^3 \times 36 Wsi$ $= 147.7 W \cdot in > 7 150 in DCR=0.01$ $L6 \times 4 \times 5.68 OU$



From 3-S5.3



HILTI Profis Report For epoxy anchors at sun shade beam connection into concrete shear wall

www.hilti.com

Company: Address:

KPW

55 Harrison Street, Suite 550, Oakland CA, 94607

Page: Specifier:

Phone I Fax: Design:

5102083300 | Sunshade Girt to (E) Concrete Wall Connection E-Mail: Date:

Fastening point:

8/14/2019

Specifier's comments:

1 Input data

Anchor type and diameter:

HIT-RE 500 V3 + HAS-V-36 (ASTM F1554 Gr.36) 1/2

Item number:

2198023 HAS-V-36 1/2"x8" (element) / 2123401 HIT-RE

500 V3 (adhesive)

Effective embedment depth:

 $h_{ef,act} = 6.000 \text{ in. } (h_{ef,limit} = - \text{ in.})$

Material:

ASTM A 1554 Grade 36

Evaluation Service Report:

ESR-3814

Issued | Valid:

1/1/2019 | 1/1/2021 Design Method ACI 318-14 / Chem

Stand-off installation:

 $e_h = 0.000$ in. (no stand-off); t = 0.625 in.

Anchor plate^R:

 $I_x \times I_y \times t = 4.000$ in. x 8.000 in. x 0.625 in.; (Recommended plate thickness: not calculated)

Profile:

Proof:

Base material:

cracked concrete, 2500, f_c = 2,500 psi; h = 7.250 in., Temp. short/long: 32/32 °F

Installation:

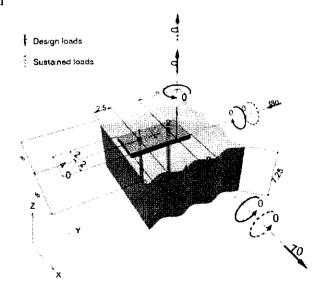
hammer drilled hole, Installation condition: Dry


Reinforcement:

tension: condition B, shear: condition B; no supplemental splitting reinforcement present

edge reinforcement: none or < No. 4 bar

Geometry [in.] & Loading [lb, in.lb]





R - The anchor calculation is based on a rigid anchor plate assumption.



www.hilti.com

Company: Address: Phone I Fax:

KPW 55 Harrison Street, Suite 550, Oakland CA, 94607

Page: Specifier: E-Mail:

Date:

8/14/2019

Design:

Sunshade Girt to (E) Concrete Wall Connection Fastening point:

5102083300 |

1.1 Design results

Case	Description
1	Combination 1

Forces [lb] / Moments [in.lb] N = 0; $V_x = 70$; $V_y = -180$;

Seismic no

Max. Util. Anchor [%]

 $M_x = 0$; $M_v = 0$; $M_z = 0$;

 $N_{sus} = 0$; $M_{x,sus} = 0$; $M_{y,sus} = 0$;

2 Load case/Resulting anchor forces

Load case: Design loads

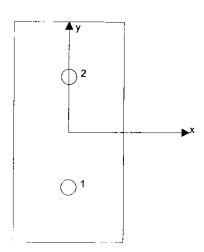
Anchor reactions [ib]

Tension force: (+Tension, -Compression)

Anchor	Tension force	Shear force	Shear force x	Shear force y
1	0	127	-90	-90
2	0	184	160	-90

max. concrete compressive strain: - [‰] max. concrete compressive stress: - [psi] resulting tension force in (x/y)=(0.000/0.000): 0 [lb] resulting compression force in (x/y)=(0.000/0.000): 0 [lb]

Anchor forces are calculated based on the assumption of a rigid anchor plate.



3 Tension load

	Load N _{ua} [lb]	Capacity ϕ N _n [lb]	Utilization $\beta_N = N_{ua}/\phi N_n$	Status
Steel Strength*	N/A	N/A	N/A	N/A
Bond Strength**	N/A	N/A	N/A	N/A
Sustained Tension Load Bond Strength*	N/A	N/A	N/A	N/A
Concrete Breakout Failure**	N/A	N/A	N/A	N/A

^{*} highest loaded anchor **anchor group (anchors in tension)



www.hilti.com

Company: Address: Phone I Fax:

Design: Fastening point: KPW 55 Harrison Street, Suite 550, Oakland CA, 94607

55 Harrison Street, Suite 550, Oakland CA, 9460 5102083300 |

Sunshade Girt to (E) Concrete Wall Connection

Page:

Date:

Specifier: E-Mail:

8/14/2019

4 Shear load

	Load V _{ua} [ib]	Capacity ϕ V _n [lb]	Utilization $\beta_V = V_{ua}/\phi V_n$	Status
Steel Strength*	184	3,211	6	ОК
Steel failure (with lever arm)*	N/A	N/A	N/A	N/A
Pryout Strength (Concrete Breakout Strength controls)*	127	4,376	3	ОК
Concrete edge failure in direction y-**	241	1,038	24	ОК

^{*} highest loaded anchor **anchor group (relevant anchors)

4.1 Steel Strength

 V_{sa} = ESR value $\phi V_{steel} \ge V_{ua}$

refer to ICC-ES ESR-3814

ACI 318-14 Table 17.3.1.1

Variables

Calculations

V _{se} [lb]	ф _{steel}	φ V _{sa} [lb]	V _{ua} [lb]
4,940	0.650	3,211	184



www.hilti.com

Company: Address:

KPW

55 Harrison Street, Suite 550, Oakland CA, 94607 5102083300 I

Page: Specifier: E-Mail:

Phone I Fax: Design: Fastening point:

Sunshade Girt to (E) Concrete Wall Connection

Date:

8/14/2019

4.2 Pryout Strength (Concrete Breakout Strength controls)

$$V_{cp} = k_{cp} \left[\left(\frac{A_{Nc}}{A_{Nc0}} \right) \psi_{ed,N} \psi_{c,N} \psi_{cp,N} N_b \right]$$

ACI 318-14 Eq. (17.5.3.1a)

ACI 318-14 Table 17,3.1.1

 $\phi \ V_{cp} \ge V_{us}$ A_{Nc} see ACI 318-14, Section 17.4.2.1, Fig. R 17.4.2.1(b) $A_{Nc0} = 9 h_{ef}^2$

ACI 318-14 Eq. (17.4.2.1c)

 $\psi_{\text{ec,N}} = \left(\frac{1}{1 + \frac{2 e_{\text{N}}}{3 h_{\text{ot}}}}\right) \le 1.0$ $\psi_{\text{ed,N}} = 0.7 + 0.3 \left(\frac{c_{\text{a,min}}}{1.5h_{\text{ef}}} \right) \le 1.0$

ACI 318-14 Eq. (17.4.2.4)

 $\psi_{cp,N} = MAX \left(\frac{c_{a,min}}{c_{ac}}, \frac{1.5h_{ef}}{c_{ac}} \right) \le 1.0$ $N_b = k_c \lambda_a \sqrt{f_c} h_{ef}^{1.5}$

ACI 318-14 Eq. (17.4.2.5b) ACI 318-14 Eq. (17.4.2.7b)

ACI 318-14 Eq. (17.4.2.2a)

Variables

, k _{cp}	h _{ef} [in.]	e _{c1,N} [in.]	e _{c2.N} [in.]	c _{a,min} [in.]
2	6.000	0.000	0.000	2.500

$$\Psi_{c,N}$$
 c_{ac} [in.] k_c λ_a f_c [psi] 1.000 16.376 17 1.000 2,500

Calculations

A _{Nc} [in. ²]	A _{Nc0} [in. ²]	Ψ _{ec1,N}	Ψec2,N	Ψ _{ed,N}	$\Psi_{cp,N}$	N _b [lb]	
103.50	324 00	1 000	1 000	0.783	1 000	12 492	Τ

V _{cp} [lb]	ф _{concrete}	φ V _{cp} [lb]	V _{ua} [lb]	
6,252	0.700	4,376	127	



Company: Address: Phone I Fax: 55 Harrison Street, Suite 550, Oakland CA, 94607

Sunshade Girt to (E) Concrete Wall Connection Design: Fastening point:

Page:

Specifier: E-Mail: Date:

8/14/2019

5

4.3 Concrete edge failure in direction y-

$$V_{cbg} = \left(\frac{A_{Vc}}{A_{Vc0}}\right) \psi_{ec,V} \psi_{ed,V} \psi_{c,V} \psi_{h,V} \psi_{parallel,V} V_{b}$$

ACI 318-14 Eq. (17.5.2.1b)

ACI 318-14 Table 17.3.1.1

 $\phi \ V_{cbg} \ge V_{va}$ A_{Vc} see ACI 318-14, Section 17.5.2.1, Fig. R 17.5.2.1(b) $A_{Vc0} = 4.5 c_{a1}^2$

ACI 318-14 Eq. (17.5.2.1c)

$$\psi_{\text{ec,V}} = \left(\frac{1}{1 + \frac{2e_{v}}{3c_{a1}}}\right) \le 1.0$$

ACI 318-14 Eq. (17.5.2.5)

$$\psi_{\text{ed,V}} = 0.7 + 0.3 \left(\frac{c_{a2}}{1.5c_{a1}} \right) \le 1.0$$

$$\psi_{\text{h,V}} = \sqrt{\frac{1.5c_{a1}}{h_a}} \ge 1.0$$

ACI 318-14 Eq. (17.5.2.6b)

$$\psi_{h,V} = \sqrt{\frac{1.5c_{a1}}{h_a}} \ge 1.0$$

ACI 318-14 Eq. (17.5.2.8)

$$V_b = \left(7 \left(\frac{I_e}{d_a}\right)^{0.2} \sqrt{I_a}\right) \lambda_a \sqrt{f_c} c_{a1}^{1.5}$$

ACI 318-14 Eq. (17.5.2.2a)

Variables

c _{a1} [in.]	c _{a2} [in.]	e _{cV} [in.]	Ψ ο,ν	h _a [in.]
2.500	-	0.000	1.000	7.250

$$\frac{1}{100} \frac{1}{100} \frac{\lambda_a}{1000} \frac{1}{1000} \frac{1}{1000} \frac{1}{1000} \frac{\Psi_{\text{parallel,V}}}{1000} \frac{1}{1000} \frac{1}$$

Calculations

$$A_{Vc}[in.^2]$$
 $A_{Vc0}[in.^2]$ $\Psi_{ec,V}$ $\Psi_{ec,V}$ $\Psi_{h,V}$ $V_b[lb]$ 28.13 28.13 1.000 1.000 1.000 1,483



www.hilti.com

 Company:
 KPW
 Page:
 6

 Address:
 55 Harrison Street, Suite 550, Oakland CA, 94607
 Specifier:

 Phone I Fax:
 5102083300 |
 E-Mail:

 Design:
 Sunshade Girt to (E) Concrete Wall Connection
 Date:
 8/14/2019

5 Warnings

- The anchor design methods in PROFIS Engineering require rigid anchor plates per current regulations (AS 5216:2018, ETAG 001/Annex C, EOTA TR029 etc.). This means load re-distribution on the anchors due to elastic deformations of the anchor plate are not considered the anchor plate is assumed to be sufficiently stiff, in order not to be deformed when subjected to the design loading. PROFIS Engineering calculates the minimum required anchor plate thickness with CBFEM to limit the stress of the anchor plate based on the assumptions explained above. The proof if the rigid anchor plate assumption is valid is not carried out by PROFIS Engineering. Input data and results must be checked for agreement with the existing conditions and for plausibility!
- Condition A applies where the potential concrete failure surfaces are crossed by supplementary reinforcement proportioned to tie the potential
 concrete failure prism into the structural member. Condition B applies where such supplementary reinforcement is not provided, or where pullout
 or pryout strength governs.
- Design Strengths of adhesive anchor systems are influenced by the cleaning method. Refer to the INSTRUCTIONS FOR USE given in the Evaluation Service Report for cleaning and installation instructions.
- · For additional information about ACI 318 strength design provisions, please go to https://submittals.us.hilti.com/PROFISAnchorDesignGuide/
- Installation of Hilti adhesive anchor systems shall be performed by personnel trained to install Hilti adhesive anchors. Reference ACI 318-14, Section 17.8.1.

Fastening meets the design criteria!



www.hilti.com

Company: Address:

Phone I Fax: Design: Fastening point: KPW

55 Harrison Street, Suite 550, Oakland CA, 94607

5102083300 |

Sunshade Girt to (E) Concrete Wall Connection

Page:

Specifier: E-Mail:

Date:

8/14/2019

6 Installation data

Profile: no profile

Hole diameter in the fixture: $d_f = 0.563$ in.

Plate thickness (input): 0.625 in.

Recommended plate thickness: not calculated

Drilling method: Hammer drilled

Cleaning: Compressed air cleaning of the drilled hole according to instructions

for use is required

1/2 Hilti HAS Carbon steel threaded rod with Hilti HIT-RE 500 V3

Anchor type and diameter: HIT-RE 500 V3 + HAS-V-36

(ASTM F1554 Gr.36) 1/2

Item number: 2198023 HAS-V-36 1/2"x8" (element) /

2123401 HIT-RE 500 V3 (adhesive)

Installation torque: 360 in.lb

Hole diameter in the base material: 0.563 in. Hole depth in the base material: 6.000 in.

Minimum thickness of the base material: 7.250 in.

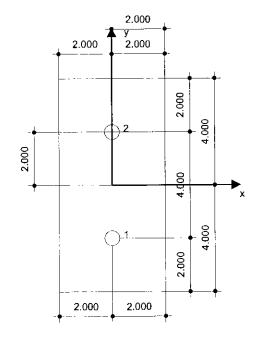
6.1 Recommended accessories

Drilling

- Suitable Rotary Hammer
- · Properly sized drill bit

Cleaning

- Compressed air with required accessories to blow from the bottom of the hole
- · Proper diameter wire brush
- Setting
- · Dispenser including cassette and mixer
- · Torque wrench



Coordinates Anchor in.

Anchor	x	у	C.*	C+x	C _{-y}	C _{+y}	
1	0.000	-2.000	-	-	2.500	-	
2	0.000	2.000	_	-	6.500	-	

Input data and results must be checked for conformity with the existing conditions and for plausibility! PROFIS Engineering (c) 2003-2018 Hilti AG, FL-9494 Schaan Hilti is a registered Trademark of Hilti AG, Schaan



Hilti PROFIS Engineering 3.0.47

www.hilti.com

Company: KPW Page: 8
Address: 55 Harrison Street, Suite 550, Oakland CA, 94607 Specifier:

Address: 55 Harrison Street, Suite 550, Oakland CA, 94607 Specifier: Phone I Fax: 5102083300 | E-Mail:

Design: Sunshade Girt to (E) Concrete Wall Connection Date: 8/14/2019

Fastening point:

7 Remarks; Your Cooperation Duties

- Any and all information and data contained in the Software concern solely the use of Hilti products and are based on the principles, formulas and security regulations in accordance with Hilti's technical directions and operating, mounting and assembly instructions, etc., that must be strictly complied with by the user. All figures contained therein are average figures, and therefore use-specific tests are to be conducted prior to using the relevant Hilti product. The results of the calculations carried out by means of the Software are based essentially on the data you put in. Therefore, you bear the sole responsibility for the absence of errors, the completeness and the relevance of the data to be put in by you. Moreover, you bear sole responsibility for having the results of the calculation checked and cleared by an expert, particularly with regard to compliance with applicable norms and permits, prior to using them for your specific facility. The Software serves only as an aid to interpret norms and permits without any guarantee as to the absence of errors, the correctness and the relevance of the results or suitability for a specific application.
- You must take all necessary and reasonable steps to prevent or limit damage caused by the Software. In particular, you must arrange for the regular backup of programs and data and, if applicable, carry out the updates of the Software offered by Hilti on a regular basis. If you do not use the AutoUpdate function of the Software, you must ensure that you are using the current and thus up-to-date version of the Software in each case by carrying out manual updates via the Hilti Website. Hilti will not be liable for consequences, such as the recovery of lost or damaged data or programs, arising from a culpable breach of duty by you.





Under the conditions of the Architect's Contract for Professional Services with the Owner, as required, the Architect notifies the Owner and the Owner hereby authorizes the Architect to perform Additional Services as previously agreed.

PROJECT:

Fremont High School Modernization & New Construction LCA #14019

DATE:

September 17, 2018

OWNER:

Oakland Unified School District - Attn: Huy Hoang

WORK:

Building B MPoE Relocation

SCOPE OF SERVICES:

LCA facilitated a conference call with representatives from OUSD, Cahill, Calichi Design Group, and EDesignC on May 9th, 2019 to discuss underground utility coordination related to the Modernization of Bldg B and construction of new Gymnasium. That discussion led to direction from OUSD to proceed with redesign of site electrical systems to create a new Main Point of Entry (MPoE) for the campus on the ground floor of Building B as part of our Increment 3 work. This relieves congestion in the existing location in the basement of Building C and provides OUSD with a more convenient location to consolidate services for Fremont High School.

Followup site meetings occurred in conjunction with OAC meetings on May 15th and May 29th, and a conference call occurred on May 30th for final coordination prior to issuing the bulletins for Increments 2, 3 & 4, which documented the necessary revisions.

For this work, we respectfully request the following compensation:

ASR FEE SCHEDULE

	Fee
LCA Architects	\$5,000.00
Calichi Design Group - Civil	\$8,000.00
EDesignC Electrical Engineers	\$1,800.00
Total (fixed fee)	\$14,800.00

If you have any questions, please let us know.

We look forward to being of assistance with this additional work.

Thank you

9/17/19

Carl Campos, CEO LCA Architects DATE D

DISTRICT REPRESENTATIVE
Authorization of Additional Services indicated

DATE

ATTACHMENTS

- Exhibit A 2019 Hourly Fee Schedule (1 page)
- Exhibit B Consultant Proposals Calichi Design Group (7 pages), EDesignC (1 page)
- Exhibit C Bulletin 2-027 MPoE Tie In, 3-002 Bldg B MPoE, 4-016 Stadium Electrical (16 pages)



Exhibit A - 2019 HOURLY FEE SCHEDULE*

DESCRIPTION	HOURLY RATE
Principal	\$215.00
Associate	\$190.00 to \$215.00
Project Manager	\$195.00
Constructian Manager	\$150.00 to \$185.00
Project Architect	\$135.00 to \$185.00
Quality Control Manager	\$195.00
Specifications Writer	\$195.00
Job Captain	\$115.00 to \$130.00
Designer	\$95.00 to \$175.00
CAD Tech	\$95.00 to \$140.00
Project Coordinator	\$95.00 to \$135.00
Administration/Research/Presentations	\$90.00 to \$125.00
Clerical	\$105.00
Architectural Animation — Preparation of computer generated views, renderings and simulations of architectural interiors and exteriors. Preparation of video "fly-by's," walkthrough's, and other simulations.	\$170.00/hr.
Expert Witness – Review of documents, meetings, site visits, telephone conferences, administration of the documents and materials, research, deposition, testimony, court appearances, and travel time.	\$500.00/hr.
Perspective Sketches and Renderings, Visual Simulotions	On a Per Drawing Basis
Mileage (outside of the Wolnut Creek area) **as adjusted by IRS guidelines	0.58/mile**

Copies, prints, CADD plots, photography, preporing and compiling .pdf sets, scanning, colored print mounting, long distance phone calls, postage, express mail, and travel outside the Walnut Creek area will be billed on a reimbursable basis: at cost plus 15%.

Overtime - If overtime is required by staff, to meet a customer's timing request, additional hourly fee charges may apply. California employment law will apply.

1970 Broadway, Suite 800. Oakland CA 94612 (925) 944-1626 (www.lea-architects.com

^{*} Effective 01/01/2019. Subject to change quarterly.



September 16, 2019

Page | 1

Mr. Joel Williams Architect LCA Architects, Inc. 590 Ygnacio Valley Road, Suite 310 Walnut Creek, CA 94596 (925) 944-1626

www.CaliChi.com

RE: Additional Service Request (ASR) #3 for Professional Civil Engineering and related services for the Fremont High School Campus Renovations MPOE Coordination and Revisions

Mr. Williams:

CaliChi Design Group ("CDG" or "the Consultant") is pleased to submit this Additional Service Request (the "ASR") to LCA Architects, Inc. ("the Client") to provide civil engineering and associated services for the above-referenced project ("The Project").

PROJECT UNDERSTANDING: This ASR #3 is based on the required revisions to the proposed utility plans in response to the contractor potholing data of the existing MPOE main trunk line through the site.

The following assumptions have been used to draft this ASR:

- There are no changes to the legal property boundary or easements.
- The standards and practices in effect at all agencies having jurisdiction at the time of this ASR will remain unchanged and in effect throughout the course of the Project. Should there be changes to the development code, or revisions to the standards that will result in changes to the scope of services or project as presented, CDG will provide revisions to the plans and supplemental studies, as required. This work will be completed under a separate contract.

The following items, if required, will be provided by others:

• Payment of all Permit or Impact Fees resulting from the revisions.

The following items, if required or desired, may be provided as an Additional Service:

- Physical Utility Exploration, Potholing, Mechanical Detection, Verification, Testing, or Inspections
- Certifications or Liability Releases

SCOPE OF SERVICES:

<u>Task 1: MPOE Revisions of Construction Documents</u> – CDG revised the proposed utility, grading, and demolition plans multiple times due to the incremental unearthing and potholing of the existing MPOE main trunk line through the site.

Deliverable: Electronic copies (AutoCAD and pdf) of the revised plans.

Additional Services - Any services not specifically and expressly listed in the Tasks above may be completed on an hourly basis. Subsequent iterations of any of the Tasks listed above can be undertaken using for the same scope and fee that appears above if undertaken within 6 months of the date of this ASR. Should Additional Services be undertaken on an hourly basis, and if requested by the Client, CDG will provide the Client with an hour estimate (with conditions) for the requested scope of services. In addition to this remedy, the Client has the option to renegotiate lump sum fees for additional consulting services.



Page | 2

<u>Information Provided By Client</u> - CDG shall be entitled to rely on the completeness and accuracy of all information provided by the Client. The following information shall be provided by the Client:

- Signed ASR
- · Legal access to the site
- Previous project submittals, conditions of approval or other correspondence with agencies
- Comprehensive utility as-builts in pdf format for the site
- Any project fees due to any agency having jurisdiction.

<u>Schedule</u> - CDG will provide its services in a professional manner in order to meet a mutually agreed upon schedule.

<u>Use of Information</u> - The Client may use the information produced as part of its due diligence, but should not use it as the sole basis for the Client's decision making. CDG will endeavor to research site development issues and constraints to the extent practical given the scope, budget, and schedule agreed to with the Client. CDG's assessment is based in large part on information provided to us by others (agency staff, Utility Company Representatives, etc.) and therefore is only as accurate and complete as the information provided by others. New issues may arise during development because of changes in governmental rules and policy, changed circumstances, or unforeseen conditions. The scale of due diligence to be undertaken at this point in time is limited. To fully determine all site constraints additional studies will be required.

<u>Closure</u> - In addition to the matters set forth herein, our ASR shall include and be subject to, and only to, the terms and conditions in the attached Standard Provisions, which are incorporated by reference. As used in the Standard Provisions, the terms "the Consultant" and "CDG" shall refer to CaliChi Design Group, and the term "the Client" shall refer to LCA Architects, Inc.



CALICHI DESIGN GROUP

3240 Peralta Street #3 Oakland, CA 94608 (510) 250-7877 www.CaliChi.com

Page | 3

METHOD OF COMPENSATION: Additional Service Request (ASR) #2 for Professional Civil Engineering and related services for the Fremont High School Campus Renovations Increments 3 and 4

Task	Task Description	La	bor Fee
1	MPOE Revisions of Construction Documents	\$	8,000

Fees listed above are Lump Sum unless specified otherwise. All Terms and Conditions shall be per the Base Contract dated December 16, 2015.

If you concur in all the foregoing and wish to direct us to proceed with the services, please execute this ASR in the spaces provided below and return a copy to us by email. Fees and times stated in this ASR are valid for thirty (30) days after the date of this letter.

We appreciate the opportunity to present this proposal to you. Please do not hesitate to contact me if you have any questions.

CaliChi Design Group

BY: Reco V. Prianto, P.E., LEED AP

TITLE: Principal

DATE: September 16, 2019

COLUMBUS, OH



Page |4

ATTACHMENT A

CALICHI DESIGN GROUP, LLC

PROJECT TIME AND EXPENSES

FILTERS USED:

Project : Selected Items (1)

Time Expense Date: 1/1/1970 To 12/31/2020

			*A=	=Approved , E	8= Billable , S=	Submit , Bd = B	illed , × = Xtra
DATE	DESCRIPTION	HOURS HOU	CLIENT IRS/UNITS	RATE	COST	CHARGE	*
Project: 16.023.	.003 - 025 INC4 Existing Duct Bank and Utility	Coordination					
Services	•						
Employee							
Johnson, Mai	rk						
8/20/2019	Includes: Labels, callouts, annotations, all sheets listed per contract, add'l as needed	3.00	3.00	\$135.00	\$133.32	\$405,00	AB
	INC-4 utility revisions. BMP detail revised	per structural					
	Johnson, Mark Total:	3.00	3.00		\$133.32	\$405.00	
Landes, Step	hen						
6/18/2019	Other Project time not charged elsewehre	1.00	1.00	\$165.00	\$82.21	\$165.00	A B
	Bulletin 4-004.3 FHS Inc 2 Utility QC						
	Landes, Stephen Total:	1.00	1.00		\$82.21	\$165.00	
Prianto, Reco	· · · · · · · · · · · · · · · · · · ·	* *					
6/20/2019	RFIs	2.50	2.50	\$205.00	\$334.60	\$512.50	A B
	Call with Joel about ex. utilities Review exhibit of Duct Bank from Cahill w utilities	ith Arch, then Pa	atrick, formu	late plan to	re-route prop	oosed	
5/9/2019	Includes both in-person and over the phone or computer	1.00	1.00	\$205.00	\$113.41	\$205.00	A B
	Utility Coordination Call						
	Prianto, Reco Total:	3.50	3.50		\$448.01	\$717.50	
Schlehr, Patri	ick						
8/26/2019	Includes both in-person and over the phone or computer	0.25	0.25	\$165.00	\$16.94	\$41.25	A B
	Call from Karl Pierce - "What of the ex. su know what to do. > need to bring to the att	mp pump at bott tention of the OU	om of stairs JSD	" D-Line (su	b-contractor	doesn't	
7/12/2019	BASE x-ref setup, Coordination with Design Team,	3.00	3.00	\$165.00	\$203.28	\$495.00	AB
	Bulletin 4-004.5						
7/10/2019	Includes both in-person and over the phone or computer	2.00	2.00	\$165.00	\$135.52	\$330.00	AB
	Conficall with LCA and Cahill, Civil Utility	Coordination, sh	eet updates	with Kai			
7/9/2019	BASE x-ref setup, Coordination with Design Team,	3.00	3.00	\$165.00	\$203.28	\$495.00	AB
	Sketch revision to drop SD profile under D	ouct bank, verifie	d, followup	call schedul	ed with team	tomorrow.	
7/9/2019	RFIs	1.50	1.50	\$165.00	\$101.64	\$247.50	AB
	RFI 4-089 Demo of Water Tank Between	Gym & Library					
7/1/2019	Other Project time not charged elsewehre	0.25	0.25	\$165.00	\$19.99	\$41.25	AB
	RFI 4-004.3 Followup with Frank (Cahill)						

GROUPED BY PROJECT

CALICHI DESIGN GROUP, LLC

PROJECT TIME AND EXPENSES

* A=Approved , B= Billable , S= Submit , Bd = Billed , * = Xtra

DATE	DESCRIPTION	HOURS	CLIENT HOURS/UNITS	RATE	COST	CHARGE	*
Project: 16.023.0	003 - 025 INC4 Existing Duct Bank and Utility C	oordinatio	n				
Services							
Employee							
Schlehr, Patric	rk						
6/26/2019	Other Project time not charged elsewehre	5.00	5.00	\$165.00	\$399.85	\$825.00	A B
	Grading revisions - Bulletin 4-014						
6/25/2019	Other Project time not charged elsewehre	6.50	6.50	\$165.00	\$519.81	\$1,072.50	AB
	Conf call with LCA and Cahill. Revised Pipe updated sheet callouts - sent bulletin 4-004 GRADING BASE FILE AND SHEET CALLO	.3, Follow					
6/24/2019	Other Project time not charged elsewehre	4.00	4.00	\$165.00	\$319.88	\$660.00	AB
	Utility modeling						
6/21/2019	Other Project time not charged elsewehre	4.00	4.00	\$165.00	\$319.88	\$660.00	A B
	Bulletin 4-004.3 , Cahill Duct bank - pipe ne	etwork ren	nodel				
6/20/2019	Other Project time not charged elsewehre	1.50	1.50	\$165.00	\$119.96	\$247.50	AB
	Field findings from Cahill, Utility revision ca	ll with Re	со				
6/19/2019	Other Project time not charged elsewehre	3.50	3.50	\$165.00	\$279.90	\$577.50	A 8
	Conference call with LCA and Cahill - Bulle	tin 4-004.	3 utility coordinat	ion - Addres	ss Q C		
6/18/2019	Other Project time not charged elsewehre	0.50	0.50	\$165.00	\$39.99	\$82.50	AB
	INC4 utilities						
6/6/2019	Other Project time not charged elsewehre	2.00	2.00	\$165.00	\$135.52	\$330.00	A B
	INC coordination Bulletin 4.004.3 Civil Utilit	ies					
6/3/2019	Other Project time not charged elsewehre	0.50	0.50	\$165.00	\$39.99	\$82.50	AB
	Bulletin 4-004.2 Followup with Frank (from	CaHill)					
6/3/2019	Other Project time not charged elsewehre	0.50	0.50	\$165.00	\$39.99	\$82.50	A B
	Bulletin 4-004.3 _ updates with Kai						
5/30/2019	RFis	2.00	2.00	\$165.00	\$ 159. 94	\$330.00	A B
	Construction potholing info and sanitary se coordination and updated plan set. (pendin		ll from (e)bldg C.	revisions to	INC4 base f	les for	
5/23/2019	Other Project time not charged elsewehre	1.00	1.00	\$165.00	\$79.97	\$165.00	A 8
	Pipe sizes and Bulletin 4-004.2						
5/21/2019	RFIs	1.00	1.00	\$165.00	\$ 79.97	\$165.00	48
	Storm Utility Drainage Piping						
5/17/2019	Includes internal and client QC Review/coordination, as well as internal comment pick-up	2.50	2.50	\$165.00	\$199.93	\$412.50	AB
	Bulletin 4-004.2 (Plumbing coordination)						

GROUPED BY PROJECT

CALICHI DESIGN GROUP, LLC

PROJECT TIME AND EXPENSES

				*A	=Approved,	B= Billable , S	= Submit , Bd = B	illed , 🗷
DATE	DESCRIPTION	1 ·	HOURS	CLIENT HOURS/UNITS	RATE	COST	CHARGE	*
oject: 16.02	23.003 - 025 INC4	Existing Duct Bank and Utility	Coordination	7				
Services								
Employee								
Schlehr, Pa	trick							
5/9/2019	RFIs		5.00	5.00	\$165.00	\$399.85	\$825.00	AB
	Conf call, INC RFI-4-049	24 utility conflicts, base utilit	y file change	es, pipe network	modeling r	evisions ster	nming from	
5/6/2019	Includes both in or computer	n-person and over the phone	1.00	1.00	\$165.00	\$79.97	\$165.00	AB
	call with Joel,	topics RFI 04-050 and RFI	04-049, cont	f call coming.				
		Schlehr, Patrick Total:	50.50	5 0 .50		\$3,895.05	\$8,332.50	
Shibley, Kai	iola						• •	
7/11/2019	Includes interna Review/coordin comment pick-t	ation, as well as internal	1.25	1.25	\$135.00	\$62.89	\$168.75	AB
		y cross elevations						
7/10/2019	Other Project til	me not charged elsewehre	3.50	3.50	\$135.00	\$176.09	\$472.50	A B
	Utility sheet u	pdates and overlap calcs	•					
		Shibley, Kaiola Total:	4.75	4.75		\$238.98	\$641.2 5	
		Employee Total:	62.75	62.75		\$4,797.57	\$10,261.25	
		Services Total:	62.75	62.75		\$4,797.57	\$10,261.25	
		16.023.003-025 Total:	62.75	62.75		\$4,797.57	\$10,261.25	
	Billable	Billed	Billable WIF	5				
:	\$10,261.25	\$0.00	\$10,261.25	5.				
	100.0 %	0.0 %	100.0 %	מ				
	(GRAND TOTAL SERVICES:	62.7 5	62.7 5		\$ 4,797.5 7	\$10,261.25	
	G	RAND TOTAL EXPENSES:		And g	•	\$0.00	\$0.04	
	GRAND TOT	AL TIME AND EXPENSES:				\$4,79 7.57	\$10,261.25	

EDesignC Incorporated

SEPTEMBER 16, 2019

LCA Architects Inc.

590 Ygnacio Valley Road, Suite 310, Walnut Creek. CA 94596 d 925.940.2218 m 925.357.7610 jwilfiams@lea-architects.com

ATTENTION:

Joel Williams

SUBJECT:

OUSD Fremont High School - 4610 Foothill Blvd, Oakland, CA 94601

ADD SERVICE #03 - MPOE Changes

SCOPE OF WORK OUTLINE:

1. Meeting on-site to review existing conditions and evaluate possible changes.

2. Revise site plans for INC 3 and INC 4 to show changes of MPOE and low voltage routing.

SCHEDULE & COMPENSATION BREAKDOWN:

Fixed Fee shall be billed at \$1,800. Work outside of scope noted above will not be completed without written authorization. Tentative schedule is estimated – delays from city agencies, owner, architect or client may exceed time noted. Schedule is based on updates of models and backgrounds being provided from the client to EDesignC no later than 3 weeks prior to the agreed upon deadline.

Contract History	r ees
Initial Contracted Services	\$ 440,728.00
Add Service #01	\$ 18,750.00
Add Service #02	\$ 2,700.00
Add Service #03	\$1,800.00
Project Total	\$ 463,978.00

- Invoice progress by the end of each month for work completed on this project or as submittals are completed
- Payment is due 30 days from the invoice date unless otherwise specified
- Payments not received by the due date shall bear interest at the rate of 10% per annum.

APPROVAL:

Please indicate your acceptance of this proposal by signing and dating this agreement on the space provided. Return to <u>amberial edesigne.com</u>, copying <u>adminificedesigne.com</u> when completed.

EDesignC, Inc.
Stephen Howarter, Principal PE
Date: 09/16/2019

LCA Architects
Joel Williams

Date: ______



EXHIBIT C

DSA File DSA Appl. DSA P.T.N.

1-H8 # 01-116833 # 61259 - 377

Date:

June 13, 2019

Bulletin 2-027

Project:

Fremont High School Modernization & New Construction

Increment #1 School Entry

4610 Foothill Blvd., Oakland Ca. 94601

Owner:

Oakland Unified School District

DISTRIBUTION

X Owner
X Contractor
X Inspector
DSA

THIS IS NOT A CHANGE ORDER

Please submit an itemized quotation for changes in the Contract Sum and/or Time incidental to proposed modifications to the Contract Document described herein.

ACTION

You are authorized to proceed with this work at no increase in price.

X The District has authorized you to proceed with this work.

____ Submit your cost for revised work.

Submit your credit for revised work.

You are not authorized to proceed with this work until DSA approval.

DESCRIPTION

Summary:

This Bulletin documents as-built electrical site utility routing as communicated to us by CFJV, as well adjusting requirements to coordinate with Bulletin 3-002 related to the new MPoE in Bidg B.

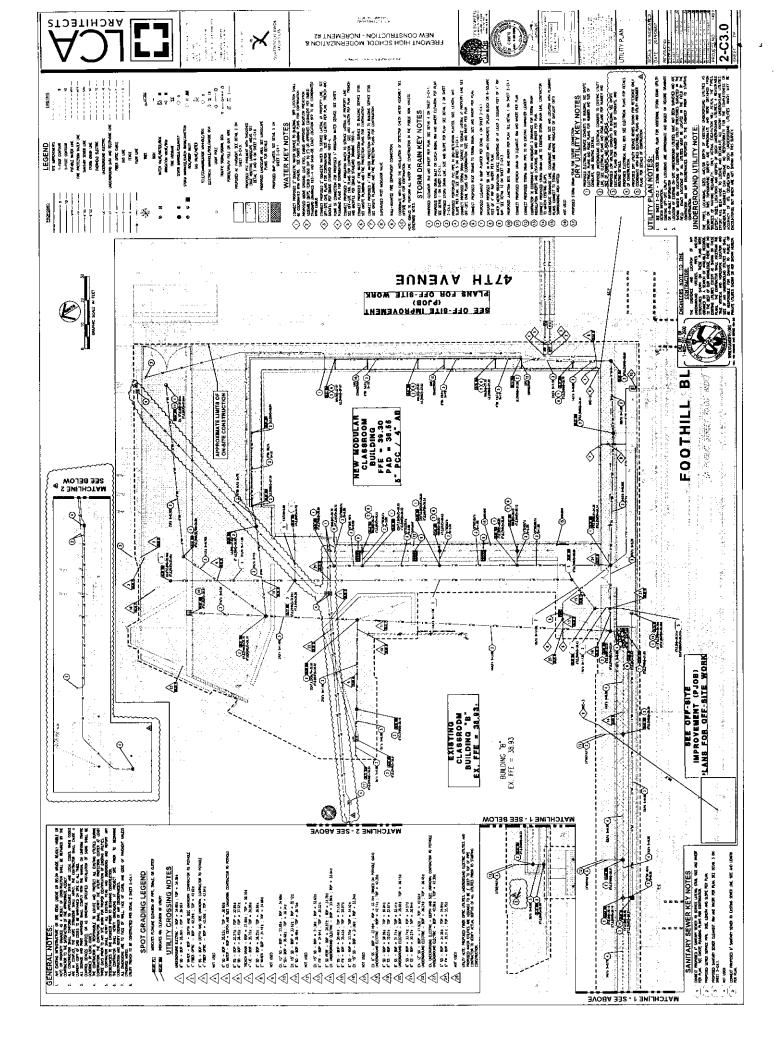
ATTACHMENTS

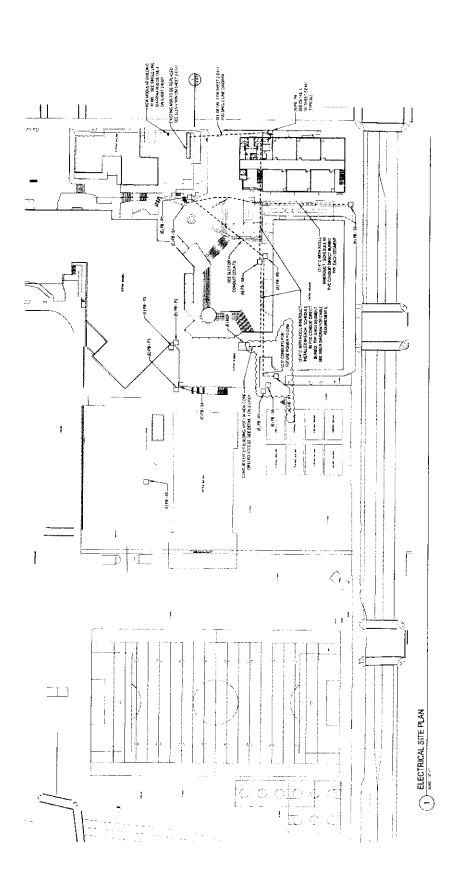
- 2-C3.0 30 X 42 Dated 6/07/19
- 2-E100 30 X 42 Dated 6/07/19

End of Bulletin 2-027 narrative.

BY: Joel Williams

6/13/2019

















SCALE
DATE Amendation
REVERONS
INA Secretary
PULPER CONTROL OF THE PROPERTY OF



DSA File DSA Appl. DSA P.T.N. # 1-H8 # 01-116833 # 61259 - 377

Date:

June 13, 2019

Bulletin 3-002

Project:

Fremont High School Modernization & New Construction

Increment #1 School Entry

4610 Foothill Blvd., Oakland Ca. 94601

Owner:

Oakland Unified School District

DISTRIBUTION

X Owner
X Contractor
Inspector
DSA

THIS IS NOT A CHANGE ORDER

Please submit an itemized quotation for changes in the Contract Sum and/or Time incidental to proposed modifications to the Contract Document described herein.

ACTION

\ /	authorized	1	2016	44. * -				
YOURSE	al ithorized	TO DECCARA	WITH	TDIE	WOLK 3	T DO IDO	reace in	Drice
Jou ale	auti onzou	TO DIOCOGA	77111	นแง	WOIN G		Casc III	D 100.

X The District has authorized you to proceed with this work.

x Submit your cost for revised work.

Submit your credit for revised work.

You are not authorized to proceed with this work until DSA approval.

DESCRIPTION

Summary:

This Bulletin provides a complete set of compiled civil drawings and two electrical drawings to document the OUSD request to turn the ground floor IT room into the Campus MPoE. Reivisions include new drops from a joint pole along Foothill Bldg to provide internet service for the campus, coordination with site utility connections to the other projects (Inc 2 and 4), and new pathways under the slab of Bldg B to accommodate the new use.

ATTACHMENTS

- Civil Series (30 X 42 Dated 6/07/19): 3-C0.1, 3-C0.2, 3-C1.0, 3-C2.0, 3-C3.0, 3-C5.0, 3-C6.0, 3-C7.0
- Electrical drawings (30 x 42, Dated 5/22/19): 3-E2.10, 3-LV3.00

End of Bulletin 3-002 narrative.

BY: Joel Williams

6/13/2019











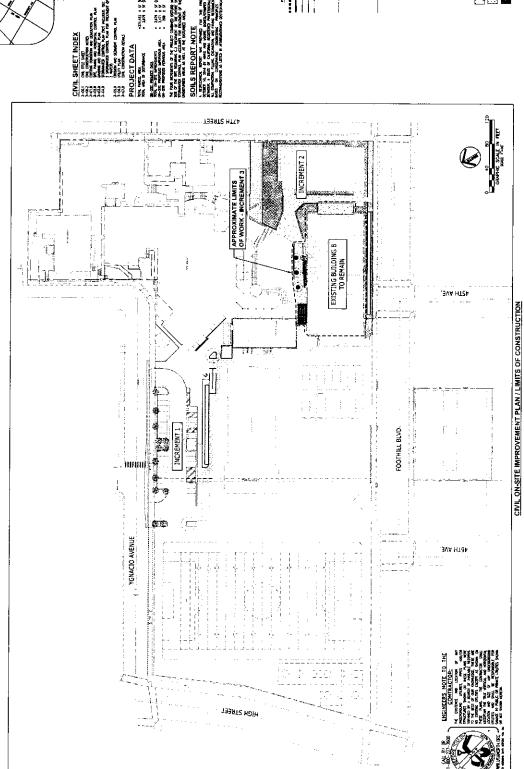
CAMPUS RENOVATIONS - INCREMENT 3

FREMONT HIGH SCHOOL

4610 FOOTHILL BOULEVARD | OAKLAND, CALIFORNIA 94601

CIVIL CONSTRUCTION DOCUMENTS































.,-00.9%	25 842
ODERNIZATION	DC 8 W
NATRUCTION - INCREMENT #3:	
HIGH SCHOOF WODEBUILDIN	TNOM3

CONTRICTOR FORM		FRUIZATION - INGREMENT #3: RRUCTION - INGREMENT #3:
C.	1	. Tel 1-1 s
	CONTRIBUTION OF THE PROPERTY O	Appendicts

A. Property and Comments of the Comments of th
G & MODERNIZATION
EW CONSTRUCTION - INCREMENT #3:
MONT HIGH SCHOOL MODERNIZATION
Charles and an expectable and the monthly





1	State of the state	A Company of the Comp	11.01.01.01	٠
_				

Manager State of the	man A man Day of the control of the	***************************************	⊹ ⊀	COUNTRY (CAST INDEX)	

A CONTROL OF THE CONT
--



	And the Republic	A CONTRACTOR	A property of the control of the con	 T. Despitation









OMNINCIN TO KEEP PRINCIPLE OF JACKET SPILE CLEAR OF DEBIGE AND SEEDENT ALL CHEM OF DEBIGE AND SEEDENT ALL CHEM OF DEBIGE WAS SPILE OF LEGS TO CHEM OF DEBIGE AND ALL CHEM OF DEBIGE AND AND THE PROPERTY OPERITY, MICHORITY TO BE USED AS MICESSAM OF THE COMPLETEN TO COMPRETE SHALL OF THE PROPERTY THE SHALL OF THE PROPERTY THE SHALL OF THE PROPERTY THE PROPERTY

BEST MANAGEMENT PRACTICES NOTES; or Pract and of General integers say due to terminate to est where the present in the state of the terminate of the where the state is the state of the s DOWN ROTHER WANTSWALE OF CONSTRUCTOR EQUIPMENT, PROPRIET CONTAIN AND PROOF GROOT AND CLEA FRICH IMMERIALS RECOMMENDED ON LZE, STOWAGE, NO DESTRAK OF CHEMICH, PRICED BE CONFINCED. CONDUCTORIOS OF DECIMEDS CONTRACES OF PUBLS AND GRAPP ENERGY. See See Control Control (National Part out See

DOOR IN CONTINUE YOU ST WAY, SECURI MACK ON REQUIREMENT OF CONTINUES OF THE SECURIOR OF THE SE

The process of the country of the co

AND THE CONTROL OF THE CONTROL OT THE CONTROL OF THE CONTROL OF THE CONTROL OF THE CONTROL OF TH ORGANISTICS CHARGE OF A DESCRIPTION OF A

THE IN (2015) SECURITY STATE SECULDING MESS, MITS, BOLT, WORLD, GLASS, AND THE OPERATORS SHALL BE GLASS SHALL BE GLASS AND THE PROPOSETY CONTINUES AT A METHAL OF GREAT ACCOUNTY. THE RECOLUMN. INDERGROUND FIRE SERVICE GENERAL NOTES: IL I MININA, THE PROACH WINDOWS WILL WORKE FOUR WINDOWS DEBNG NO PROFILE TO RE-TOTAL IN BANK LODS MADE TO PROOF TO AN ENDER, NO DEST FINE TOTAL TOWNS WITH TAKE STREET, STOWN OWN SYSTEM NO DELICE.

ROSION & SEDIMENT CONTROL NOTES:

CONTRACTOR SHIP, IE RESPONDED TO ADMIN OR REPLACE ARY COSTING MAINTAINES OR ACCIDING THAT ARE DAMED.

THE CONTRICTOR SHALL CONDUCT HEAPTH TOOK SO AS AND TO HUMBTON HIM OR HANDEN THE PROPERTY OF CONFILENCE OF WORK GATHE PROPERTY OF OTHER COMMUNICIONS.

ENGINEER'S CONSTRUCTION NOTES: The comments save lists an employer heaft with the focal are the confinents are star from where of straines. CONTROLLS SAIL POST DECEMBER TILEMENT MANERS ON THE STEET FOR MILLS YORK, MANAGED, POLICE, UTLEY LOCAL COMPANYS AND PRE DEPREDED AT ALL THES. AL UNEVENESS SHOWN ARE TO THE FACE OF CAME, DICK OF PRODUCT, FACE OF WALL, ALL DACK SHOWN HE TO THE FACE OF CAME, LIMITES CHEEPING MOTEO.

A 24 (2014) SICKALAZI, THE COPTH OF CONCY ONEY WIRTS PONT, BUILD LESS THAN 2 JK PT. PRINCIP MEDAWAGE, DOMEST, AND SWILL BE BARRO A MININKA OF 3 FT. UNDER DEVENING SEL-TR. N. (2014) ACI OLIO 2.1 ALL PINNG AD ATROCED APPROPRIEDS MARKETS TO TISTIA WITHIN TESSER SHILL E PRESENCIALE TUSING AND TISTIAN AND WESTERN SHILL OF PRESENCIAL TUSING AND TISTIAN AND WESTERN SHILL OF THE WASHING THE TISTIAN AND THE TIS DESCRIPTION ESTS SOLDS & MIC 1979%, INC. APIS, AR. CAMPS, 30, INC. ANY LINES MIC B. I The contract of the cont

WIN SE (2016) SC FOLOS THE MEDILINE COMMUNICA SMALL ME NESMONSELE FOR COMPLETING MEDILINE THE COMPLETING SMALL AND THE CONTEXTURES, SMALL ETTER 21 (2015) SECURE 1.4 WESTERE PROSESSE. MINUST BLOCKS SPIKE BE PLACES SO DAIT THE LONES ME ACCESSIVE TO MEDINE. PR 24 (2013) SEC. (10.5), FLI. TEES, PRUSC, OPEN, REDGETSE, MANGES, MANGES AND PROSPERED AND IN TRANSPORT OF MANGES OF MANGES OF ACCORDANCE OF MANGES OF ACCORDANCE OF MANGES OF ACCORDANCE OF MANGES. THE REAL CHANGES TO THE STATE OF THE STATE O

A SE (SAN) EXCHALLE INSTINUENT PPPE INTO THE MATCH SPIPEY IN NE SYSTEM PRICE. A CHARLES OF THE MATCH SPIPEY IN SECURITY IN SINCE A CHARLES OF THE MATCH SPIPEY IN SECURITY IN SINCE A CHARLES OF THE MATCH SPIPEY IN SINCE IN SINCE A CHARLES OF THE MATCH SPIPEY IN SINCE IN SINCE A CHARLES OF THE MATCH SPIPEY IN SINCE IN SINCE A CHARLES OF THE MATCH SPIPEY IN SINCE IN SINCE A CHARLES OF THE MATCH SPIPEY IN SINCE IN SINCE A CHARLES OF THE MATCH SPIPEY IN SINCE IN SINCE A CHARLES OF THE MATCH SPIPEY IN SINCE IN SINCE A CHARLES OF THE MATCH SPIPEY IN SINCE A CHARLES OF THE SINCE A CHARLES OF THE MATCH SPIPEY IN SINCE A CHARLES OF THE MATCH SPIPEY IN SINCE A CHARLES OF THE SINCE A CHARLES OF THE MATCH SPIPEY IN SINCE A CHARLES OF THE WITH QUESTILLING IS COMPLIED. THE PROJECT APPLICATE THAT CLIME THE STORE DAMP SYSTEM OF MET COMPLIED. IN DEMONS SHALL COOLED DURING THE WITH DECEMBER SEASON (LOTTORINE) TO THOSIGN APPLY 15) AND TO SPECIFICALLY ARTHORISED IN WHENCE FING MEASURE STRAIGS DIVISION. NAMES OF CONTROL DATE OF THE CHARGE MORNEY AND STANDER CONTROL FOR THE WAY DAYS SO WE WILL BE A THOUGH TO THE WORKEN OF WAY THE FORCES! PRODUCTOR CHARGES SHOW AS THE MANUAL CONTRICTOR TO LIE ALL MASSARS METENEYS PRODUCT SHOWN, IN THE THE MANUAL CHARGES TO THE STR.

APPRINCIPATION CONTROL CONTEST MEST BE IN PLACE DARWEN THE ARONE SEATED FUSION.
OLIVA COST MED AND SET WITH EXCR. NOW ON AS DIRECTED BY THE SEE ARE/PLACE, WERNES
WHICH CONTROL CONTRO DEFINITION CONTINUES SHOWN ON THE WATER POLITICAL EXPRESSION OF MALE DEFINITION OF MALE D ONCO JATO, AUGUST ID SLATS NEST DOBE JAVY 1938 PRE TOP OF BLOKE AT CONCUSOR OF SCHOOL SATERANDE OF WEST WEST AS IN FOREIGN OF JAVA. ALL LOOK SOL, HAS DEBKS, THICK MAY ONCINE A POTIDITIK, HAZARD TO GITTET PROPRETTY, INNAL REPROPUNDED HIS HE SHE.

12. CCSTRG BASIC SAULI IN DIAIGO DE PLARED DIVI WITHER 13 HOURS ATTRE ELCH RANSTRAL SAT HIT CORRES DALLI IN REJOCID AND HREPITALY DEPONDED OF MEDI STORAGE EXPLICIT EN MET. 13. DE ANCENDIT OF AUTHORITOR TOMES TO REDUX DOUBLY WINNES DE SIT SMALL AC LETT TO THE DESCRIPTION OF THE PELD EMBRERS AND EXPRINCEDS. 14. EPOSON HAI STANDT COMPOL MICORES WILL BE RHANDED AT ALL THALK IF DICHAED RECEIVED IN THE THALK IF DICHAED RECEIVED IN SPECIFICAL MERITINAL MICORDAY, MICORAED WILL SE HOSFILED. Medic setty and twelfte content, swell, fit monetid in accessment with the content are state sounded, and settlement of processing and a specific or in second industriality. Swelling the specific or in the content of the specific or in the COMPACION NETO RECHIE ANY COLLUCE TO PROPERTY CONTRACTION COLLUCES DIMAGES PROPERTY SIMIL. RETRIEND TO ESSENG CONDITIONS AT a window. PROFITO RECEIVED CONSTRUCTION, DOMINACION, NO PILLO ACRIP ALL EXSTING SVE TRAILARS AND INDUITS, AND OPPOST ALL DISCREMANDES TO EXCHAUSE

DOM, GETURNO, DESIGNADO, DESIGNADO DE LOME TIMA SEDO (1) DANS DIME, NARRA MANAMEN (ACCIONADO DE GARDA COMPIN, MEDURES, AI TRE, DESIGNA OF THE DEPTING SER CONTINUES, DEL CONTINUES PART, AREA DESIGNADO. and all, Publication and the Record of Law words of Law and the first and the Law and the NGINEER'S SITE NOTES: N tocket out, and a tromback out in common wine, small chooses, scored on recognistion with recursor or required to the locate year, or the locates year, and expenses year.

OF CHARTS AND APPLICABLY ACTOR ACT APPLICATION TO CONSTRUCTOR, ANY AUTOMOS OF THE WASHINGTON TOWN THEY THANK THE WASHINGTON TO THE WASHINGTON THE WASH REMON, NO REPLACEMENT COMPITES ARE APPROXIMENT. HE TOUCH LIGHTON OF REMONE LIBERS AND APPROXIMENT HE RECEIVE HOUR TO HE STAFF OF DEPRENCIPE HOUR TO HE STAFF OF DEPRENCIPE HOUR TO HE STAFF OF DEPRENCIPE HOUR TO HE STAFF OF THE MANAGEMENT OF THE NAME OF THE STAFF OF THE MANAGEMENT OF INTERPRETATION OF THE CONTROL DOCUMENTS SHALL CHAIR SHALL BE CONSTRUCTED TO SECRETARIAN TO THE CONTROL THE DICKETS AND THE CONTROL OF SECRETARIAN SHALL SHAL AND STATE OF THE COUNTY, DO NOT DESCRIBE SHALL MIT, IN JATE WAY, ROLLING THE WAY SHALLING TO THE WAY SHALLING TO THE WAY THE WAY SHALLING TO THE WAY T

MANAGER AND CONTINUED INTO THE A CONTINUED IN CONTINUED IN ADDITIONAL TON SECOND IN CONTINUED ONLY CONTINUED IN SOME THE AND THE CONTINUED IN THE PROPERTY OF THE PROPERTY OF

16. CUTTANS APPROPRIATE THE MAST HE REQUESIONS OF THE SPECIATIONS CONTINUED TO THE CONSTRUCTION DETAILS ON AN EXMANDED PRODUCT APPROVED BY THE OWNERS METHORS FOR

HE CHESTATOR DESIGNATION OF MACHINES IN CORRECT SHIP STATES DESIGNATION OF MACHINES IN COLOR SET SHAPE SHIP STATES OF MACHINES AND COLOR SET SHAPE SHA THE TOTAL CONTROL OF THE DESTROY ACTIVITY TO THE DESTROY OF THE DESTRUCTION OF THE DESTRU

HE WITH THE WORLD BEING BEING BEING BOOK CONTINUED IN DANDERS.

17. ALL DRIEDER AND EXPANSIONED CONTINUED SHALL CLARITHE TO THE LATEST MIZALATING FOR THE DESTRUCT, COUNTY AND SHALL.

HE CONTRATOR SHALL BE RESPONSIBLE TO GRIMM ALL REDARDS CONSTRUCTOR FEMALS AND BORDS Many in Constructor Shall be responsible to grimm all redards constructor femals and bords HE EDITIONAL FAIL FAIR ASSAULT IN THE AND STEED IN IN THIS ONE COPY OF THE EDITIONAL CONTRACT AND STATES OF ADMINISTRATION OF AN ADMINISTRATION OF ADMINISTRATION OF AN ADMINISTRATION OF ADMINI He continuous shall reduce a continuous continuous present to the continuous product to the continuous (t) says of costs of special points.

Is comes of completer, exactly and describe that he hardly and the action of scene to the whole and exactly in fixed definity from the terms action. SOMECIA SHE TOMOLOW: CREEK CONTRIBUTE OF MENTERIAL, DAY, LANGEAR PROFILIAL, MEY AN OTHER THANK THANK TO CONDICATE OF DOMESTIC ONES WO BIOGEST SHELL IS CONTRIBED A SEE DESCRIPTION FROM TO CONDICATE CLASSINGTICS.

THE CONTRACTOR SHALL KNOW ACCOUNTS SAY WHICH IS WITHIN A OF THE UP OF THE

MARKE TO HERAL ENTWICK ON MARKING ALL BROSON CONTRICE MICRORISES WILL RESULT CONTINUOUS EDITO STREETS WILL SAFE SAFE SOME OFFICE STREETS.

A COPY OF ALL APPROXID PERMITS AND PLANS SHALL BE AMBRIAND ON SITE FOR THE CLARATIC CONSTRUCTION

THE CONTROL OF THE LEGISLATION OF THE CONTROL OF TH

MATCHITTO ATTEN THE ESTABLISHMENT OF CONSTRUCTION DISTRICTMENTS ALL PURHETES CONTINUE (MATCH SOUTH OF MESTAL PROPERTY).

Control but a Control to the Control

IN COMPACTOR SHALL NOT THE EXEMPLE OF ANY ARMYDE TROOP OF DESIGNATION OF THE PARK CO.
SPECIFICATION OF THE TOTAL WAY TO EXEMPLE THE APPROXIMATION OF DESIGNATION OF SECTION AND THE PARK CO.
SPECIFICATION OF THE TOTAL OF THE PARK CO.
SPECIFICATION OF THE PARK CO.
SPECIFICATION

17. He combacts shall worken an en-last back Los of ALL worthward of frozen an Stander combact accounts to shall find model the modelston of ALL habit. ALL compacts shall became ALL HOSELE/Chamach Tomes the STI WE FIRST OF ONE ADDRESS To preced Stander Houses does half, subject, subject,

THE CONTROL SHALL CARRY WITH ALL CARRY LAWS STATEMENT AND REPORT OF LAWS OF THE CONTROL SHALL SH

AL SIE 1979 WHI, IN CONTINUES AT (JOS), LARTS ENTER ALESTINES ACCESSION TO SEE AN NGINEER'S ACCESSIBILITY NOTES:

Auges ARE (OTHOLD AS ANY WATHAY SECHES SCHOOLS TO BLUE use 1:17 (1.337) AND SOME, INFE.
A WARANA WITH OF 1 ATTES AND A MARKED TOOLS OF O'R X. WANN'S DESTITING NO MARKED
ACTINIC DAMES SHALL NOW EMPERITABLE TO WE SUSCEPLE SHARL DESTINE TO SOME SHALL DESTINE TO SOME SHALL DESTINE AND ADMINISTRATION TO SOME SHALL DESTINE AND ADMINISTRATION OF A MARKED SHALL DESTINE AND ADMINISTRATION OF A MARKED BETWEEN THE TOTAL SHALL DESTINE AND ADMINISTRATION OF A MARKED BETWEEN THE A TATTY) 211 OF 160% Delector of CEDOS JON TIMES SAFER

MUNICHOUSE-NLOP DE JAN 1945 OF PAUS SOUL ES 21, 141 ACCESSARE PRINCES SPAES AND LINCOLD EMISS SOULL HAVE A GROUND SLOPE OF ES IN JATE PRECIDIA. "COMMENDATION OF THE STATE AND ADDRESS OF THE STATE OF TH


AL PARON REPORTOR SOIS SALE WAS EXCEDSED THAT AFTITUME SECTION. ALL UNITS SALE SALE LANT DALING, ALL UNITS SALES SALE LANT DALING. ENGINEER'S SIGNAGE AND STRIPING NOTES: ALL SIDES DALL IN MOUNTED WITH WATEL-ACCEPTANT INACOMAN,

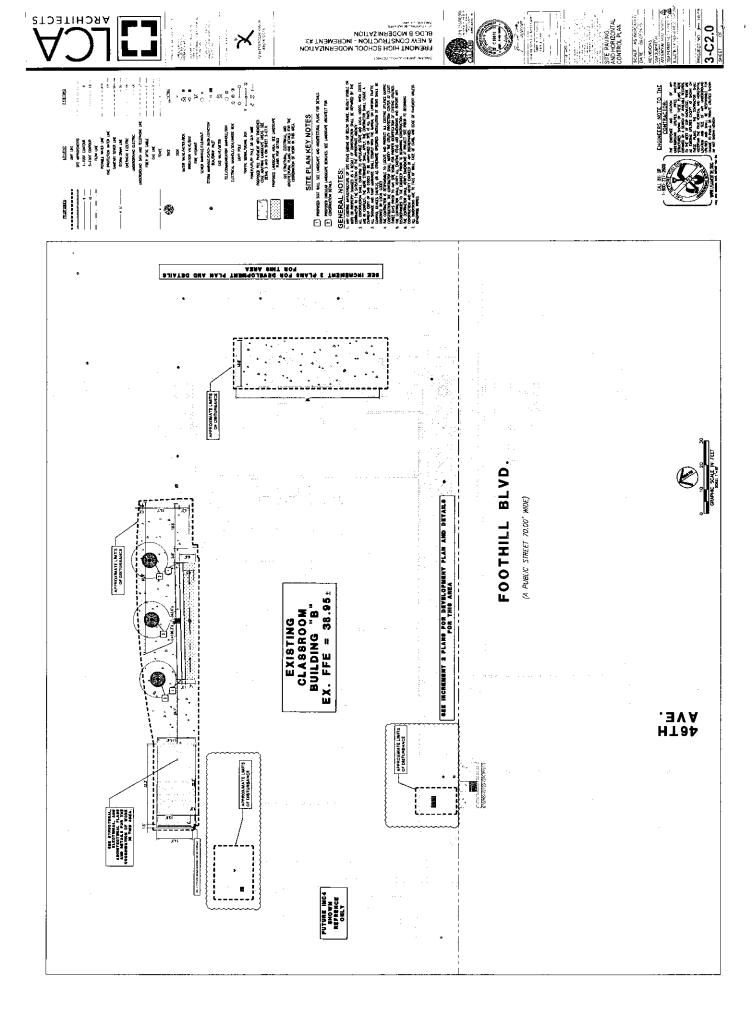
NOTICE SHALL BE MAINTED SO THAT THE ENTITLE OF THE THOSE IS AT LOCA ? FIELD FOR THE PRODUCT OF THE THOSE THOSE THOSE THE THOSE SESSION OF THE PARTY OF GLAMMER SHALL BE PROMED INCH CARE INC. TO EDGE OF

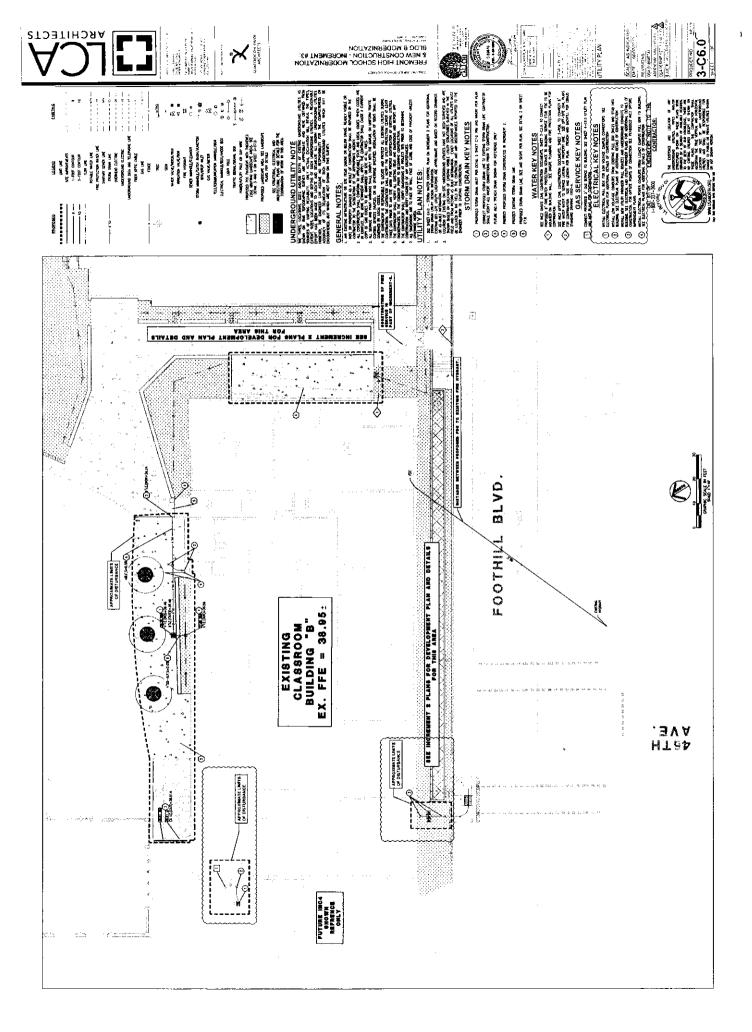
AL ORANDO STRIPAG AND PAROPER LAVORES, SPIRE IR THEMOMOSTIC UNIOS DIFFERENCES PRICES. PETERS PETERS

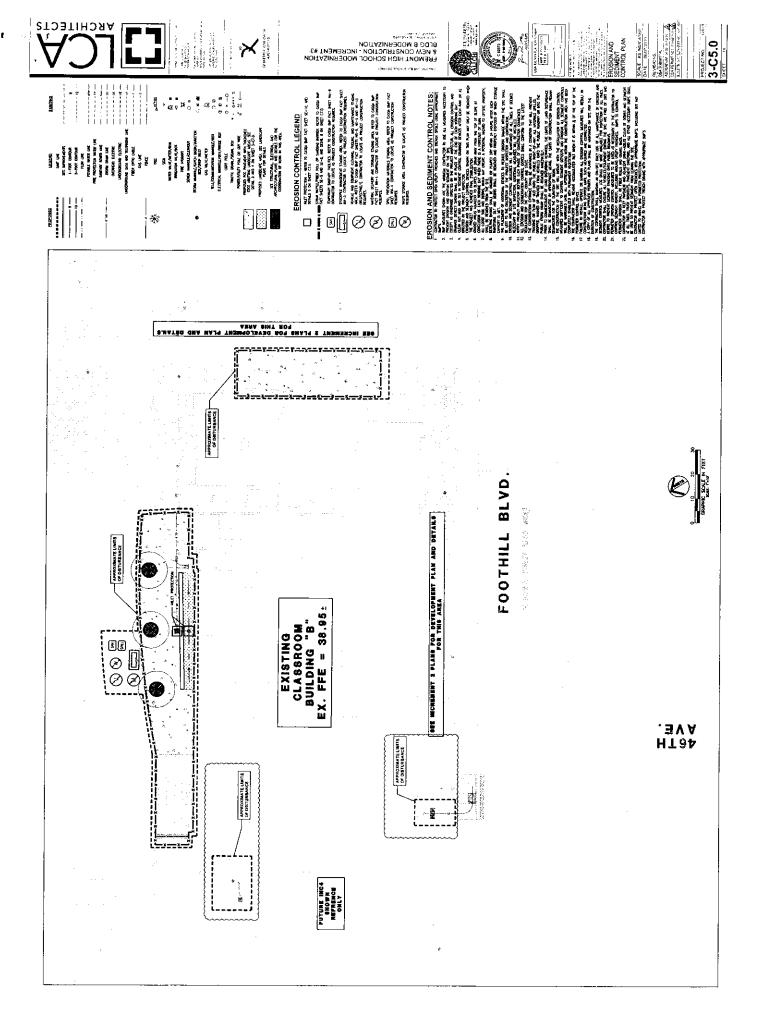
PROJECT SPECIFICATION NOTE:

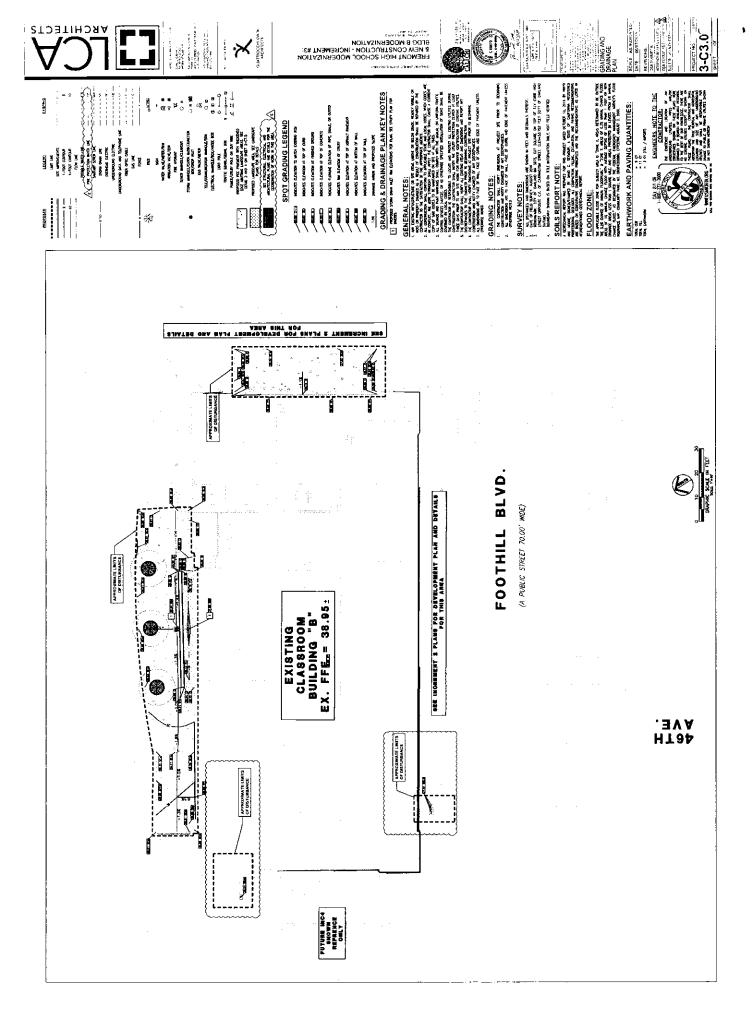
NAIL GROWN WID G. NOT NOT UP OF THE TOWN THE TOWN TO SERVICE OF THE TOWN THE TOWN













DSA File # 1-H8
DSA Appl. # 01-11
DSA P.T.N. # 6125

01-116833 # 61259 - 377

Bulletin 4-016 Date: July 2, 2019 Project: Fremont High School Modernization & New Construction DISTRIBUTION Increment #4 4610 Foothill Blvd., Oakland Ca. 94601 Owner Contractor Oakland Unified School District Inspector DSA THIS IS NOT A CHANGE ORDER Please submit an itemized quotation for changes in the Contract Sum and/or Time incidental to proposed modifications to the Contract Document described herein. **ACTION** You are authorized to proceed with this work at no increase in price. The District has authorized you to proceed with this work. Submit your cost for revised work. Submit your credit for revised work. You are not authorized to proceed with this work until DSA approval. DESCRIPTION Summary: This bulletin provides site electrical plan w/ revisions for power & signal to stadium scoreboard and clarification of pathways to IDF in Wellness Clinic.

4-E1.00

ATTACHMENTS

BY: Joel Williams 7/2/19

116833 BULLETIN #4-016

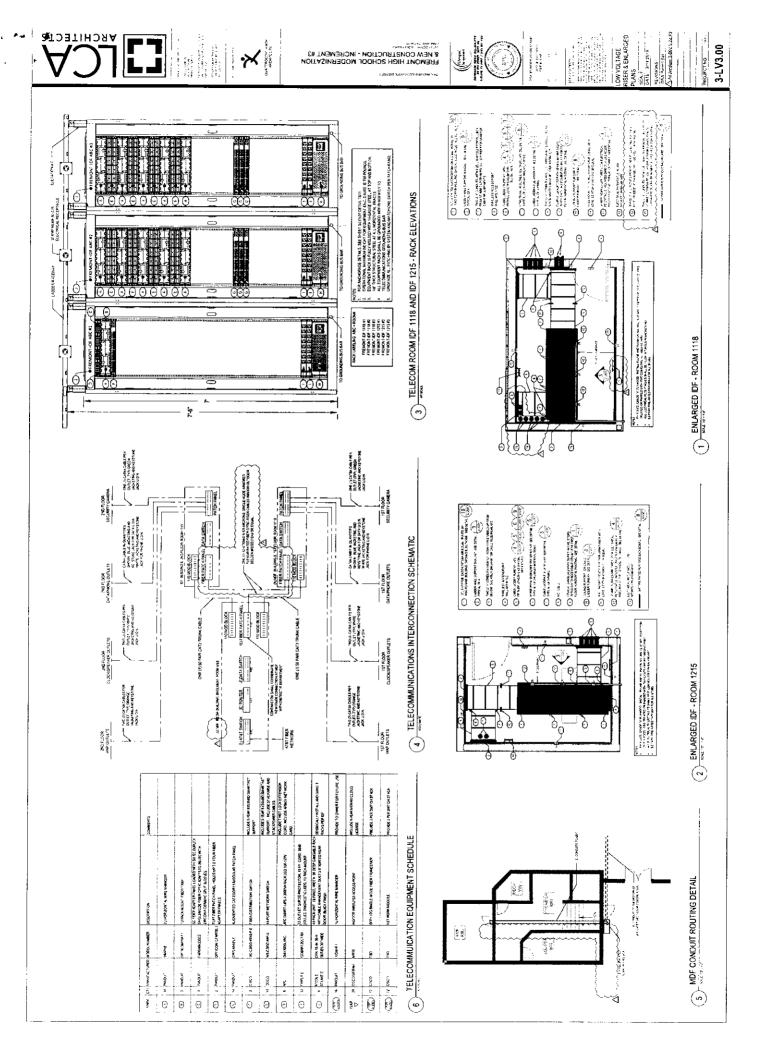
LCA #14019 1-0. 7 / F05

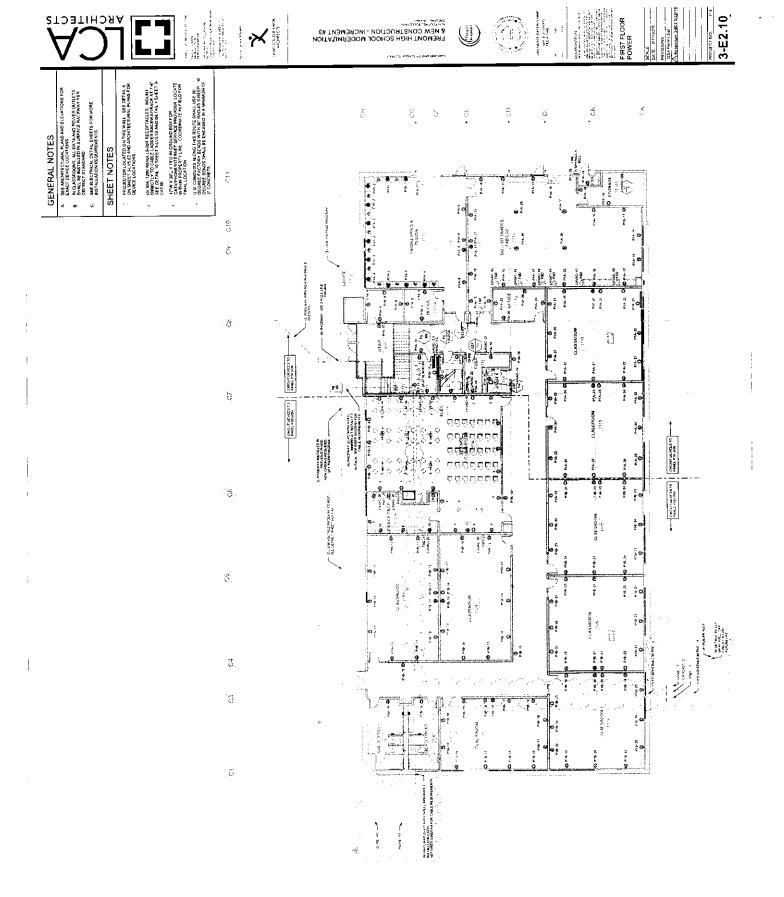
page **1** of 1

PREMONT HIGH SCHOOL MODERNIZATION & MEW CONSTRUCTION - INCREMENT #4

ARCHITECTS











December 19, 2019

Tadashi Nakadegawa, Director of Facilities Oakland Unified School District 955 High Street, Oakland, CA 94601 510-535-7038 tadashi.nakadegawa@ousd.org

RE: Fremont High School / OUSD Project Site #302
Building C (Media and Library) Renovation

Dear Mr. Nakadegawa,

Thank you for the opportunity to submit a fee proposal for professional design services as follows.

1. Introduction

Background

In 2017 at the request of OUSD, ZFA Structural Engineers reviewed the Increment 1 drawings and calculations from the work completed at Fremont High School under DSA App #01-116833, as well as the renovation drawings of Building C dated January 28, 1976. ZFA issued a letter on October 27, 2017 recommending that,

"a seismic evaluation of the building be completed to determine what additional work could be performed to enhance the seismic performance of the building. At a minimum, we strongly recommend that the anchorage of the wood roof, horizontal steel bracing and wood trusses to the existing concrete walls be evaluated and strengthened if required to meet a Life Safety performance level. Although seismic strengthening or entire building retrofit is not required from a regulatory standpoint, we recommend that strategic strengthening be completed as part of the proposed renovations.

LCA ARCHITECTS

590 Ygnacio Valley Road Suite 310 Walnut Creek, CA 94596 **T** 925.944.1626

1970 Broadway Suite 800 Oakland, CA 94612 **T** 510.272:1060 We also strongly recommend that the deteriorated façade condition be mitigated, if it has not already been completed."

LCA Architects and KPW Structural Engineers were authorized in February of 2018 to perform the recommended seismic analysis and façade retrofit through Amendment No. 1 to the Architectural Services Agreement dated April 13, 2016.

KPW performed the structural evaluation of the roof diaphragm, which included review of historical drawings, observation of existing conditions including selective demolition at key structural connections and performed ASCE 41-13 Tier 1 and limited Tier 2 evaluations of the building. On July 12, 2019 KPW issued their report concluding that the existing conditions are adequate for the life safety performance objective.

"As such, we recommend that additional seismic strengthening of the roof diaphragm is not required. Rehabilitation of the deteriorating cast-stone [façade] is still recommended."

While the structural analysis was being performed, LCA Architects collaborated with OUSD staff including Huy Hoang, Paul Orr, and JaQuan Cornish to understand the programming requirements and refine the scope of work to be associated with the renovation project. This included studying the possibility of renovating the academic courtyard as part of the project. Conceptual renderings of the courtyard and a 100% Schematic Design package for the library building renovation was provided to OUSD on August 2, 2019 which included the façade cladding retrofit along with other proposed exterior and interior upgrades that had been discussed with OUSD.

As directed verbally by Paul Orr, and at the request of Tadashi Nakadegawa, in October 2019 LCA began to study two other options for the style of exterior upgrades for the building. This work was intended to clarify where on the spectrum between historic and modern the renovation would fall. However, on November 25, 2019 LCA received new direction from Paul Orr via email to proceed with work based on the design from the SD package.

Summary

The scope of work associated with Amendment No. 1 has been significantly altered at the request of OUSD and as a result of the work already performed by LCA and KPW. Consequently, this proposal is necessary to clarify the scope of work requested by OUSD and to update the associated professional services fees required to complete the work.

The project will be consolidated into a single application and permit with DSA.

2. Conceptual Scope of Work

According to email direction received on 11/25/19, it is our understanding that the following scope of work is desired by OUSD (see Exhibit 3):

Exterior Renovations

Note: It is agreed that this scope of work is to be done with current contractor on site: CFJV team.

- 1. Remove failing exterior cladding and all through bolted detailing.
- Install new GFRC or cast concrete water tables details around building, windows arches and at select other locations.
- 3. Install new plaster and accent finishes (i.e. ceramic tile, fiber cement)
- 4. Paint building exterior.
- 5. Replace all steel and ground floor wood windows/doors with new aluminum window system including appropriate
- 6. Remove existing stair on West side and provide new metal guardrails around balcony and at basement access stair.
- 7. Clay tile roof to remain as is.
- 8. Cost Estimate of 100% DD package.

1st Floor Interiors

Note: This scope of work will be performed separately by OUSD selected Contractor.

- Renovate vice principal's office or construct a new office for additional VP within existing open office area.
- Install new flooring throughout existing to match Increment 1.
- 3. Install new lighting throughout existing to match Increment 1.
- As an Add/Alt to upgrade IT throughout 1st floor offices including Data/Telephone/Intrusion/Clock/PA.
- 5. As an Add/Alt to Install new paint throughout existing, if budgeting will allow.
- As an Add/Alt to Install new ceiling grid/tile through existing. Fire alarm and mechanical system may be affected, if budgeting will allow.
- As an add/alt to partial demo of front wall @ Reception with (2) new storefront doors in curtainwall. (Need DSA Prelim to confirm acceptability without triggering formal DSA Rehabilitation process), if budgeting will allow.
- As an Add/alt to reprogram the Library/Admin building entire FA- IA systems sequencing to 2000 series to align with the balance of the project, if budgeting will allow.
- As an Add/alt to install new signage as required from the current M---- series to the 2000 series, if budgeting will allow.
- 10. Cost Estimate of 100% DD package.
- No scope to be included for 2nd floor or basement.

3. Conceptual Project Schedule

Our understanding of the project schedule is as follows:

CAHILL - Exterior Façade Renovations to be completed by November 2020

TOTAL	11	months
Close Out	1	<u>month</u>
Construction	4	months **
Bidding (concurrent with DSA)	(2	months)
DSA Review & Approval	4	months *
Construction Drawings	1	month
Design Development	1	month
Schematic Design		Performed under Amendment No. 1
Structural Analysis		Performed under Amendment No. 1
Programming		Performed under Amendment No. 1

PUBLIC BID - Interior Renovations to be completed by November 2021

Programming		Performed under Amendment No. 1
Schematic Design		Performed under Amendment No. 1
Design Development	1	months
Construction Drawings	1	months
DSA Review & Approval	4	months *
Bidding (concurrent with DSA)	(2	months)
Contract Award	2	months
Construction	7	months **
Close Out	1	<u>month</u>
TOTAL	16	months

^{*} Estimated time for DSA process based on experience with projects of similar size and complexity. Time at DSA is on estimate and may take langer, in which case all subsequent phases will adjust accordingly.

4. Conceptual Construction Budget

Our understanding of the construction budget for the conceptual scope of work defined above is as follows:

\$3,000,000.00 (2019USD)

^{**} Estimated time for construction. Duration serves as the basis far construction administration services provided by LCA Architects. If project extends langer than the stated duration, then construction administration services will be provided on an hourly fee basis (time & materials).

5. Contract Services

As defined in Exhibit A – Responsibilities & Services of Architect that is part of the Agreement for Architectural Services – Loving and Campos (LCA) Architects – Fremont High School Replacement Project approved by OUSD board on April 13, 2016 (OUSD Legislative File ID No. 16-0232)

Additional Services

Additional Services will be those services not expressly set forth above and excluded per Exhibit 1 Section 4. Additional services will not be performed without the Owner's authorization. All Additional Services will be performed on an Hourly Fee Basis per Exhibit 2, and any required additional consultants not identified in this fee proposal will be billed at their cost + 15%.

6. Conclusion & Agreement

We appreciate the opportunity to assist you with this project and look forward to being of service. Please sign a copy of this letter to initiate this agreement.

Please call me if you have any questions.

Best regards,

Carl E. Campos, CEO LCA Architects Inc. Lic. No. C10482

AGREED & ACCEPTED:

Authorized Signature Date

Please sign and return one copy of this proposal to initiate the agreement.

ATTACHMENTS:

- Exhibit 1 Project Fee Schedule (2 pages)
- Exhibit 2 LCA Hourly Fee Schedule (1 page)
- Exhibit 3 Conceptual Scope of Work (6 pages)
- Exhibit 4 Consultant Fee Proposals (6 pages)

EXHIBIT 1

1. Project Fee Schedule

Exterior Façade Renovations *

LCA Architects	Hours	Rate	Fee
1A. Programming			Amendment No. 1
1B. Structural Analysis			Amendment No. 1
1C. Schematic Design			Amendment No. 1
1D. Design Development	85	\$195	\$19,500.00
1E. Construction Documents	85	\$195	\$19,500.00
1F. DSA Approval	60	\$195	\$11,700.00
1G. Bidding *			* Included in ongoing contract
1H. Construction Administration *			* Included in ongoing contract
1J. Close Out *			* Included in ongoing contract
Architectural Fee Subtotal	230	\$195	\$44,850.00
Consultant Engineers (See EXHIBIT 4 – Consult	ant Fee Propos	als)	
D03 – Structural: KPW			\$30,000.00
D04 – MEP: EDesignC			\$6,500.00
D13 – Cost Estimator: Luster & Assoc.			\$8,550.00
Consultant Fee Subtotal			\$45,050.00
Exteriors Subtotal			\$89,900.00

^{*} Fees are reduced for Bidding, Construction Administration, and Closeout as a result of this scope of work being completed with Cahill while the work on the project associated with DSA App # 116833 is still ongoing.

Interior Renovations

LCA Architects	Hours	Rate	Fee
2A. Programming		1	Amendment No. 1
2B. Schematic Design		,	Amendment No. 1
2C. Design Development	85	\$195	\$19,500.00
2D. Construction Documents	85	\$195	\$19,500.00
2E. DSA Approval	60	\$195	\$11,700.00
2F. Bidding	40	\$195	\$7,800.00
2G. Construction Administration	320	\$195	\$62,400.00
2H. Close Out	60	\$195	\$11,700.00
Architectural Fee Subtotal	650	\$195	\$126,750.00
Consultant Engineers (See EXHIBIT 4 – Consultant Engineers (See EXHIBI	ant Fee Propos	als)	\$43,250.00
D13 – Cost Estimator: Luster & Assoc.			\$9,900.00
Consultant Fee Subtotal			\$53,150.00
Interiors Subtotal			\$179,900.00
* Project Grand Total			\$269,800.00
Reimbursables			\$20,000.00

^{*} Project grand total is based on 9% of the stated construction budget of \$3,000,000 per the Agreement for Architectural Services – Loving and Campos (LCA) Architects – Fremont High School Replacement Project approved by OUSD board on April 13, 2016 (OUSD Legislative File ID No. 16-0232)

3. Fee Schedule Notes

- A. These fees will be billed in keeping with the progress of our work and are due and payable (with no retention) within 30 days upon the client's receipt of billing invoice from LCA Architects.
- B. This fee quote is good for 30 days.
- C. Proposal based on project commencing immediately and being completed as follows:

```
Scope A – completed by November 2020
Scope B – completed by October 2021
```

- D. Reimbursables: Defined per attached Exhibit 2. | BUDGET Included in Fee
- E. <u>Additional Services</u>: Services in addition to the basic scope of work shall be provided on an hourly basis or a mutually agreed upon fixed fee. The rates and multipliers for additional services shall be per the Hourly Fee Rate Schedules attached as <u>Exhibit 2</u>.

4. Base Fee Exclusions

- Civil Engineering
- Fire Protection Systems
- Security Systems (CCTV)
- Landscape Architecture
- Acoustical Consultant
- Construction Management
- Traffic Studies
- Agency Review and Permit Fees
- Topographical & Underground Utilities Surveys
- Boundary Survey
- Title Reports
- Hazardous Material Abatement (Owner to furnish HAZMAT report and specification)
- Destructive Testing
- CHPS / LEED Certification
- Movable Furniture Selection & Procurement
- CCTV Surveillance Camera System (site & building)
- Resolution of Unforeseen Conditions
- Construction Management Software, subscription and management
- Any consultant, engineer, or discipline not specifically identified in this proposal.

EXHIBIT 2

HOURLY FEE SCHEDULE*

DESCRIPTION	HOURLY RATE
Principal	\$215.00
Associate	\$190.00 to \$215.00
Project Manager	\$195.00
Construction Manager	\$150.00 to \$185.00
Project Architect	\$135.00 to \$185.00
Quality Control Manager	\$195.00
Specifications Writer	\$195.00
Job Captain	\$115.00 to \$130.00
Designer	\$95.00 to \$175.00
CAD Tech	\$95.00 to \$140.00
Project Coordinator	\$95.00 to \$135.00
Administration/Research/Presentations	\$90.00 to \$125.00
Clerical	\$105.00
Architectural Animation – Preparation of computer generated views, renderings and simulations of architectural interiors and exteriors. Preparation of video "fly-by's," walkthrough's, and other simulations.	\$170.00/hr.
Expert Witness – Review of documents, meetings, site visits, telephone conferences, administration of the documents and materials, research, deposition, testimony, court appearances, and travel time.	\$500.00/hr.
Perspective Sketches and Renderings, Visual Simulations	On a Per Drawing Basis
Mileage (outside of the Walnut Creek area) **as adjusted by IRS guidelines	0.58/mile**

Copies, prints, CADD plots, photography, preparing and compiling .pdf sets, scanning, colored print mounting, long distance phone calls, postage, express mail, and travel outside the Walnut Creek area will be billed on a reimbursable basis: at cost plus 15%.

Overtime - If overtime is required by staff, to meet a customer's timing request, additional hourly fee charges may apply. California employment law will apply.

^{*} Effective 01/01/2019. Subject to change quarterly.

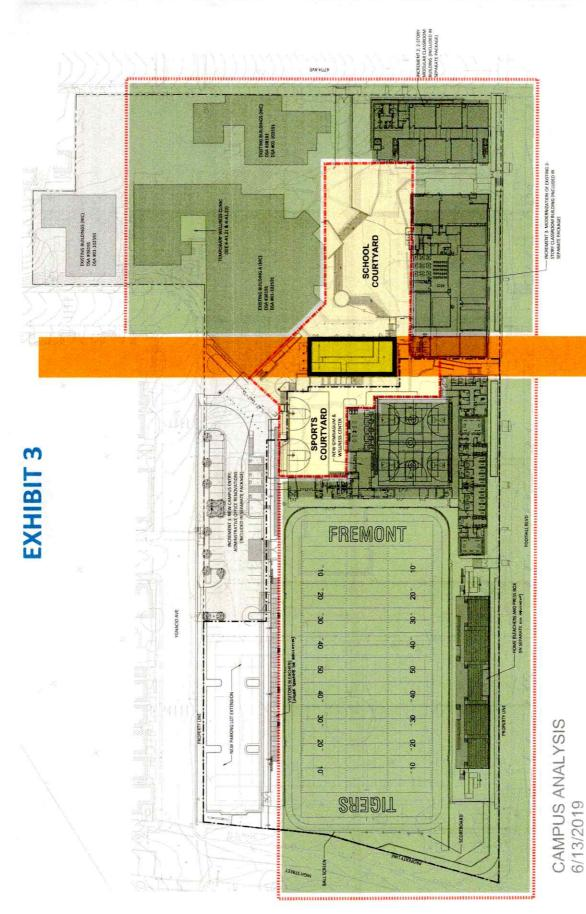
OVERALL SITE PLAN









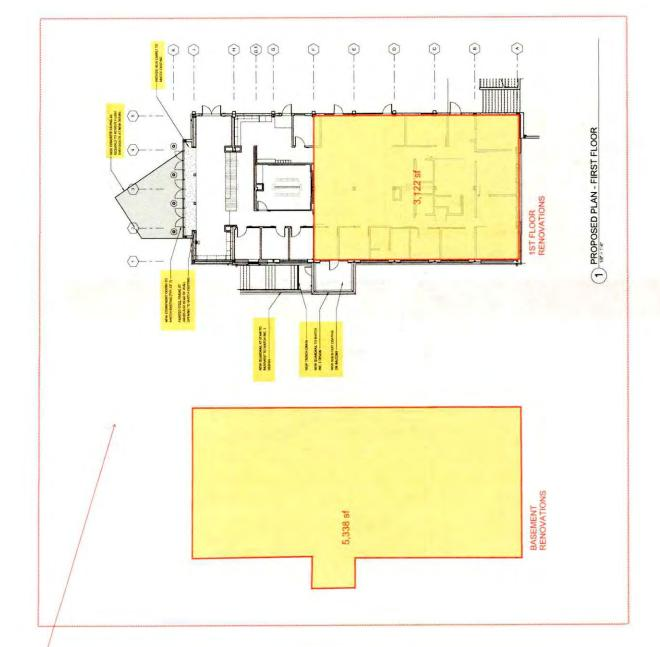


ATHLETICS

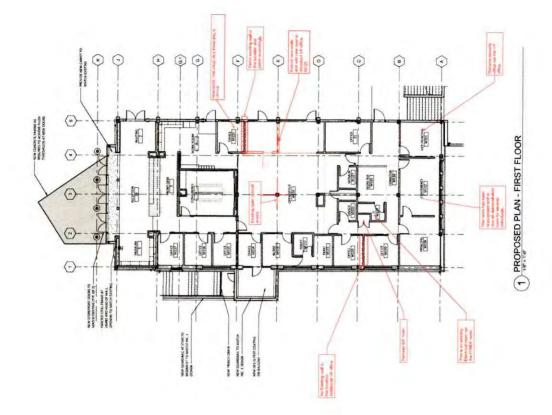
ACADEMICS

Library Building

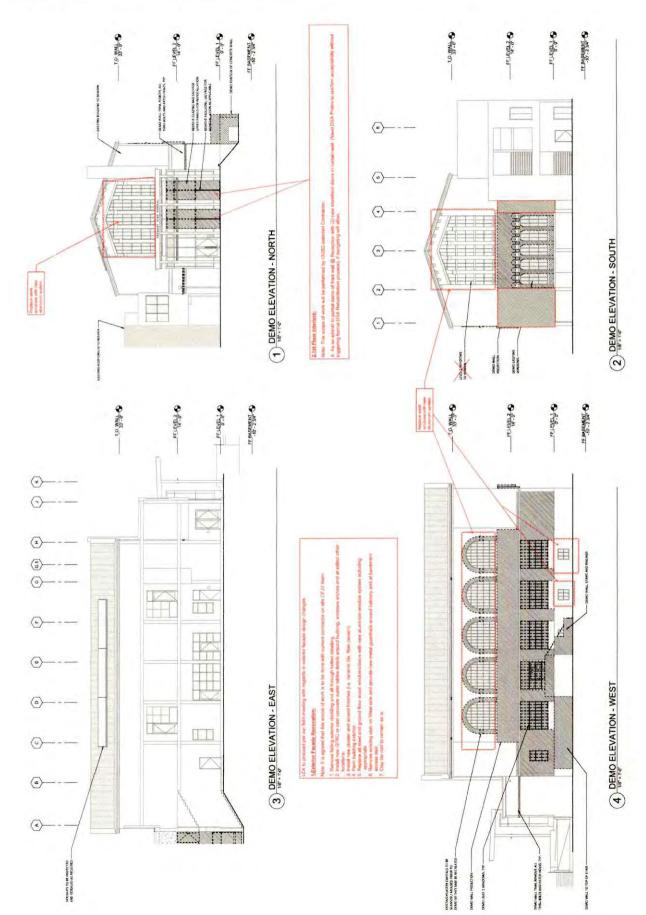
ARCHITECTS



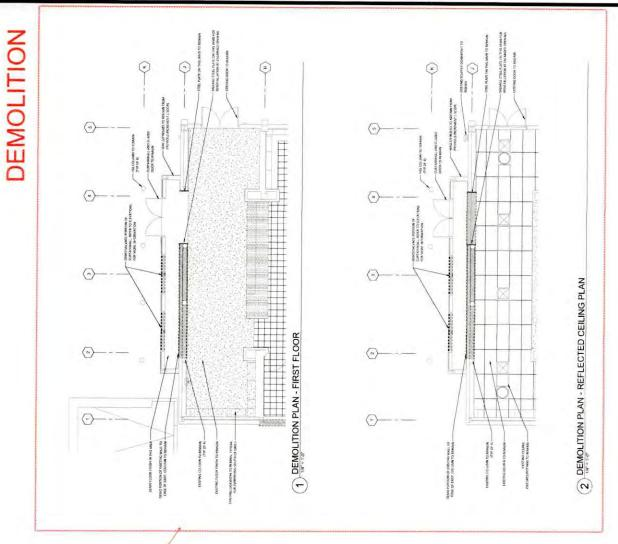
A1.01







AD1.01



This scope of work would fall under section #2 Add /Alt budget allowing. Contractor to be chosen by OUSD.

A 46W STUBERIAN COOR ENSING THE CR 2 MOVEMBER OF THE CR 3 NOW TABLE HICK COOR IN THE CR 3 HICK COOR IN THE CR 3 HICK COOR IN THE CR 3 HICK COOR IN THE CR 3

FELEVEL!

Ш

3 EXTERIOR ELEVATION - EAST

T

FE BASEMENT

FF LEVEL ?

(1) EXTERIOR ELEVATION - NORTH

WALL AND FARMED

A SALAS TO AN AL

TO WALL OF

(x)

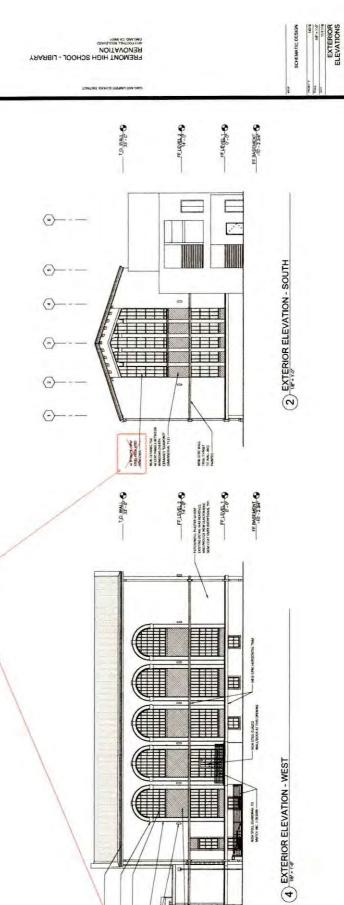
(3)

(-)

(w)

(e)

NUM COPPUS GUTTLE AND SOWNEYOUT



HH

ACTION OF A SECURITY AND SECURI

MEN CONTEN CUTTER AND DOWNSTON

NEW CENAMIC PLEACENT PRINTS
ALTWELL WINDOWS REATH
CHRAMES "DANABUR"
FORENSENAME THE

A2:01

EXHIBIT 4



September 10, 2019

Mr. Joel Williams LCA Architects 590 Ygnacio Valley Road, Suite 310 Walnut Creek, CA 94596

Project:

Fremont HS Library Renovation - ASR#1 - First and Second Floor Improvements

4610 Foothill Blvd, Oakland, CA 94601

KPW Proposal No. 19P552 KPW Project No. 19C172

Subject:

Add Service Request for Additional Structural Engineering Services

Dear Joel,

This add service request is based the additional scope of work identified in your e-mail from September 9, 2019. We understand that the district will be expanding the renovation of the library building to the first and second floors. We understand that the improvements at the first floor will include a light tenant improvement as well as a partial demo of the existing concrete wall at the reception area. The second-floor improvements include a light tenant improvement as well as new HVAC units. The work associated with the demo of the existing concrete wall will require discussions with DSA to ensure that a mandatory seismic upgrade of the entire building is not required. This will largely depend on DSA's interpretation baseline building conditions, as limited seismic strengthening was complete as part of Increment 1 of the campus modernization. This ASR assumes that discussions with DSA will be favorable (cost-effective) and that an extensive seismic upgrade of the building will not be required when removing portions of the concrete wall at the reception area.

The following scope of work is included:

- Meet with DSA to discuss proposed demo of concrete wall at the reception area and obtain concurrence on the approach.
- 2. If DSA agrees that the entire building will not be required to be seismically strengthened, then design the openings in concrete walls. A limited seismic evaluation of the building will be required to prove the alteration is incidental.
- 3. Design HVAC structural support and anchorage as required.
- 4. Check existing structure for impact due to new TI
- Review LCA's details for non-structural components associated with the TI such as ceilings, walls, etc.
- 6. Issue Construction Documents and supplemental calculations as required for DSA approval. Work may be provided under a separate DSA job number if necessary.
- 7. Respond to DSA structural review comments, attend back check meetings as required.
- 8. Provide Construction Administration support as necessary.

We propose to provide the above structural engineering services for the following lump-sum fees:

ASR#1 - 1st & 2nd Floor Improvements: \$30,000 **Total Lump-Sum Fee:** \$30,000



We will bill per the terms noted in the original proposal. We hope you find this proposal acceptable. If the fees and terms provided herein are acceptable, this letter can serve as an interim agreement and our authorization to proceed. Please sign one copy of this letter and return it to our office. We look forward to hearing from you soon.

Very truly yours,	Accepted,
KPW Structural Engineers, Inc.	LCA Architects
Fandy Showths	
Pardeep Jhutti, SE	By:
Principal	Date:
	Dute.



September 10, 2019
Revised December 4, 2019

LCA Architects

590 Ygnacio Valley Road, Suite 310 Walnut Creek, CA 94596 (925) 944-2743 jwilliams@lca-architects.com

Attention:

Joel Williams, Architect

Subject:

Fremont High School - Library Renovations - 4610 Foothill Blvd, Oakland, CA 94601

Scope of Work Outline

The following proposed scope of work is for the Library Building Renovations at Fremont High School (OUSD). EDesignC will engineer the Mechanical, Electrical, Fire Alarm, and Low Voltage Systems:

Exterior Façade Renovations-

- 1. Site visit to review current exterior lighting
- 2. Review of as build documents. To be provided by client
 - a. Remove failing exterior cladding and all through bolted detailing.
 - b. Install new GFRC details around windows and at select other locations.
 - c. Install new plaster and accent finishes (i.e. ceramic tile, metal panel, fiber cement)
 - d. Paint building exterior.
 - e. Replace ground floor wood windows/doors.
 - f. Add Alternate: Remove existing stair on West side and provide new metal guardrails around balcony and at basement access stair.

Interior Renovations -

- 1. Site Visit to review existing systems
- 2. 1st Floor Interiors
 - Renovate vice principal's office or construct a new office for her within existing open office area.
 - b. Install new flooring throughout existing to match Inc 1.
 - c. Install new lighting throughout existing to match Inc 1.
 - d. Add Alternate Install new ceiling grid/tile throughout existing 1st floor to match Increment. This will include Mechanical Ductwork Modifications and equipment replacement. This will include new fire alarm devices being installed throughout the remainder of the first floor to match increment 1. It is assumed that the design will be completed 100% through DSA approval and then bid.
 - e. Add Alternate: Reprogram Existing Fire Alarm and Intrusion Alarm Devices Only. Basement, First Floor, and Second Floor. It is assumed that the design will be completed 100% through DSA approval and then bid.



Exclusions

- 1. Site visits outside of those noted
- 2. Fire Sprinkler Design. Existing building with existing occupancy classification to remain.
- 3. Data infrastructure design. Assume existing to remain.
- 4. Phone infrastructure design. Assume existing to remain.
- 5. Intrusion Alarm Design. Existing systems to remain as-is.
- 6. HVAC design outside of the first floor interior space. Expecting existing systems to remain as-is.
- 7. Plumbing design. Existing systems to remain as-is.

Phase Deliverables, Schedule, and Fee Compensation

Fixed Fee shall be billed as noted below. Work outside of scope noted above will not be completed without written authorization. Tentative schedule is estimated – delays from city agencies, owner, architect or client may exceed time noted. Schedule is based on updates of models and backgrounds being provided from the client to EDesignC no later than 3 weeks prior to the agreed upon deadline.

Deliverables	Schedule (TBD)	Fee
Exterior Façade Package	Constructed by 11/20	\$6,500
Interior Renovations, First Floor Base Bid	Constructed by 11/21	\$12,500
Interior Renovation, Ceiling Replacement Alternate – Mechanical	Constructed by 11/21	\$14,000
Interior Renovation, Ceiling Replacement Alternate – Fire Alarm	Constructed by 11/21	\$6,750
Reprogram FA and IA	Constructed by 11/21	\$4,500
Total Fixed Fee:		\$44,250

- Invoice progress by the end of each month for work completed on this project or as submittals are completed
- Payment is due 30 days from the invoice date unless otherwise specified
- Payments not received by the due date shall bear interest at the rate of 10% per annum.

EDesignC Proposed additional work for first floor spaces:

1. New IT Design at 1st floor including current District Standard for the following systems: Data/Telephone/Intrusion/Clock/PA \$5,500.00



Approval:

Please indicate your acceptance of this proposal by signing and dating this agreement on the space provided. Return to amber@edesignc.com, copying admin@edesignc.com when completed.

Stem Must	
Stephen Howarter	Joel Williams
Principal	Architect
EDesignC Incorporated	LCA Architects
12/04/2019	
Date	Date

Oakland Unified School District Fee Proposal for Renovation and Upgrade to Library

Activity Permit 1 - Exterior Renovations- 100% DD package	Hours/each		Rate	Extension	Notes and Comments
Review and familiarization- Exterior Renovation	4	•	150.00 \$	00:009	
Quantity takeoff	10	v	150.00 \$	1,500.00	
Initial Pricing	16	٠s	150.00 \$	2,400.00	
Call for quotes	12	v	150.00 \$	1,800.00	
Final pricing	8 0	v	150.00 \$	1,200.00	
0A/QC	7	ss	150.00 \$	300.00	
Oakland Unified School District- format	ιn	s	150.00 \$	750.00	
subtotal 100% CDs			\$	8,550.00	
Permit 1- Exterior Renovations/Additions- 100% DD package			**	•	
Review and familiarization- Interior Renovation	6	₩	150.00 \$	00'006	
Quantity takeoff	16	\$	150.00 \$	2,400.00	
Initial Pricing	16	σ	150.00 \$	2,400.00	
Call for quotes	10	Φ.	150.00 \$	1,500.00	
Final pricing	10	s	150.00 \$	1,500.00	
QA/QC	7	Φ	150.00 \$	300.00	
Oakland Unified School District- format	9	\$	150.00 \$	900.006	
subtotal 100% CDs	99		Φ.	00:006'6	
Permit 2-Interior Renovations/Additions- 100% CD package					
Review CD and compare to DDs-Interior Renovation	v	₩.	150.00 \$	750.00	
Quantity takeoff	16	ss	150.00 \$	2,400.00	
Initial Pricing	60	\$	150.00 \$	1,200.00	
Call for quotes	10	•	150.00 \$	1,500.00	
Final pricing	00	₩	150.00 \$	1,200.00	
QA/QC	₹	٠,	150.00 \$	00:009	
Oakland Unified School District-format	9	٠,	150.00 \$	900:00	
subtotal 100% CDs			•	8,550.00	
total labor			∽	27,000.00	a
Printing, copying, misc direct expenses	m	«	250.00 \$	750.00	c
Total fees for L. Luster & Associates			s,	27,750.00	a

. .



CERTIFICATE OF LIABILITY INSURANCE

DATE (MM/DD/YYYY) 11/27/2019

Annual Aggregate

THIS CERTIFICATE IS ISSUED AS A MATTER OF INFORMATION ONLY AND CONFERS NO RIGHTS UPON THE CERTIFICATE HOLDER. THIS CERTIFICATE DOES NOT AFFIRMATIVELY OR NEGATIVELY AMEND, EXTEND OR ALTER THE COVERAGE AFFORDED BY THE POLICIES BELOW. THIS CERTIFICATE OF INSURANCE DOES NOT CONSTITUTE A CONTRACT BETWEEN THE ISSUING INSURER(S), AUTHORIZED

REPRESENTATIVE OR PRODUCER, AND THE CERTIFICATE HOLDER. IMPORTANT: If the certificate holder is an ADDITIONAL INSURED, the policy(ies) must have ADDITIONAL INSURED provisions or be endorsed. If SUBROGATION IS WAIVED, subject to the terms and conditions of the policy, certain policies may require an endorsement. A statement on this certificate does not confer rights to the certificate holder in lieu of such endorsement(s). Dealey, Renton & Associates PHONE (A/C, No, Ext): 510-465-3090 E-MAIL ADDRESS: certificates@dealeyrenton.com FAX (A/C, No): 510-452-2193 P. O. Box 12675 Oakland CA 94604-2675 INSURER(S) AFFORDING COVERAGE NAIC# INSURER A: Hartford Casualty Insurance Co. 29424 LCAARCHIT INSURED INSURER B: National Union Fire Ins Co PittsburghPA 19445 LCA Architects, Inc. INSURER c : Arch Insurance Company 11150 590 Ygnacio Valley Road Walnut Creek CA 94596 INSURER D: American Automobile Ins. Co. 21849 INSURER E: INSURER F : **CERTIFICATE NUMBER: 1492235254 COVERAGES** REVISION NUMBER: THIS IS TO CERTIFY THAT THE POLICIES OF INSURANCE LISTED BELOW HAVE BEEN ISSUED TO THE INSURED NAMED ABOVE FOR THE POLICY PERIOD INDICATED. NOTWITHSTANDING ANY REQUIREMENT, TERM OR CONDITION OF ANY CONTRACT OR OTHER DOCUMENT WITH RESPECT TO WHICH THIS CERTIFICATE MAY BE ISSUED OR MAY PERTAIN, THE INSURANCE AFFORDED BY THE POLICIES DESCRIBED HEREIN IS SUBJECT TO ALL THE TERMS, EXCLUSIONS AND CONDITIONS OF SUCH POLICIES, LIMITS SHOWN MAY HAVE BEEN REDUCED BY PAID CLAIMS. ADDL SUBR INSD WVD POLICY EFF POLICY EXP (MM/DD/YYYY) (MM/DD/YYYY) TYPE OF INSURANCE POLICY NUMBER 2 IMITS х COMMERCIAL GENERAL LIABILITY 57SBWLQ8132 5/30/2019 5/30/2020 EACH OCCURRENCE \$ 1,000,000 DAMAGE TO RENTED PREMISES (Ea occurrence) CLAIMS-MADE | X | OCCUR \$1,000,000 MED EXP (Any one person) \$10,000 PERSONAL & ADV INJURY \$1,000,000 GEN'L AGGREGATE LIMIT APPLIES PER: GENERAL AGGREGATE \$ 2,000,000 POLICY X PRO-PRODUCTS - COMP/OP AGG \$2,000,000 \$ OTHER: COMBINED SINGLE LIMIT (Ea accident) AUTOMOBILE LIABILITY s ANY AUTO **BODILY INJURY (Per person)** \$ OWNED AUTOS ONLY HIRED **SCHEDULED** BODILY INJURY (Per accident) \$ AUTOS NON-OWNED PROPERTY DAMAGE (Per accident) \$ AUTOS ONLY AUTOS ONLY В Х UMBRELLA LIAB X OCCUR EBU031439288 5/30/2019 5/30/2020 EACH OCCURRENCE \$10,000,000 EXCESS LIAB CLAIMS-MADE AGGREGATE \$ 10,000,000 DED RETENTION \$ WORKERS COMPENSATION AND EMPLOYERS' LIABILITY SCW0066131901 1/1/2019 X PER STATUTE 1/1/2020 ANYPROPRIETOR/PARTNER/EXECUTIVE OFFICER/MEMBER EXCLUDED? (Mandatory in NH) E.L. EACH ACCIDENT \$1,000,000 NIA E.L. DISEASE - EA EMPLOYEE \$ 1,000,000 If yes, describe under DESCRIPTION OF OPERATIONS below E.L. DISEASE - POLICY LIMIT | \$ 1,000,000 per Claim

DESCRIPTION OF OPERATIONS / LOCATIONS / VEHICLES (ACORD 101, Additional Remarks Schedule, may be attached if more space is required) Re: Fremont New Construction Project - Oakland Unified School District is named as an Additional Insured as respects General Liability as required per written contract or agreement. Insurance coverage includes waiver of subrogation per the attached.

12/1/2019

12/1/2020

\$2,000,000 \$4,000,000

PAAEP0020103

CERTIFICATE HOLDER CANCELLATION 30 Day Notice of Cancellation SHOULD ANY OF THE ABOVE DESCRIBED POLICIES BE CANCELLED BEFORE THE EXPIRATION DATE THEREOF, NOTICE WILL BE DELIVERED IN ACCORDANCE WITH THE POLICY PROVISIONS. Oakland Unified School District Division of Facilities Planning & Mgmt. 955 High Street AUTHORIZED REPRESENTATIVE Oakland CA 94601-4404

© 1988-2015 ACORD CORPORATION. All rights reserved.

Professional Liability

Workers' Compensation and Employers' Liability Insurance Policy Waiver of Our Right to Recover From Others Endorsement - California WC 04 03 06

If the following information is not complete, refer to the appropriate Schedule attached to the policy.

Insured LCA Architects, Inc.

Policy Number SCW0066131901

Producer Dealey, Renton & Associates

Effective Date 01/01/2019

Schedule

Person or Organization

Job Description

ALL PERSONS OR ORGANIZATIONS THAT ARE PARTIE TO A CONTRACT THAT REQUIRED YOU TO OBTAIN THIS AGREEMENT, PROVIDED YOU EXECUTED THE CONTRACT BEFORE THE LOSS

Additional Premium %

We have the right to recover our payments from anyone liable for an injury covered by this policy. We will not enforce our right against the person or organization named in the Schedule. (This agreement applies only to the extent that you perform work under a written contract that requires you to obtain this agreement from us.) You must maintain payroll records accurately segregating the remuneration of your employees while engaged in the work described in the Schedule.

The additional premium for this endorsement shall be the percentage, as shown in the Schedule applicable to this endorsement, of the California workers' compensation premium otherwise due on such remuneration.

This Form must be attached to Change Endorsement when issued after the policy is written. One of the Fireman's Fund Insurance Companies as named in the policy

Julia Mun

Secretary

Depoidont

ADDITIONAL COVERAGES BY WRITTEN CONTRACT, AGREEMENT OR PERMIT

This is a summary of the coverage provided under the following form (complete form available):

BUSINESS LIABILITY COVERAGE FORM SS 00 08 04 05

Additional Insured When Required by Written Contract, Written Agreement or Permit

WHO IS AN INSURED under Section C. is amended to include as an additional insured, but only with respect to liability for "bodily injury", "property damage" or "personal and advertising injury" caused, in whole or in part, by your acts or omissions or the acts or omissions of those acting on your behalf:

- (a) In the performance of your ongoing operations;
- (b) In connection with your premises owned by or rented to you; or
- (c) In connection with "your work" and included within the "products completed operations hazard", but only if
 - (i) The written contract or written agreement requires you to provide such coverage to such additional insured; and
 - (ii) This Coverage Part provides coverage for "bodily injury" or "property damage" included within the "products completed operations hazard".

The person(s) or organization(s) are additional insureds when you have agreed, in a written contract, written agreement or because of a permit issued by a state or political subdivision, that such person or organization be added as an additional insured on your policy, provided the injury or damage occurs subsequent to the execution of the contract or agreement, or the issuance of the permit.

A person or organization is an additional insured under the provision only for that period of time required by the contract, agreement or permit.

With respect to the insurance afforded to the additional insured, this insurance does not apply to: "Bodily injury", "property damage" or "personal and advertising injury" arising out of the rendering of, or failure to render, any professional architectural, engineering or surveying services, including:

- (a) The preparing, approving, or failure to prepare or approve, maps, shop drawings, opinions, reports, surveys, field orders, change orders, designs or drawings and specification; or
- (b) Supervisory, inspection, architectural or engineering activities.

The limits of insurance that apply to additional insureds are described in Section D. Limits Of Insurance.

How this insurance applies when other insurance is available to an additional insured is described in the Other Insurance Condition in Section E. Liability And Medical Expenses General Conditions.

No person or organization is an insured with respect to the conduct of any current or past partnership, joint venture or limited liability company that is not shown as a Named Insured in the Declarations.

Other Insurance

If other valid and collectible insurance is available for a loss we cover under this Coverage Part, our obligations are limited as follows:

When You Add Others As An Additional Insured To This Insurance: That is other insurance available to an additional insured. However, the following provisions apply to other insurance available to any person or organization who is an additional insured under this Coverage Part:

- (a) Primary Insurance When Required By Contract: This insurance is primary if you have agreed in a written contract, written agreement or permit that this insurance be primary. If other insurance is also primary, we will share with all that other insurance by the method described in c. below.
- (b) Primary And Non-Contributory To Other Insurance When Required By Contract: If you have agreed in a written contract, written agreement or permit that this insurance is primary and non-contributory with the additional insured's own insurance, this insurance is primary and we will not seek contribution from that other insurance.

Rev 5.14 Page 1 of 2

Paragraphs (a) and (b) do not apply to other insurance to which the additional insured has been added as an additional insured.

c. Method Of Sharing

If all the other insurance permits contribution by equal shares, we will follow this method also. Under this approach, each insurer contributes equal amounts until it has paid its applicable limit of insurance or none of the loss remains, whichever comes first.

If any of the other insurance does not permit contribution by equal shares, we will contribute by limits. Under this method, each insurer's share is based on the ratio of its applicable limit of insurance to the total applicable limits of insurance of all insurers.

Waiver of Subrogation

If you have waived any rights of recovery against any person or organization for all or part of any payment, including Supplementary Payments, we have made under this Coverage Part, we also waive that right, provided you waived your rights of recovery against such person or organization in a contract, agreement or permit that was executed prior to the injury or damage

Rev 5.14 Page 2 of 2



OTHER:

AUTOMOBILE LIABILITY

lf yes, describe under DESCRIPTION OF OPERATIONS below

Professional Liability

CERTIFICATE OF LIABILITY INSURANCE

DATE (MM/DD/YYYY) 11/27/2019

THIS CERTIFICATE IS ISSUED AS A MATTER OF INFORMATION ONLY AND CONFERS NO RIGHTS UPON THE CERTIFICATE HOLDER. THIS CERTIFICATE DOES NOT AFFIRMATIVELY OR NEGATIVELY AMEND, EXTEND OR ALTER THE COVERAGE AFFORDED BY THE POLICIES BELOW. THIS CERTIFICATE OF INSURANCE DOES NOT CONSTITUTE A CONTRACT BETWEEN THE ISSUING INSURER(S), AUTHORIZED REPRESENTATIVE OR PRODUCER, AND THE CERTIFICATE HOLDER.

IMPORTANT: If the certificate holder is an ADDITIONAL INSURED, the policy(ies) must have ADDITIONAL INSURED provisions or be endorsed. If SUBROGATION IS WAIVED, subject to the terms and conditions of the policy, certain policies may require an endorsement. A statement on this certificate does not confer rights to the certificate holder in lieu of such endorsement(s)

PRODUCER		CONTACT NAME:		
Dealey, Renton & Associates P. O. Box 12675		PHONE (A/C, No, Ext): 510-465-3090 FAX (A/C, No): 510		-452-2193
Oakland CA 94604-2675		E-MAIL ADDRESS: certificates@dealeyrenton.com		
		INSURER(S) AFFORDING COVER	AGE	NAIC#
	LCAARCHIT	INSURER A: Hartford Casualty Insurance Co.	29424	
INSURED		INSURER B : National Union Fire Ins Co Pittsb	19445	
LCA Architects, Inc. 590 Ygnacio Valley Road		INSURER c : Arch Insurance Company		11150
Walnut Creek CA 94596		INSURER D : American Automobile Ins. Co.		21849
		INSURER E :		
		INSURER F:		
COVEDACES	OFFICIOATE MUNDED, 4400005054	DEVIOLON	LAUMANCO	

CERTIFICATE NUMBER: 1492235254 THIS IS TO CERTIFY THAT THE POLICIES OF INSURANCE LISTED BELOW HAVE BEEN ISSUED TO THE INSURED NAMED ABOVE FOR THE POLICY PERIOD INDICATED. NOTWITHSTANDING ANY REQUIREMENT, TERM OR CONDITION OF ANY CONTRACT OR OTHER DOCUMENT WITH RESPECT TO WHICH THIS CERTIFICATE MAY BE ISSUED OR MAY PERTAIN, THE INSURANCE AFFORDED BY THE POLICIES DESCRIBED HEREIN IS SUBJECT TO ALL THE TERMS. EXCLUSIONS AND CONDITIONS OF SUCH POLICIES. LIMITS SHOWN MAY HAVE BEEN REDUCED BY PAID CLAIMS. ADDL SUBR POLICY EFF POLICY EXP INSR TYPE OF INSURANCE **POLICY NUMBER** INSD WVD Α Х COMMERCIAL GENERAL LIABILITY 57SBWLQ8132 5/30/2019 5/30/2020 EACH OCCURRENCE \$1,000,000 DAMAGE TO RENTED PREMISES (Ea occurrence) CLAIMS-MADE X OCCUR \$ 1,000,000 MED EXP (Any one person) \$10,000 PERSONAL & ADV INJURY \$1,000,000 GEN'L AGGREGATE LIMIT APPLIES PER: GENERAL AGGREGATE \$2,000,000 POLICY X PRO-

ANY AUTO BODILY INJURY (Per person) OWNED AUTOS ONLY HIRED SCHEDULED AUTOS NON-OWNED AUTOS ONLY BODILY INJURY (Per accident) PROPERTY DAMAGE \$ AUTOS ONLY S В X UMBRELLA LIAB Х EBU031439288 5/30/2019 5/30/2020 OCCUR EACH OCCURRENCE \$10,000,000 **EXCESS LIAB** CLAIMS-MADE AGGREGATE \$ 10,000,000 DED RETENTION \$ WORKERS COMPENSATION Ð SCW0066131901 1/1/2019 X PER STATUTE 1/1/2020 AND EMPLOYERS' LIABILITY ANYPROPRIETOR/PARTNER/EXECUTIVE OFFICER/MEMBER EXCLUDED? (Mandatory in NH) E.L. EACH ACCIDENT \$1,000,000

NIA

contract or agreement. Insurance coverage includes waiver of subrogation per the attached.

PAAEP0020103

DESCRIPTION OF OPERATIONS / LOCATIONS / VEHICLES (ACORO 101, Additional Remarks Schedule, may be attached if more space is required) Re: Fremont New Construction Project - Oakland Unified School District is named as an Additional Insured as respects General Liability as required per written

12/1/2019

12/1/2020

CERTIFICATE HOLDER CANCELLATION 30 Day Notice of Cancellation SHOULD ANY OF THE ABOVE DESCRIBED POLICIES BE CANCELLED BEFORE THE EXPIRATION DATE THEREOF, NOTICE WILL BE DELIVERED IN ACCORDANCE WITH THE POLICY PROVISIONS. Oakland Unified School District Division of Facilities Planning & Mgmt. 955 High Street **AUTHORIZED REPRESENTATIVE** Oakland CA 94601-4404

© 1988-2015 ACORD CORPORATION. All rights reserved.

PRODUCTS - COMP/OP AGG

E.L. DISEASE - EA EMPLOYEE

E.L. DISEASE - POLICY LIMIT

\$2,000,000 \$4,000,000

COMBINED SINGLE LIMIT

(Ea accident)

\$ 2,000,000

\$1,000,000

\$1,000,000

per Claim

Annual Aggregate

Workers' Compensation and Employers' Liability Insurance Policy Waiver of Our Right to Recover From Others Endorsement - California WC 04 03 06

If the following information is not complete, refer to the appropriate Schedule attached to the policy.

Insured LCA Architects, Inc.

Policy Number SCW0066131901

Producer Dealey, Renton & Associates

Effective Date 01/01/2019

Schedule

Person or Organization

Job Description

ALL PERSONS OR ORGANIZATIONS THAT ARE PARTIE TO A CONTRACT THAT REQUIRED YOU TO OBTAIN THIS AGREEMENT, PROVIDED YOU EXECUTED THE CONTRACT BEFORE THE LOSS

Additional Premium %

We have the right to recover our payments from anyone liable for an injury covered by this policy. We will not enforce our right against the person or organization named in the Schedule. (This agreement applies only to the extent that you perform work under a written contract that requires you to obtain this agreement from us.) You must maintain payroll records accurately segregating the remuneration of your employees while engaged in the work described in the Schedule.

The additional premium for this endorsement shall be the percentage, as shown in the Schedule applicable to this endorsement, of the California workers' compensation premium otherwise due on such remuneration.

This Form must be attached to Change Endorsement when issued after the policy is written. One of the Fireman's Fund Insurance Companies as named in the policy

Julia Bun-

Secretary

President

POLICY NUMBER: 57SBWLQ8132

ADDITIONAL COVERAGES BY WRITTEN CONTRACT, AGREEMENT OR PERMIT

This is a summary of the coverage provided under the following form (complete form available):

BUSINESS LIABILITY COVERAGE FORM SS 00 08 04 05

Additional Insured When Required by Written Contract, Written Agreement or Permit

WHO IS AN INSURED under Section **C.** is amended to include as an additional insured, but only with respect to liability for "bodily injury", "property damage" or "personal and advertising injury" caused, in whole or in part, by your acts or omissions or the acts or omissions of those acting on your behalf:

- (a) In the performance of your ongoing operations;
- (b) In connection with your premises owned by or rented to you; or
- (c) In connection with "your work" and included within the "products completed operations hazard", but only if
 - (i) The written contract or written agreement requires you to provide such coverage to such additional insured; and
 - (ii) This Coverage Part provides coverage for "bodily injury" or "property damage" included within the "products completed operations hazard".

The person(s) or organization(s) are additional insureds when you have agreed, in a written contract, written agreement or because of a permit issued by a state or political subdivision, that such person or organization be added as an additional insured on your policy, provided the injury or damage occurs subsequent to the execution of the contract or agreement, or the issuance of the permit.

A person or organization is an additional insured under the provision only for that period of time required by the contract, agreement or permit.

With respect to the insurance afforded to the additional insured, this insurance does not apply to: "Bodily injury", "property damage" or "personal and advertising injury" arising out of the rendering of, or failure to render, any professional architectural, engineering or surveying services, including:

- (a) The preparing, approving, or failure to prepare or approve, maps, shop drawings, opinions, reports, surveys, field orders, change orders, designs or drawings and specification: or
- (b) Supervisory, inspection, architectural or engineering activities.

The limits of insurance that apply to additional insureds are described in Section D. Limits Of Insurance.

How this insurance applies when other insurance is available to an additional insured is described in the Other Insurance Condition in Section E. Liability And Medical Expenses General Conditions.

No person or organization is an insured with respect to the conduct of any current or past partnership, joint venture or limited liability company that is not shown as a Named Insured in the Declarations.

Other Insurance

If other valid and collectible insurance is available for a loss we cover under this Coverage Part, our obligations are limited as follows:

When You Add Others As An Additional Insured To This Insurance: That is other insurance available to an additional insured. However, the following provisions apply to other insurance available to any person or organization who is an additional insured under this Coverage Part:

- (a) Primary Insurance When Required By Contract: This insurance is primary if you have agreed in a written contract, written agreement or permit that this insurance be primary. If other insurance is also primary, we will share with all that other insurance by the method described in c. below.
- (b) Primary And Non-Contributory To Other Insurance When Required By Contract: If you have agreed in a written contract, written agreement or permit that this insurance is primary and non-contributory with the additional insured's own insurance, this insurance is primary and we will not seek contribution from that other insurance.

Rev 5.14 Page 1 of 2

Paragraphs (a) and (b) do not apply to other insurance to which the additional insured has been added as an additional insured.

c. Method Of Sharing

If all the other insurance permits contribution by equal shares, we will follow this method also. Under this approach, each insurer contributes equal amounts until it has paid its applicable limit of insurance or none of the loss remains, whichever comes first.

If any of the other insurance does not permit contribution by equal shares, we will contribute by limits. Under this method, each insurer's share is based on the ratio of its applicable limit of insurance to the total applicable limits of insurance of all insurers.


Waiver of Subrogation

If you have waived any rights of recovery against any person or organization for all or part of any payment, including Supplementary Payments, we have made under this Coverage Part, we also waive that right, provided you waived your rights of recovery against such person or organization in a contract, agreement or permit that was executed prior to the injury or damage

Rev 5.14 Page 2 of 2



DI	VISIO	N OF FA	CILITIES P	LANN	ING & MA	NAC	SEMEN'	r Ro	UTING	Fo	RM
				Project	Information						
Project Name	Frem	nont High So	chool New Const	ruction Pi	roject	Site			302		
				Basic	Directions						
Services	cannot b	e provided u	ntil the contract i	is awarde		d <u>or</u> is Board.	entered by	the Su	perintend	ient p	ursuant to
Attachmen Checklist	x Pro	of of general rkers comper	liability insurance, esation insurance of	including certification	certificates and	endon	sements, if	contract r	is over \$	15,00	0
					or Informatio						
Contractor	Name	LCA Archit			Agency's Co		Carl Cam	nne			
OUSD Ven	dor ID#	002515			Title	- Industr	CEO	500			
Street Add	ess	245 Ygnaci	o Valley Road		City	Wal	nut Creek	State	CA	Zip	94596
Telephone		510-444-79	59		Policy Expire				1,		1
Contractor	History	Previously I	been an OUSD cor	ntractor?			orked as ar	OUSD	employe	2 🗖	Yes Y No
OUSD Proj		13158			1100 [2] 110		OTTOO GO GI	10000	ciripioye	010	165 X 140
			Term of	Origina	al/Amende	d Co	ntract				
Date Wo			0.40.0040	Date \	Work Will End	By (n	ot more than	5 years 1	from start	1	6.01.00.2.51
effective date of contract) 3-13-2016 date				date; fo	r construction contracts, enter planned completion date) 12-31-2020 Date of Contract End (If Any) 2-28-2021						
New D					Date of Contra	act En	d (If Any)			2-2	28-2021
			Compens	ation/F	Revised Co	mper	sation				
If New Co	ontract, T	otal			If New Cont	tract. T	otal Contr	act		7	
Contract	Price (Lu	imp Sum)	\$		Price (Not 7				\$ 8,6	07.46	5.00
Pay Rate	Per Hou	If (If Hourly)	\$		If Amendme	ent, Ch	ange in Pi	rice	\$ 500	_	
Other Ex	penses				Requisition						
				Budget	Information						
No.			a other transfer of FF	In the plan	Local Para Maria	of the agen	I Truly for 24	- like	2. 1-19-19-19	201 1	
Resource #	Fund	ing Source			Org Key				Object Code		Amount
650 9594	Fund 2	1 Measure J	210-9650-0-95	94-8500-	6215-302-918	80-990	5-9999-99	999	6215	\$5	00,000.00
			Approval and	Routing	in order of an	nroval	stens)				
			contract is fully appr	roved and a				his docur	nent affirm	s that t	to your
	n Head	That provided t	before a PO was issu	JOU.	Phone	T	510-535-703	8	Fax	51	0-535-7082
1. Acting	Director,	acilities Plan	ning and Manageme	ent							
Signati	ure	hax				Date	e Approved		22 20	224)
Genera	Counsel	Department	f Facilities Plannin	g and Man	apement	\					
2. Signati	-	17		- + 7		Date	e Approved	1/2	29/2	0	
Interim	Deputy C	hief, Facilities	Planning and Mana	gement				1	1		
3. Signati	-	1				Da	te Approved	1/2	3/20		
Chief F	inancial O	ffice							1		-
4. Signate	ire					Dat	te Approved				
Preside	ent, Board	of Education									
5 Signati	Ine Ine					Date	e Annroyed	-			



Board Office Use: Legislat	ive File Info.
File ID Number	18-2637
Introduction Date	1-9-2019
Enactment Number	19-0023
Enactment Date	1/9/2019 lf



Attachments

Memo				
То	Board of Education			
From	Kyla Johnson-Trammell, Superintendent			
	Timothy White, Deputy Chief, Facilities Planning and Managment			
	TV C			
Board Meeting Date	1-9-2019			
Subject	Amendment No. 4 to AN ARCHITECTURAL AGREEMENT			
	Contractor: LCA Architects			
	Services For: Fremont High School New Construction			
Action Requested	Approval by the Board of Education of Amendment No 4_ to			
Recommendation	AN ARCHITECTURAL AGREEMENT between			
Oakland Unified School District and LCA Architects				
	Walnut Creek, CA , for the latter to			
	Provide additional architectural services includes: ASR#1 Project Frog 12 classrooms; ASR#9 - Building B replacement window study; ASR#10 - LCA fee adjustment; ASR#11 - Temp wellness clinic design; ASR#12 - Wellness center plan revisions.			
	for the period of <u>3-13-2016</u> through <u>12-31-2020</u> in an amount not to exceed 8,607,465			
Prior Contract	The Agreement was previously approved by the Board on 9-12-2018 (Enactment No. 18-1476).			
Modification	This amendment modifies the scope of work and compensation. All other provisions remain the same.			
Competitively Bid	Was this contract competitively bid? Yes			
	If no, exception:			
Fiscal Impact	Funding resource(s): Fund 21, Measure J			

Copy of original contract and all prior amendments (if any)

Contract Amendment

Board Office Use: Legis	slative File Info.			
File ID Number 18-2637				
Introduction Date	1-9-2019			
Enactment Number	19-0023			
Enactment Date	1/9/2019 lf			



			MENDMENT NO4 ARCHITECTURAL AGRE			
Unified (Contra	•	JSD) and <u>LCA Architect</u> on <u>3-13-2016</u>			The parties a	between Oakland gree to amend that
If the expec	Revised scop	The scope of work changed: Provide brid ich as services, materia e of work attached. On the ctural services includes: justment; ASR#11 - Tem	ef description of revisels, products, and/or OR ONTRACTOR ASR#1 Project Frog 12	ed scope of work i reports; attach add agrees to provide t classrooms; ASR#9	ditional pages the following : - Building B rep	surable description o as necessary. amended services: blacement window
If the	term has changed	The term of the contract term be ugh12-31-2020		The term of and expires on _		nas <u>changed.</u> The parties agree to
If the	compensation has	The contract price changed: The contract sease of \$\frac{3,165,755}{2}\$ The contract price changed: The contract sease of \$\frac{3,165,755}{2}\$ The contract price changed: The contract sease of \$\frac{1}{2}\$ The contract price changed: The contract sease of \$\frac{1}{2}\$ The contract price changed: The co	ct price is amended b to original contra to original contr	ct amount. act amount.		
an 5. An	d in full force and e nendment History:	: All other provisions of the state of the s	ed			
No.	OUSD Enactment No.	General D	Description of Reason	for Amendment	\$	

Rev. 6/28/18

PO No.	
--------	--

Req No.

Arms Eng 1/10/2019 President, Board of Education Date Contractor Signature Date Superintendent CAPL B. CAMPOS Print Name, Title Secretary, Board of Education Date Date Date Date Date Date Date Date Date Date Date Date
Secretary, Board of Education Date
m approved by OUSD General Counsel for 2018-19 FY
R OUSD PURPOSES ONLY — The following information is not part of the Contract.
OUSD Internal Routing
ervices above original contract cannot be provided before the amendment is fully approved and the PO amount is incre
rocurement. Signature - Approved Denied - Reason
Administrator/Manager 12 F
Administrator/Manager Resource Manager (if restricted funds)
Administrator/Manager Resource Manager (if restricted funds) Network Superintendent/Executive Director
Administrator/Manager Resource Manager (if restricted funds)

d. Sign-in sheet for meeting in which the SPSA modification was approved.

EXHIBIT "A" SCOPE OF WORK

[IF A CONTRACTOR PROVIDES AN ACCEPTABLE DESCRIPTION OF SERVICES AS PART OF A PROPOSAL, THAT DESCRIPTION OF SERVICES MAY BE ATTACHED <u>WITHOUT</u> ANY TERMS, CONDITIONS, LIMITATIONS, ETC., FROM THAT PROPOSAL.]

Provide additional architectural services includes: ASR#1 Project Frog 12 classrooms; ASR#9 - Building B replacement window

1. Description of Services to be Provided: Provide a description of the service(s) the contractor will provide. Be

study; ASR#10 - LCA fee adjustment; ASR#11 - Temp wellness clinic design; ASR#12 - Wellness center plan revisions.

specific about what service(s) OUSD is purchasing and what this Contractor will do.

PO No.

Rev. 6/28/18

Reg No.



ARCHITECT'S ADDITIONAL SERVICE REQUEST

Date: December 7, 2017 LCA Project #14019 ASR #1

Project: Fremont High School

Owner: Oakland Unified School District

Under the conditions of the Architect's Contract for Professional Services with the Owner, as required, the Architect notifies the Owner and the Owner hereby authorizes the Architect to perform Additional Services as previously agreed.

Individual: Mr. Tadashi Nakadegawa / Ms. Kenya Chatman

Subject: Modular Building Classroom

Explanation: Incorporate the following programmatic changes as directed by the District:

Services: Professional Services to be provided:

GENERAL

This PC building is critical to the project schedule.

 Project Frog can meet the requirements to submit its PC 12-classroom building to DSA on 1/8/2018.

CONTRACT

- Project Frog to provide LCA with fee for PC building
- Project Frog to provide LCA with engineering fee for site retaining wall (coordinate with civil & landscape)
- Project Frog to provide LCA with engineering fee for make generic MEP systems site specific
- Project Frog to send over a revised fee proposal ASAP.
- LCA, in response to PF proposal, will send over draft AIA contract for Project Frog to review.
- Project Frog to be intimately involved during DSA review and approval process.

LCA WORK

- LCA responsible to assemble all drawings and specifications and submit to DSA
- LCA Subconsultant Civil & Landscape to provide site work around building
- LCA Subconsultant Electrical to provide fire alarm & low-voltage for the building

OUSD COORDINATION

- LCA to provide Project Frog link to OUSD standards
- Project Frog PC Mechanical Systems to be coordinated with OUSD standards
- Project Frog PC Plumbing Fixtures to be coordinated with OUSD standards
- Elevator is deferred approval—coordinate with District standards
- Interior finishes need to be coordinated with District standards

POTENTIAL CUSTOMIZATION

- Sheet A201 Corner of building facing Foothill & 47th Avenue can be customized as long as weight of exterior finishes is no more than 10 PSF.
- Sheet A201 Control joints can be adjusted depending on how cement plaster is to be painted
- Sheet A201 / Detail 2 Both roof ladders to be eliminated / corridor clerestory windows to be translucent glazing
- Sheet A201 / Detail 4 2 doors along 47th Avenue behind large retaining wall are a problem. See Sheet A101 - access electrical room and fire riser from data room. If possible eliminate exterior doors at back of building along 47th Avenue.

PROJECT COORDINATION

- LCA will coordinate with Building and OUSD PM to incorporate Project Frog into routine coordination meetings
- Project Frog to provide us with the names of everyone who needs to be copied on this project moving forward
- Project Frog to send LCA copy of REVIT model

Description		A&E Fee
Architectural Coordination	=	No Charge
Project Frog		
Option 1 - 12 Classroom; 2-Story; Double Loaded Base (PC) 19,2	72 SF Design Fee	\$67,445.00
Structural Design for Soil Retention System (SRS)		\$20,000.00
MEPF Site Adapt + Construction Admin		\$23,500.00
Total	Not to Exceed	\$110,945.00

TOTAL ADDITIONAL SERVICE REQUEST (Not to Exceed)

\$110,945.00

Thank you,

12/7/17

Date

LCA Architects Inc.

Date

QUSD

Authorization of Additional Services indicated.

Attachments:

Project Frog Fee Proposal dated 10/6/17 (9 pages)



CERTIFICATE OF LIABILITY INSURANCE

DATE (MM/DD/YYYY) 12/13/2018

\$4,000,000

\$4,000,000

\$1,000,000

\$1,000,000

\$ 1,000.000 per Claim

Annual Aggregate

THIS CERTIFICATE IS ISSUED AS A MATTER OF INFORMATION ONLY AND CONFERS NO RIGHTS UPON THE CERTIFICATE HOLDER. THIS CERTIFICATE DOES NOT AFFIRMATIVELY OR NEGATIVELY AMEND, EXTEND OR ALTER THE COVERAGE AFFORDED BY THE POLICIES BELOW. THIS CERTIFICATE OF INSURANCE DOES NOT CONSTITUTE A CONTRACT BETWEEN THE ISSUING INSURER(S), AUTHORIZED REPRESENTATIVE OR PRODUCER, AND THE CERTIFICATE HOLDER.

IMPORTANT: If the certificate holder is an ADDITIONAL INSURED, the policy(ies) must have ADDITIONAL INSURED provisions or be endorsed. If SUBROGATION IS WAIVED, subject to the terms and conditions of the policy, certain policies may require an endorsement. A statement on this certificate does not confer rights to the certificate holder in lieu of such endorsement(s).

PRODUCER		CONTACT Sean Kratz		
Dealey, Renton & Associates		PHONE (A/C, No. Ext): 510-465-3090	FAX (A/C, No): 510-4	52-2193
P. O. Box 12675 Oakland CA 94604-2675		ADDRESS: skratz@dealeyrenton.com		
		INSURER(S) AFFORDING CO	VERAGE	NAIC#
		INSURER A: Hartford Casualty Insurance	Co.	29424
INSURED	LCAARCHIT	INSURER B : National Union Fire Ins Co P	ittsburghPA	19445
LCA Architects, Inc.		INSURER C : American Automobile Ins. Co).	21849
590 Ygnacio Valley Road Walnut Creek CA 94596		INSURER D: Arch Insurance Company		11150
		INSURER E :		
		INSURER F:		
COVERAGES	CERTIFICATE NUMBER: 54740424	REVIS	ION NUMBER:	

THIS IS TO CERTIFY THAT THE POLICIES OF INSURANCE LISTED BELOW HAVE BEEN ISSUED TO THE INSURED NAMED ABOVE FOR THE POLICY PERIOD INDICATED. NOTWITHSTANDING ANY REQUIREMENT, TERM OR CONDITION OF ANY CONTRACT OR OTHER DOCUMENT WITH RESPECT TO WHICH THIS CERTIFICATE MAY BE ISSUED OR MAY PERTAIN, THE INSURANCE AFFORDED BY THE POLICIES DESCRIBED HEREIN IS SUBJECT TO ALL THE TERMS, EXCLUSIONS AND CONDITIONS OF SUCH POLICIES. LIMITS SHOWN MAY HAVE BEEN REDUCED BY PAID CLAIMS. ADDL SUBR POLICY EFF (MM/DD/YYYY) POLICY EXP (MM/DD/YYYY) TYPE OF INSURANCE POLICY NUMBER 57SBWLQ8132 5/30/2018 5/30/2019 \$1,000,000 X COMMERCIAL GENERAL LIABILITY **EACH OCCURRENCE** DAMAGE TO RENTED CLAIMS-MADE X OCCUR \$1,000,000 PREMISES (Ea occurrence) \$ 10,000 MED EXP (Any one person) \$ 1,000,000 PERSONAL & ADV INJURY \$2,000,000 GENERAL AGGREGATE GEN'L AGGREGATE LIMIT APPLIES PER: POLICY X PRO-\$2,000,000 PRODUCTS - COMP/OP AGG OTHER: COMBINED SINGLE LIMIT (Ea accident) **AUTOMOBILE LIABILITY** BODILY INJURY (Per person) ANY AUTO SCHEDULED AUTOS NON-OWNED OWNED AUTOS ONLY BODILY INJURY (Per accident) \$ PROPERTY DAMAGE (Per accident) HIRED AUTOS ONLY \$ AUTOS ONLY

5/30/2018

1/1/2018

12/1/2018

5/30/2019

1/1/2019

12/1/2019

EACH OCCURRENCE

E L EACH ACCIDENT

E.L. DISEASE - EA EMPLOYEE

E.L. DISEASE - POLICY LIMIT

AGGREGATE

X PER STATUTE

\$2,000,000 \$4,000,000

DESCRIPTION OF OPERATIONS / LOCATIONS / VEHICLES (ACORD 101, Additional Remarks Schedule, may be attached if more space is required)
Re: 14019 OUSD - Fremont High School

BE028019639

SCW0001811801

PAAEP0020102

Oakland Unified School District, the Construction Manager, their representatives, consultants, trustees, officers, officials, employees, agents, volunteers and directors are named as Additional Insureds as respects General Liability as required per written contract or agreement. General Liability insurance is Primary/Non-Contributory per policy form wording. Insurance coverage includes Waiver of Subrogation per the attached. SEE CANCELLATION SECTION of Certificate for 30 Days Notice of Cancellation.

CERTIFICATE HOLDER	CANCELLATION 30 Day Notice of Cancellation
Oakland Unified School District	SHOULD ANY OF THE ABOVE DESCRIBED POLICIES BE CANCELLED BEFORE THE EXPIRATION DATE THEREOF, NOTICE WILL BE DELIVERED IN ACCORDANCE WITH THE POLICY PROVISIONS.
955 High Street Oakland CA 94601	AUTHORIZED REPRESENTATIVE Sem harry

© 1988-2015 ACORD CORPORATION. All rights reserved.

UMBRELLALIAB

WORKERS COMPENSATION

AND EMPLOYERS' LIABILITY

EXCESS LIAB

DED

Professional Llability

X

X

RETENTION \$

ANYPROPRIETOR/PARTNER/EXECUTIVE OFFICER/MEMBER EXCLUDED? (Mandatory in NH)

If yes, describe under DESCRIPTION OF OPERATIONS below

OCCUR

CLAIMS-MADE

POLICY NUMBER: 57SBWLQ8132

ADDITIONAL COVERAGES BY WRITTEN CONTRACT, AGREEMENT OR PERMIT

This is a summary of the coverage provided under the following form (complete form available):

BUSINESS LIABILITY COVERAGE FORM SS 00 08 04 05

Additional Insured When Required by Written Contract, Written Agreement or Permit

WHO IS AN INSURED under Section **C**. is amended to include as an additional insured, but only with respect to liability for "bodily injury", "property damage" or "personal and advertising injury" caused, in whole or in part, by your acts or omissions or the acts or omissions of those acting on your behalf:

- (a) In the performance of your ongoing operations;
- (b) In connection with your premises owned by or rented to you; or
- (c) In connection with "your work" and included within the "products completed operations hazard", but only if
 - (i) The written contract or written agreement requires you to provide such coverage to such additional insured; and
 - (ii) This Coverage Part provides coverage for "bodily injury" or "property damage" included within the "products completed operations hazard".

The person(s) or organization(s) are additional insureds when you have agreed, in a written contract, written agreement or because of a permit issued by a state or political subdivision, that such person or organization be added as an additional insured on your policy, provided the injury or damage occurs subsequent to the execution of the contract or agreement, or the issuance of the permit.

A person or organization is an additional insured under the provision only for that period of time required by the contract, agreement or permit.

With respect to the insurance afforded to the additional insured, this insurance does not apply to: "Bodily injury", "property damage" or "personal and advertising injury" arising out of the rendering of, or failure to render, any professional architectural, engineering or surveying services, including:

- (a) The preparing, approving, or failure to prepare or approve, maps, shop drawings, opinions, reports, surveys, field orders, change orders, designs or drawings and specification: or
- (b) Supervisory, inspection, architectural or engineering activities.

The limits of insurance that apply to additional insureds are described in Section D. Limits Of Insurance.

How this insurance applies when other insurance is available to an additional insured is described in the Other Insurance Condition in Section E. Liability And Medical Expenses General Conditions.

No person or organization is an insured with respect to the conduct of any current or past partnership, joint venture or limited liability company that is not shown as a Named Insured in the Declarations.

Other Insurance

If other valid and collectible insurance is available for a loss we cover under this Coverage Part, our obligations are limited as follows:

When You Add Others As An Additional Insured To This Insurance: That is other insurance available to an additional insured. However, the following provisions apply to other insurance available to any person or organization who is an additional insured under this Coverage Part:

- (a) Primary Insurance When Required By Contract: This insurance is primary if you have agreed in a written contract, written agreement or permit that this insurance be primary. If other insurance is also primary, we will share with all that other insurance by the method described in c. below.
- (b) Primary And Non-Contributory To Other Insurance When Required By Contract: If you have agreed in a written contract, written agreement or permit that this insurance is primary and non-contributory with the additional insured's own insurance, this insurance is primary and we will not seek contribution from that other insurance.

Paragraphs (a) and (b) do not apply to other insurance to which the additional insured has been added as an additional insured.

c. Method Of Sharing

If all the other insurance permits contribution by equal shares, we will follow this method also. Under this approach, each insurer contributes equal amounts until it has paid its applicable limit of insurance or none of the loss remains, whichever comes first.

If any of the other insurance does not permit contribution by equal shares, we will contribute by limits. Under this method, each insurer's share is based on the ratio of its applicable limit of insurance to the total applicable limits of insurance of all insurers.

Waiver of Subrogation

If you have waived any rights of recovery against any person or organization for all or part of any payment, including Supplementary Payments, we have made under this Coverage Part, we also waive that right, provided you waived your rights of recovery against such person or organization in a contract, agreement or permit that was executed prior to the injury or damage

Workers' Compensation and Employers' Liability Insurance Policy Waiver of Our Right to Recover From Others Endorsement - California WC 04 03 06

If the following information is not complete, refer to the appropriate Schedule attached to the policy.

Insured: LCA Architects, Inc.

Policy Number SCW0001811801

Producer: Dealey, Renton & Associates

Effective Date 1/1/2018

Schedule

Person or Organization
Oakland Unified School District
955 High Street
Oakland CA 94601

Job Description

Re: 14019 OUSD - Fremont High School - Oakland Unified School District, the Construction Manager, their representatives, consultants, trustees, officers, officials, employees, agents, volunteers and directors

Additional Premium %

We have the right to recover our payments from anyone liable for an injury- covered by this policy. We will not enforce our right against the person or organization named in the Schedule. (This agreement applies only to the extent that you perform work under a written contract that requires you to obtain this agreement from us.) You must maintain payroll records accurately segregating the remuneration of your employees while engaged in the work described in the Schedule.

The additional premium for this endorsement shall be the percentage, as shown in the Schedule applicable to this endorsement, of the California workers' compensation premium otherwise due on such remuneration.

Authorized Representative



AMENDMENT ROUTING FORM 2018-2019

Amendment No. 4 to AN ARCHITECTURAL AGREEMENT

Directions

Services beyond the original contract cannot be provided until the amendment is fully approved and PO is increased by Procurement.

- 1. To be eligible for an amendment, term end date of the contract cannot not be expired. If expired, a new contract is necessary.
- 2. Insert the amendment number (i.e. if this is the first amendment enter "1," second enter "2," etc.) at the top of the amendment.
- 3. If contract total amount has increased, the scope of work must change.
- 4. OUSD contract originator creates new requisition with the original PO number referenced in the item description.

When the contract amendment is approved, Procurement will add additional funds to the original Purchase Order.

Attachment	•	Contract amendment packet including Board Memo and Amendment Form
Checklist	•	Board approved copy of the original contract and any prior Amendments.

	C	ontractor Information						
Contractor Name	LCA Architects	Contractor's Co	ontact	Carl Campos				
OUSD Vendor ID#	002515	Title	Title		Manager			
Street Address	245 Ygnacio Valley Road	City, State	V	Valnut Creek, CA	Zip Code	94596		
Telephone	925-944-1626	Email (required)	ccam	pos@lca-architects.	com			

		Compensation	and Terms			
Current Contract Amount	\$5,441,710.00	OUSD Vendor ID #	002515	Start Date of Original Contract	3-13-2016	
Amount of Increase	3,165,755	Original PO #		Current Term End Date	12-31-2020	
Amount of Decrease		New Requisition #		New Term End Date*	12-31-2020	
New Total Contract Amount	8,607,465	% Change		*Must be no more than five years from	rs from the start date	


Budget Information (If you are planning to multi-fund a contract using LEP funds, please contact the State and Federal Office before completing requisition)

Requisition No.	Budget Number	Resource Name	Amount
	210-9450-0-9594-8500-6215-302-9180-9905-9999-99999	9450/9594	\$ 3,165,755.00
			\$ 0.00
			\$ 0.00
			\$ 0.00

Contract Amount	Exact Name of Contract	OUSD Enactment #	
ect \$5,441,710.00	Fremont High School New Construction Project	18-1476	Agreement
Revised Contract Amoun	General Description of Reason for Amendment	OUSD Enactment #	Amend #

	OUSD Contract Originator Inform	ation	1					
Name of OUSD Contact	Tadashi Nakadegawa		Ema	ail	tadashi.	nakadega	wa @	ousd.org
Site/Dept. Name	Department of Facilities Planning and Management	Site	#	918		Phone	510-535-70	38

	Approva	l and Routing (in order of approv	al steps)	
Serv	ices above original contract cannot be provided be	fore the amendment is fully approved	d and the PO amount is increased	by Procurement.
		Signature - Approved	Denied - Reason	Date
1.	Administrator/Manager	IP	F)	Z.K
2.	Resource Manager (if restricted funds)	U		
3.	Network Superintendent/Executive Director			
4.	Chief/Deputy Chief	- B. Tin W	nife 12	18/15
5.	Legal (if increase takes contract above \$90,200)		***	
6.	Superintendent, Board of Education	Signature on the legal contract		



Board Office Use: Le	gislative File Info.
File ID Number	18-1825
Introduction Date	9-12-2018
Enactment Number	18-1476
Enactment Date	9/12/18 lf



Memo

Τo

Board of Education

From

Kyla Johnson-Trammell, Superintendent and Secretary, Board of Education Timothy White, Deputy Chief, Facilities Planning and Management

Board Meeting Date

September 12, 2018

Subject

Amendment No. 3, an Architectural Agreement -LCA Architects -Fremont New

Construction Project

Action Requested

Approval by the Board of Education of Amendment No. 3, for an Architectural Agreement between the District and LCA Architects, Oakland, CA, for the latter to provide additional revised construction documents for Increments 1 & 2 to reflect the site features, doorways, and utilities added to the previous survey, in conjunction with the Fremont New Construction Project, for performance of services specified in the scope of work in an amount of \$20,950.00 increasing the previous contract amount from \$5,420,760.00 to a not-to-exceed amount of \$5,441,710.00. All remaining portions of the agreement shall remain in full force and effect.

Discussion

Additional services needed for safety concerns for the upgrade to the existing building.

LBP (Local business participation percentage)

100.00%

Recommendation

Approval by the Board of Education of Amendment No. 3, for an Architectural Agreement between the District and LCA Architects, Oakland, CA, for the latter to provide additional revised construction documents for Increments 1 & 2 to reflect the site features, doorways, and utilities added to the previous survey, in conjunction with the Fremont New Construction Project, for performance of services specified in the scope of work in an amount of \$20,950.00 increasing the previous contract amount from \$5,420,760.00 to a not-to-exceed amount of \$5,441,710.00. All remaining portions of the agreement shall remain in full force and effect.

Fiscal Impact

Fund 21, Measure J

Attachments

- Amendment No. 1, including scope of work
- Consultant Proposal
- Insurance certificate



AMENDMENT NO. 3 TO AN ARCHITECTURAL

AGREEMENT CONTRACT

This Amendment is entered into between the Oakland Unified School District (OUSD) and <u>LCA Architects.</u> OUSD entered into an Agreement with CONTRACTOR for services on <u>April 13, 2016</u>, and the parties agree to amend that Agreement as follows:

Services:	e of work chai	naed: Provid	vork is <u>unchanged.</u> de brief description ta. and/or reports: (of revised scope of wo	scope of work has ork including descrip as necessary. Attac	changed. tion of expected final results the revised acops of work.
The Co	ONTRACTOR	agrees to p	provide the following to reflect the si	na amended services	The scope inclu	idea revised construction ad to the previous survey
If term			contract is <u>unchan</u> ract term is exter		e term of the contrac	t has <u>changed.</u> d the amended expiration
Compens If the		•	rice is <u>unchanged.</u> ed: The contract	X The price is amended by	contract price has <u>ch</u>	anged.
	•	_	00 to original co			
	☐ Decreas	e of \$	to o	riginal contract amou	nt	
Remainin	ollars (\$5,441 g Provisions	710.00). : All other	er provisions of	ur hundred forty-or		nt(s) if any, shall remai
Remaining unchanged Amendme	pollars (\$5,441) g Provisions d and in full fo ent History: ere are no pre-	710.00). : All other ce and effe	er provisions of ect as originally st dments to this Agr	the Agreement, and ated.	d prior Amendme	nt(s) if any, shall remainent amended as follows:
Remaining unchanged Amendme	pollars (\$5,441) g Provisions d and in full foent History: ere are no prev	710.00). : All other ree and effe	er provisions of ect as originally st dments to this Agr General Descrip	the Agreement, and ated. reement. X This controlled of Reason for American	d prior Amendme act has previously be endment	Amount of Increase (Decrease)
Remaining unchanged Amendme	pollars (\$5,441) g Provisions d and in full fo ent History: ere are no pre-	710.00). : All other ree and effections amend Addition se	er provisions of ect as originally standard the description of the provision of the provisi	the Agreement, and ated.	d prior Amendme act has previously be endment of & walls	een amended as follows;
Remaining unchanged Amendme The No. 1 2 Approval: signature b	pollars (\$5,441) g Provisions d and in full for this tory: ere are no previous and an area of the Board of the Board of the Board of the Board, cation	710.00). : All other rece and effect receard effet	er provisions of ect as originally standards to this Agraments to this Agraments for seismic anning, criteria, desective and no paymand the Superint	the Agreement, and ated. reement. X This control of Reason for Amestrengthening of the rocking and oversight for proceedings.	act has previously beendment of & walls roduction systems	Amount of Increase (Decrease)

Timothy White, Deputy Chief

Facilities, Planning and Management

Marion McWilliams,

General Counsel, Facilities, Planning and Management

EXHIBIT "A" Scope of Work

Contractor Name: LCA Architects

Billing Rate: Twenty thousand, nine hundred fifty NO/100 dollars (\$20,950.00)

Date

1. Description of Services to be Provided

The scope includes revised construction documents for Increments 1 & 2 to reflect the site features, doorways, and utilities added to the previous survey. Consultant to extensive redesign of landscape, planting & irrigation plans.

2. Specific Outcomes:

Create equitable opportunities for learning; and provide accountability for quality.

3. Alignment with District Strategic Plan: Indicate the goals and visions supported by the services of this contract:

O Ensure a high quality instructional core	0 Prepare students for success in college and careers
D Develop social, emotional and physical health	0Safe, healthy and supportive schools
X Create equitable opportunities for learning	x Accountable for quality
High quality and effective instruction	0 Full service community district

Certification Regarding Debarment, Suspension, Ineligibility and Voluntary Exclusion: The District certifies to the best of its knowledge and belief, that it and its officials: Are not presently debarred, suspended, proposed for debarment, declared ineligible, or voluntarily excluded from covered transactions by any Federal department or agency according to Federal Acquisition Regulation Subpart 9.4, and by signing this contract, certifies that this vendor does not appear on the Excluded Parties List. https://www.sam.gov/portal/public/SAM

Tadashi Nakadedawa

Director of Facilities Planning & Management



Under the conditions of the Architect's Contract for Professional Services with the Owner, as required, the Architect notifies the Owner and the Owner hereby authorizes the Architect to perform Additional Services as previously agreed.

PROJECT:

Fremont High School Modernization & New Construction LCA #14019

DATE:

July 17, 2018

OWNER:

Oakland Unified School District - Attn: Amy Haedt

WORK:

Site Revisions per Supplemental Survey

SCOPE OF SERVICES:

This ASR is based on the Issuance of a revised topographic survey on March 12, 2018 for the site with additional information and utilities shown, along with potholing efforts by the Contractor and subsequent revisions resulting from the newly provided information.

CDG has revised the Construction Documents for Increment 1 to reflect the site features, doorways, and utilities added to the previously issued survey. In addition, CDG has implemented changes to the plans in response to the discovered utilities by the Contractor during potholing activities. Construction phase services in support of the revised design shall be provided.

CDG has revised the Construction Documents for Increment 2 to reflect the site features and utilities added to the previously issued survey. In addition, CDG has implemented changes to the plans in response to the discovered utilities by the Contractor during potholing activities. Construction phase services in support of the revised design shall be provided.

KMC has performed extensive redesign of landscape, planting and irrigation plans in coordination with the changes to the civil backgrounds as a result of the supplementary survey information that was received.

LCA continues to perform the required coordination under the terms of the existing contract.

All the work described in this ASR has already been performed by the design team in support of Construction for increment 1 and DSA Approval for increment 2.



For this work, we respectfully request the following compensation:

ASR FEE SCHEDULE

1. PROJECT FEE SCHEDULE

	Hours	Rate	Fee
CIVIL - Calichi Design Group			\$12,175.00
LANDSCAPE - Keller Mitchel			\$6,870.00
Total			\$19,045.00

If you have any questions, please let us know.

We look forward to being of assistance with this additional work.

Thank you,

Cerl Campos CEC LCA Architects DISTRICT REPRESENTATIVE

Authorization of Additional Services indicated

DATE

ATTACHMENTS

- Exhibit A CallChi Design Group ASR #1 dated 05/11/18 (3 pages)
- Exhibit B Keller Mitchell & Co Extra Services dated 5/8/18 (1 page)



CALICHI DESIGN GROUP

3240 Peralta Street #3 Oakland, CA 94608 (510) 250-7877 www.CaliChi.com

Page | 1

May 11, 2018

Exhibit A

Mr. Joel Williams Architect LCA Architects, Inc. 590 Ygnacio Valley Road, Suite 310 Walnut Creek, CA 94596 (925) 944-1626

RE: Additional Service Request (ASR) #1 for Professional Civil Engineering and related services for the Fremont High School Campus Renovations Increments 1 and 2

Mr. Williams:

CaliChi Design Group ("CDG" or "the Consultant") is pleased to submit this Additional Service Request (the "ASR") to LCA Architects, Inc. ("the Client") to provide civil engineering and associated services for the above-referenced project ("The Project").

PROJECT UNDERSTANDING: This ASR #1 is based on the District issuing a revised topographic survey on March 12, 2018 for the site with additional information and utilities shown along with potholing efforts by the Contractor and subsequent revisions resulting from the newly discovered information.

In addition, the District determined after both Increments 1 and 2 were submitted to DSA for review that the project is only responsible for treating the disturbed areas of the site. This is new information relative to the EIR approved for the project stating full compliance with Municipal Regional Permit.

The following assumptions have been used to draft this ASR:

- There are no changes to the legal property boundary or easements.
- The standards and practices in effect at all agencies having jurisdiction at the time of this ASR will remain unchanged and in effect throughout the course of the Project. Should there be changes to the development code, or revisions to the standards that will result in changes to the scope of services or project as presented, CDG will provide revisions to the plans and supplemental studies, as required. This work will be completed under a separate contract.

The following items, if required, will be provided by others:

• Payment of all Permit or Impact Fees resulting from the revisions.

The following items, if required or desired, may be provided as an Additional Service:

- Physical Utility Exploration, Potholing, Mechanical Detection, Verification, Testing, or Inspections
- Certifications or Liability Releases

SCOPE OF SERVICES:

<u>Task 1: Increment 1 Plan Site, Grading, and Utility Revisions</u> – CDG will revise the Construction Documents for Increment 1 to reflect the site features, doorways, and utilities added to the previously issued survey. In addition, CDG will implement changes to the plans in response to the discovered utilities by the Contractor during potholing activities. Hours spent to date on the revisions can be provided upon request.

-17-

CDG has will provide construction phase services in support of the revised plans.

Deliverable: Electronic copies (AutoCAD and pdf) of the revised plans.

3

G



Page | 2

<u>Task 1: Increment 2 Plan Revisions</u> – CDG will revise the Construction Documents for Increment 2 to reflect the site features and utilities added to the previously issued survey. In addition, CDG will implement changes to the plans in response to the discovered utilities by the Contractor during potholing activities. Hours spent to date on the revisions can be provided upon request.

CDG has will provide construction phase services in support of the revised plans.

Deliverable: Electronic copies (AutoCAD and pdf) of the revised plans.

Additional Services - Any services not specifically and expressly listed in the Tasks above may be completed on an hourly basis. Subsequent iterations of any of the Tasks listed above can be undertaken using for the same scope and fee that appears above if undertaken within 6 months of the date of this ASR. Should Additional Services be undertaken on an hourly basis, and if requested by the Client, CDG will provide the Client with an hour estimate (with conditions) for the requested scope of services. In addition to this remedy, the Client has the option to renegotiate lump sum fees for additional consulting services.

<u>Information Provided By Client</u> - CDG shall be entitled to rely on the completeness and accuracy of all information provided by the Client. The following information shall be provided by the Client:

- Signed ASR
- Legal access to the site
- Previous project submittals, conditions of approval or other correspondence with agencies
- Comprehensive utility as-builts in pdf format for the site
- Any project fees due to any agency having jurisdiction.

<u>Schedule</u> - CDG will provide its services in a professional manner in order to meet a mutually agreed upon schedule.

<u>Use of Information</u> - The Client may use the information produced as part of its due diligence, but should not use it as the sole basis for the Client's decision making. CDG will endeavor to research site development issues and constraints to the extent practical given the scope, budget, and schedule agreed to with the Client. CDG's assessment is based in large part on information provided to us by others (agency staff, Utility Company Representatives, etc.) and therefore is only as accurate and complete as the information provided by others. New issues may arise during development because of changes in governmental rules and policy, changed circumstances, or unforeseen conditions. The scale of due diligence to be undertaken at this point in time is limited. To fully determine all site constraints additional studies will be required.

<u>Closure</u> - In addition to the matters set forth herein, our ASR shall include and be subject to, and only to, the terms and conditions in the attached Standard Provisions, which are incorporated by reference. As used in the Standard Provisions, the terms "the Consultant" and "CDG" shall refer to CaliChi Design Group, and the term "the Client" shall refer to LCA Architects, Inc.

D.

6



CALICHI DESIGN GROUP

Oakland, CA 94608 (510) 250-7877 www.CaliChi.com

Page | 3

METHOD OF COMPENSATION: ASR #1 for Professional Civil Engineering and related services for the Fremont High School

Task	Task Description	Labor I	
1	Increment 1 Plan Revisions	\$	4,850
2	Increment 2 Plan Revisions	\$	6,825
EXPENSE	Reimbursable Expenses (Estimated)	\$	500

Fees listed above are Lump Sum unless specified otherwise. All Terms and Conditions shall be per the Base Contract dated December 16, 2015.

If you concur in all the foregoing and wish to direct us to proceed with the services, please execute this ASR in the spaces provided below and return a copy to us by email. Fees and times stated in this ASR are valid for thirty (30) days after the date of this letter.

We appreciate the opportunity to present this proposal to you. Please do not hesitate to contact me if you have any questions.

CaliChi Design Group

BY: Reco V. Prianto, P.E., LEED AP

TITLE; Principal

DATE: May 11, 2018

Keller Mitchell & Co. Landscape Architecture

302 Fourth Street Oakland, CA 94607 T (\$10) 451-9987 F (\$10) 452-9987

Exhibit B

Brent Randall LCA Architects 5900 Ygnacio Valley Road, Suite 310 Walnut Creek, CA 94596

RE:

Fremont High School Increment #2
Landscape Architectural Extra Services





May 8, 2018



As you are aware, Fremont High School Increment #2 is getting ready to go into backcheck and Cahill Contractors had some issues with Building B and the Project Frog building waterproofing, shoring Issues at the sidewalk and the bio retention areas. As a result of these issues, we will need to revise our drawings to be in line with the revised civil bases. It will affect our layout, planting and Irrigation drawings. We will bill you on an hourly not to exceed basis for the modifications.



Here are the following hours and staff associated time with this issue:

Amy Cupples

34 hours @ \$180 =

\$ 6,120

Irrigation Consultant

6 hours @ \$125 =

\$ 750

TOTAL

\$ 6,870

If this proposal meets with your approval, please sign and return one executed copy to us for our files. We can start these documents when we receive a signed proposal and new civil bases.

Sincerely,

Accepted:

Jamben

Jacque Keller Principal

LCA Architects

Date



CERTIFICATE OF LIABILITY INSURANCE

DATE (MM/DD/YYYY) 8/15/2018

THIS CERTIFICATE IS ISSUED AS A MATTER OF INFORMATION ONLY AND CONFERS NO RIGHTS UPON THE CERTIFICATE HOLDER. THIS CERTIFICATE DOES NOT AFFIRMATIVELY OR NEGATIVELY AMEND, EXTEND OR ALTER THE COVERAGE AFFORDED BY THE POLICIES BELOW. THIS CERTIFICATE OF INSURANCE DOES NOT CONSTITUTE A CONTRACT BETWEEN THE ISSUING INSURER(S), AUTHORIZED REPRESENTATIVE OR PRODUCER, AND THE CERTIFICATE HOLDER.

IMPORTANT: If the certificate holder is an ADDITIONAL INSURED, the policy(ies) must have ADDITIONAL INSURED provisions or be endorsed. If SUBROGATION IS WAIVED, subject to the terms and conditions of the policy, certain policies may require an endorsement. A statement on

this certificate does not confer rig	this to the certificate holder in lieu of si	uch endorsement(s).		
PRODUCER Dealey, Renton & Associates P. O. Box 12675		CONTACT Sean Kratz PHONE (A/G, No. Ext): 510-465-3090 E-MAIL ADDRESS: skratz@dealeyrenton.com		
Oakland CA 94604-2675		INSURER(S) AFFORDING COVERAGE		NAIC#
		INSURER A: Hartford Casualty Insurance Co.		29424
INSURED	LGAARCHIT	INSURER 8 : National Union Fire Ins Co Pittsl		19445
LCA Architects, Inc.		INSURER C: American Automobile Ins. Co.		21849
590 Ygnacio Valley Road Walnut Creek CA 94596		INSURER D: Arch Insurance Company		11150
Transaction and areas		INSURER E:		1
		INSURER F:		1
COVERAGES	CERTIFICATE NUMBER: 1118643097	700-70-35	NUMBER:	
THE IS TO SECTION THAT THE DOL	LICIED OF INCUDANCE LISTED BELOW HA	VE BEEN ISSUED TO THE INSURED NAMED	ABOVE FOR THE PO	DLICY PERIOD

THIS IS TO CERTIFY THAT THE POLICIES OF INSURANCE LISTED BELOW HAVE BEEN ISSUED TO THE INSURED NAMED ABOVE FOR THE POLICY PERIOD INDICATED. NOTWITHSTANDING ANY REQUIREMENT, TERM OR CONDITION OF ANY CONTRACT OR OTHER DOCUMENT WITH RESPECT TO WHICH THIS CERTIFICATE MAY BE ISSUED OR MAY PERTAIN, THE INSURANCE AFFORDED BY THE POLICIES DESCRIBED HEREIN IS SUBJECT TO ALL THE TERMS, EXCLUSIONS AND CONDITIONS OF SUCH POLICIES. LIMITS SHOWN MAY HAVE BEEN REDUCED BY PAID CLAIMS. POLICY EFF POLICY EXP ADDL SUBR LIMITS TYPE OF INSURANCE POLICY NUMBER 57SBWLQ8132 5/30/2018 5/30/2019 EACH OCCURRENCE DAMAGE TO RENTED PREMISES (Ea occurrence) \$1,000,000 COMMERCIAL GENERAL LIABILITY CLAIMS-MADE X OCCUR \$ 1,000,000 MED EXP (Any one person) \$ 10,000 PERSONAL & ADV INJURY \$ 1,000,000 GENERAL AGGREGATE \$ 2,000,000 GEN'L AGGREGATE LIMIT APPLIES PER: PRODUCTS - COMP/OP AGG \$ 2,000,000 POLICY X PRO-COMBINED SINGLE LIMIT (Es accident) **AUTOMOBILE LIABILITY** BODILY INJURY (Per person) ANY AUTO BODILY INJURY (Per accident) OWNED AUTOS ONLY HIRED AUTOS ONLY SCHEDULED AUTOS NON-OWNED PROPERTY DAMAGE AUTOS ONLY 5/30/2019 EACH OCCURRENCE BE028019639 \$4,000,000 X UMBRELLA LIAB Х OCCUR AGGREGATE \$4,000,000 **EXCESS LIAB** GLAIMS-MADE DED RETENTION \$

DESCRIPTION OF OPERATIONS / LOCATIONS / VEHICLES (ACORD 101, Additional Remarks Schedule, may be attached if more space is required)

N/A

SCW0001811801

PAAEP0020101

Re: Amendment No. 3 to an Architectural Agreement-Fremont New Construction
Oakland Unified School District, the Construction Manager, their representatives, consultants, trustees, officers, officials, employees, agents, volunteers and directors are named as Additional Insureds as respects General Liability as required per written contract or agreement. General Liability insurance is Primary/Non-Contributory per policy form wording. Insurance coverage includes Walver of Subrogation per the attached, SEE CANCELLATION SECTION of Certificate for 30 Days Notice of Cancellation.

CERTIFICATE HOLDER	CANGELLATION 30 Day Notice of Cancellation
	SHOULD ANY OF THE ABOVE DESCRIBED POLICIES BE CANCELLED BEFORE THE EXPIRATION DATE THEREOF, NOTICE WILL BE DELIVERED IN ACCORDANCE WITH THE POLICY PROVISIONS.
Oakland Unified School District 955 High Street Oakland CA 9460	AUTHORIZED REPRESENTATIVE

© 1988-2015 ACORD CORPORATION. All rights reserved.

X PER STATUTE

\$2,000,000

E.L. EACH ACCIDENT

E.L. DISEASE - EA EMPLOYEE

E.L. DISEASE - POLICY LIMIT

\$ 1,000,000

\$ 1,000,000

\$ 1,000,000 per Claim Annual Aggregate

1/1/2019

12/1/2018

1/1/2018

12/1/2017

WORKERS COMPENSATION AND EMPLOYERS' LIABILITY

Professional Liability

ANYPROPRIETOR/PARTNER/EXECUTIVE OFFICER/MEMBER EXCLUDED?

(Mandatory In NH)
If yes, describe under
DESCRIPTION OF OPERATIONS below

ADDITIONAL COVERAGES BY WRITTEN CONTRACT, AGREEMENT OR PERMIT

This is a summary of the coverage provided under the following form (complete form available):

BUSINESS LIABILITY COVERAGE FORM SS 00 08 04 05

Additional Insured When Required by Written Contract, Written Agreement or Permit

WHO IS AN INSURED under Section **C**. is amended to include as an additional insured, but only with respect to liability for "bodily injury", "property damage" or "personal and advertising injury" caused, in whole or in part, by your acts or omissions or the acts or omissions of those acting on your behalf:

- (a) In the performance of your ongoing operations;
- (b) In connection with your premises owned by or rented to you; or
- (c) In connection with "your work" and included within the "products completed operations hazard", but only if
 - (i) The written contract or written agreement requires you to provide such coverage to such additional insured; and
 - (ii) This Coverage Part provides coverage for "bodily injury" or "property damage" included within the "products completed operations hazard".

The person(s) or organization(s) are additional insureds when you have agreed, in a written contract, written agreement or because of a permit issued by a state or political subdivision, that such person or organization be added as an additional insured on your policy, provided the injury or damage occurs subsequent to the execution of the contract or agreement, or the issuance of the permit.

A person or organization is an additional insured under the provision only for that period of time required by the contract, agreement or permit.

With respect to the insurance afforded to the additional insured, this insurance does not apply to: "Bodily injury", "property damage" or "personal and advertising injury" arising out of the rendering of, or failure to render, any professional architectural, engineering or surveying services, including:

- (a) The preparing, approving, or failure to prepare or approve, maps, shop drawings, opinions, reports, surveys, field orders, change orders, designs or drawings and specification: or
- (b) Supervisory, inspection, architectural or engineering activities.

The limits of insurance that apply to additional insureds are described in Section D. Limits Of Insurance.

How this insurance applies when other insurance is available to an additional insured is described in the Other Insurance Condition in Section E. Liability And Medical Expenses General Conditions.

No person or organization is an insured with respect to the conduct of any current or past partnership, joint venture or limited liability company that is not shown as a Named Insured in the Declarations.

Other Insurance

If other valid and collectible insurance is available for a loss we cover under this Coverage Part, our obligations are limited as follows:

When You Add Others As An Additional Insured To This Insurance: That is other insurance available to an additional insured. However, the following provisions apply to other insurance available to any person or organization who is an additional insured under this Coverage Part:

- (a) Primary Insurance When Required By Contract: This Insurance is primary if you have agreed in a written contract, written agreement or permit that this insurance be primary. If other insurance is also primary, we will share with all that other insurance by the method described in c. below.
- (b) Primary And Non-Contributory To Other Insurance When Required By Contract: If you have agreed in a written contract, written agreement or permit that this insurance is primary and non-contributory with the additional insured's own insurance, this insurance is primary and we will not seek contribution from that other insurance.

Paragraphs (a) and (b) do not apply to other insurance to which the additional insured has been added as an additional insured.

c. Method Of Sharing

If all the other insurance permits contribution by equal shares, we will follow this method also. Under this approach, each insurer contributes equal amounts until it has paid its applicable limit of insurance or none of the loss remains, whichever comes first.

If any of the other insurance does not permit contribution by equal shares, we will contribute by limits. Under this method, each insurer's share is based on the ratio of its applicable limit of insurance to the total applicable limits of insurance of all insurers.

Waiver of Subrogation

If you have waived any rights of recovery against any person or organization for all or part of any payment, including Supplementary Payments, we have made under this Coverage Part, we also waive that right, provided you waived your rights of recovery against such person or organization in a contract, agreement or permit that was executed prior to the injury or damage

1

Workers' Compensation and Employers' Liability Insurance Policy Waiver of Our Right to Recover From Others Endorsement - California WC 04 03 06

If the following information is not complete, refer to the appropriate Schedule attached to the policy.

Insured: LCA Architects, Inc.

Policy Number SCW0001811801

Producer: Dealey, Renton & Associates

Effective Date 1/1/2018

Schedule

Person or Organization
Oakland Unified School District
955 High Street
Oakland CA 94601

Job Description

Oakland Unified School District, the Construction Manager, their representatives, consultants, trustees, officers, officials, employees, agents, volunteers and directors

Additional Premium %

We have the right to recover our payments from anyone liable for an injury- covered by this policy. We will not enforce our right against the person or organization named in the Schedule. (This agreement applies only to the extent that you perform work under a written contract that requires you to obtain this agreement from us.) You must maintain payroll records accurately segregating the remuneration of your employees while engaged in the work described in the Schedule.

The additional premium for this endorsement shall be the percentage, as shown in the Schedule applicable to this endorsement, of the California workers' compensation premium otherwise due on such remuneration.


Authorized Representative

Department of Facilities Planning and Management



ROUTING FORM

		Project	Information			
Project Name Fre	emont New Constru	ction	Yelling and the second		Site 210	
		Basic	Directions			
Services	cannot be provide	d until the contract is	fully approved and	a Purchase Ord	ler has bee	n issued.
		y insurance, including cert n insurance certification, u			ver \$15,000	
		Contracto	r Information			
Contractor Name	LCA Architects		Agency's Contact	Carl Campos	s ccampos	@lca-architects.co
OUSD Vendor ID #	002515		Vendor Title:			
Address	245 Ygnacio Valle Walnut Creek, CA	-	Telephone Policy Expires:	9259441626		
Contractor History	Previously been an	OUSD contractor?		d as an OUSD e	inployee?	□ Yes
OUSD Project #	13158					
			Perm			
Date Work Will Beg	gin l	/16/2016	Date Work Will En (not more than 5 year)		te)	
		Com	pensation			
Total Contract Amo	unt	\$5,420,760.00	Total Contract Not	To Exceed		\$20,950.00
Pay Rate Per Hour (if Hourly)		If Amendment, Cha	nged Amount		\$5,441,710.00
Other Expenses			Requisition Number	*		
			Information			
		tract using LEP funds, ple		d Federal Office r		
	inding Source Measure J	210-9350-0-9594-8500-	Org Key -6215-302-0180-000	5_0000_00000	Object 6215	Amount \$5,441,710.00
9550 Puzi				0000	0213	\$3,441,710.00
Services cannot be p		proval and Routing contract is fully approve	He so to be an and it was a larger of the	AND THE RESERVE OF THE PARTY OF	ming this d	ocument affirms
		t provided before a PO		der is issued. Sig	giinig tiiis ti	ocument armins
Division Hea	d		Phone 510-	535-7038	Fax	510-535-7082
Company of the Compan	epartment of Fac	ilities Planning and			1	
Signature		>	Date Ap	proved Al	8118	
2. Signature	unsel, Departme	nt of Facilities Plant	ning and Managen Date Ap	proved S	50/18	
2	ef, Department o	f Facilities/Planning				
3. Signature	(uns	yEN	Date Ap	proved		
Senior Busi 4. Signature	ness Officer, Boa	rd of Education	Date Ap	proved		
Signature			ран Ар	proved		
President, B	loard of Education	on f	Date An	nroved		



Board Office Use: Le	gislative File Info.
File ID Number	18-0964
Introduction Date	5-9-2018
Enactment Number	18-0776
Enactment Date	5/9/18 lf



Memo

To

Board of Education

From

Kyla Johnson Transmell, Superintendent and Secretary, Board of Education Roland Broach, Interim Deputy Chief, Facilities Planning and Management

Board Meeting Date

May 9, 2018

Subject

Amendment No. 2 Independent Consultant Agreement - LCA Architects -

Fremont New Construction Project

Action Requested

Approval by the Board of Education of Amendment No. 2, for an Independent Consultant Agreement between the District and LCA Architects, Walnut Creek, CA, for the latter to provide professional services for the planning, criteria, design and oversight for typical production systems for Recording Studio design in conjunction with the Fremont New Construction Project, in an amount of \$30,000.00, increasing the previous contract amount from \$5,390,760.00 to a not-to-exceed amount of \$5,420,760.00. All remaining portions of the agreement shall remain in full force and effect.

*Agreement approved April 13, 2016; File No. 16-0232; Enactment No.16-0485

Discussion

The proposed scope of work will assist the Architect in reviewing the program and design work that has been accomplished to date and provide guidance on the related architectural and engineering accommodations that will be required and to assist the Architect with all contract detail development.

LBP (Local business participation percentage)

48.00%

Recommendation

Approval by the Board of Education of Amendment No. 2, for an Independent Consultant Agreement between the District and LCA Architects, Walnut Creek, CA, for the latter to provide professional services for the planning, criteria, design and oversight for typical production systems for Recording Studio design in conjunction with the Fremont New Construction Project, in an amount of \$30,000.00, increasing the previous contract amount from \$5,390,760.00 to a not-to-exceed amount of \$5,420,760.00. All remaining portions of the agreement shall remain in full force and effect.

*Agreement approved April 13, 2016; File No. 16-0232; Enactment No. 16-0485



Fiscal Impact

Fund 21, Measure B

Attachments

- Amendment No. 2, including scope of work
 Insurance Certificate



CONTRACT JUSTIFICATION FORM This Form Shall Be Submitted to the Board Office With Every Consent Agenda Contract.

Legislative File II	DNO. 18-0964
Department:	Facilities Planning and Management
Vendor Name:	LCA Architects
Project Name:	Fremont New Construction Project No.: 13158
Contract Term:	Intended Start: 1/16/2016 Intended End: 12/31/2020
Annual (if annua Approved by:	l contract) or Total (if multi-year agreement) Cost: \$30,000.00 Tadashi Nakadegawa
ls Vendor a local	Oakland Business or have they meet the requirements of the
Local Business P	olicy? Yes (No If Unchecked)
How was this Ve	ndor selected?
	nt #2 to LCA/QKA's original contract.
Summarize the s	services this Vendor will be providing.
This additional so below for the foll 1. Production rigg 2. Production ligh 3. Audio visual sy 4. FF&E - draper	cope of services includes professional services for the planning, criteria, design and oversight as described owing typical production systems: ging systems nting control
If No, please answ	ct competitively bid?

2) Please check the competitive bid exception relied upon:
☐ Educational Materials
Special Services contracts for financial, economic, accounting, legal or administrative services
CUPCCAA Exception (Uniform Public Construction Cost Accounting Act)
Professional Service Agreements of less than \$90,200 (increases a small amount on January 1 of each year)
Construction related Professional Services such as Architects, DSA Inspectors, Environmental Consultants and Construction Managers (require a "fair, competitve selection process)
☐ Energy conservation and alternative energy supply (e.g., solar, energy conservation, co-generation and alternative energy supply sources)
Emergency contracts
Technology contracts
electronic data-processing systems, supporting software and/or services (including copiers/printers) over the \$86,000 bid limit, must be competitively advertised, but any one of the three lowest responsible bidders may be selected
contracts for computers, software, telecommunications equipment, microwave equipment, and other related electronic equipment and apparatus, including E-Rate solicitations, may be procured through an RFP process instead of a competitive, lowest price bid process
☐ Western States Contracting Alliance Contracts (WSCA)
☐ California Multiple Award Schedule Contracts (CMAS) [contracts are often used for the purchase of information technology and software]
☐ Piggyback" Contracts with other governmental entities
[] Perishable Food
□ Sole Source
Change Order for Material and Supplies if the cost agreed upon in writing does not exceed ten percent of the original contract price
Other, please provide specific exception
3)



AMENDMENT NO. 2 TO ARCHITECTURAL AGREEMENT CONTRACT

This Amendment is entered into between the Oakland Unified School District (OUSD) and <u>LCA Architects.</u> OUSD entered into an Agreement with CONTRACTOR for services on <u>March 23, 2016</u>, and the parties agree to amend that Agreement as follows:

1.	Services: The scope of work is <u>unchanged</u> . X The scope of work has <u>changed</u> .
	If scope of work changed: Provide brief description of revised scope of work including description of expected final result such as services, materials, products, and/or reports; attach additional pages as necessary. Attach revised scope of work.
	The CONTRACTOR agrees to provide the following amended services: The scope of work to provide profession services for the planning, criteria, design and oversight of typical production systems.
2.	Terms (duration): X The term of the contract is <u>unchanged</u> . The term of the contract has <u>changed</u> .
	If term is changed: The contract term is extended by an additional and the amended expiration date is
3.	Compensation: The contract price is unchanged.
	If the compensation is changed: The contract price is
	X increase of \$30,000.00 to the original contract amount
	Decrease of \$to original contract amount
	and the contract total is Five Million Four Hundred Twenty Thousand Seven Hundred Sixty and No/10 (\$5,420,760.00).

- 4. Remaining Provisions: All other provisions of the Agreement, and prior Amendment(s) if any, shall remain unchanged and in full force and effect as originally stated.
- 5. Amendment History:

X There are no previous amendments to this Agreement. This contract has previously been amended as follows:

No.	Date	General Description of Reason for Amendment	Amount of Increase (Decrease)
1	03-28-18	Seismic strengthening of the roof and tie to walls as well as repairs to the exterior building façade.	\$74,760.00

6.	Approval: This Agreement is not effective and no payment shall be made to Contractor until it is approved.	Approver reduites
	signature by the Board of Education, and the Superintendent as their designee.	

r.			
# -			
K999069 002 Rev 10/30/08	Centract No.	P.O. No.	

OAKLAND UNIFIED S	CHOOL DISTRIC	Т
-------------------	---------------	---

Aimee Eng, President,
Board of Education

Symbolic

Kyla Johnson-Trammell, Superintendent

Date

Contractor Signature

Contractor Signature

Print Name, Title

Secretary, Board of Education

Roland Broach, Interim Deputy Chlef Facilities, Planning and Management

Marion McWilliams, Date
General Counsel, Facilities, Planning and Management



EXHIBIT "A" Scope of Work

Contractor Name: LCA Architects

Billing Rate: \$30,000.00

1. Description of Services to be Provided

The scope of work to provide professional services for the planning, criteria, design and oversight of typical production systems.

2. Specific Outcomes:

Create equitable opportunities for learning; and provide accountability for quality.

3. Alignment with District Strategic Plan: Indicate the goals and visions supported by the services of this contract:

0 Ensure a high quality instructional core	O Prepare students for success in college and careers				
0 Develop social, emotional and physical health	0Safe, healthy and supportive schools				
X Create equitable opportunities for learning	X Accountable for quality				
0 High quality and effective instruction	0 Full service community district				

Certification Regarding Debarment, Suspension, Ineligibility and Voluntary Exclusion: The District certifies to the best of its knowledge and belief, that it and its officials: Are not presently debarred, suspended, proposed for debarment, declared ineligible, or voluntarily excluded from covered transactions by any Federal department or agency according to Federal Acquisition Regulation Subpart 9.4, and by signing this contract, certifies that this vendor does not appear on the Excluded Parties List. https://www.sam.gov/portal/public/SAM

Cesar Monterrosa

Director of Facilities Planning & Management



April 5, 2018

Oakland Unified School District Division of Facilities Planning & Management Department 955 High Street Oakland, CA 94601

Regarding:

LCA Architects Authorized Signatories

To Whom It May Concern:

The Employees bearing Chief Executive Officer (CEO), and President titles are hereby authorized to sign on behalf of Loving Campos Associates Architects, Inc dba LCA Architects Inc., a California corporation.

Regards

LCA Architects Inc. CA Licensy C10482

CEC:ead



ADDITIONAL SERVICE REQUEST

Under the conditions of the Architect's Contract for Professional Services with the Owner, as required, the Architect notifies the Owner and the Owner hereby authorizes the Architect to perform Additional Services as previously agreed.

PROJECT:

Project Name

Fremont High School Modernization & New Construction

DATE February 23, 2018

LCA #14019

OWNER:

Company / Agency

Oakland Unified School District - Attn: Cesar Monterossa

WORK:

Additional Services

DESCRIPTION:

Increment #3 Building B - Recording Studio Design

1. Architectural (LCA) and AV Design Services

- 2. Coordinate integration of Theater Consultants' work with Architect, Structural, Electrical, Mechanical/Fire Protection, Cost and Code Consultants.
- 3. Retain Theater / AV Consultant as follows:
 - A. Scope includes planning, criteria, design and oversight as described below for the following typical Production Systems:
 - 1. Production Rigging Systems (maximum budget assumed: \$50,000)
 - 2. Production Lighting Control (maximum budget assumed: \$50,000)
 - 3. Audio Visual Systems (maximum budget assumed: \$200,000)
 - 4. FF&E:
 - Draperies
 - Production Lighting Fixtures
 - Portable AV Equipment
 - B. Assist the Architect in reviewing the program and design work that has been accomplished to date. Focus of the review will be on determining the highest and best of use of the available resources with the intent of maximizing aesthetic impact, and education and production functionality. Review and advice will take place in meetings as outlined below and be issued in the form of written memoranda and sketches if required.
 - C. Provide guidance on the related architectural and engineering accommodations that will be required. Review and advice will take place in meetings as outlined below, and be issued in the form of sketches and written reports; and memoranda. Meetings and related travel during the Schematic Design phase of the project within this proposal are limited to: One partial day of meetings in the San Francisco Bay Area, CA.
 - D. Contract Documents Phase: Based upon a written authorization from the Architect, provide the following services during the Contract Documents phase of the project:
 - Detail Development: We will continue to assist the Architect and Engineers in developing detail of the project within Consultant's field of responsibility. Solutions will be developed in meetings and in the form of sketches and written memoranda.



2. Production Systems Documentation: provide one preliminary and one final set of drawings and specifications for the systems listed above. Deliverables will include contract document - level documents that shall set forth in detail the systems within Consultant's field of responsibility, sufficient to bid and construct the systems, and to be used for coordination with other Consultants. Drawings will be developed in the current release of 2D AutoCAD (saved backward as required) and specifications, if necessary, will be in standard CSI format. Documents will be provided in .pdf and/or hard copy only. Building background 2D AutoCAD compatible files and all updates and revisions thereto shall be provided by the Architect. Changes in specification format or drawing organization after the initial format is issued by the Architect shall be considered an additional service.

 Review: provide a thorough review of one preliminary set and the final CD set of drawings to aid in the overall coordination of the documents. Recommendations will be provided in a written report and/or marked-up

drawings. The Architect will provide .pdf sets for review.

 Meetings: Meetings and related travel during the Contract Documents phase of the project within this proposal are limited to: Two partial days of

meetings in CA Bay Area.

 Agency Review/Bidding: Agency Review; be available by telephone to answer questions from the Architect or Building Agency within Consultant's field of responsibility. Agency meetings or exhaustive code analysis will be considered an additional service.

Bidding: answer bid questions, review bids and advise the Client as to their completeness relative to the bld documents. Pre-bid meetings, bid review meetings and contractor interviews are not included in this scope, but are

available as an additional service.

7. Redesign: Should it be necessary to invoke substantial redesign of the systems for which Consultant is responsible due to the receipt of bids over the Client's approved budget and contingency for those systems, Consultant will provide revised documents at no additional cost. Any redesign efforts due to overages outside of Consultant's systems responsibility, or revisions in their criteria or scope based on other Consultants' work will be considered an additional service.

 Construction: Based upon the successful award of the contract for construction and authorization to proceed, provide construction administration services as outlined herein within Consultant's field of responsibility. RFI's, bulletins and change orders: Respond to issues that

arise within Consultant's field of responsibility.

9. Shop Drawings: review and stamp two submissions of shop drawings for each specification section Consultant authors. Review shop drawings of systems directly related or adjacent to theatrical function such as structural and sprinkler layouts in production spaces, mechanical and production related electrical. For areas outside of Consultant's field, provide a letter of comments and/or mark-ups, but not stamp them.



- 10. Intermediate Site Visits: visit the site during construction at times appropriate to observe the work in progress in conformance with the design intent of the bid documents and to discuss and assist in coordinating solutions. Provide a written report after each visit. Intermediate site visits and related travel within this scope of work will be limited to: Two partial personnel-day visits. Further intermediate visits are available as an additional service.
- 11. Final Checkouts: Based upon written notice from the Contractor that the work within Consultant's field is complete, provide a final checkout of all production systems Consultant has specified. A written punchlist will be provided. Further backcheck of systems will be considered an additional service. Specifications include a clause stating that if Consultant is requested to review systems that are incomplete in actually, the Contractor will be back-charged for a repeat checkout. Checkout time will be limited to: Two personnel-days of checkout sessions.

E. Assumptions:

1. The project is to include a Video and audio recording studio.

2. The project will be administered as a state funded, design-bid-build project and under the jurisdiction of the California DSA. The project will involve new and

renovated construction and new technical systems.

3. Work will be in two basic areas of consultation, architectural and engineering aspects that affect the facility's function, and theatre production systems and AV systems and accommodations. Typical architectural and engineering guidance includes:

Program verification

Adjacency and dimensional planning

Performer and technical circulation, technical areas and stage configurations

Structural, mechanical, electrical and piping criteria for production operation

and systems accommodations

 Assumes a level of sophistication of the production systems within the maximum budgets as assumed from a typical CA High School Career Technical Education space project budget. Should the systems increase in scope, Consultant's fees will be equitably adjusted.

5. Related structural support elements and the structure for technical levels such as floors, catwalks and gridirons shall be the responsibility of the Structural Engineer.

6. The production equipment will be specified in Division 11 of the specifications. All related electrical design, components and services that control or fall under Division 26 shall be the responsibility of the Electrical Engineer. For low voltage production control systems, Consultant's scope includes specification of theatrical wiring devices, point to point diagrams, infrastructure criteria and wire types, but not design or documentation of the Div. 26 infrastructure such as conduit size and route, power wire, back boxes, or any power systems.

Assumes that all building-integrated systems as well as FF&E equipment packages are designed, coordinated, documented and bid within the base building design

and construction process.



- 8. Coordination of design, bldding and construction of these systems outside of the base contract for construction will be considered an additional service.
- 9. Consultant will not be providing services in IT, communications, acoustics or noise isolation in this scope of work.
- 10. Professional stamping and representation to building agencies is not included in this scope of work. In our experience, professional stamping of production systems documents is not normally required by building agencies.

F. Exclusions

- The following tasks are not included in this scope of work and would be considered an additional service:
 - a. Work required due to errors outside of our field.
 - b. Responses to RFI's where the information is within the document set.
 - c. Incorporation of addenda into the Construction Documents.
 - d. Further review of resubmitted sections.
 - e. Review of submissions outside of the Contractor's Submittal Schedule.
 - Review of Change Order Proposals requiring research, evaluation or preparation or revision of Instruments of Service.
 - g. Evaluation of extensive number claims submitted by the Contractor or others in connection with the Work.
 - h. Evaluation of Substitutions after Award of Construction Contract unless due to unavailability or unsuitability of specified product or system.
 - Preparation of design and documentation for complex Bid Alternates or an unusual quantity of Bid Alternates.
 - Preparation of design and documentation for Owner initiated Proposal Requests after Construction Contract Award.
 - k. More than 1 observation to determine whether Work is Substantially Complete in accordance with Contract Documents.
 - I. More than 1 observation to determine Final Completion of the Work in accordance with Contract Documents.
 - m. Providing Contract Administration Services more than 60 days after the date of Substantial Completion of the Work.



ASR FEE SCHEDULE

1. PROJECT FEE SCHEDULE

LCA Architects	Hours	Rate	Fee
Schematic Design		\$195	\$0.00
Design Development		\$195	\$0.00
Construction Documents		\$195	\$0.00
DSA Review & Approval		\$195	\$0.00
Bidding		\$195	\$0.00
Construction Administration		\$195	\$0.00
Project Closeout		\$195	\$0,00
SUBTOTAL			\$0.00
Consultant: Shalleck Collaborative Inc.			\$22,000.00
Total			\$22,000.00

if you have any questions, please let us know.

We look forward to being of assistance with this additional work.

Thank you,

Carl Catopos, Cl LCA Architects DISTRICT REPRESENTATIVE

Authorization of Additional Services Indicated

DATE

ATTACHMENTS

1

Exhibit A- Shalleck Collaborative Proposal dated 2/22/18, (8 pages)

Planning and Design of Theatres : Production Systems | AV

February 22, 2018

To: Carl Campos

LCA Architects

590 Ygnacio Valley Road, Suite 310,

Walnut Creek, CA 94596

cc: Joel Williams, Architect

LCA Architects

re: Oakland USD - Freemont HS Modernization and New Construction

Increment #3 - Building B Renovation

Proposal for Theatre and AV Consulting Services

Dear Carl,

Thank you for inviting The Shalleck Collaborative, Inc. (The SC) to join your design team for the Freemont HS Increment 3 project. In response to your request and based upon your e-mails and attachments from 2/20/18 and our assumptions of what the project should require, we are pleased to submit the following proposal for theatre and AV consulting services. If authorized to proceed, this proposal would become the agreement or the scope of work attachment to a formal agreement based on standard AIA documents.

We would also like to take this opportunity to suggest that the related scopes of work by other Consultants be verified and coordinated, as our work will be integrated with efforts primarily of the Architect, Structural, Electrical, Mechanical/Fire Protection, Cost and Code Consultants. The extent and limits of our work are described herein, but if there are any questions, we encourage an open dialog with those consultants.

Project Description

This proposal assumes the project to include a Video and audio recording studio.

The project will be administered as a state funded, design-bid-build project and under the jurisdiction of the California DSA. The project will involve new and renovated construction and new technical systems.

Scope of Work

Field of Responsibility

The SC's work will be in two basic areas of consultation: architectural and engineering aspects that affect the facility's function, and theatre production systems and AV systems and accommodations. Typical architectural and engineering guidance includes:

- Program verification
- Adjacency and dimensional planning

1

- Performer and technical circulation, technical areas and stage configurations
- Structural, mechanical, electrical and piping criteria for production operation and systems accommodations

Planning and Design of Theatres (Rosdiction Systems (A)

Production Systems Documentation

This proposal includes planning, criteria, design and oversight as described below for the following typical Production Systems:

- Production Rigging Systems (maximum budget assumed: \$50,000)
- Production Lighting Control (maximum budget assumed: \$50,000)
- Audio Visual Systems (maximum budget assumed: \$200,000)

FF&E:

- Draperies
- Production Lighting Fixtures
- Portable AV Equipment

Maximum budgets assumed: This proposal assumes a level of sophistication of the production systems within the maximum budgets as assumed from a typical CA High School Career Technical Education space project budget. Should the systems increase in scope, our fees will be equitably adjusted.

Related Services Limits

Architectural and engineering services are not included in this scope of work. Although we are versed in the applicable codes and trades, and will make recommendations for their design intent, this proposal assumes that the Architect of Record and related Engineers are providing complete professional services as required by governing laws, codes and governmental agencies.

Related structural support elements and the structure for technical levels such as floors, catwalks and gridirons shall be the responsibility of the Structural Engineer.

The production equipment will be specified in Division 11 of the specifications. All related electrical design, components and services that control or fall under Division 26 shall be the responsibility of the Electrical Engineer. For low voltage production control systems, this proposal includes specification of theatrical wiring devices, point to point diagrams, infrastructure criteria and wire types, but not design or documentation of the Div. 26 infrastructure such as conduit size and route, power wire, back boxes, or any power systems.

This proposal assumes that all building-integrated systems as well as FF&E equipment packages are designed, coordinated, documented and bid within the base building design and construction process. Coordination of design, bidding and construction of these systems outside of the base contract for construction will be considered an additional service.

The SC will not be providing services in IT, communications, acoustics or noise isolation in this scope of work.

Professional stamping and representation to building agencies is not included in this scope of work. In our experience, professional stamping of production systems documents is not normally required by building agencies.

Program Verification and Schematic Design

Design Progress: Within our field of responsibility, we will assist the Architect in reviewing the program and design work that has been accomplished to date. Focus of the review will be on determining the highest and best of use of the available resources with the intent of maximizing aesthetic impact, and education and production functionality. Review and advice will take place in meetings as outlined below and be issued in the form of written memoranda and sketches if required.

Engineering Accommodations: We will provide guidance on the related architectural and engineering accommodations that will be required. Review and advice will take place in meetings as outlined below, and be issued in the form of sketches and written reports and memoranda.

Production Systems Budget Recommendations: We will provide budget recommendations for the systems as outlined in the narrative.

Meetings: Meetings and related travel during the Schematic Design phase of the project within this proposal are limited to:

One partial day of meetings in the San Francisco Bay Area, CA

Contract Documents Phase

Based upon a written authorization from the Architect, we will provide the following services during the Contract Documents phase of the project:

Detail Development: We will continue to assist the Architect and Engineers in developing detail of the project within our field of responsibility. Solutions will be developed in meetings and in the form of sketches and written memoranda.

Production Systems Documentation: We will provide one preliminary and one final set of drawings and specifications for the systems listed above. Deliverables will include contract document level documents that shall set forth in detail the systems within our field of responsibility, sufficient to bid and construct the systems, and to be used for coordination with other Consultants.

Drawings will be developed in the current release of 2D AutoCAD (saved backward as required) and specifications, if necessary, will be in standard CSI format. Documents will be provided in .pdf and/or hard copy only. Building background 2D AutoCAD compatible files and all updates and revisions thereto shall be provided by the Architect. Changes in specification format or drawing organization after the initial format is issued by the Architect shall be considered an additional service.

Review: We will provide a thorough review of one preliminary set and the final CD set of drawings to aid in the overall coordination of the documents. Recommendations will be provided in a written report and/or marked-up drawings. The Architect will provide .pdf sets for our review.

Meetings: Meetings and related travel during the Contract Documents phase of the project within this proposal are limited to:

Two partial days of meetings in CA Bay Area

Agency Review/Bidding

Agency Review: We will be available by telephone to answer questions from the Architect or Building Agency within our field of responsibility. Agency meetings or exhaustive code analysis will be considered an additional service.

Bidding: We will answer bid questions, review bids and advise the Client as to their completeness relative to the bid documents. Pre-bid meetings, bid review meetings and contractor interviews are not included in this proposal, but are available as an additional service.

Redesign: Should it be necessary to invoke substantial redesign of the systems for which we are responsible due to the receipt of bids over the Client's approved budget and contingency for those systems, we will provide revised documents at no additional cost. Any redesign efforts due to overages outside of our systems responsibility, or revisions in their criteria or scope based on other Consultants work will be considered an additional service.

Construction

Based upon the successful award of the contract for construction and authorization to proceed, we will provide construction administration services as outlined herein within our field of responsibility.

RFF's, bulletins and change orders: We will respond to issues that arise within our field of responsibility.

Shop Drawings: We will review and stamp two submissions of shop drawings for each specification section we author. We will review shop drawings of systems directly related or adjacent to theatrical function such as structural and sprinkler layouts in production spaces, mechanical and production related electrical. For areas outside of our field, we will provide a letter of comments and/or mark-ups, but we will not stamp them.

Construction Phase Additional Services: The following tasks are not included in this scope of work and would be considered an additional service:

- Work required due to errors outside of our field.
- Responses to RFI's where the information is within the document set.
- Incorporation of addenda into the Construction Documents.
- Further review of resubmitted sections.
- Review of submissions outside of the Contractor's Submittal Schedule.
- Review of Change Order Proposals requiring research, evaluation or preparation or revision of Instruments of Service.
- Evaluation of extensive number claims submitted by the Contractor or others in connection with the Work.
- Evaluation of Substitutions after Award of Construction Contract unless due to unavailability or unsuitability of specified product or system.
- Preparation of design and documentation for complex Bid Alternates or an unusual quantity of Bid Alternates.
- Preparation of design and documentation for Owner initiated Proposal Requests after Construction Contract Award.
- More than 1 inspection to determine whether Work is Substantially Complete in accordance with Contract Documents.
- More than 1 inspection to determine Final Completion of the Work in accordance with Contract Documents
- Providing Contract Administration Services more than 60 days after the date of Substantial Completion of the Work.

Planning and Design of Theatres (Production Systems, AV)

Intermediate Site Visits: We will visit the site during construction at times appropriate to observe the work in progress in conformance with the design intent of the bid documents and to discuss and assist in coordinating solutions. We will provide a written report after each visit. Intermediate site visits and related travel within this scope of work will be limited to:

Two partial personnel-day visits

Further intermediate visits are available as an additional service.

Final Checkouts: Based upon written notice from the Contractor that the work within our field is complete, we will provide a final checkout of all production systems we have specified. A written punchlist will be provided. Further backcheck of systems will be considered an additional service. We will include in our specifications a clause stating that if we are requested to review systems that are incomplete in actuality, the Contractor will be back-charged for a repeat checkout. Checkout time will be limited to:

Two personnel-days of checkout sessions

Project Schedule

This proposal assumes the following schedule:

Programming verification +

Schematic Design February 2018

Construction Documents

February - March 2018

Agency Review/Bid

March 2018 - August 2018

Construction Administration August 2018 – November 2019

Should this schedule be extended due to causes other than our own, our fees will be equitably adjusted.

Fees

Compensation for the services outlined herein will be billed on a fixed fee plus reimbursable expenses basis. Fees will be as follows. Expenses are included in these fees.

P	nase	Base Fee	
	Programming Verification +		
	Schematic Design	\$3,300	
	Construction Documents	\$12,100	
	Agency Review/Bid	\$1,100	
	Construction Administration	\$5,500	
à	Total Fee	\$22,000	

Should a design-build method of delivery be engaged for related architectural of engineering elements our fees will be increased by 10% from the phase in which that service commences.

Planning and Design of Theatres Production Systems AV

Rates

The Shalleck Collaborative's hourly rates for 2018 are as follows:

Employee	Rate
 Principal Project Manager and Systems Designer Draftsperson 	\$175-\$250 \$120-\$175 \$110-\$130

These rates may be adjusted annually as of January 1st of each year. Invoices will be issued monthly and are due within 30 days.

Reimbursable Expenses

Reimbursable expenses are included in the fee limits quoted above. Expenses will be billed at cost plus a 10% mark-up. Expenses typically include:

- Travel to meetings and the project site from Berkeley, CA
- Meals during meetings or site visits
- Printing and plotting costs
- Communications including telephone, fax and delivery charges

Expenses beyond of the number of printings or meetings/site visits as outlined above or expenses for any travel beyond a 50 mile radius of the project site or the Shalleck collaborative Offices in Berkeley, CA shall be billed as an additional service.

Additional Compensatory Items

In addition to the fees and expenses listed herein, the Architect shall provide at no cost to The SC as a part of compensation, a complete set of promotional renderings if made during the course of the project, and professional photography of the completed project. Deliverables shall include professionally prepared high resolution digital photography files of the performance and educational spaces and full rights of use by The SC for promotional and informational use. All subsequent use of these materials by The SC will include credit to the Architect and Render/Photographer(s).

Where the Architect is mentioned in materials and promotion for the project, The Shalleck Collaborative, Inc. will be credited as Theatre and AV Consultant.

Additional Services

Services outside of those within this proposal will be considered additional and will not be provided unless authorized in writing by the Architect. They will be provided on a time and materials basis and billed at the rates listed above.

Termination

An agreement may be terminated by either party should the other party fail substantially to perform under the terms of the agreement, and after good faith has been extended by stipulating in writing that

Plantage and to the size | Product on Systems (AV)

cause is immanent. Termination shall be effective ten working days after written notice is received. Fees and expenses shall be paid to The SC through the time that termination becomes effective, and shall include fees related to the orderly termination of this agreement including but not limited to demobilization, associated overhead costs and all other expenses directly resulting from the termination.

Ownership and Use of the Documents

All reports, drawings, specifications, computer files, field data, notes and other documents and instruments (collectively called "the documents") prepared by The SC as instruments of service shall remain the property of The SC. The SC shall retain all common law, statutory and other reserved rights including copyright thereto. License to use and reprint the documents for use on this specific project by the building Owner shall be granted. No party outside of The SC may reuse or make any modification to the documents without the prior written authorization of The SC. The Client shall agree, to the fullest extent permitted by law, to indemnify and hold harmless The SC, its officers, directors, employees and its subconsultants against any damages, liabilities or costs, including reasonable attorneys' fees and defense costs, arising from or allegedly arising from or in any way connected with the unauthorized reuse or modification of the documents by the Client or any person or entity that acquires or obtains the documents from or through the Client without the written authorization of The SC.

Other Terms and Conditions

When included in The SC's scope of services, budget recommendations are prepared on the basis of The SC's experience and qualifications and represent The SC's judgment as a professional generally familiar with the industry. However, since The SC has no control over the cost of labor, materials, administrative means, timing, equipment or services furnished by others, Contractors' methods of determining prices, or competitive bidding or market conditions, The SC can not and does not guarantee that proposals, bids, or actual construction cost will not vary from The SC's budget recommendations.

Record document services or plotting on materials other than vellum/bond are not included in this proposal, but are available as an additional service.

Neither warranty nor post occupancy services are included in this proposal.

Work with respect to the discovery, identification or remediation of hazardous materials is not included in this proposal.

We will not provide marketing or fundraising materials for the facility.

Other terms shall be per an applicable standard AIA contract to be executed shortly after notice to proceed.

Panning and Design of theore (Words From Systems) AV

Authorization

If this proposal is accepted, please return one originally signed copy or forward an agreement of your making for our review and signature. If work is to begin prior to the execution of a contract, we will require a written authorization to proceed and letter of intent that references this proposal. Should an agreement not be reached for any reason after authorization to proceed is issued, all fees and expenses provided through the date of such resolution shall be paid to The SC.

We look forward to working with you.

Sincerely,

Adam Shalleck, FAIA.

President, The Shalleck Collaborative, Inc.

Agreed:

Name, Title

date

1



CERTIFICATE OF LIABILITY INSURANCE

DATE (MM/DD/YYYY) 4/5/2018

THIS CERTIFICATE IS ISSUED AS A MATTER OF INFORMATION ONLY AND CONFERS NO RIGHTS UPON THE CERTIFICATE HOLDER. THIS CERTIFICATE DOES NOT AFFIRMATIVELY OR NEGATIVELY AMEND, EXTEND OR ALTER THE COVERAGE AFFORDED BY THE POLICIES BELOW. THIS CERTIFICATE OF INSURANCE DOES NOT CONSTITUTE A CONTRACT BETWEEN THE ISSUING INSURER(S), AUTHORIZED REPRESENTATIVE OR PRODUCER, AND THE CERTIFICATE HOLDER.

IMPORTANT: If the certificate holder is an ADDITIONAL INSURED, the policy(les) must have ADDITIONAL INSURED provisions or be endorsed. If SUBROGATION IS WAIVED, subject to the terms and conditions of the policy, certain policies may require an endorsement. A statement on this certificate does not confer close to the certificate holder in lieu of such endorsement(s).

PRODUCER		CONTACT Sarah D'anjou			
Dealey, Renton & Associates P. O. Box 12675		PHONE (AV. No. Ext). 510-465-3090 (AV.	K, Nol. 510-452-2193		
Oakland CA 94604-2675		E-MAIL ADDRESS: sdanjou@dealeyrenton.com			
		insuher(s) Affording Coverage	NAIC #		
		INSURER A: Hartford Casualty Insurance Co.	29424		
INBURED	LCAARCHIT	INSURER B National Union Fire Ins Co PittsburghPA	19445		
LCA Architects, Inc. 590 Ygnacio Valley Road		INSURER C: American Automobile Ins. Co.	21849		
Walnut Creek CA 94596		изивел в Arch Insurance Company	11150		
		INSURER E			
		INSURER F :			

COVERAGES

CERTIFICATE NUMBER: 1455315658

REVISION NUMBER:

THIS IS TO CERTIFY THAT THE POLICIES OF INSURANCE LISTED BELOW HAVE BEEN ISSUED TO THE INSURED NAMED ABOVE FOR THE POLICY PERIOD INDICATED. NOTWITHSTANDING ANY REQUIREMENT, TERM OR CONDITION OF ANY CONTRACT OR OTHER DOCUMENT WITH RESPECT TO WHICH THIS CERTIFICATE MAY BE ISSUED OR MAY PERTAIN, THE INSURANCE AFFORDED BY THE POLICIES DESCRIBED HEREIN IS SUBJECT TO ALL THE TERMS, EXCLUSIONS AND CONDITIONS OF SUCH POLICIES. LIMITS SHOWN MAY HAVE BEEN REDUCED BY PAID CLAIMS.

TR		TYPE OF INS	URAN	CE	ADDL	SUBR		POLICY EFF (MM/DD/YYYY)	POLICY EXP (MM/DD/YYYY)	LIM	its
A	X COMMERCIAL GENERAL LIABILITY			Υ	Y	57SBWLQ8132	5/30/2017	5/30/2018	EACH OCCURRENCE	\$ 1,000,000	
	CLAIMS MADE X OCCUR					1111		PREMISES (EA occurrence)	\$ 1,000,000		
			-					11		MED EXP (Any one parson)	\$ 10,000
					1		1 1		PERSONAL & ADV INJURY	\$ 1,000,000	
	GEN	N'L AGGREGATE LIMI	TAPPL	JES PER:				10		GENERAL AGGREGATE	\$ 2,000,000
		POLICY X PRO	: [TOC				- 1		PRODUCTS - COMP/OP AGO	\$ 2,090,000
		OTHER:						1			\$
	AUTOMOBILE LIABILITY								COMBINED SINGLE LIMIT (En accident)	\$	
1		ANY AUTO			W 3			- 4		BODILY INJURY (Per person)	\$
		OWNED SCHEOULED AUTOS ONLY			0					BODILY INJURY (Per acciden	1) 5
	HIRED NON-OWNED AUTOS ONLY			T			1 1	1	PROPERTY DANAGE	5	
	AUTOS CHET							12 - Chamilton	3		
9	X UMBRELLALIAB X OCCUR				BE031239695	5/30/2017	5/30/2018	EACH OCCURRENCE	\$ 4,000 000		
1		EXCESS LIAB CLAIMS-MADE					1 1		AGGREGATE	\$ 4,000,000	
- 1	DED RETENTIONS		1							5	
		EXERS COMPENSATE	MC			Y	SCW0001811801	1/1/2018	1/1/2019	X STATUTE ER	
AND EMPLOYERS' LIABILITY ANYPROPRIETOR PARTNERS X ECUTIVE				PROPRIETOR/PARTNER/EXECUTIVE 118			1	E.L. EAGH ACCIDENT	5 1,000,000		
OFFICERAMENTERSCLUDED9 (Mandatory in NH) If yes, describe under DESCRIPTION OF OPERATIONS below			atory in NHI		E.1. DISEASE - FA EMPLOYE	E \$1,000.000					
								EL DISEASE - POLICY LIMIT	\$ 1,000,000		
U						PAAEP0020101	12/1/2017	12/1/2018	\$2,000,000	per Claim Annual Aggregate	

DESCRIPTION OF OPERATIONS / LOCATIONS / VEHICLES (ACORD 101, Additional Remarks Schedule, may be attached it more space to required)

Re: Fremont New Construction Project - Oakland Unified School District is named as an Additional Insured as respects General Liability as required per written contract or agreement. Insurance coverage includes waiver of subrogation per the attached.

CERTIFICATE HOLDER	CANCELLATION 30 Day Notice of Cancellation			
Oakland Unified School District	SHOULD ANY OF THE ABOVE DESCRIBED POLICIES BE CANCELLED BEFORE THE EXPIRATION DATE THEREOF, NOTICE WILL BE DELIVERED IN ACCORDANCE WITH THE POLICY PROVISIONS.			
955 High Street Oakland CA 94601-4404	AUTHORIZED REPRESENTATIVE			

© 1988-2015 ACORD CORPORATION. All rights reserved.

1

ADDITIONAL COVERAGES BY WRITTEN CONTRACT, AGREEMENT OR PERMIT

This is a summary of the coverage provided under the following form (complete form available):

BUSINESS LIABILITY COVERAGE FORM SS 00 08 04 05

Additional Insured When Required by Written Contract, Written Agreement or Permit

WHO IS AN INSURED under Section C. is amended to include as an additional insured, but only with respect to liability for "bodily injury", "property damage" or "personal and advertising injury" caused, in whole or in part, by your acts or omissions or the acts or omissions of those acting on your behalf:

(a) In the performance of your ongoing operations;

(b) In connection with your premises owned by or rented to you; or

- (c) In connection with "your work" and included within the "products completed operations hazard", but only if
 - (i) The written contract or written agreement requires you to provide such coverage to such additional insured; and
 - (ii) This Coverage Part provides coverage for "bodily injury" or "property damage" included within the "products completed operations hazard".

The person(s) or organization(s) are additional insureds when you have agreed, in a written contract, written agreement or because of a permit issued by a state or political subdivision, that such person or organization be added as an additional insured on your policy, provided the injury or damage occurs subsequent to the execution of the contract or agreement, or the issuance of the permit.

A person or organization is an additional insured under the provision only for that period of time required by the contract, agreement or permit.

With respect to the insurance afforded to the additional insured, this insurance does not apply to: "Bodily injury", "property damage" or "personal and advertising injury" arising out of the rendering of, or failure to render, any professional architectural, engineering or surveying services, including:

- (a) The preparing, approving, or failure to prepare or approve, maps, shop drawings, oplnions, reports, surveys, field orders, change orders, designs or drawings and specification; or
- (b) Supervisory, inspection, architectural or engineering activities.

The limits of Insurance that apply to additional insureds are described in Section D. Limits Of Insurance.

How this insurance applies when other insurance is available to an additional insured is described in the Other Insurance Condition in Section E. Liability And Medical Expenses General Conditions.

No person or organization is an insured with respect to the conduct of any current or past partnership, joint venture or limited liability company that is not shown as a Named Insured in the Declarations.

Other Insurance

If other valid and collectible insurance is available for a loss we cover under this Coverage Part, our obligations are limited as follows:

When You Add Others As An Additional Insured To This Insurance: That is other insurance available to an additional insured. However, the following provisions apply to other insurance available to any person or organization who is an additional insured under this Coverage Part:

- (a) Primary Insurance When Required By Contract: This insurance is primary if you have agreed in a written contract, written agreement or permit that this insurance be primary. If other insurance is also primary, we will share with all that other insurance by the method described in c, below.
- (b) Primary And Non-Contributory To Other Insurance When Required By Contract: If you have agreed in a written contract, written agreement or permit that this insurance is primary and non-contributory with the additional insured's own insurance, this insurance is primary and we will not seek cogtribution from that other insurance.

Paragraphs (a) and (b) do not apply to other insurance to which the additional insured has been added as an additional insured.

c. Method Of Sharing

If all the other insurance permits contribution by equal shares, we will follow this method also. Under this approach, each insurer contributes equal amounts until it has paid its applicable limit of insurance or none of the loss remains, whichever comes first.

If any of the other insurance does not permit contribution by equal shares, we will contribute by ilmits. Under this method, each insurer's share is based on the ratio of its applicable limit of insurance to the total applicable limits of insurance of all insurers.

Waiver of Subrogation

If you have waived any rights of recovery against any person or organization for all or part of any payment, including Supplementary Payments, we have made under this Coverage Part, we also waive that right, provided you waived your rights of recovery against such person or organization in a contract, agreement or permit that was executed prior to the injury or damage

Workers' Compensation and Employers' Liability Insurance Policy Waiver of Our Right to Recover From Others Endorsement - California WC 04 03 06

If the following information is not complete, refer to the appropriate Schedule attached to the policy.

Insured: LCA Architects, Inc.

Policy Number SCW0001811801

Producer: Dealey, Renton & Associates

Effective Date 1/1/2018

Schedule

Person or Organization
Oakland Unified School District
955 High Street
Oakland CA 94601-4404

Job Description
Re: Fremont New Construction Project - Oakland
Unified School District.

Additional Premium %

We have the right to recover our payments from anyone liable for an injury- covered by this policy. We will not enforce our right against the person or organization named in the Schedule. (This agreement applies only to the extent that you perform work under a written contract that requires you to obtain this agreement from us.) You must maintain payroll records accurately segregating the remuneration of your employees while engaged in the work described in the Schedule.

The additional premium for this endorsement shall be the percentage, as shown in the Schedule applicable to this endorsement, of the California workers' compensation premium otherwise due on such remuneration.

Authorized Representative



Policy Number: 606667707

Date Enlered: 04/05/2018

DATE (MM/DD/YYYY)

4/ 5/2018

CERTIFICATE OF LIABILITY INSURANCE

THIS CERTIFICATE IS ISSUED AS A MATTER OF INFORMATION ONLY AND CONFERS NO RIGHTS UPON THE CERTIFICATE HOLDER. THIS CERTIFICATE DOES NOT AFFIRMATIVELY OR NEGATIVELY AMEND, EXTEND OR ALTER THE COVERAGE AFFORDED BY THE POLICIES BELOW. THIS CERTIFICATE OF INSURANCE DOES NOT CONSTITUTE A CONTRACT BETWEEN THE ISSUING INSURER(S), AUTHORIZED REPRESENTATIVE OR PRODUCER, AND THE CERTIFICATE HOLDER.

IMPORTANT: If the certificate holder is an ADDITIONAL INSURED, the policy(ies) must have ADDITIONAL INSURED provisions or be endorsed. If SUBROGATION IS WAIVED, subject to the terms and conditions of the policy, certain policies may require an endorsement. A statement on this certificate does not confer rights to the certificate holder in lieu of such endorsement(s).

RODUCER

R


peter konn insurant	_	_	PHONE (A/C, N	, En); (92)	820-1600) FAX	Hoj: (92	5) 820-1684
3000 Citrus Circle		e 116	E-MAIL ADDRE	ss pkohni	nsurance	@gmail.com		
Walnut Creek, CA 9	1598		S. S			RDING COVERAGE		NAICH
			INSURE	RA, Truck				21709
INSURED LCA Architects Inc.			INSURE					
			INSURE	500				
590 Ygnacio Valley	Road.	Suite 310	INSURE					
Walnut Creek, CA 94			INSURE					
			INSURE					
COVERAGES CER	TIFICAT	E NUMBER:	Linadre	A.F.		REVISION NUMBER	2.	-
THIS IS TO CERTIFY THAT THE POLICIES INDICATED. NOTWITHSTANDING ANY RECERTIFICATE MAY BE ISSUED OR MAY EXCLUSIONS AND CONDITIONS OF SUCH	OF INSU QUIREME PERTAIN, POLICIES	RANCE LISTED BELOW HA ENT. TERM OR CONDITION THE INSURANCE AFFORD LUMITS SHOWN MAY HAV	OF ANY DED BY T	CONTRACT OF THE POLICIES REDUCED BY	DESCRIBED PAID CLAIMS.	DOWNENT WITH RESP	ECT TO	WHICH THIS
LYR TYPE OF INSURANCE	NED WY	POLICY NUMBER		(MM/DD/YYYY)	POLICY EXP		etimi.	
COMMERCIAL GENERAL LIABILITY						EACH OCCURRENCE	s	
CLAIMS-MADE OCCUR						DAMAGE TO RENTED PREMISES (Ea occurrence)	s	
	1 1				/	MED EXP (Any one person)	1	
				k n		PERSONAL & ADV INJURY	8	
GENT AGGREGATE LIMIT APPLIES PER:				1		GENERAL AGGREGATE	\$	
POLICY PRO- JEGT LOC	1 1				N 3	PRODUCTS - COMPIOP A	3G \$	
OTHER							\$	
AUTOMOBILE LIABILITY						COMBINED SINGLE LIMIT (Ea accident)	\$1	,000,000
A OTUA YAA	X X	606667707		5/30/2018	5/30/2019	BODILY INJURY (Per perso	n) \$	
OWNED SCHEDULED AUTOS ONLY						BODILY INJURY (Per accid	ent) \$	
HIRED NON-OWNED AUTOS ONLY						PROPERTY DAMAGE (Per accident)	\$	
ACTOS SILES							\$	
UMBRELLA LIAB OCCUR	- 1					EACH OCCURRENCE	s	
EXCESS LIAB CLAIMS-MADE						AGGREGATE	1 5	
DED RETENTION S							5	
WORKERS COMPENSATION						PER OT ER	H-	
AND EMPLOYERS' LIABILITY ANY PROPRIETOR/PARTNER/EXECUTIVE	1 1					EL EACH AGCIDENT	s	
OFFICER/MEMBER EXCLUDED? (Mandatory In NH)	N/A					E.L. DISEASE - EA EMPLO	YEE S	
If yes, describe under DESCRIPTION OF OPERATIONS below						EL DISEASE - POLICY LIN		
descent tide of oretrationalism								
							- 1	
DESCRIPTION OF OPERATIONS / LOCATIONS / VEHICL	ES (ACOR	C 101, Additional Remarks Sched	ulė, may bo	attached if more	apaca la requirer	1)		
2018 Henda Accord Touring; VIN:								
2009 Lexus LS460; VIN: JTHBL46F0	9508848	3.1						
2015 Mercedes Benz S 550) VIN: W								
2018 Toyota Avalon Hyb.: 4T1BD1E	B8JU060	1076						
CERTIFICATE HOLDER			CAN	CELLATION				
CERTIFICATE HOLDER Dakland Unified School	Distr	ict	CANA	- LLLY II ON	_			
Attn: Karen Bullocks/			SHO	OULD ANY OF	THE ABOVE I	DESCRIBED POLICIES	BE CANC	ELLED BEFORE
Facilities Planning 6						EREOF, NOTICE WIL	L BE	DELIVERED IN
955 High Street			ACC	ORDANCE WI	TH THE POLIC	Y PROVISIONS.		
Cakland, CA 94603			AUTHO	RIZEO REPRESE	NT A TIVE	1	1	

© 1988-2015 ACORD CORPORATION. All rights reserved,

1

Peter Kohn

Per Fremont High School Improvements



Board Office Use: Le	
File ID Number	18-0495
Introduction Date	3-28-2018
Enactment Number	18-057-3
Enactment Date	3/28/18 0



Memo

To

Board of Education

From

Kyla Johnson-Trammen, Superimendent and Secretary, Board of Education Roland Broach, Interim Deputy Chief, Facilities Planning and Management

Board Meeting Date

March 28, 2018

Subject

Amendment No. 1, an Architectural Agreement -LCA Architects -Fremont New

Construction Project

Action Requested

Approval by the Board of Education of Amendment No. 1, for an Architectural Agreement between the District and LCA Architects, Oakland, CA, for the latter to provide additional professional services for seismic strengthening of the roof and tie to walls as well as repairs to the exterior building façade, in conjunction with the Fremont New Construction Project, in the additional amount of \$74,760.00, increasing the Agreement not to exceed amount from \$5,316,000.00 to \$5,390,760.00. All remaining portions of the agreement shall remain in full force and effect.

*Agreement approved April 13, 2016; File No. 16-0232; Enactment No. 16-0485

Additional services needed for safety concerns for the upgrade to the existing building.

Discussion

100.00%

LBP (Local business participation percentage)

Recommendation

Approval by the Board of Education of Amendment No. 1, for an Architectural Agreement between the District and LCA Architects, Oakland, CA, for the latter to provide additional professional services for seismic strengthening of the roof and tie to walls as well as repairs to the exterior building façade, in conjunction with the Fremont New Construction Project, in the additional amount of \$74,760.00, increasing the Agreement not to exceed amount from \$5,316,000.00 to \$5,390,760.00. All remaining portions of the agreement shall remain in full force and effect.

* Agreement approved April 13, 2016; File No. 16-0232; Enactment No. 16-0485

Fund 21, Measure J

Fiscal Impact

Attachments

· Amendment No. 1, including scope of work

Consultant Proposal



CONTRACT JUSTIFICATION FORM This Form Shall Be Submitted to the Board Office With Every Consent Agenda Contract.

Legislative File I	D 140'					
Department:	Facilities Planni	ng and Managem	ent			
Vendor Name:	LCA Architects	/QKA				
Project Name:	Fremont New C	onstruction	Project l	No.: 13158		
Contract Term:	Intended Start:	1/16/2016	Intended End:	12/31/2020		
Annual (if annua	l contract) or To	otal (if multi-yea	r agreement) Cost: \$	574,760.00		į.
Approved by:	Tadashi Nakade	gawa				
ls Vendor a local	l Oakland Busine	ess or have they	meet the requirements	of the		
Local Business P	olicy?	Yes (Na if Uncheck	ed)			
How was this Ve	ndor selected?					
This is amendmen	nt #1 to LCA/QKA	A's original contra	act.	-		amendation (State of 1)
T.						
her =			At the		10.100	1.6.5
Summarize the s	ervices this Vend	dor will be provi	ding.		the week and tie	e flagge and ag
This additional so	ope of services in	ncludes profession nde A \$7 000 ow	nal services for seismic s ner's contingecy has beer	trengthening of n added:	the root and tie	to waits as wen as
Tepan's to the exte	THOI OUTGOING 1440	100,71,073,700				
1						
1						
i.						
Was this contra	ct competitively	bid? [] Yes	(No if Unchacked)			
If No. please ans	wer the following	•				
l) How did you o	determine the pric	e is competitive?				

1

2) Please check the competitive bid exception relied upon:
☐ Educational Materials
Special Services contracts for financial, economic, accounting, legal or administrative services
CUPCCAA Exception (Uniform Public Construction Cost Accounting Act)
☐ Professional Service Agreements of less than \$90,200 (increases a small amount on January 1 of each year)
Construction related Professional Services such as Architects, DSA Inspectors, Environmental Consultants and Construction Managers (require a "fair, competitve selection process)
☐ Energy conservation and alternative energy supply (e.g., solar, energy conservation, co-generation and alternative energy supply sources)
□ Emergency contracts
☐ Technology contracts
electronic data-processing systems, supporting software and/or services (including copiers/printers) over the \$86,000 bid limit, must be competitively advertised, but any one of the three lowest responsible bidders may be selected
contracts for computers, software, telecommunications equipment, microwave equipment, and other related electronic equipment and apparatus, including E-Rate solicitations, may be procured through an RFP process instead of a competitive, lowest price bid process
☐ Western States Contracting Alliance Contracts (WSCA)
 California Multiple Award Schedule Contracts (CMAS) [contracts are often used for the purchase of information technology and software]
☐ Piggyback" Contracts with other governmental entities
Perishable Food
□ Sole Source
Change Order for Material and Supplies if the cost agreed upon in writing does not exceed ten percent of the original contract price
Other, please provide specific exception
3) Not Applicable - no exception - Project was competitively bid

10.0

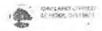


RFP NO. 13158 March 2015

	LEE/SLEE/SLEEF Frems	RESPONSIVE		Proference	Notes
FIRMLITEAM	Name	7/1	PERCENTAGE	Politic	Single AND
Jáckson Leavenworth Designs		Y	50.0%	2pt	
Designa	Powell + Partners/Kawaski	LBE/SLBE	5.0%		Firm will utilize either firm for a minimum of 5% of proposel
	Architects	SLBE	1.0%		
	East Bay Blue Print	SLRBE	3,0%	-	
E-U	Keller Mitchell Telemon Engineering	LBE	3.0%		This firm is certified with the City of Oakland as a LBE. On bid proposal, firm was listed as a SLBE
	Kam Yan & Associates	SLBE	10,0%		This firm is certified with the City of Oakland as a SLBE (Certification # 7014). On bid proposal, firm was listed
	Zeiger Engineers, Inc.	SLBE	11.0%		
	YEI Engineers, Inc.	SLBE	17.0%		
KKCS		TY	100.0%	4pt	
RRUS	KKCS	LBE	40.0%		
	YEI Engineers, Inc.	SLBE	30.0%		
	AE3 Partners, Inc.	SLBE	30.0%		
-		I N	44.0%	Opt	
Kodama Diseno	Kodama Diseno	SLBE	45.0%		City of Oakland dki not verifythat this firm is certified. Firm must show City documentation for LBU credit.
	IDA Structural Engineers	SLBE	16.0%		
	YEI Engineers, Inc.	SLBE	8.0%		
	Zeiger Engineers, Inc.	SLBE	12.0%		
	Sandis Civil Engineers	LBE	4.0%	i i i i i i i i i i i i i i i i i i i	
	Keller Mitchell	SLRBE	4.0%		
		Y	100.0%	2pt	
LCA Architects	10.1.1.1.1	LBE	58.0%	Zpt.	1
	LCA Architects	SLBE	10.0%		
	CallChi Design Group, LLC	SLBE	15,0%		
	KPW Structural Engineers	LBE	10.0%		
	eDesignC	1.80	10.070	The same of the sa	



Prepared by 360 Total Concept 3-9-2015
DESIGN_LBU_Evaluation_OUSD_Various_Projects_under_\$5M_Architectural Services_RFP, Revised



AMENDMENT NO. 1 TO AN ARCHITECTURAL

AGREEMENT CONTRACT

This Amendment is entered into between the Oakland Unified School District (OUSD) and LCA Architects. OUSD entered into an Agreement with CONTRACTOR for services on April 13, 2016 and the parties agree to amend that Agreement as follows: X The scope of work has changed. The scope of work is unchanged. Services: If scope of work changed: Provide brief description of revised scope of work including description of expected final results, such as services, materials, products, and/or reports; attach additional pages as necessary. Attach revised scope of work. The CONTRACTOR agrees to provide the following amended services: The scope of project includes additional professional services for seismic strengthening of the roof and tie to walls as well as repairs to the exterior building facade, 2. Terms (duration): X The term of the contract is unchanged. ☐ The term of the contract has changed. If term is changed: The contract term is extended by an additional ______ and the amended expiration date is X The contract price has changed. 3. Compensation: The contract price is unchanged. If the compensation is changed: The contract price is amended by X Increase of \$74,760,00 to original contract amount Decrease of \$______ to original contract amount and the new contract total is Five million, three hundred ninety thousand, seven hundred sixty NO/100 dollars (\$5,390,760.00). Remaining Provisions: All other provisions of the Agreement, and prior Amendment(s) if any, shall remain unchanged and in full force and effect as originally stated. 5. Amendment History: X There are no previous amendments to this Agreement.

This contract has previously been amended as follows: Amount of General Description of Reason for Amendment No. Increase (Decrease) \$-0-8. Approval: This Agreement is not effective and no payment shall be made to Contractor until it is approved. Approval requires signature by the Board of Education, and the Superintendent as their designee. DAKLAND UNIFIED SCHOOL DISTRICT Almee Eng, President, Regulated Education Print Name, Title John Sn-Trammell, Superintendent ecretary, Board of Education 1

P.O. No.

1.

Contract No

K999669 Q02 Rev. 10/30/08

Roland Broach, Interim Deputy Chief

Date

Facilities, Planning and Management

11

Marion MoWilliams,

Date

General Counsel, Facilities, Planning and Management

EXHIBIT "A" Scope of Work

Contractor Name: LCA Architects

Billing Rate: Seventy-four thousand, seven hundred sixty NO/100 dollars (\$74,760,00)

1. Description of Services to be Provided

The scope of project includes additional professional services for seismic strengthening of the roof and tie to walk as well as repairs to the exterior building façade.

2. Specific Outcomes:

Create equitable opportunities for learning; and provide accountability for quality.

3. Alignment with District Strategic Plan: Indicate the goals and visions supported by the services of this contract:

0 Ensure a high quality instructional core	D Prepare students for success in college and careers
0 Develop social, emotional and physical health	OSafe, healthy and supportive schools
X Create equitable opportunities for learning	x Accountable for quality
0 High quality and effective instruction	0 Full service community district

Certification Regarding Debarment, Suspension, ineligibility and Voluntary Exclusion: The District certifies to the best of its knowledge and belief, that it and its officials: Are not presently debarred, suspended, proposed for debarment, declared ineligible, or voluntarily excluded from covered transactions by any Federal department or agency according to Federal Acquisition Regulation Subpart 9.4, and by signing this contract, certifies that this vendor does not appear on the Excluded Parties List. https://www.sam/gov/portal/public/SAM

Cesar Monterrosa

Director of Facilities Planning & Management



Under the conditions of the Architect's Contract for Professional Services with the Owner, as required, the Architect notifies the Owner and the Owner hereby authorizes the Architect to perform Additional Services as previously agreed.

PROJECT:

Project Name

LCA #14019

DATE

January 3, 2018

OWNER:

Company / Agency

Oakland Unified School District - Attn: Cesar Monterossa

WORK:

Additional Services

DESCRIPTION:

Increment #1 of this project includes renovations to the existing Bullding C (Media & Library Building) on the campus of Fremont High School in Oakland. KPW Engineers performed the structural design work for increment #1, which includes modifications to the exterior concrete walls with a combination of new openings, infill of existing openings and new concrete shear walls. A freestanding, steel-framed canopy is also provided over the new entry on the North side of the building. These modifications were designed such that a mandatory seismic upgrade of the building would not be triggered.

As part of their consultation services agreement with OUSD, ZFA Engineers reviewed the proposed scope of work for Increment #1 and recommended that additional voluntary strengthening of the building be performed.

The proposed scope of work responds to the outstanding life safety concerns and will allow for the elimination of chain link fencing that currently surrounds the building. Renovations will include retrofit of the anchorage of the wood roof structure to the existing concrete walls, as well as removal and replacement of the deteriorated stone façade detail. A combination of new cement plaster and precast trim/panels will be installed in keeping with the quality and historical nature of the building. Since the building is not on the registry of historic buildings, it is expected that an exact match of the existing features is not required. However, it will be the priority maintain the integrity of the building while providing for a durable and long-lasting solution.

CHARLEST THE PROPERTY.



Exhibit A - Project Phases & Deliverables

1. Schematic Design

- Review and photo-document architectural detailing of existing building
- Coordinate with structural engineer
- Facilitate design meeting with engineer & District to confirm extent of work
- Prepare exterior elevations to describe renovations to cladding systems
- Deliverables: Schematic Design Drawings for 50% and 100% milestones.

2. Design Development

- Coordinate with structural engineer
- Facilitate design meeting with engineer & District to confirm design intent
- Refine exterior elevations
- Prepare key details for exterior cladding systems
- Deliverables: Design Development Drawlings for 50% and 100% milestones, Outline Specifications at 50% DD

3. Construction Documents

- Coordinate with structural engineer
- Facilitate meeting with engineer & District to finalize design
- Coordinate with GC for preconstruction services
- Finalize exterior elevations
- Finalize cladding system detailing
- Prepare drawing sets for 50%, 90%, and DSA submission packages

4. DSA Review & Approval

- Coordinate DSA Submittal Package
- Submit to DSA
- Revise drawings in response to DSA comments
- Participate in DSA Backcheck process to obtain permit

5. Bidding and Negotiation

- Review bids and provide feedback to District
- Prepare responses to bid questions

6. Construction Administration

- Attend meetings with contractor and district during construction
- Review submittals for conformance with design intent
- Respond to RFIs
- Provide feedback to District on contractor requested change orders

7. Project Closeout

- Perform walkthrough and coordinate with structural engineer to prepare punchlist
- Provide final verified reports to facilitate DSA Closeout

1"

Exhibit B - 2018 HOURLY FEE SCHEDULE®

WE OUT TO BE

DESCRIPTION	HOURLY RATE
Principal	\$215,00
Associate	\$190.00 to \$215.00
Project Manager	\$195.00
Construction Manager	\$150.00 to \$185,00
Project Architect	\$135,00 to \$185.00
Quality Control Manager	\$195.00
Specifications Writer	\$195.00
Job Captain	\$115.00 to \$130.00
Designer	\$95.00 to \$175.00
CAD Tech	\$95.00 to \$140.00
Project Coordinatar	\$95,00 to \$135.00
Administration/Research/Presentations	\$90,00 to \$125.00
Clerical	\$105.00
Architectural Animation — Preparation of computer generated views, renderings and simulations of architectural interiors and exteriors. Preparation of video "fly-by's," walkthrough's, and other simulations.	\$170.00/hr
Expert Witness - Review of documents, meetings, site visits, telephone conferences, administration of the documents and materials, research, deposition, testimony, court appearances, and travel time.	\$500.00/hr.
Perspective Sketches and Renderings, Visual Simulations	On a Per Drawing Basis
Mileage (outside of the Wainut Creek area) **as adjusted by IRS guidelines	0.54.5/mlle**

Coples, prints, CADD plots, photography, preparing and compiling .pdf sets, scanning, colored print mounting, long distance phone calls, postage, express mail, and travel autside the Walnut Creek area will be billed on a reimbursable basis: at cost plus 15%.

Overtime - If overtime is required by staff, to meet a customer's timing request, additional hourly fee charges may apply. California employment law will apply.

to the grow Sufe Mil Colors Phillips and the art was a harden -

1:

^{*} Effective 01/01/2018. Subject to change quarterly.

SCOPE AND APPROACH

Our overarching approach is to provide full service engineering and to focus on strong collaboration and coordination with all team members. The following lists the scope of services that will be provided for this project.

Schematic Design (SD)

1. Attend meetings with stakeholders.

2. Attend one site visit to understand site conditions.

3. Prepare floor plans and key elevations.

4. Prepare Schematic Design Drawings for 50% and 100% milestones.

Design Development (DD)

1. Attend meetings with stakeholders to coordinate design work.

Revise the scope of work to reflect any adjustments required to meet the project requirements, including budgetary constraints.

3. Prepare Design Development Drawings for 50% and 100% milestones.

4. Provide an outline specification at 50% DD.

Construction Documents (CD)

1. Attend meetings with stakeholders to coordinate design work.

Prepare refined drawings with fully developed framing plans and details that include coordination with architecture, mechanical, and electrical designs.

3. Prepare Construction Document drawings for 50%, 95%, and 100% milestones.

4. Prepare finalized specifications that are coordinated with the design.

5. Provide structural calculations for permit submittal.

6. Attend meetings with DSA to obtain permit.

Bidding and Negotiation

1. Review estimates and bids and provide observations on budget and relative costs.

Prepare responses to questions from prospective bidders, as well as clarifications for Addenda to the Bidding Documents.

3. Provide value engineering and cost reconciliation recommendations as required.

Construction Administration (CA)

 Attend meetings and site visits as deemed required by the architect, but at a minimum to meet the code-required construction observation requirements.

- Review submittals that pertain to the structural scope. For large packages of shop
 drawings (we assume not concurrent), we will endeavor to turn around reviews in one
 week, and commit to no more than two weeks. We will review each submittal no more
 than two times. If additional submittal reviews are required thereafter, there will be an
 additional service request.
- 3. Respond to Requests for Information (RFIs), normally within two working days.

4. Review and comment on change orders.

Project Closeout

1. Perform final walkthrough and assist in developing punch list.

2. Work through change orders and related discussions.

Provide final closeout letter when the construction is in accordance with the design intent.

ZFA STRUCTURAL ENGINEERS

san francisco sacramento san carlos santa rosa napa

January 18, 2018

Oakland Unifled School District Attn.: Amy Haedt 955 High Street Oakland, CA 94601

RE: OUSD Fremont High School Library Building C Proposal for Structural Peer Review Services

Amy,

Please find herein our proposal for structural peer review services for the voluntary seismic strengthening and repair of the exterior façade of the library building (Building C) at Fremont High School in Oakland. We understand that KPW will be the engineer of record for this project. This proposal is based on the assumption that the structural scope will consist of an evaluation and voluntary retrofit of the anchorage of the wood roof to the concrete walls, as well as the repair of the existing deteriorated stone façade. It is anticipated that the exterior wall remediation will include the removal of all stone façade panels. Potential options for the new wall finish includes new plaster on the existing concrete (no new façade panels) or the installation of new panels attached to the existing concrete walls, if the structural scope increases, we will provide a revised proposal for additional peer review services.

ZFA will review the structural drawings and calculations for compliance with code and DSA requirements, constructability and cost effectiveness, and OUSD's seismic safety enhancement goals. We propose to perform the scope identified above for a fixed fee of \$5,000. This proposal is in addition to our proposal dated July 24, 2017, which provides for general review services for projects at Fremont High School.

Thank you for providing ZFA Structural Engineers with the opportunity to continue to contribute to Improving the Oakland Unified School District's learning environment and safety level.

Sincerely,

ZFA STRUCTURAL ENGINEERS

Ryan Bogart, SE Senior Associate Mark A. Moore, SE Executive Principal

Int Moore.



December 8, 2017

LCA Architects 590 Ygnacio Valley Road, Suite 310 Walnut Creek, CA 94596

Project:

Fremont HS - Library Bldg C - Seismic Strengthening

Oakland, CA

KPW Proposal No. 17P584.00

Subject:

Fee proposal to provide structural engineering services

Dear Brent:

We are pleased to provide you with this fee proposal for the subject project.

This proposal is based on your email of December 05, 2017.

This project includes the seismic upgrade of the existing 3 story Bldg C to address the outstanding life and safety concerns on the building, as identified in KPW's earlier correspondence to the District during the Concept Design, and as identified in ZFA's report and letter. These efforts are to be considered VOLUNTARY LIMITED Seismic upgrades for the elements or aspects outlined below.

There are two scope items for the upgrades:

Scope Item

1. Seismic Strengthen Roof and Tie to Walls:

Out of plane ties, steel rod bracing, and wood trusses, evaluated and strengthened to meet a life safety performance level.

Note that the proposed work shall be designed such that it does not trigger a full mandatory upgrade of the building.

Scope Item

2. Repairs to the exterior building façade:

Removal of the exterior tile system

Assessment of the existing concrete structural walls and repairs as required (assumed to be sack and patch of the concrete, perhaps a stucco or similar finish added. Alternatively, a GFRC type of cladding system added over the surface of the concrete wall.

We propose to provide structural design services that include the following:

Mr. Brent Randall December 8, 2017 Page 2 of 5



Schematic Design Phase

- · Review of the site
- Review of the as-built drawings provided
- Design meetings with LCA and the District during the course of design
- DSA Preliminary design meeting
- Develop materials testing program if required (to be performed by a Contractor and/or Materials Testing Lab retained by the District)
- Schematic Design Drawings

Construction Documents Phase

- Structural design of the renovation
 - o Drawings
 - o Calculations
 - o Specifications

DSA Approval Phase

Support during DSA plan check

Bid Phase

Support during Bid

Construction Administration Phase

Support during construction

Closeout Phase

Support during DSA closeout

EXCLUDED:

- Mandatory seismic upgrade or rehabilitation as triggered by Code or DSA
- TI and other renovations not directly associated with the proposed seismic strengthening
- Seismic strengthening beyond the limited items noted in this proposal
- Work outside of the building footprint

1



We propose to provide the above noted services for the lump sum fees inclusive of reimbursables by phase noted below:

Scope Item 1 & 2 combined in the same project and construction documents:

	Total:	\$27,200
	Closeout	\$ 1.000
18	Construction assistance	\$ 3,200
	Bidding assistance	\$ 540
	DSA Approval	\$ 2,200
	Construction Documents (drawings and specifications)	\$10,800
	Schematic Design	\$ 9,500

Alternatively, we can provide only Scope Item 1: Seismic Strengthen Roof and Tie to Walls:

Total:	\$21,980
Closeout	\$ 540
Construction assistance	\$ 2,600
Bidding assistance	\$ 540
DSA Approval	\$ 2,000
Construction Documents (drawings and specifications)	\$ 7,800
Schematic Design	\$ 8,500

Alternatively, we can provide only Scope Item 2: Repairs to the exterior building façade:

	Total:	\$14,080
۵	Closeout	\$ 540
	Construction assistance	\$ 2,400
•	Bidding assistance	\$ 540
•	DSA Approval	\$ 1,600
	Construction Documents (drawings and specifications)	\$ 4,500
•	Schematic Design	\$ 4,500

Mr. Brent Randall December 8, 2017 Page 4 of 5



We will invoice you on a monthly basis.

This letter can serve as an interim agreement and our authorization to proceed. Please sign one copy of this letter and return it to our office.

Very truly yours,

KPW Structural Engineers, Inc.

LCA Architects

John Westphal, SE 4575

Principal

Date:

Attachment - Hourly Rates Schedule

7



CERTIFICATE OF LIABILITY INSURANCE

2/20/2018

THIS CERTIFICATE IS ISSUED AS A MATTER OF INFORMATION ONLY AND CONFERS NO RIGHTS UPON THE CERTIFICATE HOLDER. THIS CERTIFICATE DOES NOT AFFIRMATIVELY OR NEGATIVELY AMEND, EXTEND OR ALTER THE COVERAGE AFFORDED BY THE POLICIES BELOW. THIS CERTIFICATE OF INSURANCE DOES NOT CONSTITUTE A CONTRACT BETWEEN THE ISSUING INSURER(S), AUTHORIZED REPRESENTATIVE OR PRODUCER, AND THE CERTIFICATE HOLDER.

IMPORTANT: If the certificate holder is an ADDITIONAL INSURED, the policy(ies) must have ADDITIONAL INSURED provisions or be endorsed. If SUBROGATION IS WAIVED, subject to the terms and conditions of the policy, certain policies may require an endorsement. A statement on this certificate does not confer rights to the certificate holder in fleu of such endorsement(s).

PRODUCER	CONTACT Sareh D'anjou	CONTACT NAME: Sareh D'anjou				
Dealey, Renton & Associates P. O. Box 12675	PHONE (AC. No. Ext): 510-465-3090 (AC. No. 5)	10-452-2193				
Oakland CA 94604-2675	ADDRESS: sdanjou@dealeyrenton.com	7-10-03				
	INSURER(S) AFFORDING COVERAGE	NAIC #				
	INSURER A: Hartford Casualty Insurance Co.	29424				
INSURED LCAARCHIT	INSURER B ; National Union Fire Ins Co PittsburghPA	19445				
LCA Architects, Inc. 590 Ygnacío Valley Road	INSURER C: American Automobile Ins. Co.	21849				
Walnut Creek CA 94596	insurer a: Arch Insurance Company	11150				
	INSURER E :					
	INSURER F :					

COVERAGES

CERTIFICATE NUMBER: 1059344452

REVISION NUMBER:

THIS IS TO CERTIFY THAT THE POLICIES OF INSURANCE LISTED BELOW HAVE BEEN ISSUED TO THE INSURED NAMED ABOVE FOR THE POLICY PERIOD INDICATED. NOTWITHSTANDING ANY REQUIREMENT, TERM OR CONDITION OF ANY CONTRACT OR OTHER DOCUMENT WITH RESPECT TO WHICH THIS CERTIFICATE MAY BE ISSUED OR MAY PERTAIN, THE INSURANCE AFFORDED BY THE POLICIES DESCRIBED HEREIN IS SUBJECT TO ALL THE TERMS, EXCLUSIONS AND CONDITIONS OF SUCH POLICIES. LIMITS SHOWN MAY HAVE BEEN REDUCED BY PAID CLAIMS.

TR	TYPE OF INSURANCE	MSD	SUBR	POLICY NUMBER	(MMIOD/YYYY)	POLICY EXP (MM/DD/YYYY)	LIMIT	S
٨	X COMMERCIAL GENERAL LIABILITY	Y	Y	575BWLQ8132	5/30/2017	5/30/2018	EACH OCCURRENCE	\$ 1 000 000
	CLAIMS-MADE X OCCUR	1 3	1				PREMISES (Ea occurrence)	\$ 1,000,000
			V 1 4				MED EXP (Any one person)	\$ 10,000
							PERSONAL & ADV INJURY	\$ 1,000,000
П	GENL AGGREGATE LIMIT APPLIES PER:		011		1 1		GENERAL AGGREGATE	\$ 2,000,000
	POLICY X PRO-			1			PRODUCTS - COMP/OP AGG	\$ 2,000,000
_	OTHER AUTOMOBILE LIABILITY						COMBINED SINGLE LIMIT	3
	ANY AUTO				1		(Ca stoident) BODILY INJURY (Per person)	5
Н	OWNED SCHEDULED		1				BODILY INJURY (Por accident)	\$
П	HIRED AUTOS NON-OWNED		1 1				PROPERTY DAMAGE	3
Ш	AUTOS ONLY AUTOS ONLY						(Per accidant)	5
3	X UMBRELLALIAB X OCCUR			BE061239695	5/30/2017	5/30/2018	EACH OCCURRENCE	\$ 4,000,000
	EXCESS LIAB CLAIMS MADE		111				AGGREGATE	\$ 4,000,000
	DED RETENTIONS		6-1					S
	WORKERS COMPENSATION AND EMPLOYERS' LIABILITY		Υ	SCW0001011801	1/1/2018	1/1/2019	X PER STATUTE EH	
	ANYPROPRIETOR PARTNER EXECUTIVE OFFICE PARTNER SERVICE (Mandatory In NH)						E.L. EACH ACCIDENT	\$ 1,000.000
							EL, DISEASE - EA EMPLOYER	\$ 1,000,000
	If yes, describe under DESCRIPTION OF OPERATIONS below						EL DISEASE - POLICY LIMIT	\$ 1,000,000
0	Professional Liability			PAAEP0020101	12/1/2017	12/1/2018	\$2,000,000	per Claim Annual Appregate

DESCRIPTION OF OPERATIONS / LOCATIONS / VEHICLES (ACORD 101, Additional Remarks Schedule, may be attached if more space is required)

Re: Fremont New Construction Project - Oakland Unified School District is named as Additional Insured as respects General Liability as required per written contract or agreement. Insurance coverage includes waiver of subrogation per the attached.

CERTIFICATE HOLDER

CANCELLATION 30 Day Notice of Concellation

Oakland Unified School District Division of Facilities Planning & Mymt. 955 High Street Oakland CA 94601 SHOULD ANY OF THE ABOVE DESCRIBED POLICIES BE CANCELLED BEFORE THE EXPIRATION DATE THEREOF, NOTICE WILL BE DELIVERED IN ACCORDANCE WITH THE POLICY PROVISIONS.

AUTHORIZED REPRESENTATIVE

© 1988-2015 ACORD CORPORATION, All rights reserved.

1

POLICY NUMBER: 57\$BWLQ8132

ADDITIONAL COVERAGES BY WRITTEN CONTRACT, AGREEMENT OR PERMIT

This is a summary of the coverage provided under the following form (complete form available):

BUSINESS LIABILITY COVERAGE FORM SS 00 08 04 05

Additional Insured When Required by Written Contract, Written Agreement or Permit

WHO IS AN INSURED under Section C. is amended to include as an additional insured, but only with respect to liability for "bodily injury", "property damage" or "personal and advertising injury" caused, in whole or in part, by your acts or omissions or the acts or omissions of those acting on your behalf:

(a) In the performance of your ongoing operations;

(b) In connection with your premises owned by or rented to you; or

(c) In connection with "your work" and included within the "products completed operations hazard", but only if

(i) The written contract or written agreement requires you to provide such coverage to such additional insured; and

(ii) This Coverage Part provides coverage for "bodily injury" or "property damage" included within the "products completed operations hazard".

The person(s) or organization(s) are additional insureds when you have agreed, in a written contract, written agreement or because of a permit issued by a state or political subdivision, that such person or organization be added as an additional insured on your policy, provided the injury or damage occurs subsequent to the execution of the contract or agreement, or the issuance of the permit.

A person or organization is an additional insured under the provision only for that period of time required by the contract, agreement or permit.

With respect to the insurance afforded to the additional insured, this insurance does not apply to: "Bodily injury", "property damage" or "personal and advertising injury" arising out of the rendering of, or failure to render, any professional architectural, engineering or surveying services, including:

- (a) The preparing, approving, or failure to prepare or approve, maps, shop drawings, opinions, reports, surveys, field orders, change orders, designs or drawings and specification: or
- (b) Supervisory, inspection, architectural or engineering activities.

The limits of insurance that apply to additional insureds are described in Section D. Limits Of Insurance,

How this insurance applies when other insurance is available to an additional insured is described in the Other Insurance Condition in Section E. Liability And Medical Expenses General Conditions.

No person or organization is an insured with respect to the conduct of any current or past partnership, joint venture or limited liability company that is not shown as a Named Insured in the Declarations.

Other Insurance

If other valid and collectible insurance is available for a loss we cover under this Coverage Part, our obligations are limited as follows:

When You Add Others As An Additional Insured To This Insurance: That is other insurance available to an additional Insured. However, the following provisions apply to other insurance available to any person or organization who is an additional insured under this Coverage Part:

(a) Primary Insurance When Required By Contract: This insurance is primary if you have agreed in a written contract, written agreement or permit that this insurance be primary. If other insurance is also primary, we will share with all that other insurance by the method described in c. below.

(b) Primary And Non-Contributory To Other Insurance When Required By Contract: If you have agreed in a written contract, written agreement or permit that this insurance is primary and non-contributory with the additional insured's

own insurance, this insurance is primary and we will not seek contribution from that other insurance.

Summary SS 00 08 04 05

Paragraphs (a) and (b) do not apply to other insurance to which the additional insured has been added as an additional insured.

c. Method Of Sharing

If all the other insurance permits contribution by equal shares, we will follow this method also. Under this approach, each insurer contributes equal amounts until it has paid its applicable limit of insurance or none of the loss remains, whichever comes first.

If any of the other insurance does not permit contribution by equal shares, we will contribute by limits. Under this method, each insurer's share is based on the ratio of its applicable limit of insurance to the total applicable limits of insurance of all insurers.

Waiver of Subrogation

If you have waived any rights of recovery against any person or organization for all or part of any payment, including Supplementary Payments, we have made under this Coverage Part, we also waive that right, provided you waived your rights of recovery against such person or organization in a contract, agreement or permit that was executed prior to the injury or damage

Workers' Compensation and Employers' Liability Insurance Policy Waiver of Our Right to Recover From Others Endorsement - California WC 04 03 06

If the following information is not complete, refer to the appropriate Schedule attached to the policy.

Insured: LCA Architects, Inc.

Policy Number SCW0001811801

Producer: Dealey, Renton & Associates

Effective Date 1/1/2018

Schedule

Person or Organization Oakland Unified School District Division of Facilities Planning & Mgmt. 955 High Street Oakland CA 94601

Job Description

Re: Fremont New Construction Project - Oakland Unified School District.

Additional Premium %

We have the right to recover our payments from anyone liable for an injury- covered by this policy. We will not enforce our right against the person or organization named in the Schedule. (This agreement applies only to the extent that you perform work under a written contract that requires you to obtain this agreement from us.)


You must maintain payroll records accurately segregating the remuneration of your employees while engaged in the work described in the Schedule.

The additional premium for this endorsement shall be the percentage, as shown in the Schedule applicable to this endorsement, of the California workers' compensation premium otherwise due on such remuneration.

Authorized Representativa



1	DIV	/1510	NOFF	ACILITIES		ting & MA	NA	GEMEN	KU	I ING	FU	RIM
Broi	ect Nam		We see a set N	Canalysella	- Dealast		Site	1202	200	N. W. V.	ep =	
FIC	ect Nam	G.	remont iv	ew Construction			Site	302	20.2 2	34,000	16 F 34	4000
	lign a sec	No.				Directions			2 1 1			HILL TO
	Se			rovided until the							-	1.
Attac	chment cklist	□Pro □Wo	of of genera rkers compe	I llability insurance insation insurance	, including certification	certificales and on, unless vendor	is a	sements, if co sole provider	ontract i	s over \$1	5,000	
64	· 签 22			Market St.	Contract	or information	o F		V		Wh	
Cont	ractor N	eme	LCA Arch	tects		Agency's Con	tact	Carl Camp	us			
-	D Vende	e a Charlet Eventy	1010791	,		Title		Project Ma			-	1
				dway, Ste. 800		City		kland	State	CA	Zip	94612
			925-944-1			Policy Expires			01100			
	ractor Hi D Projec		Previous 13158	ly been an OUSD	contractor	X Yes No	1 1	Worked as an	OUSD	omploye	e? ∐ `	yes X No
	D 1 10,00	A #	10100			The State of the S			W - V-6		1000	- Dingon
						Term	- 1		i do jiho			
Date Work Will Begin			egin	4-13-2016		Date Work Wil				12-31-2	non	
				4-13-2010		All States and the state of the			12-51-2	02.0	-111	
					Com	pensation						
Tot	al Cont	ract Arr	ount	\$ 5,316,000.00	The state of the s	Total Contract	Not '	To Exceed		\$5,390,	760.00)
1. 1. 1. 1. 1. 1. 1. 1. 1. 1. 1. 1. 1. 1				the second	t, Changed Amount \$ 74,760.00							
	er Expe					Requisition Nu	-					-
	If you a	re plagnir	na to multi-fur	d a contract using LE		t Information	into a	nd Federal Offic	ce before	completi	na requi	sition
Re	source t			ng Source	THE COLUMN TWO IS NOT	Org Key	ANGER		ject Cod	-		nount
	9799		Fund 21	Measure B		3029901891			6215	\$	74,760	0.00
14 - ,	H 14	OLS-FE		Approval ar	nd Routine	(in order of ap	n POW	al stone)		THE U	da 100	DEX = W.
				ne contract is fully ap	proved and		- Comments		is docum	ent affirm	s that to	your
KIIOWI	Division	-	a not broarde	Delote a PO was is	aueu.	Phone	T	510-535-703	8	Fax	510-5	35-7082
1.	Director	, Facilitie	s Planning a	and Management								
	Signatur	ature					Dá	Date Approved				
2.	General	Counsel	, Dopartmen	Facilities Planni	ing and Mar	nagement			131	/		
	Signatui	11	Lail	TXIXIO			Da	ate Approved	3/1	117		
	-		gillties Plant	ing and Manageme	nt				1-	100		
-	Signatur	V	040	od a malocantas			LD	ate Approved	3.1	1.18		
-	Senior B	11127-2-1129-2	Officer, Boa	rd of Education			Tn	ale Approved	T			
	-		of Educatio	n	-1-			are vibbioacd	+			
1			OI EGUÇALIO				-		1		-	.1"
5.	Signatur	е					D	Approved	1.			



Board Office Use: Legislative File Info.
File ID Number 16. 01.3.1
Introduction Date 41.5.16
Enactment Number 71.316



Memo

To

Board of Education

From

Antwan Wilson, Superintendent and Secretary, Board of Education

By: Vernon Hal, Senior Business Officer

Lance Jackson, Interim Deputy Chief, Facilities Planning and

Management (1)

Board Meeting Date

Subject

Agreement for Architectural Services - Loving and Campos (LCA) Architects -

Fremont High School Replacement Project

Action Requested

Approval by the Board of Education of an Agreement for Architectural Services with Loving and Campos (LCA) Architects for Design Services on behalf of the Fremont High School Replacement Project, in an amount not to exceed \$5,316,000.00. The term of this Agreement shall commence on January 27, North 22

2016 and shall conclude no later than December 31, 2020.

Background

The scope of the project is to provide masterplan, programming, design and engineering services for the new, state-of-the-art Fremont Net Zero Energy (ZNE) High School. Scope includes, but is not limited to designing a CHPS performance verified project for 1,200 students maximum; preparing construction documents to be submitted to the Division of State Architect; provide bidding assistance, construction administration and closeout services; modernization of existing buildings; interim housing and potential relocation of the existing health clinic; and project management and procurement of the furniture, fixtures and equipment (FF&E) for the project.

Discussion

The existing buildings at Fremont High School are in poor condition and require replacement and/or possible modernization. Current design of buildings do not meet programmatic needs such as the existing turf field and other facility spaces that require further improvements.

Procurement Method Professional Services Agreement - Formal - Advertised RFP / Awarded to entity following OUSD competitive solicitation process.

LBP (Local Business Participation Percentage) 73.00%

Recommendation

Approval by the Board of Education of an Agreement for Architectural Services with Loving and Campos (LCA) Architects for Design Services on behalf of the Fremont High School Replacement Project, in an amount not-to exceed \$5,316,000.00. The term of this Agreement shall commence on January 27, March 22 2016 and shall conclude no later than December 31, 2020.

Fiscal Impact

Measure J

Attachments

- Agreement Architectural Services including scope of work
- Certificate of Insurance
- Consultant Proposal



CONTRACT JUSTIFICATION FORM This Form Shall Be Submitted to the Board Office With Every Consent Agenda Contract.

Legislative File ID No. 16-0282
Department: Facilities
Vendor Name: LGA Architects
Project Name: Fremont High School Modojnization & New Constitute Project No.: 13158 Contract Term: Start Date: 1/4/16 End Date: 12/31/20
Annual (if annual contract) or Total (if multi-year agreement) Cost: \$5,316,000.00 Approved by: Tadashi Nakadegawa
Is Vendor a local Oakland Business or have they meet the requirements of the Local Business Policy? Yes No Why was this Vendor selected?
This vendor was selected through a formal Request for Proposals for Architectural Services for Fremont High School. They were selected based on a set of critoria based on experience, cost and local business participation.
Summarize the services this Vendor will be providing.
Scope of services includes, but not limited to providing design for a modernization and new construction of a zero net energy (ZNE) Fremont High School facility that will be a California High Performance School (CHPS) certified building for a maximum of 1200 students. Services includes providing design and engineering services for the new campus, management of furniture, fixture and equipment, interim housing and relocation of verious departments.
Was this contract competitively bid? Yes V No
If No, answer the following:
How did you determine the price is competitive?
The price for service is competitive compared to projects of similar size, complexity, phasing and community engagement.
1

2)	Pleas	se check the competitive bid exception relied upon:
		Educational Materials
	П	Special Services contracts for financial, economic, accounting, legal or administrative services
		CUPCCAA exception (Uniform Public Construction Cost Accounting Act)
		Professional Service Agreements of less than \$86,000 (Increases a small amount on January 1 of each year)
		Construction related Professional Services such as Architects, DSA Inspectors, Environmental Consultants and Construction Managers (require a "fair, competitive selection process)
		Energy conservation and alternative energy supply (e.g., solar, energy conservation, co-generation and alternate energy supply sources)
		Emergency contracts
		Technology contracts
		electronic data-processing systems, supporting software and/or services (including copiers/printers) over the \$86,000 bid limit, must be competitively advertised, but any one of the three lowest responsible bidders may be selected
		contracts for computers, software, telecommunications equipment, microwave equipment, and other related electronic equipment and apparatus, including E-Rate solicitations, may be procured through an RFP process instead of a competitive, lowest price bid process
		Western States Contracting Alliance Contracts (WSCA)
		California Multiple Award Schedule Contracts (CMAS) [contracts are often used for the purchase of information technology and software]
		Piggyback" Contracts with other governmental entities
		Perishable Food
		Sale Source
		Change Order for Material and Supplies if the cost agreed upon in writing does not exceed ten percent of the original contract price
		Other, please provide specific exception



LBU EVALUATION FOR FREMONT HS ARCHITECURAL DESIGN RFP

December 2015

	1.05/91.15/31.98E-9/ms	PASSOLETS	opposition of	oferBritis Beliefs	North
LCA Architects		À	72.6%	2pt	
	LCA Architects	18£	39.1%		
	CaliChi Desqin Group	SLBE	5.7%		
	TUCK	SIBE	%8%		
	EbesianC, Inc.	387	8.5%		
	Keller Mitchell	SURBE	2.0%		
	L. Luster & Associates	SLBE	3.4%		
	Shor Acquistical Engineers	SURBE	1.2%		

1



AGREEMENT FOR ARCHITECTURAL SERVICES BY AND BETWEEN OAKLAND UNIFIED SCHOOL DISTRICT AND LOVING AND CAMPOS (LCA) ARCHITECTS FOR FREMONT HIGH SCHOOL REPLACEMENT PROJECT

TABLE OF CONTENTS

Article 1.	Definitions	1
Article 2.	Scope, Responsibilities, and Services of Architect	3
Article 3.	Architect Staff	5
Article 4.	Schedule of Services	6
Article 5.	Construction Cost Budget	6
Article 6.	Fee and Method of Payment	7
Article 7.	Payment for Extra Services or Changes	,,,,.,,,, 8
Article 8.	Ownership of Data	<u>8</u>
Article 9.		
Article 10.	Architect Indemnity	10
Article 11.	Mandatory Mediation for Claims	11
Article 12.	Fingerprinting	
Article 13.	Responsibilities of the District	
Article 14.	Liability of District	13
Article 15	Nondiscrimination	,13
Article 16	Insurance	13
Article 17.	Covenant Against Contingent Fees	,
Article 18.	Entire Agreement/Modification	14
Article 19.	Non-Assignment of Agreement	14
Article 20.	Law, Venue	.,,,,,,,,,,, 14
Article 21.	Alternative Dispute Resolution	14
Article 22.	Severability	,., 15
Article 23.	Employment Status	15
Article 24.	Certification of Architect	.,
Article 25.	Cost Disclosure - Documents and Written Reports	
Article 26.	Notices and Communications	., 17
Article 27.	Disabled Veteran Business Enterprise Participation	, 17
Article 28	District's Right to Audit	17
Article 29	Local, Small Local and Small Local Resident Business Enterprise	
Pro	gram (L/SL/SLRBE)	
Article 30.	Other Provisions	,., 18
EVHIRIT "	A" - RESPONSIBILITIES AND SERVICES OF ARCHITECT	A-1
EXHIBIT "	AA" - LCA NOVEMBER 19, 2015 PROPOSAL	AA - 1
EXHIBIT "	B" - CRITERIA AND BILLING FOR EXTRA SERVICES	B~1
	C" - SCHEDULE OF SERVICES	C-1
	D" - PAYMENT SCHEDULE	D-1
	E" - INSURANCE REQUIREMENTS	E-1
	•	

do

AGREEMENT FOR ARCHITECTURAL SERVICES

This Agreement for Architectural Services is made as of the 16th day of December 2015, between the **Oakland Unified School District**, a California public school district ("District"), and Loving and Campos (LCA) ("Architect") (Individually a "Party" and collectively the "Parties"), for the following project ("Project"):

Modernization and/or New Construction of Fremont High School located at 4610 Foothill Blvd., Oakland, CA 94601

See Exhibit "A" for detailed Project scope and Exhibit "AA" for Architect and District's current understanding and basis of design for the Project.

The Project may include multiple components. Any one of the components or combination thereof may be changed, including terminated, in the same manner as the Project, as indicated herein, without changing in any way the remaining component(s). The provisions of this Agreement shall apply to each component without regard to the status of the remaining component(s). Architect shall invoice for each component separately and District shall compensate Architect for each component separately on a proportionate basis based on the level and scope of work completed for each component.

WITNESSETH, that for and in consideration of the mutual covenants herein contained, the Parties hereto agree as follows:

Article 1, Definitions

- 1.1. In addition to the definitions above, the following definitions for words and phrases shall apply when used in this Agreement, including all Exhibits:
 - 1.1.1. <u>Agreement</u>: The Agreement consists exclusively of this document and all identified exhibits attached and incorporated by reference.
 - 1.1.2. <u>Architect</u>: The architect listed in the first paragraph of this Agreement, including all Consultants to the Architect.
 - 1.1.3. <u>As-Built Drawings ("As-Builts")</u>: Any document prepared and submitted by District's contractor(s) that details on a Conforming Set the actual construction performed during the Project, including changes necessitated by change orders.
 - 1.1.4. <u>Bid_Set</u>: The plans, drawings, and specifications at the end of the Construction Documents Phase that DSA has approved and that the District can use to go out to bid for construction of the Project.
 - 1.1.5. <u>Building Information Model</u> ("BIM"): The digital representation of the physical and functional characteristics of the Project. Whereas, "Building Information Modeling" means the process and technology used to create the Model. The Building Information Model includes without limitation all BIM Elements and non-geometric information.
- 1.1.6. <u>BIM Element(s):</u> The portfon of the Bullding Information Model representing a component, system, or assembly within the Project. A BIM

Element can be comprised of several BIM Elements.

- 1.1.7. Clash(es): Any type of conflict or discrepancy in the Building Information Model, including without limitation hard conflicts between two BIM Elements and soft conflicts between a BIM Element and a required clearance.
- 1.1.8. Conforming Set: The plans, drawings, and specifications at the end of the Bidding Phase that incorporate all addenda, if any, issued during the Bidding Phase. The Architect shall ensure that DSA has approved all revisions to the Bid Set that are incorporated onto the Conforming Set and for which DSA approval is required. Construction Cost Budget: The total cost to District of all elements of the Project designed or specified by the Architect, as adjusted at the end of each design phase in accordance with this Agreement. The Construction Cost Budget does not include the compensation of the Architect and Consultants, the cost of the land, rights-of-way, financing or other costs which are the responsibility of the District, including construction management.
- 1.1.9. <u>Consultant(s)</u>: Any and all consultant(s), sub-consultant(s), subcontractor(s), or agent(s) to the Architect.
- 1.1.10. District: The Oakland Unified School District.
- 1.1.11. DSA: The Division of the State Architect.
- 1.1.12. Level(s) of Development: The description of the level of completeness to which the Architect must develop each applicable BIM Element by the end of a particular Project phase. Each Level of Development Includes the characteristics of all lower Levels of Development, where LOD100 is the lowest Level of Development. For example, LOD400 includes the characteristics described in LOD300.
 - 1.1,12.1. **LOD100:** The overall massing of BIM Elements indicative of area, height, volume, location, and orientation may be modeled in three dimensions.
 - 1.1.12.2. **LOD200:** BIM Elements are depicted in three dimensions to the approximate quantity, size, shape, location, and orientation. BIM Elements' object-oriented and parametric relations are completed so that the Building Information Model is dimensionally sound.
 - 1.1.12,3. LoD300: BIM Elements' three dimensional object geometry and location are confirmed.
 - 1.1.12.4. LOD400: BIM Elements include shop/fabrication drawing details.
 - 1.1.12.5. LOD500: BIM Elements' three dimensional object geometry and location exactly match that information depicted in the As-Builts.
- 1.1.13. <u>Project Budget</u>: The total amount indicated by the District for the entire Project plus all other costs, including design, construction, administration, financing, and all other costs.

- 1.1.14. <u>Record Drawings</u>: A final set of drawings prepared by the Architect based upon marked-up prints, drawlings, and other data furnished to Architect by Contractor that incorporates all changes from all As-Builts, sketches, details, and clarifications.
- 1.1.15. <u>Service(s)</u>: All labor, materials, supervision, services, tasks, and work that the Architect is required to perform and that are required by, or reasonably inferred from, the Agreement, and that are necessary for the design and completion of the Project.
- 1.1.16. <u>Visually Verify</u>: To verify to the fullest extent possible by physical inspection and reasonable investigation and without any destructive action.

Article 2. Scope, Responsibilities, and Services of Architect

- 2.1. Architect shall render the Services as described in **Exhibit** "A," commencing with receipt of a written Notice to Proceed signed by the District representative. Architect's Services will be completed in accordance with the schedule attached as **Exhibit** "C, and prepared after execution of this Agreement."
- 2.2. Architect recognizes that the District may obtain the services of a construction manager for this Project. The construction manager, if any, would be authorized to give Architect Services authorizations, and Issue written approvals and Notices to Proceed on behalf of District. The District reserves the right to designate a different construction manager at any time. Any task, including, but not limited to, reviews or approvals that the District may perform pursuant to this Agreement may be performed by the construction manager, unless that task indicates it shall be performed by the governing board of the District.
- 2.3. Architect shall provide Services that comply with professional architectural standards and applicable requirements of federal, state, and local law including, without limitation:
 - 2.3.1. International Building Code of the International Code Council, latest addition, and the California Code of Regulations, title 24, including amendments.
 - 2.3.2. Regulations of the State Fire Marshall (title 19, California Code of Regulations) and Pertinent Local Fire Safety Codes.
 - 2.3.3. Americans with Disabilities Act.
 - 2.3.4. Education Code of the State of California.
 - 2.3.5. Government Code of the State of California.
 - 2.3.6. Labor Code of the State of California, division 2, part 7, Public Works and Public Agencies.
 - 2.3.7. Public Contract Code of the State of California,
 - 2.3.8. U.S. Copyright Act.

- 2.4. Storm Water. Architect, through its Consultant(s), shall coordinate its work with the District's Qualified Storm Water Developer (QSD) and shall prepare all documents requested by the QSD or the District related to the District's efforts to be in compliance with the current Construction General Permit (CGP) of the State Water Resources Control Board.
- 2.5. Architect shall contract for or employ at Architect's expense, Consultant(s) to the extent deemed necessary for completion of its Services on the Project including, but not limited to, architects, mechanical, electrical, structural, civil engineers, landscape architects, low voltage, data, and telephone Consultants, interior designers, food service consultants, acoustical, audio visual, traffic and security consultants licensed as required by the State of California. The names of Consultant(s) shall be submitted to the District for approval prior to commencement of Services, as Indicated below. The District reserves the right to reject the Architect's use of any particular Consultant. Nothing in the foregoing procedure shall create any contractual relationship between the District and any Consultant(s) employed by the Architect under terms of the Agreement.
- 2.6. Architect shall coordinate with District personnel and/or its designated representatives as may be requested and desirable, including with other professionals employed by the District for the design, coordination or management of other work related to the Project.
- 2.7. Architect shall identify the regulatory agencies that have jurisdiction over essential building and design elements and coordinate with and implement the requirements of the regulatory agencies, including, without limitation, California Department of Education (CDE), the Office of Public School Construction (OPSC), the Department of General Services (DGS), DSA Fire/Life Safety, DSA Access Compliance Section, DSA Structural Safety, State, County and City Fire Marshal, County and City Health Departments and Inspectors, County and/or City Fire Marshal, and any regulatory office or agency that has authority for review and supervision of school district construction projects.
- 2.8. Architect shall provide Services required to obtain local agencies' approval for offsite work related to the Project including review by regulatory agencies having jurisdiction over the Project.
- 2.9. Architect shall coordinate with the District's DSA Project Inspector(s).
- 2.10. Architect shall provide computer-generated pictures downloaded to computer files, updated as requested by the District, that the District may use on its website.
- 2.11. Architect shall coordinate and integrate its work with any of the following Information and/or services as provided by District:
 - 2.11.1. Ground contamination or hazardous material analysis.
 - 2.11.2. Any asbestos and/or lead testing, design or abatement.
- 2.11.3. Compliance with the California Environmental Quality Act ("CEQA").

 Architect agrees to coordinate its work with that of any CEQA consultants retained by the District, to provide current elevations and schematic

drawings for use in CEQA compliance documents, and to incorporate any miltigation measures adopted by the District into the Project design at no additional cost to the District. If the District and/or its CEQA consultant does not provide mitigation measures to the Architect when reasonably required for incorporation into the Project design, the Architect may submit scope and fees for approval to the District for the work required to incorporate those mitigation measures as Extra Services.

- Historical significance report. 2.11.4.
- 2.11.5. Solls investigation.
- Geotechnical hazard report, except as Indicated in Exhibit "A," 2.11.6.
- Topographic surveys of existing conditions. 2.11.7.
- 2.11.8. State and local agency permit fees.
- Commissioning Agent and Reports. 2,11.9.
- 2.11.10. Testing and Inspection.

Article 3. Architect Staff

- The Architect has been selected to perform the Services herein because of the skills and expertise of key Individuals.
- The Architect agrees that the following key people and consultants shall be 3.2. associated with the Project in the following capacities:

Architect of Record :

LCA Architects, Carl Campos (CEO) Quattochi Kwok Architects (QKA)

Consulting Architect: Civil Engineer:

Calichi Deslan, SLBE

Major Consultants:

Electrical: EDesignC, LBE

Mechanical: Guttman & Blaevoet

KPW. SLBE

Structural: Landscape Architect:

Keller Mitchell, SLBR

Acoustical Engineer:

Shor Acoustical Engineers, SLBR

Cost Estimator:

Laura Luster & Associates, SLBE

- The Architect shall not change any of the key personnel listed above without prior 3.3. notice to and written approval by District, unless said personnel cease to be employed by Architect. In either case, District shall be allowed to interview and approve replacement personnel.
- If any designated lead or key person fails to perform to the satisfaction of the District, then upon written notice the Architect shall have five (5) days to remove that person from the Project and replace that person with personnel acceptable to the District. All lead or key personnel for any Consultant must also be designated by the Consultant and shall be subject to all conditions previously stated in this paragraph.

- 3.5. Architect represents that the Architect has no existing interest and will not acquire any interest, direct or indirect, which could conflict in any manner or degree with the performance of the Services and that no person having any such interest shall be employed by Architect.
- 3.6. Architect shall comply with Education Code section 17302(a) and agrees that any plans, models, specifications and/or estimates included in the Services shall be prepared under the supervision of licensed personnel, and that licensed personnel shall be in "responsible charge" of persons who observe the construction.

Article 4. Schedule of Services

The Architect shall commence Services under this Agreement upon receipt of a Notice to Proceed and shall prosecute the Services diligently as described in **Exhibit "A,"** so as to proceed with and complete the Services in compliance with the schedule in **Exhibit "C,** prepared after execution of this Agreement." Time is of the essence and failure of Architect to perform Services on time as specified in this Agreement is a material breach of this Agreement. It shall not be a material breach if a delay is beyond the Architect's and/or its Consultant(s)' reasonable control.

Article 5. Construction Cost Budget

- Architect hereby accepts the District's established Construction Cost Budget and Project scope. In accordance with the Exhibit "A," the Architect shall have responsibility to further develop, review, and reconcile the Construction Cost Budget for the District at the beginning of the Project and at the completion of each design phase. The District and the construction manager shall also have responsibility to develop, review, and reconcile the Construction Cost Budget with the Architect.
- 5.2. Architect shall complete all Services as described in Exhibit "A," including all plans, designs, drawings, specifications and other construction documents, so that the cost to construct the work designed by the Architect will not exceed the Construction Cost Budget, as adjusted subsequently with the District's written approval. The Architect shall maintain cost controls throughout the Project to deliver the Project within the Construction Cost Budget.
- 5.3. If any of the following events occur:
 - The lowest responsive base bid or proposal received is in excess of ten percent (10%) of the Construction Cost Budget; or
 - If the combined total of base bld and all additive alternates come in ten percent (10%) or more under the Construction Cost Budget as calculated by the Architect, assuming the District, the District's program manager and the District's construction estimator (if any) did not agree with the most current Construction Cost Budget as calculated by the Architect at the time of the opening of bids or proposals; or
 - The Construction Cost Budget increases in phases subsequent to the Schematic Design Phase due to reasonably foreseeable changes in the condition of the construction market in the county in which the District if located, in so far as

these have not been caused by Acts of God, earthquakes, economy;

Then the District, in its sole discretion, has one or a combination of the following alternatives:

- 5.3.1. Give the Architect written approval on an agreed adjustment to the Construction Cost Budget.
- 5.3.2. Direct the Architect to prepare the Project for re-bid within three (3) month's time of receipt of bids (exclusive of District and other agencies' review time) at no additional cost to the District.
- 5.3.3. Terminate this Agreement if the Project is abandoned, without further obligation by either Party.
- 5,3.4, Within three (3) month's time of receipt of bids, instruct Architect to revise the drawings and specifications (in scope and quality as approved by the District) to bring the Project within the Construction Cost Budget for rebidding at no additional cost to the District. The modification of Construction Documents shall be the limit of the Architect's responsibility arising out of the establishment of a Construction Cost Budget. All other obligations of the Architect, including construction administration services, remain as stated in the Agreement.

Article 6, Fee and Method of Payment

6.1. District shall pay Architect for all Services contracted for under this Agreement an amount equal to the following ("Fee"):

An amount not to exceed <u>Five million, three hundred sixteen thousand</u> dollars and no cents (\$5,316,000.00), which represents an architectural fee of 9% of the current construction budget of \$57.4 million (results in a fee of \$5,166,000.00) plus an allowance of \$150,000.00 for reimbursable expenses, will be the fee including all Consultant(s)' fee(s). If the Construction budget is increased, then the Fee shall be increased at a rate of 9% based on the revised construction budget.

- 6,2. District shall pay Architect the Fee pursuant to the provisions of Exhibit "D."
- 6.3. Architect shall bill its work under this Agreement in accordance with Exhibit "D."
- 6.4. No Increase in Fee will be due from change orders generated during the construction period to the extent caused by Architect's negligent error or omission.
- 6.5. The Architect's Fee set forth in this Agreement shall be full compensation for all of Architect's Services incurred in the performance hereof as Indicated in Exhibit "D."
- 6.6. Regardless of the structure of Architect's Fee, the Architect's Fee may be adjusted downward if the Scope of Services of this Agreement is reduced by the District in accordance with this Agreement. District shall pay for Services authorized and performed prior to the notice to Architect of a reduction as indicated here.

Article 7. Payment for Extra Services or Changes

District-authorized services outside of the scope in Exhibit "A" or District-authorized reimbursables not included in Architect's fee are "Extra Services." Any charges for Extra Services shall be paid by the District as described in Exhibit "B" only upon certification that the claimed Extra Services was authorized as indicated herein and that the Extra Services have been satisfactorily completed. If any service is done by Architect without prior written authorization by the program or construction manager or the District's authorized representative, the District will not be obligated to pay for such service. The foregoing provision notwithstanding, the Architect will be paid by the District as described in Exhibit "B" for Extra Services that the program or construction manager or the District's authorized representative verbally requests, provided that the Architect confirms such request in writing pursuant to the notice requirements of this Agreement, and proceeds with such Extra Services not earlier than two (2) business days after the District receives confirmation of the request from the Architect.

Article 8. Ownership of Data

- 8.1. Pursuant to Education Code section 17316, this Agreement creates a non-exclusive and perpetual license for District to use, at its discretion, all plans, including, but not ilmited to, record drawings, models, specifications, and estimates that the Architect or its Consultants, prepares or causes to be prepared pursuant to this Agreement.
- 8.2. The Architect retains all rights to all copyrights, designs and other intellectual property embodied in the plans, record drawings, models, specifications, estimates, and other documents that the Architect or its Consultants prepares or causes to be prepared pursuant to this Agreement.
- 8.3. The Architect shall perform the Services and prepare all documents under this Agreement with the assistance of Computer Aided Design Drafting (CADD) Technology (e.g., AutoCAD, Building Information Modeling software). The Architect shall deliver to the District, on request, a "thumb" drive, and/or compact disc with these documents and that is compatible with the most current version of the CADD Technologies used by the Architect. As to any drawings that Architect provides in a CADD file format, the District acknowledges that anomalies and errors may be introduced into data when it is transferred or used in a computer environment, and that the District should rely on hard copies of all documents.
- 8.4. In order to evidence what CADD information was provided to the District, Architect and District shall each sign a "hard" copy of reproducible documents that depict the information at the time Architect produces the CADD information. The Architect shall have a copy of each Building Information Model Archive held in escrow for the duration of the Project. Those copies held in escrow will evidence what information was provided to the District. District agrees to release Architect from all liability, damages, and/or claims that arise due to any changes made to this information by any person other than the Architect or Consultant(s) subsequent to it being provided to the District.
- 8.5. Following the termination of this Agreement, for any reason whatsoever, the Architect shall promptly deliver to the District upon written request and at no cost to the District the following items (hereinafter "Instruments of Service") in an

electronic format requested by District and which the District shall have the right to utilize in any way permitted by statute:

- 8.5.1. One (1) set of the Contract Documents, including the bidding requirements, specifications, and all existing cost estimates for the Project, in hard copy, reproducible format.
- 8.5.2. One (1) set of fixed image CADD files in DXF format of the drawings that are part of the Contract Documents.
- 8.5.3. One (1) set of non-fixed image CADD drawing files in DXF and/or DWG format of the site plan, floor plans (architectural, plumbing, structural mechanical and electrical), roof plan, sections and exterior elevations of the Project.
- 8.5.4. One (1) copy, in electronic format, of each Building Information Model Archive for the Project, inclusive of all related files.
- 8.5.5. All finished or unfinished documents, studies, meeting minutes, program documents, reports, calculations, drawings, maps, models, photographs, technology data and reports prepared by the Architect under this Agreement.
- 8.6. In the event the District changes or uses any fully or partially completed documents without the Architect's knowledge and participation, the District agrees to release Architect of responsibility for such changes, and shall indemnify and hold the Architect, harmless from and against any and all claims, liabilities, sults, demands, losses, costs and expenses, including, but not ilmited to, reasonable attorneys' fees, on account of any damages or losses to property or persons, including injuries or death, or economic losses, arising out of any changes or use except to the extent the Architect is found to be liable in a forum of competent jurisdiction. In the event District uses any fully or partially completed documents without the Architect's full involvement, the District shall remove all title blocks and other information that might identify the Architect and the Architect's Consultants.

Article 9. Termination of Agreement

- 9.1. If Architect fails to perform the Services to the reasonable satisfaction of the District and as required by this Agreement, or if Architect fails to fulfill in a timely and professional manner Architect's material obligations under this Agreement, or if Architect shall violate any of the material terms or provisions of this Agreement, the District shall have the right to terminate this Agreement, in whole or in part, effective immediately upon the District giving written notice thereof to the Architect. In the event of a termination pursuant to this subdivision, Architect may invoice District for all Services performed until the date of the notice of termination. District shall have the right to withhold payment and deduct from Architect's invoice, any amounts equal to District's costs caused by Architect's negligent errors or omissions, recklessness, or willful misconduct. The District may, at its discretion, provide the Architect time to cure its default or breach.
- 9.2. District shall have the right in its sole discretion to terminate the Agreement for its own convenience. In the event of a termination for convenience, Architect may invoice District fand District shall pay all undisputed invoice(s) for Services

performed until the date of District's written notice of termination.

- 9.3. Except as indicated in this Article, termination shall have no effect upon any of the rights and obligations of the Parties arising out of any transaction occurring prior to the effective date of such termination.
- 9.4. The Architect has the right to terminate this Agreement if the District does not fulfill its material obligations under this Agreement. Such termination shall be effective on the date District receives written notice of the termination from Architect. Architect may invoice District and District shall pay all undisputed invoice(s) for Services performed until the Architect's notice of termination.
- 9.5. If, at any time in the progress of the Design of the Project, the governing board of the District determines that the Project should be terminated, the Architect, upon written notice from the District of such termination, shall immediately cease performing Services. The District shall pay the Architect only the fee associated with the Services performed, from Architect's last paid invoice up to the date of the notice of termination.
- 9.6. If the District suspends the Project for more than one hundred twenty (120) consecutive days, the Architect shall be compensated for Services performed prior to the notice of suspension. When the Project is resumed, the schedule shall be adjusted and the Architect's compensation shall be equitably adjusted to provide for expenses incurred in the resumption of the Architect's Services. If the District suspends the Project for more than eighteen (18) months, the Architect may terminate this Agreement by giving written notice.

Article 10. Architect Indemnity

10.1. To the fullest extent permitted by California law and in accordance with California Civil Code section 2782.8, Architect shall indemnify, protect, and hold free and harmless the District, its agents, representatives, officers, consultants, employees, trustees and members ("Indemnified Parties") from any and all actions, assessments, counts, citations, claims, costs, damages, demands, judgments, liabilitles (legal, administrative or otherwise), losses, notices, expenses, fines, penaltles, proceedings, responsibilities, violations, reasonable attorney's and consultants' fees and causes of action to property or persons, including personal injury and/or death ("Claim(s)"), arising from Claim(s) by third parties and only to the extent that the Claim(s) arises out of, pertains to, or relates to the negligent errors or omissions (active or passive, ordinary or gross), recklessness (ordinary or gross), , or willful misconduct of Architect, its directors, officials, officers, employees, contractors, subcontractors, consultants, subconsultants or agents arising out of, connected with, or resulting from the performance of the Services, the Project, or this Agreement. Architect shall not be obligated to indemnify or defend Indemnified Parties for the active negligence or willful misconduct of the Indemnified Parties, their agents, servants, or independent contractors retained by the District or Indemnified Parties. Irrespective of any language to the contrary in this Agreement, the Architect has no duty to provide or to pay for an up-front defense against unproven claims or allegations, but shall reimburse those reasonable attorneys fees incurred by the District to the extent caused by the negligence, recklessness, or willful misconduct of Architect, its directors, officials, officers, employees, contractors, subcontractors, consultants, subconsultants or agents, and only to the extent, if any, Architect failed to defend Claim(s) caused by the negligence, recklessness, or willful misconduct of architects, its directors, officials, officers, employees, contractors, subcontractors, consultants, subconsultants or agents.

- 10.2. The following shall be Claims, to the extent they satisfy the definition of Claims herein:
 - 10,2.1. The cost of Project delays. Without limiting Architect's liability for indirect cost impacts due to Project delays, the direct costs for which the Architect may be liable shall be proportionate to the amount the District is liable to the Project contractor(s), subcontractor(s), suppliers, inspector(s), construction manager(s) for the Project delays, including the proportionate cost of interim housing necessitated by Project delays, only to the extent that the Project delays are caused by the negligent errors or omissions, recklessness, or willful misconduct of Architect in the performance of any Services which falls below the applicable standard of care of Architects engaged in similar public education projects and are not caused by the negligence, recklessness or willful misconduct of the District, its agents, servants, or independent contractors.
 - 10.2.2. The cost of construction change orders for errors and omissions. Without limiting Architect's liability for indirect cost impacts, the direct costs for which the Architect may be liable shall equal the difference between the cost of the change order(s) and the reasonable cost of the work had that work been a part of the originally prepared construction documents, provided the change order(s) result from any error or omission of Architect in the performance of Services which falls below the applicable standard of care of Architects engaged in similar public education projects.

Nothing contained in this Agreement shall be construed to require perfection in the Construction Documents or Services of the Architect and the District shall maintain a reasonable allowance for contingencies and changes that result in extra costs during construction.

10.3. Architect's duty to indemnify under this Agreement shall apply during the term of this Agreement and shall survive any expiration or termination of this Agreement until any such Claim(s) are barred by the applicable statute of limitations and is in addition to any other rights or remedies that the District may have under the law or under this Agreement.

Article 11. Mandatory Mediation for Claims

- 11.1. The Parties hereto agree prior to commencing any legal action relating to any Claim, as defined herein, to submit the Claim to a mandatory good-faith mediation process ("Mediation"). The Parties' expectations are that if the Claim is made by a third party (e.g., a contractor), that the third party will be a participant in that Mediation. The Parties agree that any statute of limitations applicable to any Claim shall be tolled for the period from the date a Party requests Mediation through the tenth (10th) day after termination of the Mediation, unless otherwise agreed to by the Parties.
- 11.2. Except as set forth below, the Parties agree to refrain from filling, maintaining or prosecuting any action related to the Claim during the pendency of the Mediation

provided that the Mediation must commence within thirty (30) days after a Party makes written demand to the other for Mediation, unless the Parties agree to extend the time for commencing mediation.

- 11.3. The Parties shall participate in a minimum of one full-day mediation session before the Mediation may be declared unsuccessful and terminated by either Party. The Mediation shall be conducted in accordance with such rules as the Parties agree upon, or in the absence of agreement, in accordance with the Commercial Mediation Rules of JAMS. Evidence of anything said, any admissions made, and any documents prepared in the course of the Mediation shall not be admissible in evidence or subject to discovery in any court action pursuant to Evidence Code Section 1152.5.
- 11.4. The Parties shall mutually agree to the selection of a mediator who is an attorney that is experienced in public works construction claims. If the Parties are unable to agree upon a mediator, then the mediator shall be appointed by JAMS.
- 11.5. The Mediation shall take place at a location within twenty (20) miles of the District's administrative office. The mediator's fees and administrative fees, if any, shall be split equally between the Parties, but, unless otherwise agreed to in writing, each Party shall bear its own attorney's fees.
- 11.6. If any Party commences a legal action without first attempting to resolve the Claim as required by this Article 11, that Party shall be in breach of this Agreement and shall not be entitled to recover attorney's fees that might have otherwise been recoverable.

Article 12. Fingerprinting

Pursuant to Education Code section 45125.2, District has determined on the basis of scope of Services, that Architect, Contractors, and their employees will have only limited contact with pupils at most. Architect shall promptly notify District in writing of any facts or circumstances which might reasonably lead District to determine that contact will be more than limited as defined by Education Code section 45125.1(d).

Article 13. Responsibilities of the District

- 13.1. The District shall examine the documents submitted by the Architect and shall render any decision(s) required of District, in a timely manner to avoid unreasonable delay in the performance of Architect's Services.
- 13.2. The District shall verbally or in writing advise the Architect if the District becomes aware of any fault or defect in the Project, including any errors, omissions or inconsistencies in the Architect's documents. Failure to provide such notice shall not relieve Architect of its responsibility therefore, if any.
- 13.3. Unless the District and the Architect agree that a hazardous materials consultant shall be a Consultant of the Architect, the District shall furnish the services of a hazardous material consultant or other consultants when such services are requested in writing by Architect and deemed necessary by the District or are requested by the District. These services shall include: asbestos and lead paint

survey; abatement documentation; and specifications related to these matters which are to be incorporated into bid documents prepared by Architect. If the hazardous materials consultant is furnished by the District and is not a Consultant of the Architect, the specifications shall indicate that the specifications prepared by District's consultant relating to these matters, are included in the Architect's bid documents for the District's convenience and have not been prepared or reviewed by the Architect. The bid documents shall also direct questions about the specifications to the consultant that prepared the specifications.

- 13.4. District personnel and/or its designated representatives shall coordinate with Architect as may be requested and beneficial for the coordination or management of work related to the Project.
- 13.5. The District shall timely provide to the Architect all relevant information in its possession regarding the Project that is necessary for performance of Architect's Services.
- 13.6. The District shall pay all fees required by agencies having jurisdiction over the Project.

Article 14. Liability of District

- 14.1. Other than as provided in this Agreement, District's financial obligations under this Agreement shall be limited to the payment of the compensation provided in this Agreement. Notwithstanding any other provision of this Agreement, in no event shall District or Architect be liable, regardless of whether any claim is based on contract or tort, for any special, consequential, indirect or incidental damages, including, but not limited to, lost profits or revenue, arising out of or in connection with this Agreement for the Services performed.
- 14.2. District shall not be responsible for any damage to persons or property as a result of the use, misuse or fallure of any equipment used by Architect, or by its employees and Consultants, even though such equipment may be furnished or loaned to Architect by District.
- 14.3. Architect's and its consultants' and subcontractors' liability arising from or in connection with this Agreement is limited to the available proceeds of insurance coverage at the time of settlement, award, or judgment and District waives any right to recover for any claim against any principal, manager, officer, director, or employee of Architect, or its consultants or subconsultants.

Article 15. Nondiscrimination

- 15.1. Architect agrees that no discrimination shall be made in the employment of persons under this Agreement because of the race, national origin, ancestry, religion, age, physical or mental disability, sex, or sexual orientation of such person.
- 15.2. Architect shall comply with any and all applicable regulations and laws governing nondiscrimination in employment.

Article 16. Insurance

1

- 16.1. Architect shall comply with the insurance requirements for this Agreement, set forth in Exhibit "E."
- 16.2. Architect shall provide certificates of insurance and endorsements to District prior to commencement of the work of this Agreement as required in Exhibit "E."

Article 17. Covenant Against Contingent Fees

Architect warrants that it has not employed or retained any company or person, other than a bona fide employee working solely for the Architect, to solicit or secure this Agreement, and that it has not paid or agreed to pay any company or person, other than a bona fide employee working solely for the Architect, any fee, commission, percentage, brokerage fee, gift, or any other consideration contingent on or resulting from the award or making of this Agreement. For breach or violation of this warranty, the District shall have the right to annul this Agreement without liability, or in its discretion, to deduct from the Fee or consideration or to recover the full amount of such fee, commission, percentage fee, gift, or contingency.

Article 18. Entire Agreement/Modification

This Agreement, including the Exhibits incorporated by reference into this Agreement, supersedes all previous contracts and constitutes the entire understanding of the Parties hereto. Architect shall be entitled to no other benefits than those specified herein. No changes, amendments or alterations shall be effective unless in writing and signed by both Parties. Architect specifically acknowledges that in entering this Agreement, Architect relies solely upon the provisions contained in this Agreement.

Article 19. Non-Assignment of Agreement

This Agreement is intended to secure the Professional Services of the Architect, therefore, Architect may not assign, transfer, delegate or sublet any interest therein without the prior written consent of District and any such assignment, transfer, delegation or sublease without the District's prior written consent shall be considered null and void. Likewise, District may not assign, transfer, delegate or sublet any interest therein without the prior written consent of Architect and any such assignment, transfer, delegation or sublease without Architect's prior written consent shall be considered null and void.

Article 20. Law, Venue

This Agreement has been executed and delivered in the State of California and the validity, enforceability and interpretation of any of the clauses of this Agreement shall be determined and governed by the laws of the State of California.

Article 21. Alternative Dispute Resolution

21.1. Architect's Invoices.

21.1.1. If the District disapproves of any portion or amount(s) of the Architect's invoices, the District shall within thirty (30) days of receipt by the District of any of the Architect's invoices, communicate to the Architect in writing,

with reasonable detail, the portion or amount of the Architect's invoices that are disapproved for payment, the portion or amount of the Architect's invoices that are approved for payment, and the basis for the District's disapproval of the disputed portion(s) or amount(s) of the Architect's invoices ("Disputed Architect Invoice Detail").

- 21.1.2. If the Architect disagrees with the Disputed Architect Invoice Detail, the Architect shall communicate to the District in writing, and request to meet and confer in good faith with respect to the Disputed Architect Invoice Detail, to determine if the disagreement can be resolved. The meet and confer shall be scheduled to occur within thirty (30) days of Architect's request. The meet and confer shall include, but are not limited to, face-to-face meeting(s) with the appropriate District and Architect personnel as appropriate and necessary.
- 21.1.3. If the Parties cannot resolve the matter during this meet and confer process, the Parties shall handle the matter as a "dispute" as provided herein.
- 21.2. Disputes between the parties arising out of this Agreement shall be resolved by the following processes:
 - 21.2.1. **Negotiation.** Within fifteen (15) days following the receipt of a request to meet, the parties shall meet and attempt in good faith to resolve any dispute arising out of or relating to this Agreement by negotiation. The Parties' meet and confer process for Disputed Architect Invoice Detail as detailed above, shall satisfy this negotiation requirement.
 - 21.2.2. Mediation. Within thirty (30) days, but no earlier than fifteen (15) days, following the earlier of receipt of notice by one Party from the other Party of a demand for mediation, the Parties shall submit the dispute to non-binding mediation administered by the JAMS (or other agreed upon rules) under its construction industry mediation rules, unless walved by mutual stipulation of both Parties.
 - 21.2.3. Litigation. Disputes arising from this Agreement that cannot be settled through negotiation or mediation (after those processes have been exhausted) shall be litigated in the California Superior Court.
- 21.3. Architect shall neither rescind nor stop the performance of its Services and the District shall neither rescind nor stop payments to the Architect pending the outcome of any dispute that occurs during the Construction Administration Phase.

Article 22. Severability

If any term, covenant, condition or provision of this Agreement is held by a court of competent jurisdiction to be invalid, void or unenforceable, the remainder of the provisions hereof shall remain in full force and effect and shall in no way be affected, impaired or invalidated thereby.

Article 23. Employment Status

1 23.1. Architect shall, during the entire term of Agreement, be construed to be an

independent contractor and nothing in this Agreement is intended nor shall be construed to create an employer-employee relationship, a joint venture relationship, or to allow District to exercise discretion or control over the professional manner in which the Architect performs the Services; provided always, however, that the Services to be provided by Architect are to be provided in a manner consistent with all applicable standards and regulations governing such Services.

- 23.2. Architect understands and agrees that the Architect's personnel are not and will not be eligible for membership in or any benefits from any District group plan for hospital, surgical or medical insurance or for membership in any District retirement program or for paid vacation, paid sick leave or other leave, with or without pay or for other benefits which accrue to a District employee.
- 23.3. Should District, in its discretion, or a relevant taxing authority such as the Internal Revenue Service or the State Employment Development Department, or both, determine that Architect is an employee for purposes of collection of any employment taxes, the amounts payable under this Agreement shall be reduced by amounts equal to both the employee and employer portions of the tax due (and offsetting any credits for amounts already paid by Architect which can be applied against this liability). District shall then forward those amounts to the relevant taxing authority.
- 23.4. Should a relevant taxing authority determine a liability for Services performed by Architect for District, upon notification of such fact by District, Architect shall promptly remit such amount due or arrange with District to have the amount due withheld from future payments to Architect under this Agreement (again, offsetting any amounts already paid by Architect which can be applied as a credit against such liability).
- 23.5. A determination of employment status pursuant to the preceding two (2) paragraphs shall be solely for the purposes of the particular tax in question, and for all other purposes of this Agreement, Architect shall not be considered an employee of District. Notwithstanding the foregoing, should any court, arbitrator, or administrative authority determine that Architect is an employee for any other purpose, then Architect agrees to a reduction in District's liability resulting from this Agreement pursuant to principles similar to those stated in the foregoing paragraphs so that the total expenses of District under this Agreement shall not be greater than they would have been had the court, arbitrator, or administrative authority determined that Architect was not an employee.
- 23.6. Nothing in this Agreement shall operate to confer rights or benefits on persons or entities not a party to this Agreement.

Article 24. Certification of Architect

- 24.1. Architect certifies that the Architect is properly certified and licensed under the laws and regulations of the State of California to provide the Services that it has agreed to perform.
- 24.2. Architect certifies that it is aware of the provisions of the California Labor Code that frequire every employer to be insured against liability for workers compensation or to undertake self-insurance in accordance with the provisions of that code, and it

certifies that It will comply with those provisions before commencing the performance of the Services.

24.3. Architect certifies that it is aware of the provisions of California Labor Code that require the payment of prevailing wage rates and the performance of other regulrements on certain "public works" and "maintenance" projects ("Prevailing Wage Laws"). Since the Architect is performing Services as part of an applicable "public works" or "maintenance" project, and since the total compensation is One Thousand Dollars (\$1,000) or more, the Architect agrees to fully comply with and to require its Consultant(s) to fully comply with all applicable Prevailing Wage Laws.

Article 25. Cost Disclosure - Documents and Written Reports

Architect shall be responsible for compliance with California Government Code section 7550, if the total cost of the Agreement exceeds Five Thousand Dollars (\$5,000).

Article 26. Notices and Communications

Notices and communications between the Parties to this Agreement may be sent to the following addresses:

District: Oakland Unified School District LCA Architects, Inc. 955 High Street Oakland, CA 94601

Architect: 1970 Broadway, Suite 800 Oakland, CA 94612

Attn: Tadashi Nakadegawa

Attn: Carl Campos

Any notice personally given shall be effective upon receipt. Any notice sent by facsimile shall be effective the day after receipt. Any notice sent by overnight delivery service shall be effective the day after delivery. Any notice given by mail shall be effective three (3) days after deposit in the United States mail. Any notice by email shall be effective upon acknowledgment of receipt, if so requested.

Article 27. Disabled Veteran Business Enterprise Participation

Pursuant to section 17076.11 of the Education Code, the District has a participation goal for disabled veteran business enterprises (DVBEs) of at least three (3) percent, per year, of funds expended each year by the District on projects that use funds allocated by the State Allocation Board pursuant to the Leroy F. Greene School Facilities Act (the "Act"). This Project may use funds allocated under the Act. Therefore, to the extent feasible and pertaining to future hirings, the Architect, before it executes the Agreement, shall provide to the District certification of compliance with the procedures for implementation of DVBE contracting goals, appropriate documentation identifying the amount paid to DVBEs in conjunction with the Agreement, and documentation demonstrating the Architect's good faith efforts to meet these DVBE goals,

Article 28. District's Right to Audit

28.1. District retains the right to review and audit, and the reasonable right of access to Architect's and any Consultant's premises to review and audit the Architect's compliance with the provisions of this Agreement ("District's Audit Right"). The District's Audit Right includes the right to inspect, photocopy, scan, and to retain copies, outside of the Architect's premises, of any and all Project-related records, documents and other information with appropriate safeguards, if such retention is deemed necessary by the District in its sole discretion. The District shall keep this information confidential, as allowed by applicable law.

- 28.2. The District's Audit Right includes the right to examine any and all books, records, documents and any other evidence of procedures and practices that the District determines are necessary to discover and verify that the Architect is in compliance with the requirements of this Agreement.
- 28.3. If there is a claim for additional compensation or for Extra Services, the District's Audit Right includes the right to examine books, records, documents, and any and all other evidence and accounting procedures and practices that the District determines are necessary to discover and verify all direct and indirect costs, of whatever nature, which are claimed to have been incurred, or anticipated to be incurred.
- 28.4. The Architect shall maintain complete and accurate records for a minimum of seven (7) years and in accordance with generally accepted accounting practices in the industry. The Architect shall make available to the District for review and audit, all Project related accounting records and documents, and any other financial data. Upon District's request, the Architect shall submit exact duplicates of originals of all requested records to the District.
- 28.5. The Architect shall include audit provisions in any and all of its subcontracts, and shall ensure that this Article is binding upon all Consultants.
- 28.6. Architect shall comply with these provisions within fifteen (15) days of the District's written request to review and audit any or all of Architect's Project-related documents, records and information.
- 28.7. Pursuant to Government Code section 8546.7, if this Agreement involves the expenditure of more than Ten Thousand Dollars (\$10,000), the Agreement shall be subject to the examination and audit of the State Auditor, at the request of the District, or as part of any audit of the District, for a period of three (3) years after final payment under the Agreement.

Article 29. Local, Small Local and Small Local Resident Business Enterprise Program (L/SL/SLRBE)

Architect shall comply with the requirements of the District's L/SL/SLRBE Program, as applicable, which may require a fifty percent (50%) mandatory minimum local participation requirement in the performance of this Agreement. A copy of the District's L/SL/SLRBE Program can be obtained on the District website, at www.ousd.k12.ca.us, under the Facilities Planning & Management Department drop down menu, Bids and Requests for Proposals.

Article 30. Other Provisions

30.1. Neither the District's review, approval of, nor payment for, any of the Services

AGREEMENT FOR ARCHITECTURAL SERVICES - OUSD & Loving and Campos (LCA) Architects
Page 18

required under this Agreement shall be construed to operate as a waiver of any rights under this Agreement, and Architect shall remain liable to the District in accordance with this Agreement for all damages to the District caused by Architect's failure to perform any of the Services to the standard of care of the Architect for its Services, which shall be, at a minimum, the standard of care of architects performing similar work for California school districts in or around the same geographic area of the District.

- 30.2. Each Party warrants that it has had the opportunity to consult counsel and understands the terms of this Agreement and the consequences of executing it. In addition, each Party acknowledges that the drafting of this Agreement was the product of negotiation, that no Party is the author of this Agreement, and that this Agreement shall not be construed against any Party as the drafter of the Agreement.
- 30.3. The Architect shall issue a credit to the District as an offset to the Architect's Fee equal to one hundred percent (100%) of the tax deduction and/or credit the Architect receives based on the Project per Internal Revenue Code Section 179(D).
- 30.4. The Architect acknowledges that the District is a public agency that is subject to heightened curlosity by the news media and the public and that the Architect may not be apprised of all facts surrounding the Project that Architect is working on. Accordingly, Architect shall promptly refer all inquiries from the news media or public concerning this Agreement or its performance under the Agreement to the District, and Architect shall not make any statements or disclose any documents to the media or the public relating to the performance under this Agreement or the effects caused thereby. If Architect receives a complaint from a citizen or member of the public concerning the performance or effects of this Agreement, it shall promptly inform the District of that complaint. In its sole discretion, the District shall determine the appropriate response to the complaint.
- 30.5. Confidentiality. Architect, and its Consultants, and employee(s) shall maintain the confidentiality of all information received in the course of performing the Services. Architect understands that student records are confidential and agrees to comply with all state and federal laws concerning the maintenance and disclosure of student records. This requirement to maintain confidentiality shall extend beyond the termination of this Agreement.
- 30.6. **Exhibits A** through **E** and all Certificates attached hereto are hereby incorporated by this reference and made a part of this Agreement.

Certification Regarding Debarment, Suspension, Ineligibility and Voluntary Exclusion: The District certifies to the best of its knowledge and belief, that it and its officials: Are not presently debarred, suspended, proposed for debarment, declared ineligible, or voluntarily excluded from covered transactions by any Federal department or agency according to Federal Acquisition Regulation Subpart 9.4, and by signing this contract, certifies that this vendor does not appear on the Excluded Parties List. https://www.sam.gov/portal/public/SAM

Susie Butler-Berkley Confract Analyst

ACCEPTED AND AGREED on the date indicated below:

DAKLAND UNIFIED SCHOOL DISTRICT	
South:	4/14/16
James Boards, President, Board of Education	1 Date
Antwan Wilson, Superintendent & Secretary, Board of Educ	cation Date
Adend Brook	3-14-16
Lance Jackson, Interim Deputy Chief, Facilities Planning an	d Management Date
ARCHITECT AND	3/3/16
BY: CAPL CAMPOS CEO Its: YEA APCHITECTS	Date'
APPROVED AS TO FORM:	3.4.16
OUSD Facilities Legal Counsel Date	
File ID Number: 16 - 02 52 introduction Date: 4/13/16 Enactment Number: 16 - 0485 Enactment Date: 4/13/16	

T

EXHIBIT "A"

RESPONSIBILITIES AND SERVICES OF ARCHITECT

TABLE OF CONTENTS

1.	BASIC SERVICES	. 2
	MASTER PLANNING SERVICES	. 9
2.	MASTER PLANNING SERVICES	11
3.	PRE-DESIGN AND START-UP SERVICES	
4.	SCHEMATIC DESIGN PHASE	14
	DESIGN DEVELOPMENT PHASE	19
5.	DESIGN DEVELOPMENT PROPERTY.	73
6,	CONSTRUCTION DOCUMENTS PHASE	20
7.	BIDDING PHASE	30
	CONSTRUCTION ADMINISTRATION PHASE	31
8.	CONSTRUCTION ADDITION FINAL MANAGEMENT	34
9.	CLOSEOUT PHASE	34
10.	ARCTINGS / CYTE VISITS / MODKSHOPS - Architect Participation	
10.	Requirements	35
	Requirements	1

EXHIBIT "A"

RESPONSIBILITIES AND SERVICES OF ARCHITECT

Architect shall provide all professional services necessary for completing the following:

1. BASIC SERVICES

Architect agrees to provide the services described below:

- 1.1. Architect shall be responsible for the professional quality and technical accuracy of all studies, reports, projections, master plans, designs, drawings, models, specifications and other services, including Collaborative for High Performance Schools (CHPS) program registration and compliance per CHPS guidelines, DSA/OPSC High Performance Incentive (HPI) Grant Program submission, if eligible, and PG&E's Savings By Design rebate Incentive program, as applicable, furnished by Architect under the Agreement as well as coordination with all Master plans, studies, reports and other information provided by District. Architect shall, without additional compensation, correct or revise any errors or omissions in its studies, reports, projections, master plans, design, drawings, models, specifications and other services.
- 1.2. The District shall provide all information available to it to the extent the information relates to Architect's scope of work. This information shall include, if available;
 - 1.2.1. Physical characteristics;
 - 1.2.2. Legal limitations and utility locations for the Project site(s);
 - 1,2.3, Written legal description(s) of the Project site(s);
 - 1.2.4. Grades and lines of streets, alleys, pavements, and adjoining property and structures;
 - 1.2.5. Adjacent drainage;
 - 1.2.6. Rights-of-way, restrictions, easements, encroachments, zoning, deed restrictions, and boundaries and contours of the Project site(s);
 - 1.2.7. Locations, dimensions and necessary data with respect to existing buildings, other improvements and trees;
 - 1.2.8. Information concerning available utility services and lines, mechanical and other services, both public and private, above and below grade, including inverts and depths;
 - 1.2.9. Surveys, reports, as-built drawings; and
 - 1,2.10. Subsoil data, chemical data as encountered and other data logs of borings.

Architect shall Visually Verify this information and all existing utilities related to

the Project, including capacity, and document the location of existing utility lines, telephone, water, sewage, storm drains and other lines on or around the Project to the extent determinable by the documents provided by the District.

If Architect determines that the information or documentation the District provides is insufficient for purposes of design or if the Architect requires a topographical survey; geotechnical report; structural, mechanical, and/or chemical tests; tests for air and/or water pollution; test borlngs; test pits; determinations of soil bearing values; percolation tests; ground corrosion tests; resistivity tests; tests for hazardous materials; tests for anticipating subsoil conditions; and/or other Information that the District has not provided, the Architect shall request that the District acquire that information at the soonest possible time after Architect becomes aware that this additional information is needed. If Information is deemed necessary for the project's effective execution, architect shall not proceed with affected project components until required information is secured. Should architect proceed without the required information, and the information when received, causes a change, architect shall make all necessary changes and engage the resources necessary to keep the project on schedule, at no cost to the District. If the Parties mutually agree, this additional information and service shall be procured through the Architect, who may invoice the District for those services as Extra Services.

- 1.3. **Technology Backbone.** Architect shall be responsible for the coordination of the design and the layout of the technology backbone system with the District's Information Technology and Security Department and/or the District's technology and security consultant, and lay out any included technology backbone system. The coordination effort shall include location and routing of raceways, conduits and outlets and the required spaces to accommodate electrical, data and communication wiring. Architect and consultant(s) shall prepare and be responsible for documents prepared by the Architect based on the information provided by the District's technology and security consultant as appropriate to the level of design completion.
- 1.4. Interior Design. Provide interior design and other similar services required for or in connection with selection and color coordination of materials. Architect is required to coordinate the placement of furniture, equipment layout, or schematic space allocation. The District shall procure furnishings and moveable equipment. Advise the District on lead times and availability of all Project equipment, materials, supplies, and furnishings to ensure that all of these will be available to the District in a timely fashion so as to not delay the Project and/or delay the District's beneficial occupancy of the Project.
- 1.5. District Standards. Architect and its Consultants shall incorporate into the Work all adopted District product standards for facilities and construction. Architect and its Consultants shall not incorporate any specific products, items, systems, or materials unless allowing an "or equal" item, or if it is a District-adopted sole source product standard.
- 1.6. Mandatory Assistance. Except for Claims as defined in this Agreement, if a third party dispute or litigation, or both, arises out of, or relates in any way to the Services provided under this Agreement, upon the District's request, the Architect, its agents, officers, and employees agree to assist in resolving the displice or litigation. The Architect's assistance includes, but is not limited to,

1

providing professional consultations, attending mediations, arbitrations, depositions, trials or any event related to the dispute resolution and/or litigation ("Mandatory Assistance"). The District will compensate the Architect for fees incurred for providing Mandatory Assistance as Extra Services under Exhibit B. If, however, the fees incurred for the Mandatory Assistance are determined, through resolution of the third party dispute or litigation, or both, to be attributable in whole, or in part, to the negligent acts or omissions of the Architect, its agents, officers, and employees, the Architect shall reimburse the District. The District is then entitled to reimbursement of all fees paid to the Architect, its agents, officers, and employees for Mandatory Assistance.

- 1.7. Collaborative for High Performance Schools (CHPS). If this Project is to be designed to a specific Collaborative for High Performance Schools ("CHPS") standard the Parties shall indicate (by checking the appropriate box) for the specific section that is applicable for this specific Project.

 1.7.1. CHPS VERIFIED PLUS HPI INCENTIVE WITH OPSC ELIGIBILITY
 - TRACK
 - Collaborative for High Performance Schools 1.7.1.1. ("CHPS") Criteria, CHPS Verified Program and State of California High Performance Schools Incentive (HPI) Grant Program. As part of Basic Services, the Architect shall adhere to the District's CHPS Guidelines, and Owner's Project Requirements (OPR) based on Incorporating required and voluntary design Criteria of the CHPS-2009 Criteria (or latest version per CHPS Guidelines) Into the project. As a part of Basic Services the Architect shall complete all documentation and submission requirements necessary for the State of California High Performance Schools Incentive (HPI) Grant Program as eligible as well as the CHPS Verified Program. The Architect shall work with the District and its CHPS Program Manager to confirm CHPS and DSA/OPSC HPI review path with District as CHPS and HPI Programs develops, and verify that the District's project meets the highest possible point score under CHPS Criteria and to maximize HPI grant funding, consistent with the District's budget.
 - The Architect and Consultants shall participate 1.7.1.1.1. early on in two CHPS integrated design workshops, led by the District's CHPS Program Manager to establish the District's CHPS Guideline goals and identify target credits. The Architect shall be responsible for registering the project on-line with the CHPS Verified Program, and submitting for design and construction verification according to CHPS Verified Program Guidelines. The Architect shall update the CHPS "Scorecard" and the DSA HPI Scorecard, OR the "joint CHPS Verified/HPI scorecard," available, with 25 documentation, concurrent with each design phase submittal. The status of Project compliance and documentation submitted in relation to CHPS Verified and HPI credits shall be assessed with the

1

District at the end of each phase of the work.

1.7,1.1.2. Whole building energy performance analysis with a goal of a minimum of thirty percent (30%) of California Title 24 minimum energy performance standard shall be performed at least once during each the following phases: Schematic Design, Design Development, and Construction Documentation. Energy Conservation Measures (ECMs) shall be proposed with Schematic and Design Development energy analysis runs to improve performance to meet or exceed goal. Daylighting analysis to identify strategles to

improve daylighting to maximize goals of CHPS Credit: EQ 1.1 'Daylighting,' shall also be performed at Schematic, and Design Development Phases prior to final Construction Documentation phase analysis reflecting final design incorporating daylighting improvements identified in earlier

phases.

The Architect shall assist the District in a timely manner, in preparing applications to DSA and the Office of Public School Construction which shall meet DSA/HPI submission requirements, including calculations demonstrating Acoustic Performance standards per CHPS guidelines, and all required documentation required to meet CHPS Verified rating and receive funding under the DSA/OPSC High Performance Schools Incenitve Grant Program. Final approved HPI, or Joint CHPS Verified/HPI, scorecard indicating points verified, and DSA HPI-1 forms shall be forwarded by the Architect upon receipt to the District's Project Manager and CHPS Program Manager.

1.7.2. CHPS VERIFIED ONLY/ NO OPSC HPI ELIGIBILITY TRACK

1.7.2.1. CHPS Criteria, CHPS Verified Program As part of Basic Services, the Architect shall adhere to the District's CHPS Guidelines, and Owner's Project Requirements (OPR) based on incorporating required and voluntary design Criteria of the CHPS—2009 Criteria (or latest version per CHPS Guidelines) into the project. As a part of Basic Services the Architect shall complete all documentation and submission requirements necessary for Registration and Design and Construction Submissions of the CHPS Verified Program. The Architect shall work with the District and its CHPS Program Manager to confirm CHPS Verified review path and verify that the District's project meets the District's Project Requirements and the District's CHPS Guideline goals for a CHPS Verified school project consistent with the District's budget.

1.7.2.1.1. The Architect and Consultants shall participate

Page A - 5

EXHIBITS
AGREEMENT FOR ARCHITECTURAL SERVICES
BASIC SERVICES

early on in two CHPS integrated design workshops, led by the District's CHPS Program Manager to establish the District's CHPS Guideline goals and identify target credits. The Architect shall be responsible for registering the project on-line with the CHPS Verified Program, and submitting for design and construction verification according to CHPS Verified Program Guidelines. The Architect shall update the CHPS "Scorecard" with credit documentation, concurrent with each design phase submittal. The status of project compliance and documentation submitted in relation to CHPS Verified credits shall be assessed with the District at the end of each phase of the work.

- Whole building energy performance analysis with 1.7.2.1.2. a goal of a minimum of thirty percent (30%) of California Title 24 minimum energy performance standard shall be performed at least once during the following phases: Schematic Design, Design Development, and Construction Documentation. Energy Conservation Measures (ECMs) shall be proposed with Schematic and Design Development energy analysis runs to improve performance to meet or exceed goal. Daylighting analysis to Identify strategies to improve daylighting to maximize goals of CHPS Credit EQ 1.1 'Daylighting,' shall also be performed at Schematic, and Design Development Phases prior to final Construction Documentation phase analysis reflecting final design incorporating daylighting improvements identified in earlier phases.
- 1.7.2.1.3. The Architect shall complete steps as required by the CHPS Verified Program to achieve a CHPS Verified school project, including calculations demonstrating Acoustic Performance standards per CHPS guidelines are met, and forward electronic pdf copies of all submissions and communications with CHPS, concurrently, to the District's Project Manager and CHPS Program Manager.

1.7.3. CHPS DESIGNED ONLY/CHPS GUIDELINES / MINOR MODERNIZATION
SCOPE ONLY/ NO OPSC HPI ELIGIBILITY TRACK

1.7.3.1. CHPS Criteria, and CHPS Guidelines As part of Basic Services, the Architect shall adhere to the District's CHPS Guidelines, and Owner's Project Requirements (OPR) based on incorporating required and voluntary design Criteria of the CHPS—2009 Criteria (or latest version per CHPS Guidelines) into the project. As a part of Basic Services the Architect shall

Page A - 6

complete all documentation and submission requirements necessary to self-certify the school project as 'CHPS Designed' according to the CHPS Designed Program and transmit the documentation to the District for its potential future submission to the CHPS Verified Program. The Architect shall work with the District and CHPS Program Manager to verify that the District's project meets the Owner's Project Requirements and CHPS Guideline goals for a CHPS Verified school project consistent with the District's budget.

- 1.7.3.1.1. The Architect and Consultants shall participate early on in two CHPS integrated design workshops, led by the District's CHPS Program Manager to establish the District's CHPS Guldeline goals and identify target credits. The Architect shall update the CHPS "Scorecard" with credit documentation to the extent applicable to scope, concurrent with each design phase submittal. The status of project compliance and any documentation submitted in relation to CHPS Designed credits shall be assessed with the District at the end of each phase of the work.
- 1.7.3.1.2. Whole building energy performance analysis with a goal of a minimum of thirty percent (30%) of California Title 24 minimum energy performance standard shall be performed at least once during the following phases: Schematic Design, Design Development, and Construction Documentation. Energy Conservation Measures (ECMs) shall be proposed with Schematic and Design Development energy analysis runs to Improve performance to meet or exceed goal. Daylighting analysis, as applicable to scope of work, to identify strategies to improve daylighting to maximize goals of CHPS Credit EQ 1.1 'Daylighting,' shall also be performed at Schematic, Design Development, and Construction Documentation phases.

1.8. Oversight and Inspection Requirements

The Architect acknowledges that the Division of the State Architect (DSA) Inspection, approval and certification process for projects was revised in 2012-2013 and that the Architect must comply with the requirements of the most recent versions of DSA documents PR 13-01 (Procedure: Construction Oversight Process) and IR A-6 (Interpretation of Regulations; Construction Change Document Submittal and Approval Process).

1.9. Building Information Modeling (BIM). D

The Architect shall produce a Building Information Model, If the Parties so indicate by checking the adjacent box. The Building Information Model shall be created in accordance with Autodesk® BIM 360™ Building Information Modeling software and file format. The Architect shall utilize the Building Information Model to minimize costs of Services under this Agreement.

- 1.9.1. Model Requirements. The Architect shall make the Building Information Model in accordance to the current version of the "National BIM Standard United States" ("NBIMS") of the National Institute of Building Sciences. The Architect shall develop each BIM Element to the Level of Development in accordance with generally accepted industry practice by the end of each Project phase.
- 1.9.2. Model Management and Coordination. The Architect shall manage the Model and coordinate efforts with Consultants to detect and resolve all Clashes. The Architect must require all applicable Consultants engage in Clash detection. In management of the Model, the Architect Is responsible for facilitating and establishing the following: the Model coordinate system and units; file storage locations; processes for transferring and accessing Model files; Clash detection procedures; and Model access rights. Furthermore, the Architect is responsible for the following: maintaining record copies of each file received for the Building Information Model; aggregating Building Information Model files; performing Clash detection in accordance with established procedures; maintain Building Information Model Archive and backups; manage Building Information Model access rights; and any additional responsibilities set forth in NBIMS. In the event a Clash is detected, the Architect shall timely resolve the Clash in the Building Information Model, and the Architect shall timely make corresponding corrections to any plan, specification, drawing, model, analysis, estimate, file, document, or item produced under the Services of this Agreement.
- 1.9.3. Bullding Information Model Archive. At the end of each Project phase, up to the end of the Construction Document Phase the Architect Is responsible for and shall produce a Building Information Model Archive that cannot be altered for any reason. Each Bullding Information Model Archive shall consist of two sets of files. The first set shall be a collection of all files the Architect received for the Building Information Model during that Project phase, in both the file format received and all converted file formats. The second set shall consist of the Building Information Model as developed at the end of that Project phase. In the

event this Agreement is terminated, the Architect shall create a Building Information Model Archive for the current Project phase up to the date of termination.

MASTER PLANNING SERVICES

2.1, Project Initiation

Upon final execution of the Agreement with the District, the Architect shall:

- 2.1.1. Within the first week following execution of the Agreement, review the proposed Schedule of Work set forth In Exhibit "C" to the Agreement and prepare a detailed scope of work list and work plan for documentation in a computer-generated Project schedule to the District's satisfaction. This scope of work list and work plan will identify specific tasks including, but not limited to: interviews, data collection, analysis, report preparation, planning, architectural programming, concepts and schematic design preparation and estimating that are part of the work of the Project. Architect shall also identify milestone activities or dates, specific task responsibilities, required completion times necessary for the review and approval by the District and by all regulatory agencies and additional definition of deliverables.
- 2.1.2. Review the developed work plan with the District and its representatives to familiarize them with the proposed tasks and schedule and develop necessary modifications.

2.2. Development of Architectural Program

The Architect shall prepare for the District's review an architectural program as follows:

- 2.2.1. Perform pre-design investigations to establish appropriate guidelines around which and within which the Project is to be designed. Identify design issues relating to functional needs, directives and constraints imposed by regulatory codes. Review all data pertinent to the Project including survey, site maps, geotechnical reports and recommendations, soil testing results reports, and pertinent historical data, and other relevant information provided by District.
- 2,2,2, Review DSA codes pertaining to the proposed Project design.
- 2.2.3. Identify design issues relating to functional needs, directives and constraints imposed by applicable regulatory codes,
- 2.2.4. Based on survey and topography data provided by the District, input into computer and develop existing conditions base for the Schematic Design Phase.
- 2.2.5. Administer Project as required to coordinate work with the District and between subconsultants.

2.3. Construction Cost Budget

- 2.3.1. Architect shall have responsibility to further review the Construction Cost Budget within the parameters of the Construction Budget established in the District's implementation plan. The estimates forming the basis of the Construction Cost Budget are to be prepared by the Program Manager and the Design Phase Manager and are to be prepared by the Program Manager and the Design Phase Manager and are to be based on the developed functional architectural programs as approved by the District. The Architect shall be responsible to review and advise on all elements of the Cost Estimates prepared by the District's management team. The following conditions apply to the Construction Cost Budget reviewed by the Architect:
 - 2.3.1.1. All costs are to be based on current bid prices, with escalation rate and duration clearly identified as a separate line item; rate of cost escalation and projected bid and construction dates are to be as approved by the District and its representatives.
 - 2.3.1.2. Format shall be in a building systems format (e.g., foundations, substructure, structural system, exterior wall enclosure, window systems, etc.) for new buildings, and summarized by the Construction Specification Institute (CSI) category for buildings being modernized.
 - 2.3.1.3. Contingencies for design, bidding, and construction are to be included as individual line items, with the percentage and base of calculation clearly identified.
 - 2.3.1.4. The Architect shall review all Information and estimates from the District and/or the Construction Manager that are intended to be part of the Construction Cost Budget.
 - 2.3.1.5. Prior to beginning each subsequent phase of the work the Architect shall verify in writing that they have reviewed Construction Cost Budget.
 - 2.3.1.6. Mechanical, electrical, civil and landscape consultant(s) shall participate in the progress meeting as appropriate and shall provide input and feedback into the development of the Construction Cost Budget.
- 2.3.2. The Construction Cost Budget for the Project must at no point exceed the District's Construction Budget for the Project. The accuracy of the Construction Cost Budget shall be the responsibility of the Program Manager and the Design Phase Manager. However, the Architect shall be responsible to provide review, and final acceptance of the Construction Cost Budget as the basis for continuing the proposed project design.

2.4. Presentation

**Architect along with any involved consultant(s) shall present and review with the District and, if directed, with it's the District's governing board, the summary and detail

of work involved in this Phase, including two dimensional renderings of any proposed facility suitable for public presentation.

2.5. Deliverables

Architect shall provide to the District the following items produced in this Phase, one copy of each item in electronic format:

- Architectural Program (Include comparison between developed program and "model" program, include narrative explaining any substantial deviations);
- 2,5.2. Conceptual Design/Site Plan and Phasing Plan.
- 2.5.3. Revised Construction Cost Budget,
- 2.5.4. Final Schedule of Work;, showing also Project Phasing
- 2.5.5. Meeting Reports/Minutes from Kick-off and other meetings;
- 2.5.6. Electronic copy and/or one rendering provided to District for public presentation.

2.6. Meetings

During this Phase, Architect shall attend, take part in, and, when indicated, conduct meetings, site visits, and workshops as required.

3. PRE-DESIGN AND START-UP SERVICES

3.1. Project Initiation

Upon final execution of the Agreement with the District, the Architect shall:

3.1.1. Within the first week following execution of the Agreement, review the proposed Schedule of Work set forth in Exhibit "C" to the Agreement and prepare a detailed scope of work list and work plan for documentation in a computer-generated Project schedule to the District's satisfaction. This scope of work list and work plan will identify specific tasks including, but not limited to: interviews, data collection, analysis, report preparation, planning, architectural programming, concepts, Model Management and Coordination, CHPS workshops with CHPS, and DSA/OPSC HPI, OR "Joint CHPS/HPI" (as applicable) Scorecards and credit documentation, and schematic design preparation and estimating that are part of the work of the Project. Architect shall also identify milestone activities or dates, specific task responsibilities, required completion times necessary for the review and approval by the District and by all regulatory agencies and additional definition of deliverables.

3.1.2. Review the developed work plan with the District and its representatives to familiarize them with the proposed tasks and schedule and develop necessary modifications.

3.2. Development of Architectural Program

The Architect shall prepare for the District's review an architectural program as follows:

- 3.2.1. Perform pre-design investigations to establish appropriate guidelines around which and within which the Project is to be designed. Identify design issues relating to functional needs, directives and constraints imposed by regulatory codes. Review all data pertinent to the Project including survey, site maps, geotechnical reports and recommendations, soil testing results reports, and pertinent historical data, and other relevant information provided by District.
- 3.2.2. Review DSA codes pertaining to the proposed Project design.
- 3.2.3. Identify design issues relating to functional needs, directives and constraints imposed by applicable regulatory codes.
- 3.2.4. Based on survey and topography data provided by the District, input into computer and develop existing conditions base for the Schematic Design Phase.
- 3.2.5. Administer Project as required to coordinate work with the District and between subconsultants.

3,2,6. Construction Cost Estimate

- 3.2.6.1. Architect shall have responsibility to further develop review, and reconcile the Construction Cost Estimate within the parameters of the Construction Budget established in the District's implementation plan. The estimates forming the basis of the Construction Cost Estimate are to be based on the developed functional architectural programs as approved by the District with input by the District's Lease Leaseback contractor. The following conditions apply to the Construction Cost Estimate prepared by the Architect:
 - 3.2.6.1.1. All costs are to be based on current bid prices, with escalation rate and duration clearly identified as a separate line item; rate of cost escalation and projected bid and construction dates are to be as approved by the District and its representatives.
 - 3.2.6.1.2. Format shall be in a building systems format (e.g., foundations, substructure, structural system, exterior wall enclosure, window systems, etc.) for new buildings, and summarized by the Construction Specification Institute (CSI) category for buildings being modernized.

- 3.2.6.1.3. Contingencies for design, bidding, and construction are to be included as individual line items, with the percentage and base of calculation clearly identified.
- 3.2.6.1.4. The Architect shall include all information and estimates from the District and/or the Construction Manager that are intended to be part of the Construction Cost Estimate.
- 3.2.6.1.5. One week prior to submittal of documents, the Architect shall submit its proposed Construction Cost Estimate to the District and the Construction Manager for review and approval. At that time, the Architect shall coordinate with the District and the Construction Manager to further develop, review, and reconcile the Construction Cost Estimate with the District's Construction Budget.
- 3.2.6.1.6. Mechanical, electrical, civil, landscape and estimating consultant(s) shall participate in the progress meeting as appropriate and shall provide input and feedback into the development of the Construction Cost Estimate.
- 3,2.6.2. The Construction Cost Estimate for the Project must at no point exceed the District's Construction Budget. The accuracy of the Construction Cost Estimate shall be the responsibility of the Architect.

3.3. Presentation

Architect along with any involved consultant(s) shall present and review with the District and, if directed, with it's the District's governing board, the summary and detail of work involved in this Phase, including two dimensional renderings of any proposed facility suitable for public presentation with preliminary CHPS Scorecard.

3,4. Deliverables

Architect shall provide to the District the following items produced in this Phase, with one copy of each item in electronic format;

- 3.4.1. Architectural Program (Include comparison between developed program and "model" program, include narrative explaining any substantial deviations);
- 3,4.2. Site Plan;
- 3.4.3. Revised Construction Cost Estimate;
- 3.4.4. Final Schedule of Work;

- 3.4.5. Meeting Reports/Minutes from Kick-off and other meetings;
- 3.4.6. Renderings provided to District for public presentation.
- 3.4.7. Preliminary CHPS/HPI scorecard(s).
- 3.4.8. The Building Information Model Archive for this Project phase.

3.5. Meetings

During this Phase, Architect shall attend, take part in, and, when indicated, conduct meetings, site visits, and workshops as indicated below.

4. SCHEMATIC DESIGN PHASE

Upon District's acceptance of Architect's work in the previous Phase and assuming District has not delayed or terminated the Agreement, the Architect shall prepare, with input from the District's Lease Leaseback contractor, for the District's review a Schematic Design Study, containing the following items as applicable to the Project scope, as follows:

- 4.1. Prepare and review with District staff a scope of work list and work plan identifying specific tasks including, but not limited to: interviews, data collection, analysis, report preparation, planning, programming, concepts, Model Management and Coordination CHPS/HPI scorecard with design credit documentation updates and schematic design preparation and estimating that are part of the work of the Project. Also identified will be milestone activities or dates, specific task responsibilities of the Architect, required completion times necessary for the review and approval by the District and by pertinent regulatory agencies and additional definition of deliverables.
- 4.2. Review the developed work plan with the District and its representatives to familiarize them with the proposed tasks and schedule and develop necessary modifications.

4.3. Architectural

- 4.3.1. Develop Owner's Project Requirements ("OPR") Documents to establish and document the Project goals, measurable performance criteria, and requirements for system function, performance, and maintainability. The OPR can be used as the basis of commissioning work should that be requested by the District. The OPR will serve as the Basis of Design for the Project as it moves forward and will address the 38 categories set forth on Page 6 of Exhibit AA.
- 4,3.2. Scaled floor plans showing overall dimensions, identifying the various major areas and their relationship. Include circulation and room-by-room tabulation of all net usable floor areas and a summary of gross floor area. Also, provide typical layouts of major equipment or operational layout.

- 4.3.3. Preliminary building exterior elevations and sections in sufficient detail to demonstrate design concept indicating location and size of fenestration.
- 4.3.4. As applicable, identify proposed roof system, deck, insulation system and drainage technique.
- 4.3.5. Identify minimum finish requirements, including ceiling, floors, walls, doors, windows, and types of hardware.
- 4.3.6. Identify code requirements, include occupancy classification(s) and type of construction. This information shall be incorporated into the program document.
- 4.3.7. Update CHPS/HPI scorecard and credit documentation to reflect Schematic Design. This information shall be incorporated into the program document.

4.4. Structural

- 4.4.1. Layout structural systems with dimensions and floor elevations. Identify structural systems (including e.g., pre-cast, structural steel with composite deck, structural steel bar joists); with preliminary sizing identified.
- 4.4.2. Identify foundation systems (including e.g., fill requirements, piles, caissons, spread footings); with preliminary sizing identified.

4.5. Mechanical

- 4.5.1. Calculate block heating, ventilation, and cooling loads including skin versus internal loading.
- 4.5.2. Select a minimum of two (2) HVAC systems that appear compatible with loading conditions for subsequent life cycle costing.
- 4.5.3. Show selected system on drawings as follows:
 - 4,5.3,1. Single line drawing(s) of all mechanical equipment spaces, ductwork and pipe chases.
 - 4.5.3.2. Location and preliminary sizing of all major equipment and duct work in allocated spaces.
 - 4.5,3.3. Schematic piping.
 - 4.5.3.4. Temperature control zoning.
- 4.5.4. Provide design criteria to include the intent base of design for the projects. This information shall be incorporated into the program document.

4.5.5. Evaluate and confirm the load requirements of all equipment and systems, the impact of those on existing facilities, and the requirements to increase these loads to accommodate the Increase.

4,6. Electrical

- 4.6.1. Calculate overall approximate electrical loads,
- 4.6.2. Identify proposed electrical system for service, power, lighting, low voltage and communication loads, including proposed or planned additional buildings or other facilities on the Project site.
- 4.6.3. Show system(s) selected on drawings as follows:
 - 4.6.3.1. Single line drawing(s) showing major distribution system.
 - 4.6.3.2. Location and preliminary sizing of all major electrical systems and components including:

4.6.3.2.1. Load centers. 4.6.3.2.2. Main panels. 4.6.3.2.3. Switch gear.

- 4.6.4. Provide design criteria to include the intent base of design for the projects. This information shall be incorporated into the program document.
- 4.6.5. Evaluate and confirm the load requirements of all equipment and systems, the impact of those on existing facilities, and the requirements to increase these loads to accommodate the increase.

4.7. CIVII

- 4.7.1. Develop on and off site utility systems such as sewer, water, storm drain, firewater lines and fire hydrants.
- 4.7.2. Identify surface improvements including roadways, walkways, parking (with assumed wheel weights), preliminary finish grades and drainage.
- 4,7,3. Coordinate finish floor elevations with architectural site plan.

4.8. Landscape

Develop and coordinate landscape design concepts entailing analysis of existing conditions, proposed components and how the occupants will use the facility. Include location and description of planting, ground improvements and visual barriers.

4.9. Specifications

Prepare outline specifications of proposed architectural, structural, mechanical and electrical materials, systems and equipment and their criteria and quality standards. Architect is to use District's standardized equipment/ material hist, updated to latest District CHPS Guidelines for new construction and modernization in development of

the Project design and specifications. Architect shall review and comment on District's construction bid contracts and contract documents ("Division 0" documents) and Division 1 documents as part of its work under the Agreement.

4.10. Construction Cost Estimate

Revise the Construction Cost Estimate for the Project with input from the District's Lease Leaseback contractor. Along with the conditions identified in the preceding Phase, the following conditions apply to the revised Construction Cost Estimate:

- 4.10.1. Schematic Estimates: This estimate consists of unit cost applied to the major items and quantities of work. The unit cost shall reflect the complete direct current cost of work. Complete cost includes labor, material, waste allowance, sales tax and subcontractor's mark-up.
 - 4.10.1.1. General conditions shall be applied separately. This estimate shall be prepared by specification section and summarized by the CSI categories.
- 4.10.2. The estimate shall separate the Project's building cost from site and utilities cost. Architect shall submit to the District detailed cost estimating format for prior review and approval.
- 4.10.3. Escalation: all estimates shall be priced out at current market conditions. The estimates shall incorporate all adjustments as appropriate, relating to mid-point construction, contingency, and cost index (i.e. Lee Saylor Index).
- 4.10.4. The Construction Cost Estimate for the Project must at no point exceed the District's Construction Budget. The accuracy of the Construction Cost Estiamte shall be the responsibility of the Architect.
- 4.10.5. The Architect shall submit its proposed Construction Cost Estimate to the District and the Construction Manager for review and approval. At that time, the Architect shall coordinate with the District and the Construction Manager to further develop, review, and reconcile the Construction Cost Estimate, including review of District-provided cost estimate.
- 4.10.6. At the end of this Phase, the Construction Cost Estimate may include design contingencies of no more than ten percent (10%) in the cost estimates.

4.11. Meetings

During this Phase, Architect shall attend, take part in, and, when indicated, conduct meetings, site visits, and workshops as indicated below.

4.12. Deliverables

Architect shall provide to the District the following items produced in this phase, with one copy of each item in electronic format:

- 4.12.1. OPR Document
- 4.12.2. Breakdown of Construction Cost Estimate as prepared for this Phase;
- 4.12.3, Meeting Reports/Minutes;

- 4.12.4. Schematic Design Package with alternatives;
- 4.12.5. Statement indicating changes made to the Architectural Program and Schedule;
- 4.12.6. CHPS/HPI scorecard with documentation for Design Credits, including preliminary Daylighting analysis documentation for CHPS credit EQ 1.1 updated to reflect Schematic Design.
- 4.12.7. Preliminary T24 whole building energy analysis reflecting Schematic Design plus list of Energy Conservation Measures (ECMs) with initial cost and projected cost savings and payback period.
- 4,12.8. Two copies, only in electronic format, of the Building Information Model Archive for this Project phase.

DSA file, including all correspondence and meeting notes to date, or notification in writing that Architect has not met or corresponded with DSA.

4.13. Presentation

- 4.13.1. Architect shall present and review with the District the detailed Schematic Design and CHPS documentation.
- 4.13.2. The Schematic Design shall be revised within the accepted program parameters until a final concept within the accepted Construction Cost Budget has been accepted and approved by the District at no additional cost to the District.
- 4.13.3. Prior to approval of the project Schematic Design, the Architect shall meet with the District and make presentations to the District's Superintendent and Board of Education of the project schematic design with intended CHPS targets.
- 4.13.4, Where the Superintendent or the Board request reasonable changes to the project the Architect shall incorporate such changes as a part of Basic Services and prior to advancing to the next phase of work.

5. DESIGN DEVELOPMENT PHASE

Upon District's acceptance of Architect's work in the previous Phase and assuming District has not terminated the Agreement, the Architect shall prepare from the accepted deliverables from the Schematic Design Phase and with input from the District's Lease Leaseback contractor, the Design Development Phase documents consisting of the following for each proposed system within Architect's scope of work:

5.1. Architectural

5.1.1. Scaled, dimensioned floor plans with final room locations including all openings, and preliminary fixtures, furnishings and fixed equipment

Page A - 19

- ("FF&E") plans and assist District with selection of furniture and coordination with vendors for FF&E,
- 5.1.2. 1/8" scale building sections showing dimensional relationships, materials and component relationships.
- 5.1.3. Identification of all fixed equipment to be installed in contract.
- 5.1.4. Site plan completely drawn with beginning notes and dimensions including grading and paving.
- 5.1.5. Preliminary development of details and large scale blow-ups.
- 5.1.6. Legend showing all symbols used on drawings.
- 5.1.7. Floor plans identifying all fixed and major movable equipment and furniture.
- 5.1.8. Further refinement of Outline Specification for architectural, structural, mechanical, electrical, civil and landscape manuals, systems and equipment.
- 5.1.9. Typical reflected ceiling development including ceiling grid and heights for each ceiling to be used, showing:
 - 5.1,9.1. Light fixtures.
 - 5.1,9.2. Ceiling registers or diffusers.
 - 5.1.9.3. Access Panels.
- 5.1.10. Update CHPS/HPI scorecard and credit documentation to reflect Design Development. This information shall be incorporated into the program document.
- 5.1.11. Update and refinement of OPR Document for architectural, structural, mechanical, electrical, civil, and landscape manuals, systems and equipment.

5.2. Structural:

- 5.2.1. Structural drawing with all major members located and sized.
- 5,2.2. Establish final building and floor elevations.
- 5.2.3. Preliminary specifications.
- 5.2.4. Identify foundation requirement (including fill requirement, piles) with associated soil pressure, water table and seismic center. This information shall be incorporated into the program document.

5.3. Mechanical

1

1.

- 5.3.1. Heating and cooling load calculations as required and major duct or pipe runs sized to interface with structural.
- 5.3.2. Major mechanical equipment should be scheduled indicating size and capacity.
- 5.3.3. Ductwork and piping should be substantially located and sized.
- 5.3.4. Devices in ceiling should be located.
- 5.3.5. Legend showing all symbols used on drawings.
- 5,3.6. More developed Outline Specifications indicating quality level and manufacture.
- 5.3.7. Control Systems to be identified. This information shall be incorporated into the program document.
- 5.3.8. Further evaluation and confirmation of the load requirements of all equipment and systems, the impact of those on existing facilities, and the requirements to increase these loads to accommodate the increase. This information shall be incorporated into the program document.

5.4. Electrical

- 5.4.1. All lighting fixtures should be located and scheduled showing all types and quantities of fixtures to be used, including proposed lighting levels for each usable space, with photometrics, and clear lighting controls for CHPS/HPS credit EQ 1.3 Electric Lighting documentation meeting CHPS Guidelines.
- 5.4.2. All major electrical equipment should be scheduled indicating size and capacity.
- 5.4.3. Complete electrical distribution including a one line diagram indicating final location of switchboards, communications, controls (high and low voltage), motor control centers, panels, transformers and emergency generators, if required. Low voltage system includes fire alarm system, security system, clock and public address system, voice data system, and telecom/technology system.
- 5.4.4. Legend showing all symbols used on drawings
- 5.4.5. More developed and detailed Outline Specifications indicating quality level and manufacture.
- 5.4.6. Further evaluation and confirmation of the load requirements of all equipment and systems, the impact of those on existing facilities, and the requirements to increase these loads to accommodate the increase.

5.5. CIVII

1

- 5.5.1. Further refinement of Schematic Design Phase development of on and off site utility systems for sewer, electrical, water, storm drain and fire water. Includes, without limitation, pipe sizes, materials, invert elevation location and installation details.
- 5.5.2. Further refinement of Schematic Design Phase roadways, walkways, parking and storm drainage improvements. Includes details and large scale drawings of curb and gutter, manhole, thrust blocks, paved parking and roadway sections.

5.6. Landscape

Further refinement of Schematic Design concepts. Includes coordination of hardscape, landscape planting, ground cover and irrigation main distribution lines.

5.7. Bid Documents

Architect shall review and comment on District's construction bid contracts and contract documents ("Division 0" documents and "Division 1" documents) as part of its work under the Agreement.

5.8. Construction Cost Estimate

- 5.8.1. Revise with Input from the District's Lease Leaseback contractor, the Construction Cost Estimate for the Project. Along with the conditions identified in the Agreement and the preceding Phases, the following conditions apply to the revised Construction Cost Estimate.
- 5.8.2. Design Development Estimate: This further revised estimate shall be prepared by specification section, summarized by CSI category and divided by trade and work item. The estimate shall include individual item unit costs of materials, labor and equipment. Sales tax, contractor's mark-ups, and general conditions shall be listed separately.
- 5.8.3. The Construction Cost Estimate for the Project must at no point exceed the District's Construction Budget. The accuracy of the Construction Cost Budget shall be the responsibility of the Architect.
- 5.8.4. The Architect shall submit its proposed Construction Cost Estimate and FF&E Cost Estimate to the District and the Construction Manager for review and approval. At that time, the Architect shall coordinate with the District and the Construction Manager to further develop, review, and reconcile the Construction Cost Budget.
- 5.8.5. At this stage of the design, the Construction Cost Budget may include design contingencies of no more than ten percent (10%) in the cost estimates.

5.9. Deliverables

5.9.1. Updated Owner's Project Requirements (OPR) Documents;

1

- 5.9.2. Design Development drawing set from all professional disciplines necessary to deliver the Project;
- 5.9.3. Specifications;
- 5.9.4. Revised Construction Cost Estimate and FF&E Cost Estimate;
- 5.9.5. DSA file, including all correspondence and meeting notes to date, or notification in writing that Architect has not met or corresponded with DSA.
- 5.9.6. Updated CHPS/HPI scorecard with documentation for Design Credits, including prellminary Daylighting analysis documentation for CHPS credit EQ 1.1 updated to reflect Design Development.
- 5.9.7. Updated T24 whole building energy analysis reflecting Design Development plus list of Energy Conservation Measures (ECMs) Incorporated.
- 5.9.8. Two copies, only in electronic format, of the Bullding Information Model Archive for this Project phase.

The Design Development deliverables shall be revised within the accepted program parameters until a final concept within the accepted Construction Cost Budget has been accepted and approved by the District at no additional cost to the District.

5.10. Meetings

During this Phase, Architect shall attend, take part in, and, when indicated, conduct meetings, site visits, and workshops as indicated below.

6. CONSTRUCTION DOCUMENTS PHASE

Upon District's acceptance of Architect's work in the previous Phase and assuming District has not delayed or terminated the Agreement, the Architect shall prepare from the accepted deliverables from the Design Development Phase and with input from the District's Lease Leaseback Contractor, the Construction Documents consisting of the following for each proposed system within Architect's scope of work:

6.1. Construction Documents ("CD") 50% Stage:

6.1.1. General

Prior to listing any specific equipment, material, supply, or furnishing, Architect shall reasonably verify the availability of all Project equipment, materials, supplies, and furnishings to ensure that all of these will be available to the contractor(s) in a timely fashion so as to not delay the Project and/or delay the District's beneficial occupancy of the Project. The Architect shall also provide other options to the District regarding other possible and more available equipment, materials, supplies, or furnishings. BIM Modeling by the Architect and its consultants is concluded at the End of the Construction Documents Phase.

6.1.2. Architectural

- 6.1.2.1. Site plan developed to show building location, and major site elements.
- 6.1.2.2. Elevations (exterior and interior), sections and floor plans corrected to reflect design development review comments.
- 6.1.2.3. Architectural details and large blow-ups started.
- 6.1.2.4. Well developed finish, door, and hardware schedules.
- 6,1.2,5. Fixed equipment details and identification started.
- 6.1.2.6. Reflected ceiling plans coordinated with floor plans and mechanical and electrical, fire protection, systems.

6.1.3. Structural

- 6.1.3.1. Structural floor plans, elevations, and sections with detailing well advanced.
- 6.1.3.2. Structural footing and foundation plans, floor and roof framing plans with detailing well advanced.
- **6.1,3.3.** Completed cover sheet with general notes, symbols and legends.

6.1.4. Mechanical

- 6.1.4.1. Mechanical calculations virtually completed with all piping and ductwork sized.
- 6.1.4.2. Large scale mechanical details started.
- **6.1.4.3. Mechanical schedule** for equipment substantially developed.
- 6.1.4.4. Complete design of Emergency Management System ("EMS")."

6,1.5. Electrical

- 6.1.5.1. Lighting, power, signal and communication plans showing all switching and controls. Fixture schedule and lighting details development started.
- 6.1.5.2, Distribution Information on all power consuming equipment; lighting and device branch wiring development well started.

- 6.1.5.3. All electrical equipment schedules started.
- 6.1.5.4. Special system components approximately located on plans.
- 6.1.5.5. Complete design of low voltage system. Low voltage system includes fire alarm system, security system, clock and public address system, volce data system, and telecom/technology system.

5,1.6, Civil

- 6.1.6.1. All site plans, site utilities, parking, walkway, and roadway systems updated to reflect update revisions from Design Development Phase Documents, including all topographical and major site elements and existing/proposed contour lines.
- 6.1.6.2. Site utility plans started.

6.1.7. Landscape

All landscape, hardscape, and irrigation plans updated to reflect update revisions from Design Development Phase Documents.

6.1.8. Construction Cost Budget

- 6.1.8.1. Revise the Construction Cost Budget for the Project, Along with the conditions identified in the preceding phases, Architect shall update and refine the Design Development Phase revisions to the Construction Cost Budget. Architect shall provide a Construction Cost Budget sorted by the Project Bid Packages.
- 6.1,8.2. The Construction Cost Budget for the Project must at no point exceed the District's Construction Budget. The accuracy of the Construction Cost Budget shall be the responsibility of the Architect.
- 6.1.8.3. The Architect shall submit its proposed Construction Cost Budget to the District and the Construction Manager for review and approval. At that time, the Architect shall coordinate with the District and the Construction Manager to further develop, review, and reconcile the Construction Cost Budget.
- 6.1.8.4. At this stage of the design, the Construction Cost Budget may include design contingencies of no more than 5% in the cost estimates.

6.1.9. Specifications

EXHIBITS
AGREEMENT FOR ARCHITECTURAL SERVICES
CONSTRUCTION DOCUMENTS PHASE

More than fifty percent (50%) complete development and preparation of technical specifications describing materials, systems and equipment, workmanship, quality and performance criteria required for the construction of the Project.

- 6.1.9.1. No part of the specifications shall call for a designated material, product, thing, or service by specific brand or trade name unless;
 - 6.1.9.1.1. The specification is followed by the words "or equal" so that bidders may fumlsh any equal material, product, thing, or service, as required by Public Contract Code, section 3400, or
 - 6.1.9.1.2. The designation is allowable by a specific allowable exemption or exception pursuant to Public Contract Code, section 3400
- 6.1.9.2. Specifications shall not contain restrictions that will limit competitive bids other than those required for maintenance convenience by the District and only with District's prior approval.
- 6.1.9.3. Specifications shall be in CSI format.
- 6.1.10. Deliverables and Numbers of Copies

Architect shall provide to the District a hard copy of the following items produced in this phase, together with one copy of each item in electronic format:

- 6.1,11. Updated program document
- 6.1.12. Two copies of reproducible copies of working drawings;
- 6.1.13. Two coples of specifications;
- Two copies of statement of requirements for testing and Inspection of service for compliance with Construction Documents and applicable codes;
- 6,1.15. Two copies of a statement indicating any authorized changes made to the design from the last Phase and the cost impact of each change on the previously approved Construction Cost Budget. If no design changes occur but shifts of costs occur between disciplines, identify for District review.
- 6.1.16. Two copies, only in electronic format, of the Building Information Model Archive for this Project phase.
- 6.2. Construction Documents 100% / Completion Stage:
 - 5,2,1. Architectural
 - **6.2.1.1.** Completed site plan.

- 6.2.1.2. Completed floor plans, elevations, and sections.
- 6.2.1.3. Architectural details and large blow-ups completed.
- 6.2.1.4. Finish, door, and hardware schedules completed, including all details.
- 6.2.1.5. Fixed equipment details and identification completed.
- **6.2.1.6.** Reflected ceiling plans completed.
- 6.2.1.7. Finalize FF&E plans and specifications.

6.2.2. Structural

- **6.2.2.1.** Structural floor plans and sections with detailing completed.
- 6.2.2.2. Structural calculations completed.

6.2,3. Mechanical

- 6.2,3.1, Large scale mechanical details complete.
- 6.2.3.2. Mechanical schedules for equipment completed.
- 6.2.3.3. Completed electrical schematic for environmental cooling and exhaust equipment.
- 6.2,3.4. Complete energy conservation calculations and report.

6.2.4. Electrical

- 6.2.4.1. Lighting and power plan showing all switching and controls. Fixture schedule and lighting details completed. Include any updated photometrics to demonstrate meeting of EQ 1.1 Daylighting.
- 6.2.4.2. Distribution information on all power consuming equipment, including lighting, power, signal and communication device(s) branch wiring completed.
- **6.2.4.3.** All electrical equipment schedules completed.
- **6.2.4.4.** Special system components plans completed.
- **6.2.4.5.** Electrical load calculations completed.

6.2.5. Civil

All site plans, site utilities, parking and roadway systems completed.

6.2.6. Construction Cost Estimate

- 6.2,6.1. Revise the Construction Cost Estimate with input from the District's Lease Leaseback Contractor for the Project. Along with the conditions Identified in the preceding phases, Architect shall update and refine the 50% Construction Documents Phase revisions to the Construction Cost Estimate.
- 6.2.6.2, The Construction Cost Estimate for the Project must at no point exceed the District's Construction Budget. The accuracy of the Construction Cost Estimate shall be the responsibility of the Architect.
- 6.2.6.3. The Architect shall submit its proposed Construction Cost Estimate and FF&E Cost Estimate to the District and the Construction Manager for review and approval. At that time, the Architect shall coordinate with the District and the Construction Manager to further develop, review, and reconcile the Construction Cost Estimate.
- 6.2.6.4. At this stage of the design, the Construction Cost Estimate shall not include any design contingencies in excess of the cost estimates.

6.2.7. Specifications

- 6.2.7.1. Complete development and preparation of technical specifications describing materials, systems and equipment, workmanship, quality and performance criteria required for the construction of the Project.
- 6.2.7.2. No part of the specifications shall call for a designated material, product, thing, or service by specific brand or trade name unless:
 - 6.2.7.2.1. The specification is followed by the words "or equal" so that bidders may furnish any equal material, product, thing, or service, as required by Public Contract Code, section 3400; or
 - 6.2.7.2.2. The designation is allowable by specific allowable exemptions or exceptions pursuant to Public Contract Code, section 3400.
- 6.2.7.3. Specifications shall not contain restrictions that will limit competitive bids other those required for maintenance convenience by the District and only with District's prior approval.
- 6.2.7.4. At one hundred percent (100%) review, District shall review the specifications and shall direct Architect to make corrections at no cost to the District.

1

- 6.2.7.5. Coordination of the Specifications with specifications developed by other disciplines.
- 6.2,7.6. Specifications shall be in CSI format.

6.2.8. Constructability Review

The District and/or its designee shall conduct a construction review of the Construction Documents. A report shall be given to the Architect who shall make necessary changes along with providing written comments for each item listed in the report.

6.2.9. Deliverables

Architect shall provide to the District the following Items produced in this phase, with one copy of each Item in electronic format:

- 5.2.9.1. Updated OPR Document
- 6.2.9.2. Reproducible copies of working drawings;
- 6.2.9.3. Specifications;
- 6.2.9.4. Prerequisites and Credits targeted, including final Acoustics Performance and Daylighting analysis documentation for CHPS credits EQ 3.1, and EQ 1.1 updated to reflect final Design.
- 6.2.9.5. Updated T24 whole building energy analysis plus for submittal for PG&E's Savings By Design rebate program, reflecting final Design plus list of Energy Conservation Measures (ECMs) incorporated.
- 6.2,9.6. Engineering calculations;
- 6.2.9.7. Revised Construction Cost Estimate and Revised FF&E Cost Estimate;
- 6.2.9.8. Statement of requirements for testing and inspection of service for compliance with Construction Documents and applicable codes;
- 6.2.9.9. DSA file including all correspondence, meeting, back check comments, checklists to date;
- 6.2.9.10. Statement indicating any authorized changes made to the design from the last Phase and the cost impact of each change on the previously approved Construction Cost Budget. If no design changes occur but shifts of costs occur between disciplines, identify for District review.
- 6.2.9.1亿 Two copies, only in electronic format, of the Building Information Model Archive for this Project phase.

6.3. Construction Documents (CD) Final Back-Check Stage

- 6.3.1. The Construction Documents final back-check stage shall be for the purpose of the Architect incorporating all regulatory agencies' comments into the drawings, specifications, and estimate. All changes made by the Architect during this stage shall be at no additional cost to the District.
 - 6,3.1.1. Approval of Construction Documents. Architect shall obtain all necessary approvals for the Construction Documents for the Project from governmental agencies with jurisdiction therefor as necessary for the bidding and construction of the Work depicted in the Construction Documents, including without limitation, approvals by DSA. Architect shall revise the Construction Documents as required by DSA or other governmental agencies to obtain their respective approvals of the Construction Documents. Except for the Architect's fees (which are included in the Contract Price for Basic Services) incurred in obtaining the approvals or preparing revisions pursuant to the foregoing, the District shall pay all other costs or fees necessary for obtaining the approvals.
- 6.3.2. The final contract documents delivered to the District upon completion of the Architect's work shall be the Bid Set and shall consist of the following:
 - 6.3.2.1. Drawings: Original tracings of all drawings on Architect's tracing paper with each Architect/consultant's State license stamp.
 - 6.3.2.2. Specifications: Original word-processed technical specifications on reproducible masters in CSI format.
- 6,3.3. Architect shall update and refine the consultants' completed Construction Documents,
- 6,3.4. Architect shall submit final CHPS/HPI scorecard(s) as approved by DSA/HPI with any DSA/HPI correspondence and final HPI-1 form, as well as approved CHPS Verified Design credits, if applicable, with any additional documentation submitted for all Prerequisites and Credits targeted.

6.4. Meetings

During this Phase, Architect shall attend, take part in, and, when indicated, conduct meetings, site visits, and workshops as indicated below.

7. BIDDING PHASE

Upon District's acceptance of Architect's work in the previous Phase and assuming District has not delayed or terminated the Agreement, the Architect shall perform Bidding Phase services for the Lease Leaseback construction project delivery method

for District for both the Project Building and Site Contract and for the FF&E Contract as follows:

- 7.1. Coordinate the development of the bidding procedures and the construction contract documents with the District,
- 7.2. The development of the bidding procedures and the construction contract documents shall be the joint responsibility of the District and the Architect.
- 7.3. Attend bid walk(s) as scheduled.
- 7.4. While the Project is being advertised for bids, all questions concerning intent shall be referred to the District for screening and subsequent processing through Architect.
- 7.5. In the event that items requiring interpretation of the drawings or specifications are discovered during the bidding period, those items shall be analyzed by the Architect for decision by the District as to the proper procedure required. Corrective action will be in the form of an addendum prepared by the Architect and issued by the District.
- 7,6. Attend bld opening.
- 7.7. Coordinate with subconsultants.
- 7.8. Respond to District questions and clarifications.
- 7.9. Deliverables

Architect shall provide to the District the following items produced in this phase, with one copy of each Item in electronic format;

- 7.9.1. Meeting report/minutes from kick-off meeting;
- 7.9.2. Meeting report/minutes from pre-bld site walk;
- 7.9.3. Upon completion of the Bidding Phase, Architect shall produce a Conforming Set of plans and specifications incorporating all addenda issued thus far. Architect shall supply District with two (2) complete, reproducible sets of plans and specifications marked as a Conforming Set, and one (1) electronic set of plans in AutoCAD 2006 or compatible set and one (1) electronic copy of the conforming specifications in Microsoft Word.
- 7.9.4. Two copies, only in electronic format, of the Building Information Model Archive for this Project phase.

8. CONSTRUCTION ADMINISTRATION PHASE

Upon District's acceptance of Architect's work in the previous Phase and assuming District has not delayed or terminated the Agreement, the Architect shall perform Construction Administration Phase services for the District up to a period of 30 months, as follows:

8.1. The Architect's responsibility to provide basic services for the Construction Phase under the Agreement commences with the award of the contract for construction and terminates upon satisfactory performance and completion of all tasks in this phase and commencement of the Closeout Phase or upon the District's terminating the Agreement, whichever is earlier.

8.2. Change Orders

- 8.2.1. Architect shall review all of contractor's change order requests to determine if those requests are valid and appropriate. Architect shall provide a recommendation to District as to whether the change should be approved, partially approved, returned to the contractor for clarification, or rejected.
- 8.2.2. The Architect shall furnish all necessary additional drawings for supplementing, clarifying, and/or correcting purposes and for change orders. The District shall request these drawings from the Architect and shall be at no additional cost unless designated as Extra Services by the District. The original tracing(s) and/or drawings and contract wording for change orders shall be submitted to the District for duplication and distribution.

8.3. Submittals

- 8,3.1. Architect shall review and approve or take other appropriate action upon contractor's submittals such as: shop drawings, project data, samples and change orders, but only for the limited purpose of checking for conformance with information given and the design concept expressed in the contract documents, including documented CHPS/HPI credits.
- 8.3.2. Architect shall review contractor's schedule of submittals and advise the District on whether that schedule is complete. The Architect shall provide the District with proposed revisions to this schedule and advise the District on whether the District should approve this schedule.
- 8.3.3. The Architect's action upon contractor's submittals shall be taken as expeditiously as possible so as to cause no unreasonable delay in the construction of the Project or in the work of separate contractors, while allowing sufficient time in the Architect's professional judgment to permit adequate review. In no case shall the review period associated with a single, particular submittal exceed ten (10) business days from its receipt by the Architect, unless the complexity of the submittal warrants a longer time period for the review to be mutually agreed upon by both parties. Architect's response to each submittal shall be a substantive and acceptable response. This 10-day time period shall not include time when a submittal is within the District's control or if the submittal is being reviewed by DSA.

8.4. RFIs

During the course of construction, all Requests for Information ("RFI") must be responded to as expeditiously as possible so as not to impact and delay the

construction progress. In no case shall the review period associated with an RFI exceed seven (7) business days from the receipt by the Architect, unless the complexity of the RFI or information sought in the RFI warrants a longer time period for the review to be mutually agreed upon by both parties. Architect's response to each RFI shall be a substantive and acceptable response. This 7-day time period shall not include time when a submittal is within the District's control or if the submittal is being reviewed by DSA. In no way does this provision reduce the Architect's liability if it falls to prepare acceptable documents.

- 8.5. On the basis of on-site observations, the Architect shall keep the District informed of the progress and the quality of the work, and shall endeavor to guard the District against defects and deficiencies in the work. Architect shall notify the District in writing of any defects or deficiencies in the work by any of the District's contractors that the Architect may observe. However, the Architect shall not be a guarantor of the contractor's performance. Further, The Architect shall not have control over, charge of, or responsibility for the construction means, methods, techniques, sequences or procedures, or for safety precautions and programs in connection with the Work.
- 8.6. As-Built Drawings. Architect shall review and evaluate for District the contractor(s)' documentation of the actual construction performed during the Project that the contractor(s) should prepare and submit as As-Builts. As-Builts are documents that show the actual construction performed during the Project, including changes necessitated by change orders, and detailed by the District's construction contractor(s) on a Conforming Set.
 - 8.6.1. Architect shall provide to contractor(s), electronic "background" copies of all plans on which the contractor(s) shall indicate its "As-Builts" in electronic format back to the District.
- 8.7. Record Drawings. Only If requested specifically by the District, Architect shall review the final Record Drawings prepared by the Contractor for the District for general completeness and compllance with the District's and Architect's requirements. The Record Drawings prepared by Contractor shall incorporate onto one set of electronic drawings, all changes from all As-Builts, sketches, details, and clarifications. The Architect may insert the following notice on the Record Drawings:

These drawings [or corrected specifications] have been prepared based on information submitted, in part, by others. The Architect has provided a review consistent with its legal standard of care.

- 8.8. **O&M Manuals / Warrantles.** Architect shall review the equipment, operation and maintenance manuals, and a complete set of warranty documents for all equipment and installed systems prepared and/or assembled by the Contractor, for general conformance with the requirements of the plans and specifications.
- 8.9. Architect will provide, at the District's request, architectural/engineering advice to the District on start-up, break-in, and debugging of facility systems and equipment, and apparent deficiencies in construction following the acceptance of the contractor's work.

8.10. Recommendations of Payment by Architect constitute Architect's representation to the District that work has progressed to the point indicated to the best of Architect's knowledge, information, and belief, and that the quality of the work is in general conformance with the contract documents.

8.11. Deliverables

Architect shall provide to the District the following items produced in this phase, with one copy of each Item in electronic format:

- 8.11.1. Meeting report/minutes from kick-off meeting;
- 8.11.2. Observation reports;
- 8.11.3. Weekly meeting reports that reflect substantive Architectural, Commissioning or CHPS/HPI issues discussed.
- 8.11.4, Final acoustics performance testing report and CHPS/HPS documentation to verify CHPS EQ 3.1 is met.
- 8.11.5. Two copies, only in electronic format, of the Building Information Model Archive for this Project phase.

8.12. Meetings

During this phase, Architect shall attend, take part in, and, when indicated, conduct meetings, site visits, and workshops as indicated below.

9. CLOSEOUT PHASE

- 9.1. As the Construction Administration Phase progresses, the Architect shall perform the following Close Out Phase services for the District as required:
 - 9.1.1. Architect shall review the Project and observe the construction as required to determine when the contractor has completed the construction of the Project and shall prepare punch lists of items that remain in need of correction or completion.
 - 9.1.2. Architect shall review, and forward to the District all written warranties, operation manuals, lien waivers, and Certificates of Inspection and Occupancy prepared and/or assembled by the Contractor for general conformance with the Architect's and District's requirements.
 - 9.1.3. Architect shall use its diligent efforts to prepare or collect, as applicable, and provide to DSA, all reports required by DSA related to the design and construction of the Project.
 - 9.1.4. Architect shall obtain all required DSA approval on construction change directives and addenda to the contractor's contract that have not already received DSA approval.
 - 9.1.5. Architect shall prepare verified report(s) for the Project (DSA-6A/E Verified Report, Rev 04/08, or more recent revision if available).

- 9.1.6. Architect shall review the Record Drawings prepared by the Contractor for the Project, as requested by the District.
- 9.1.7. Architect shall review the package of all warranty and M&O documentation prepared by the Contractor.
- 9.1.8. Architect shall review the electronic files, plans and Project binder prepared by the Contractor.
- 9.1.9. Architect shall coordinate all Services required to close-out the design and construction of the Project with the District and between consultants.
- 9.2. When the design and construction of the Project is complete, the District shall prepare and record with the County Recorder a Notice of Completion for the Project.

9.3. Deliverables

- 9.3.1. Punch lists for each building;
- 9.3.2. Upon completion of the Project, Architect to review all related project documents, including As-Builts, Record Drawings. These are the sole property of the District.
- 9.3,3, DSA Project Certification

9.4. Meetings

During this phase, Architect shall attend, take part in, and, when indicated, conduct meetings, site visits, and workshops as indicated below.

10. MEETINGS / SITE VISITS / WORKSHOPS — Architect Participation Requirements

10.1. Architect shall attend, take part in, and, when indicated, conduct meetings, site visits and workshops, as indicated below. Architect shall chair, conduct, take, and distribute minutes of all meetings Architect attends (excluding Governing Board meetings and Citizens' Bond Oversight Committee meetings). Architect shall invite the District and/or its representative to participate in these meetings. Architect shall keep a separate log to document design/coordination comments generated in these meetings.

10.2. General Meeting, Site Visit and Workshop Requirements

- 10.2.1. Architect shall always be prepared to answer questions and issues from District staff, site staff, potential bidders, and/or contractors, as applicable.
- 10.2.2. Architect shall maintain a log of all meetings, site visits or site observations held in conjunction with the design and construction of the

Project, with documentation of major discussion points, observations, decisions, questions or comments. These shall be furnished to the District and/or its representative for inclusion in the overall Project documentation.

- 10.2.3. As required, Architect shall provide at no additional cost to the District copies of all documents or other information needed for each meeting, site visit, and workshop.
- 10.2.4. Each meeting may last up to one full day (eight (8) hours) and shall be held at the District office or at one of the Project sites, unless otherwise indicated.

10,3. Meetings During Project Initiation Phase (One (1) meeting(s))

- 10.3.1. Within the first week following execution of the Agreement, the Architect shall participate in one Project kick-off meeting for all sites to determine the Project intent, scope, budget and timetable, which shall encompass the following:
 - 10.3.1.1. The Architect, its appropriate consultant(s), and District staff, shall attend the meeting.
 - 10.3.1.2. The Project kick-off meeting will introduce key team members from the District and the Architect to each other, defining roles and responsibilities relative to the Project.
 - 10.3.1.3. During this meeting, the Architect shall:
 - 10.3.1.3.1. Identify and review pertinent information and/or documentation necessary from the District for the completion of the Project.
 - 10.3.1.3.2. Review and explain the overall Project goals, general approach, tasks, work plan and procedures and deliverable products of the Project.
 - 10.3.1.3.3. Review and explain the scope of work and Project work plan for all parties present; determine any adjustments or fine tuning that needs to be made to the work plan.
 - 10.3.1.3.4. Review documentation of the Project kick-off meeting prepared by the District's representative and comment prior to distribution.
- 10.3.2. Participate in initial CHPS workshop facilitated by District CHPS Program Manager to develop preliminary CHPS/HPI scorecard(s) and review Owner's Project Requirements.
- 10.4. Initial Site Visits (One (1) meeting(s))

4

- 10.4.1. Architect shall visit the Project sites to complete a visual inventory and documentation of the existing conditions.
- 10.4.2. Access to site and associated areas shall be coordinated in advance with the District. If additional site visits are required, they shall occur at the architect's sole expense.

10.5. Meetings During Architectural Program (Eighteen (18) meeting(s))

- 10.5.1. Architect shall participate in one public community information site meeting, per site, to receive input from the community regarding its wishes and expectations regarding the design of Architect's work on the Project and the schedule of use of the sites during construction.
- 10.5.2. Architect shall conduct one site visit/meeting, with the District's facilities team to gather information from District facilities team and site personnel and to make a visual presentation regarding the Project.
- 10.5.3. Electrical, civil, mechanical, structural, landscaping, and estimating consultant(s) shall participate in these meetings as appropriate and shall provide input and feedback into the development of the Construction Cost Budget.

10.6. Meetings During Schematic Design Phase (Four (4) meeting(s))

- 10.6.1. Within the first two weeks following the start of the Schematic Design Phase, Architect shall conduct one design workshop, per site, with the District's facilities team and site personnel to complete a basic design framework with computer-aided design equipment (CADD). The District may, at its discretion, allow the Architect to proceed with this meeting without using CADD. This workshop shall be ongoing and may include several meetings and shall not be concluded until each attendee has indicated his or her acceptance with the Architect's preliminary design. This workshop shall include the following:
 - 10.6.1.1. Architect shall designated its team member duties and responsibilities;
 - 10,6.1.2. Architect and District shall review District goals and expectations;
 - 10.6.1,3. District shall provide input and requirements;
 - 10.6.1.4. Architect and District shall review Project scope and budget, including the Construction Cost Budget and the Construction Budget;
 - 10.6.1,5. Prepare and/or revise the scope of work list and general workplan from the Pre-Design Phase, for documentation in a computer-generated Project schedule;
 - 10.6.1.6. Establish and agree regarding methods to facilitate file communication and coordination efforts for the Project.

1"

10.6.1.7. CHPS Integrated design update and status.

10.7. Meetings During Design Development Phase (Five (5) meeting(s))

- 10.7.1. At the time designated for completion of the Design Development package, Architect shall conduct one meeting, per package of submittal, with the District to review the following:
 - 10.7.1,1. Present the Design Development package for review and comment to proceed with preparation of final plans and specification.
 - 10.7.1.2. Architect and District shall review Project scope and budget, including the Construction Cost Budget and the Construction Budget.

10.7.2. Value Engineering Workshop (Two (2) meeting(s))

Architect shall conduct value engineering workshop(s), <u>as requested by the District</u>, Including all of Architect's consultant(s), the District, and the Construction Manager during the Design Development Phase. This workshop shall be ongoing and may include several meetings.

10.8. Meetings During Construction Documents Phase (Nine (9) meeting(s))

- 10.8.1. Prior to beginning work on the fifty percent (50%) design package, Architect shall conduct one meeting, per package of submittal, with the District to revise the Design Development package and receive comments.
- 10.8.2. At the time designated for completion of the fifty percent (50%) submittal package, Architect shall conduct one meeting, per package or submittal, with the District to review the following:
 - 10.8.2.1. Present the fifty percent (50%) submittal package for review and comment to proceed with preparation of final plans and specification.
 - 10.8.2.2. Architect and District shall provide further review of Project scope and budget, Including the Construction Cost Budget and the Construction Budget;.
 - 10.8.2.3. CHPS review, which shall include mandatory attendance by all of the Architect's Consultants and each shall present work-in-progress drawings, specifications, tables, calculations, sketches, CHPS and/or HPS Scorecard with all credit documentation, or other material clearly indicating that the work has progressed to the 50% Construction Document phase.
- 10.8.3. At the time designated for completion of the one hundred percent (100%) Construction Document package, Architect shall conduct one

meeting, per package or submittal, with the District to review the following:

- 10.8.3.1. Present the hundred percent (100%) Construction Document package for review and comment to proceed with preparation of final plans and specification.
- 10.8.3.2. Architect and District shall provide further review of Project scope and budget, including the Construction Cost Budget and the Construction Budget.

10.9. Meetings During Bidding Phase (One (1) meeting(s))

- 10.9.1. Attend and take part in one Pre bid coordination meeting with District.
- 10.9.2. Attend and take part in one meeting, per package of submittal, with all potential bidders, District staff, and Construction Manager.
- 10.9.3. Conduct one kick-off meeting, per site, with the successful bidder, District staff, and Construction Manager to finalize the roles and responsibilities of each party and provide protocols and processes to follow during construction.

10.10. Meetings During Construction Administration Phase

- 10.10.1. Unless otherwise reasonably agreed to by the Parties, Architect shall visit the Project site as necessary or when requested, and in no case less than once per week, sufficient to determine that the Project is being constructed in accordance with the plans and specifications, and to resolve discrepancies in the contract documents and to monitor the progress of the construction of the Project, for a period of 30 months, after which time Construction Administration Phase Services, Meetings, and related tasks will be performed and billed as Extra Services. Architect may coordinate these site visits so that it observes more than one site on one site visit to the District.
- 10.10.2. Conduct weekly project meetings with District staff to review with District staff the progress of the work,
- 10.10.3. Architect shall ensure that consultant(s) visit the site in conformance with this agreement.

10.11, Citizens' Bond Oversight Committee Meetings

Architect acknowledges that the design and construction of the Project is subject to oversight by the District's citizen bond oversight committee. Architect shall, at the District's direction, attend District citizen bond oversight committee meeting(s) and present the Architect's design to the District's citizen bond oversight committee for review and recommendation to the District's governing board.

10.12. Governing Board Meetings

Architect acknowledges that the District's governing board must approve all designs. Architect shall, at the District's direction, attend District governing board meeting(s) and present the Architect's design to the District's governing board for review and approval.

41



243 YONACIO VALLEY BOAD EPPOBROADWAY, SUBE HOO WALNUT CREEK, CA 14596 DAKLAND, LA 14612

TEL 025 464 1626 | TEL 310.274,1060 TAN 925 948.1666 TAN 510.272.10co

November 19, 2015

Saya Nhim
Facilities Planning & Management Dept.
Oakland Unified School District
955 High Street
Oakland, CA 94601

EXHIBIT "AA"

to Agreement for Architectural Services by and between Oakland Unified School District and LCA for Fremont High School Replacement Project

Subject:

New Fremont High School - Phase I Oakland, California | LCA #14019

Dear Saya,

- I am pleased to present this proposal for professional services to assist the District with Phase I
 for the New Fremont High School located on two and a half acres at 4610 Foothill Boulevard,
 Oakland California.
- 2. Our understanding of the project is as follows:
 - A. According to the Quality School Development Proposal (QSDP) prepared by the high school and given to us by the District on 8/12/15, the long term plan for the existing Fremont High School is to replace the entire campus with a new, state-of-the-art, CHPS Verified, Net Zero Energy (ZNE) high school (grades 9 12).
 - B. The construction budget is currently set at \$57.4 million utilizing Measure J funds, and will be for a high school campus of 1,200 students. Planning for the campus will anticipate the potential increase of student population beyond 1,200 students. During the campus programming phase, the Design Team will study and prepare schemes that address a 1,200+ student population and, as much as possible, work within the current construction budget. Some of the proposed programming options may exceed the current construction budget and require multiple phases. The Design Team will prepare construction drawings for the scope of work based on the current construction budget (Phase 1). If the construction budget is increased, then the OUSD Master Agreement Fee proposed by the Design Team in this fee proposal will be increased as a percentage of construction budget as identified in Exhibit C.
 - C. The academic instructional approach and organization will include collaborative teams, project based learning and interdisciplinary projects across content areas, blended learning, station rotation model, advisory curriculum and small learning communities. Students will start in a 9th Grade House and take a course to introduce them to the school's four pathways, study skills, and instructional strategies. The four pathways will include Engineering and Architectural Design, Digital Media and Technology, Global Studies and Public Service, and Science, Health and Forensics. The Newcomers and students in Special education will be integrated into the pathways. Design thinking and technology will be integrated into the pathways as well. Advanced placement classes will

Saya Nhim November 19, 2015 New Fremont High School - Phase I Page 2 of 17

he offered. All 9th grade students will take computer science.

D According to the QSDP, the high school campus will incorporate the following:

· General: Net Zero Energy

All new buildings will be built as energy efficient buildings with sustainability a key theme. Green roofs, gray water usage, and other environmentally friendly aspects will be included in the design of the building as appropriate.

9th Grade Small Learning Community (200 students)

A wing with a central hub that breaks out into classrooms, complete with a computer lab, administrative offices, and conference rooms. All classrooms to be outfitted with LCD projectors, interactive white boards, white boards, built-in cabinetry, and be designed for flexibility to support open classroom / blended learning environments.

Newcomer Program (200 students)

A wing allowing for growth with a language lab, offices for a director and counselors. All classrooms to be outfitted with LCD projectors, interactive white boards, white boards, built-in cabinetry, and be designed for flexibility to support open classroom / blended learning environments.

(4) Learning Pathways (200 student per Pathway);

Each pathway to have a separate wing, and each a distinct character. Each wing to have space for administrative offices and counseling. All classrooms to be outfitted with LCD projectors, interactive white boards, white boards, built-in cabinetry, and be designed for flexibility to support open classroom / blended learning environments. Science laboratories will be built for each pathway.

- Digital Media and Technology
 Provide computer labs for career-technical classes
- Science, Health and Forensics
 Provide several science/forensic labs for career-technical classes
 Provide space for student garden (ecology, sustainability, food economics)
- Engineering and Architectural Design
 Provide computer labs, a robotics lab, and a building design classroom
- o Global Studies and Public Service
 Provide computer lab and language lab

Saya Nhim November 19, 2015 New Fremont High School - Phase 1 Page 3 of 17

· School Administration Offices

Provide main office for public visitors, reception desk. offices for principal and assistant principals, conference room, and several offices for counselors, and administrators for extended day program.

. New Cafeteria

Serve up to 600 students with 5-6 lunch lines and outside stands

New Auditorium

Includes state-of-the-art lighting, sound, and projection systems

· Parent & College Resource Canter

One large space for shared resources, along with a classroom, meeting space, and offices for college resource counselors

- Gymnasium (potentially include indoor track)
- Athletic Stadium

Combined field for football / baseball, bleachers, sports lighting, scoreboard. Provide access to public swimming pool across the street.

- . Athletic Locker Rooms
- · Community Health Center

Located so that the community will have access. Facility to include offices for behavioral health staff and interns, as well as multipurpose room for community meetings & health workshops

· Child Care Center

A child care center for parents, students, teachers, and community members to be built adjacent to the community health center

• Electronic Marquee

Located at the corner of Foothill and High Street.

· Campus Quad

A central outdoor area for all students and staff, includes green space

· Library

Refurbish existing historic structure and updated to current codes, including earthquake retrofitting.

Client#: 257

ACORD.

(See Attached Descriptions)

CERTIFICATE OF LIABILITY INSURANCE

1/11/2016

LCAARCHIT

THIS CERTIFICATE IS ISSUED AS A MATTER OF INFORMATION ONLY AND CONFERS NO RIGHTS UPON THE CERTIFICATE HOLDER. THIS CERTIFICATE DOES NOT AFFIRMATIVELY OR NEGATIVELY AMEND, EXTEND OR ALTER THE COVERAGE AFFORDED BY THE POLICIES BELOW. THIS CERTIFICATE OF INSURANCE DOES NOT CONSTITUTE A CONTRACT BETWEEN THE ISSUING INSURER(S), AUTHORIZED REPRESENTATIVE OR PRODUCER, AND THE CERTIFICATE HOLDER.

IMPORTANT: If the certificate holder is an ADDITIONAL INSURED, the policy(les) must be endorsed. If SUBROGATION IS WAIVED, subject to the terms and conditions of the policy, certain policies may require an endorsement. A statement on this certificate does not confer rights to the certificate holder in lieu of such endorsement(s).

PRODUCER	NAME: Julie Nelson				
Dealey, Renton & Associates	PHONE (AC, No. Ext): 510 465-3090 FAX, No.: 510 452-21				
P. O. Box 12675	ADDRESS: jnelson@dealeyrenton.com				
Oakland, CA 94604-2675	INSURER(S) AFFORDING COVERAGE	NAIC #			
510 465-3090	INSURER A: Hartford Casualty Insurance Co.	29424			
INSURED	INSURER B : American Automobile Ins. Co.	21849			
LCA Architects, Inc.	INSURER C: Catlin Insurance Company, Inc.	19518			
590 Ygnacio Valley Road, Ste. 310	INSURER O: Sentinel Insurance Co. LTD	11000			
Walnut Creek, CA 94596	INSURER E:				
	INSURER F1				

STANDING ANY RE	QUIREMEN	57SBWLQ8132	BY THE POLICIES BEEN REDUCED POLICY EFF	DESCRIBED I	HEREIN IS SUBJECT TO	ALL THE TERMS,
NSURANCE NERAL LIABILITY DE X OCCUR MIT APPUES PER: O- CT LOC	ADDLISUBR	POLICY NUMBER 57SBWLQ8132	POLICY EFF	(MM/DD/YYYY)	EACH OCCURRENCE DAMAGE TO RENTED PREMISES (Ea occurrence) MED EXP (Any one person) PERSONAL & ADV INJURY	\$1,000,000 \$1,000,000 \$10,000 \$1,000,000
NERAL LIABILITY DE X OCCUR MIT APPUES PER: O- CT LOC	NON INC	57SBWLQ8132			MED EXP (Any one person) PERSONAL & ADV INJURY	s1,000,000 s10,000 s1,000,000
MIT APPLIES PER:					MED EXP (Any one person) PERSONAL & ADV INJURY	s10,000 s1,000,000
CT LOC					PERSONAL & ADV INJURY	s1,000,000
CT LOC					Control of the State of the Sta	
CT LOC					GENERAL AGGREGATE	*2 000 000
CTLOC				0 3		Charles and the contract of th
					PRODUCTS - COMPIOP AGG	52,000,000
Y	100		Contract to the second second			\$
		57UEGHS9127	05/30/2015	05/30/2016	COMBINED SINGLE LIMIT (Ea accident)	₅ 1,000,000
	1 10	20.00	3		BODILY INJURY (Per person)	\$
SCHEDULED	1 1		1			5
X NON-OWNED	1 10				PROPERTY DAMAGE (Per accident)	S
AUTOS			9 4		K.16822234	\$
X OCCUR	+ + + -	57SBWLQ8132	05/30/2015	05/30/2016	EACH OCCURRENCE	\$4,000,000
CLAIMS-MADE			2.007.00.00	1	AGGREGATE	\$4,000,000
						5
D WORKERS COMPENSATION		WZP81030487 01/01/	01/01/2016	6 01/01/2017	X PER OTH-	
		Series a Series Series	1	A Section	E.L. EACH ACCIDENT	\$1,000,000
LUDED? N	N N/A	(- II	E.L. DISEASE - EA EMPLOYEE	\$1,000,000		
(Mandatory In NH) If yes, describe under DESCRIPTION OF OPERATIONS below					E.L. DISEASE - POLICY LIMIT	s1,000,000
ONTIONS DOIGH		AED981851216	12/01/2015	12/01/2016	\$2,000,000 per Clain	n
	ENTION \$10000 THON BILITY TENEVEXECUTIVE N	ENTION \$10000 LITION BILLITY ETNERVEXEGUTIVE N N/A RATIONS below	ENTION \$10000 ATION BILITY Y/N ATTIONS BROW AED981851216	NTION \$10000 NTION \$10000 WZP81030487 01/01/2016 WZP81030487 01/01/2016 RATIONS below AED981851216 12/01/2015	ENTION \$10000 STION BILITY Y/N STRENGE SECUTIVE N N/A RATIONS below WZP81030487 01/01/2016 01/01/2017	WZP81030487 WZP81030487 O1/01/2016 O1/01/2017 X PER OTHER PROPERTY STATUTE ER. D1/01/2018 ER. D1/01/2019 EL. DISEASE - EA EMPLOYEE EL. DISEASE - POLICY LIMIT EL. DISEASE - POLICY LIMIT \$2,000,000 per Clain \$4,000,000 Anni Agg

Oakland, CA 94601

Oakland Unified School District, the Construction Manager, their representatives, consultants, trustees,

CERTIFICATE HOLDER	CANCELLATION
Oakland Unified School District Division of Facilities Planning & Mgmt	SHOULD ANY OF THE ABOVE DESCRIBED POLICIES BE CANCELLED BEFORE THE EXPIRATION DATE THEREOF, NOTICE WILL BE DELIVERED IN ACCORDANCE WITH THE POLICY PROVISIONS.
955 High Street Oakland, [A 94601-0000	AUTHORIZED REPRESENTATIVE
	Aulie La Jelson

© 1988-2014 ACORD CORPORATION. All rights reserved.

DESCRIPTIONS (Continued from Page 1)

officers, officials, employees, agents, and volunteers are additional insureds as respects to General Liability per policy form wording. Commercial General Liability Insurance is primary and non-contributory per policy form wording. Severability of Interest: It is agreed that except with respect to the limit of insurance, this coverage shall apply as if each additional insured were the only insured and separately to each insured against whom claim is made or suit is brought. A Waiver of Subrogation applies to Workers Compensation. Notice of Cancellation: It is understood and agreed that In the event of cancellation of the policy for any reason other than non-payment of premium, 30 days written notice will be sent to the certificate holder by mail. In the event the policy is cancelled for non-payment of premium, 10 days written notice will be sent to the above.

Insured:

LCA Architects, Inc.

Insurer:

Hartford Casually Insurance Co.

Policy Number:

57SBWLQ8132

Policy Effective Date: 05/30/2015

Additional Insured:

NAME OF ADDITIONAL INSURED PERSON(S) OR ORGANIZATION(S), CONT: Oakland Unified School District, the Construction Manager, their representatives, consultants, trustees, officers, officials, employees, agents, and volunteers

EXCERPTS FROM: Hartford Form SS 00 08 04 05

BUSINESS LIABILITY COVERAGE FORM

C. WHO IS AN INSURED

6. Additional Insureds When Required By Written Contract, Written Agreement Or Permit The person(s) or organization(s) identified in Paragraphs a. through f. below are additional insureds when you have agreed, in a written contract, written agreement or because of a permit issued by a state or political subdivision, that such person or organization be added as an additional insured on your policy, provided the injury or damage occurs subsequent to the execution of the contract or agreement, or the issuance of the permit. A person or organization is an additional insured under this provision only for that period of time required by the contract, agreement or permit.

f. Any Other Party

(1) Any other person or organization who is not an insured under Paragraphs a. through e. above, but only with respect to liability for "bodily injury, "property damage" or "personal and advertising injury" caused, in whole or in part, by your acts or omissions or the acts or omissions of those acting on your behalf:

(a) In the performance of your ongoing operations;

(b) In connection with your premises owned by or rented to you; or

(c) In connection with "your work" and included within the "products- completed operations hazard, but only if

(i) The written contract or written agreement requires you to provide such coverage to such additional insured; and

(ii) This Coverage Part provides coverage for "bodily injury" or "property damage" included within the "products-completed operations hazard.

(2) With respect to the insurance afforded to these additional insureds, this insurance does not apply to: "Bodily injury, "property damage" or "personal and advertising injury" arising out of the rendering of, or the failure to render, any professional architectural, engineering or surveying services, including: inspection, or engineering

E.5. Separation of Insureds

Except with respect to the Limits of Insurance, and any rights or duties specifically assigned in this policy to the first Named Insured, this insurance applies:

a. As if each Named Insured were the only Named Insured; and

b. Separately to each insured against whom a claim is made or "suit" is brought.

E.7.b.(7).(b) Primary And Non-Contributory To Other Insurance When Required By Contract

If you have agreed in a written contract, written agreement or permit that this insurance is primary and non-contributory with the additional insured's own insurance, this insurance is primary and we will not seek contribution from that other insurance.

E.8.b. Waiver Of Rights Of Recovery (Waiver Of Subrogation)

If the insured has waived any rights of recovery against any person or organization for all or part of any payment, including Supplementary Payments, we have made under this Coverage Part, we also waive that right, provided the insured waived their rights of recovery against such person or organization in a contract, agreement or permit that was executed prior to the injury or damage.

EXCERPTS FROM CA 00001 (1001) HARTFORD BUSINESS AUTO COVERAGE

Insured: LCA Architects, Inc.
Policy Number:57UEGHS9127
Policy Effective Dates: 05/30/2015

Additional Insured:

NAME OF ADDITIONAL INSURED PERSON(S) OR ORGANIZATION(S), CONT: Oakland Unified School District, the Construction Manager, their representatives, consultants, trustees, officers, officials, employees, agents, and volunteers

Additional Insured: SECTION II - LIABILITY COVERAGE

- 1. WHO IS AN INSURED: The following are "insureds"
- c. Anyone liable for the conduct of an "insured"...but only to the extent of that liability.

Primary Insurance: SECTION IV - BUSINESS AUTO CONDITIONS

- B. General Conditions 5. Other Insurance
- a. For any covered "auto" you own, this Coverage Form provides primary insurance. For any covered "auto" you don't own, the insurance provide by this Coverage Form is excess over any other collectible insurance.
- c. Regardless of the provisions of paragraph a. above, this Coverage Form's Liability Coverage is primary for any liability assumed under an "insured contract".

Cross Liability Clause: SECTION V – DEFINITIONS

G. "Insured" means any person or organization qualifying as an insured in the Who is An Insured provision of the applicable coverage. Except with respect to the Limit of Insurance, the coverage afforded applies separately to each insured who is seeking coverage or against whom a claim or "suit" is brought.

EXCERPTS FROM HA9916 (0302) HARTFORD COMMERCIAL AUTOMOBILE BROAD

FORM ENDORSEMENT

15. WAIVER OF SUBROGATION – We waive any right of recovery we may have against any person or organization with whom you have a written contract that requires such waiver because of payments we make for damages under this Coverage Form.

Insured:

LCA Architects, Inc.

Policy Number:

WZP81030487

Effective Date:

01/01/2016

THIS ENDORSEMENT CHANGES THE POLICY. PLEASE READ IT CAREFULLY.

WAIVER OF OUR RIGHT TO RECOVER FROM OTHERS ENDORSEMENT - CALIFORNIA

We have the right to recover our payments from anyone flable for an injury covered by this policy. We will not enforce our right against the person or organization named in the Schedule. (This agreement applies only to the extent that you perform work under a written contract that requires you to obtain this agreement from us.)

You must maintain payroll records accurately segregating the remuneration of your employees while engaged in the work described in the Schedule.

The additional premium for this endorsement shall be otherwise due on such remuneration.

% of the California workers' compensation premium

SCHEDULE

Person or Organization

Job Description

PERSON(S) OR ORGANIZATION(S), CONT: Oakland Unified School District, the Construction Manager, their representatives, consultants, trustees, officers, officials, employees, agents, and volunteers

Oakland Unified School District
Division of Facilities Planning & Mgmt
955 High Street
Oakland, CA 94601-0000

Countersigned by Mikele

Authorized Representative

Form WC 04 03 06 Process Date: (1) Printed in U.S.A.

Policy Expiration Date:



AGREEMENT FOR ARCHITECTURAL SERVICES ROUTING FORM

Project Name	Fremont H	igh School Replac	ement	Site	302					
		THE SOUTH PARTY OF THE PARTY OF	Basic Directions		OUL	and the same				
Servi	ces cannot be	provided until the c	ontract is fully approved	and a Puro	hase Orde	er has h	een issued			
Acceptance of the Control of the Con	Life and the second		including certificates and er	100			The state of the s			
Checklist	Workers comp	ensation insurance of	certification, unless vendor is	s a sole pro	ovider	ICL IS OVE	:15,000			
Alexander (Marie)			Contractor Information			miles.				
Contractor Nam					Campos		out out on the			
OUSD Vendor I	D# 1010791	my park wheeles	Title							
Street Address	1970 Bro	adway Street, Suite t	800 City	Oakland	St	ate (CA Zip 94612			
Telephone	510-272-	1060	Policy Expires		50	30-2	010			
Contractor Histor	ory Previou	sly been an OUSD c	contractor? X Yes 🗌 No	Worked	as an OU	SD emp	loyee? Yes X No			
OUSD Project #	13159	un district districts	tell of career in horse		GA 162 AND	Special	as a secondary			
100000000000000000000000000000000000000	ment made of	til hab visible o soot		Market 1		ACT ST	MESTINE ALMANA			
			Term							
Date Work W	ill Begin	3.23.2011 1-27-2016	Date Work Will (not more than 5 ye		rt date)	12-3	1-2020			
Charles to the con-	de la constitución de la constit	or allowers entry within to Person	Child Michaelan Malayers	4	alah takan	an Tracket	marringus auto-			
			Compensation							
Total Contrac	A A secure		Total Control D				40.000.00			
Total Contrac	The state of the s	\$	Total Contract Not To Exceed			\$5,316,000.00				
	Hour (If Hourly)	\$	The state of the s	If Amendment, Changed Amoun			1 \$ 1 1 1 1 1 1 1 1 1 1 1 1 1 1 1 1 1 1			
Other Expens	568		Requisition Nun	nber	and the same		H00 (17) VI A			
lf you are μ	olanning to multi-fi	and a contract using LE.	Budget Information P funds, please contact the Sta	ale and Fede	eral Office <u>be</u>	fore com	pleting requisition.			
Resource #	Fund	ling Source	Org Key	Se Land	Object	Code	Amount			
9350	Me	easure J	3029905810	awitor.	621	5	\$2,658,000.00			
9450	Me	asure J	3029905812	A PARTY OF THE	621	5	\$2,658,000.00			
34King 27 195 N	adu ne voje		A TILLIBAD DEWENTER	301-762-63	4/2 mil w.		Brecher Diener and Con-			
	non-rest Test of		d Routing (in order of app							
Services cannot b	e provided before	the contract is fully app ed before a PO was iss	proved and a Purchase Order is	Issued. Sig	ning this do	cument a	ffirms that to your			
Division He	MONEY TO SERVE THE SERVE	ed delote a FO was iss	Phone	F10	535-7038	Fax	E40 505 7000			
Discount F		and Management	The second secon	310-	333-7036	rax	510-535-7082			
1. Signature	acingos r iaininig	The state of the s			THE REAL PROPERTY.	the	17			
The second second	unsel Departme	ny of Excilities Planning	ng and Management	Date App	roved	HAI	م]			
2. Signature	NH	W	ng and management	Date App	myed	2,11	1/11			
1	outy Chief Facilit	ies Planking and Man	12 gement	Date App	oved 2	1/7	118			
3. Signature (W.		agoment	Date App	roved -	7-11-				
	ations Officer, Bo	Dard of Education	The state of the s	75-128-139-139-139-139-139-139-139-139-139-139		3-4-	110			
4. Signature		MX		Date App	proved	3-16	- 16			
President	Board of Educati	on MI	- 7-12/5/18	A Valory of	0.40900		Sile of the Sile			
	STREET, AND MARKET STOLE IS	March College	10.00	THE PERSON	CATHOLICE CHESTON IN	THE PARTY NAMED ASSESSED.	APPERE CHARLES A LICENSE			
5. Signature		, ,		Date App	proved					