| Board Office Use: Legislative File Info. |  |  |
|--|--|--|
| File ID Number                           |  |  |
| Introduction Date                        |  |  |
| Enactment Number                         |  |  |
| Enactment Date                           |  |  |



#### **Board Cover Memorandum**

To Measure G1 Districtwide Teacher Retention and Middle School Improvement Act

Oversight Commission

From Middle School Network

Meeting Date October 25, 2022

Subject Discussion of G1 Commission Professional Development Needs

**Ask of the** Discussion of G1 Commission Professional Development Needs **Commission** 

**Discussion** Middle School Network is open to questions from the commission regarding the

discussion of G1 Commission Professional Development Needs.

**Attachment(s)** Exhibit A - Draft Work Plan

Exhibit B - Draft Dashboard

Exhibit C - Measure G1 Budget Summary Exhibit D - Measure G1 Account Balance

#### **Exhibit A - Draft Work Plan**



#### **Business Services Division Memo**

**To:** Measure G1 Commission

David Kakishiba, Chairperson

**From:** Lisa Grant Dawson, Chief Business Officer

DeCarlos Kaigler, Chief Financial Officer

Ryan Nguyen, Controller

Cliff Hong, Middle School Network Superintendent

**Subject:** Measure G1 Commission Calendar and Work Plan Memo - First Read

**Date:** Oct 25, 2022

Dear Chair Kakishiba and the members of the Measure G1 Commission,

The District seeks to design as part of your agenda planning, a cycle of reports and presentations aligned to the guidelines for Measure G1.

- 1. Charge of the Measure G1 Commission
  - a. The goals of Measure G1 are:
    - i. Attract and retain school-site educators.
    - ii. Increase access to courses in arts, music, and world languages in grades 6-8.
    - iii. Improve student retention during the transition from elementary to middle school.
    - iv. Create a more positive and safe middle-school learning environment.
  - b. The oversight responsibilities of the Measure G1 Commission include:
    - i. oversight of proper allocation and use of all parcel tax monies
    - ii. reviewing annual independent audit reports, and
    - iii. submitting recommendations to the Board of Education for any new or modified policies and administrative regulations to ensure the Oakland Unified School District's compliance with the requirements and intent of this Measure.

We hope to see an annual agenda cycle that more thoroughly addresses these goals and responsibilities. In 2020 and early 2021, District staff discussed with then Measure G1 Chair and Commissioners these same similar concerns and questions regarding the Measure G1 Administrative Regulations and workplan that per the scope of the measure was not being met/addressed. The District provided a memo and examples of parcel tax commission annual reports to support the planning and discussion.

#### File # 21-0326 on February 9, 2021 & File # 21-0327 on February 9, 2021

2. Commission meetings have been focusing mostly on site expenditures as demonstrated by the table below of previous calendar meeting topics:



#### **Business Services Division Memo**

| August    | <ul><li>Introduction to new school year</li><li>Any amended plans</li></ul> |  |  |
|-----------|---|--|--|
| September | Any amended plans   |  |  |
| October   | Review carryover  |  |  |
| November  | Review carryover plans  |  |  |
| December  | Review carryover plans  |  |  |
| January   | Review any revised carryover plans  |  |  |
| February  | Review approved allocation  |  |  |
| March     | Review district and charter proposals                                       |  |  |
| Apil      | Review district and charter proposals                                       |  |  |
| May       | Review district and charter proposals                                       |  |  |

3. This very early draft is an outline of what the calendar could look like which includes meeting the goals of the Measure.

| Month     | DRAFT WORK PLAN - Agenda Items  |  |  |  |
|-----------|---|--|--|--|
| July      | The District does not host summer meetings  |  |  |  |
| August    | <ul> <li>Brief Measure G1 Audit Status Update         <ul> <li>Commonly, the District is in the process of providing additional information as the fiscal year has ended and the new year is beginning</li> </ul> </li> <li>Measure G1 Commission Report Draft Work         <ul> <li>In response to what has been presented the prior year, the Committee can begin to draft what they have learned/been presented in preparation for completion of the Memo to the Board and acceptance of the Final Audit report in January of each year. This item must be completed by December to be included in the January report</li> </ul> </li> </ul> |  |  |  |
| September | <ul> <li>Prior Year Unaudited Actuals is presented to the Governing<br/>Board by September 15th</li> </ul>  |  |  |  |



#### **Business Services Division Memo**

|          | <ul> <li>The District will notify the Measure G1 Commission of the Board Meeting/Budget and Finance Meeting dates as the Measure G1 Commission Meeting is before the aforementioned meetings</li> <li>Review Prior Year Audit Findings.         <ul> <li>No Audit Findings will be known at this time.</li> </ul> </li> <li>Review of Internal Control Procedures/Updates</li> <li>Measure G1 Commission Report Draft Work</li> </ul> |
|----------|---|
| October  | <ul> <li>Q &amp; A of Unaudited Actuals</li> <li>Review of Corrective Action Plan and presentation of a corrective action area as applicable</li> <li>Review Initial Audit Findings - Auditor Presentation</li> <li>Measure G1 Commission Report Draft Work</li> </ul>  |
| November | <ul> <li>Review of Corrective Action Plan and presentation of a corrective action area as applicable</li> <li>Draft Audit Presentation</li> <li>Review Audit Findings - Auditor Presentation</li> <li>Measure G1 Commission Report Draft Work</li> </ul>  |
| December | <ul> <li>Draft Audit Update</li> <li>Revised Audit Findings Tracker Presented</li> <li>Final Measure G1 Commission Report Draft Work</li> </ul>   |
| January  | New Fiscal Year Audit Calendar/Entrance Meeting with<br>Auditor   |
| February | Review Draft Corrective Action Plan   |
| March    | Review Draft Corrective Action Plan   |
| April    | Review Draft Corrective Action Plan   |
| May      | Review Final Submission of Corrective Action Plan (Due May annually to the State Controller's Office)   |
| June     | Review Corrective Action Plan for prior year audit  |

4. We believe the work plan should address all of the Measure G1 goals and would like to see the Commission adjust their calendar to do so.

# Dashboard Request & Clarifying Questions

OUSD Measure G1 Commission Meeting September 13th, 2022

Measure G1 Dashboard Proposal: Overview

#### Proposed questions to be answered by the dashboard:

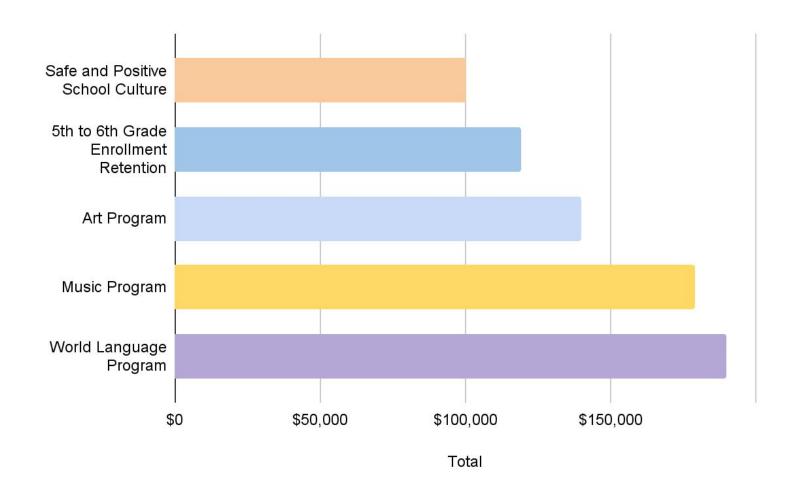
- 1) What is the 2022-2023 distribution of approved funds\* across the five Measure G1 programs?
- 2) For the 2022-2023 school year, what percentage of submitted proposals\*\* have been accepted, rejected or are pending?
- 3) For the 2022-2023 school year, what is the status of each school's proposals?
- 4) For schools with accepted proposals, what is the breakdown of the amount requested for each of the 5 categories?
- 5) Interactive and up-to-date version of File ID Number 22-0595
- 6) A visual calendar with all past and future meeting dates and times

\*Approved funds - approved regular, surplus and carryover funding

\*\*Submitted proposals - this bundles together regular funding and carryover funding

We would like this dashboard to be a publicly facing page dedicated to the Measure G1. We would also like this dashboard to be included as an attachment in all agendas for commission meetings.

## 1) What is the 2022-2023 overall distribution of approved funds across the five Measure G1 programs?



#### 1) Cont'd

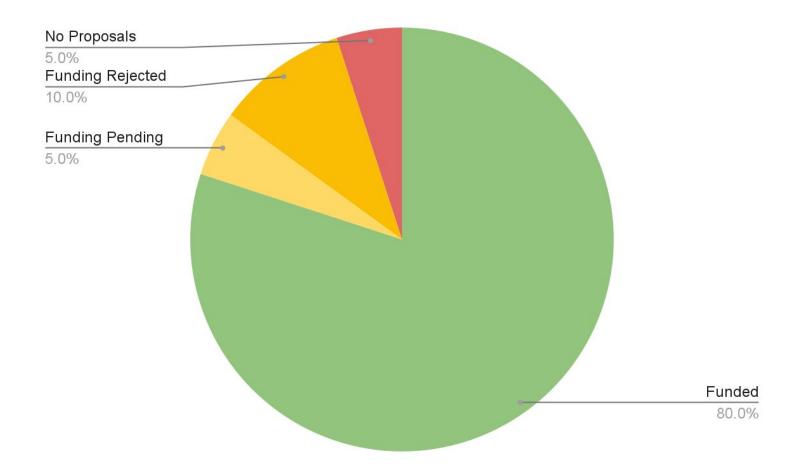
|          | School Governing<br>Board* | Program Type                |
|----------|----------------------------|-----------------------------|
| School A | OUSD                       | School and Positive Culture |
| School B | OUSD                       | World Langauge<br>Program   |
| School C | OUSD                       | World Langauge<br>Program   |

For each of these categories, there should be an accompanying table listing the schools who have approved funds for each of these areas.

Clicking on the school name should bring up the associated proposal.

The column headers should be sortable.

## 2) For the 2022-2023 school year, what percentage of submitted proposals have been accepted, rejected or are pending?



### 3) For the 2022-2023 school year, what is the status of each school's proposal?

|              | School Governing<br>Board* | Funding Status* |
|--------------|----------------------------|-----------------|
| School A     | OUSD                       | Pending         |
| School B     | OUSD                       | Approved        |
| School B     | OUSD                       | Approved        |
| School C     | ACOE                       | Rejected        |
| School D Etc | OUSD Charter               | No Proposal     |

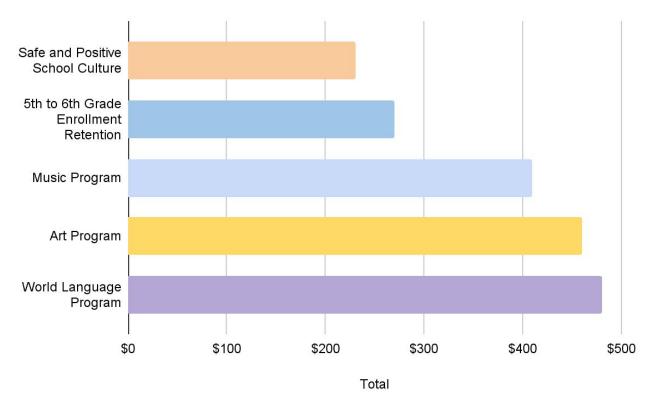
<sup>\*</sup>These two columns should be sortable

If there are multiple proposals to request for both carryover and general funding, they will be listed as separate line items.

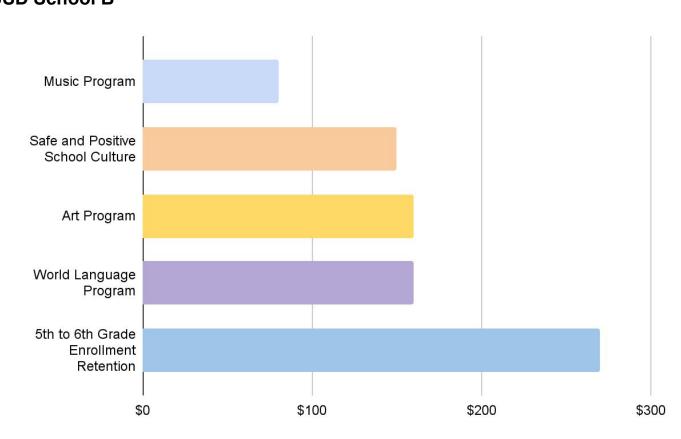
For each school who has submitted a proposal, their name should be clickable to pull up their 2022-2023 Proposal

## 4) For schools with accepted proposals, what is the breakdown of the amount requested for each of the 5 categories?

#### **OUSD School A**



#### **OUSD School B**



### 5) Interactive and up-to-date version of File ID Number 22-0595

An up-to-date and interactive version of File ID Number 22-0595 which:

- Includes explanations around the surplus, amount to be distributed from the surplus
- Includes a column with the 2022-2023 Eligible Carry Over amounts, if applicable, for each school
- Omits schools whose funding was revoked because of their middle school program closure
- Indicates any available 2022-2023 Total Funds (General + Surplus + Carryover) due to school closures
- Please split the Charter School category into OUSD Charter and ACOE Charter Schools
- The file should be sortable by the column headers
- All columns should have the ability to be hidden
- The "Increased Allocation Over One Pager" is not included in the "Total Site Allocation 2022-23" column. Should this be included? What is the "Increased Allocation Over One Pager?"
- Please create more complete column titles. For example, when stating the per pupil allocation please use a \$ sign and "per pupil" to note that it is a rate.
- A definition list for terms used in the document and the formula used for determining the per pupil allocation should be included
- Please provide totals for all columns where total values would make sense

| 6) A visual calendar with all past and future meeting dates and times   |
|---|
| The Legislative Information Center does not list all future meetings for the the 2022-2023 school year. On the dashboard, we would like a calendar view of all meeting dates and their times. |
|   |
|   |
|   |

## Clarifying Questions

- 1) Will the Superintendent of Middle Schools please provide guidance on what constitutes quality programming (including an overview of CA & OUSD curricular standards) in the five areas (art, music, world language, 5th to 6th grade student retention & positive school culture) funded by Measure G1?
  - a) What are examples of successful programs in each area that have been implemented in OUSD?
  - b) What are examples of programs that have not produced the desired results in OUSD?
  - c) Are there any programs in these five areas outside of OUSD that are exemplary?
- 2) May we have a presentation of the "Administrative Regulations for Allocation of Measure G1 Funds" so that the board of commissioners can have an opportunity for questions and discussion around our role in overseeing the disbursement of Measure G1 funds? We would like to discuss both the funding of middle school programs and teacher retention portion.
  - a) In addition, are there any updates that need to be made to this document since its publication date?E.g. The plan for the disbursement of carry over funds.
- 3) School visits: Should we aim to visit all schools receiving G1 funding to observe the funding implementation? This is important since the sites have not been visited since Covid.

#### **Exhibit C - Measure G1 Budget Summary**

#### OUSD Budget Summary - 2022-23

#### Data by Fund, Resource, Program, & Object Classification

Scope: The scope of this report is to summarize the Measure G1 budgeted expenditure allocations, encumbrances, and expenditures by Program and Object Code. Data as of 10/19/2022

| Fund           | 01 General Fund           |
|----------------|---------------------------|
| Resource Code  | 9332 Measure G1 Parcel Tx |
| Classification | 8 - Revenue               |

| Sum of Revised             |       |              |
|----------------------------|-------|--------------|
| Program Code               | Total |              |
| 0000 Balance Sheet Account |       | \$11,742,720 |
| Grand Total                |       | \$11.742.720 |

| Fund          | 01 General Fund  |
|---------------|------------------|
| Resource Type | Restricted       |
| Resource Code | (Multiple Items) |

|                                     |   | Data           |                |             |                   |                |
|-------------------------------------|---|----------------|----------------|-------------|-------------------|----------------|
| Program Code                        | Classification                                | Sum of Adopted | Sum of Revised | Sum of      | Sum of Encumbered | Sum of Account |
|                                     | 4 D 4 00 "                                    | •              | 400.000        | Expenditure | •                 | Balance        |
| 1110 General Education, K-12        | 4 - Books & Supplies                          | \$0            | \$39,686       | \$0         | \$0               | \$39,686       |
| 1211 Integrated Support             | 4 - Books & Supplies                          | \$0            | \$1,774        | \$0         | \$0               | \$1,774        |
| 1278 Measure G1 Charter Schools     | 7 - Other Outgo                               | \$3,920,044    | \$3,920,044    | \$0         | \$0               | \$3,920,044    |
| 1279 Measure G1 Instruction         | 1 - Certificated Salaries                     | \$1,499,079    | \$1,518,964    | \$289,514   | \$1,037,230       | \$192,220      |
|                                     | 2 - Classified Salaries                       | \$131,771      | \$131,771      | \$36,764    | \$100,337         | -\$5,330       |
|                                     | 3 - Benefits                                  | \$696,710      | \$698,063      | \$142,004   | \$533,924         | \$22,135       |
|                                     | 4 - Books & Supplies                          | \$617,632      | \$1,397,960    | \$12,816    | \$18,377          | \$1,366,768    |
|                                     | 5 - Other Services and Operating Expenditures | \$315,146      | \$315,812      | \$11,886    | \$152,620         | \$151,306      |
| 1280 Meas G1 Salary Raises          | 5 - Other Services and Operating Expenditures | \$4,845,400    | \$4,845,400    | \$0         | \$0               | \$4,845,400    |
| 1281 Meas G1 Admin & Collection Fee | 2 - Classified Salaries                       | \$74,966       | \$74,966       | \$18,484    | \$56,482          | \$0            |
|                                     | 3 - Benefits                                  | \$40,723       | \$40,723       | \$10,059    | \$30,565          | \$99           |
|                                     | 4 - Books & Supplies                          | \$0            | \$118,225      | \$0         | \$0               | \$118,225      |
|                                     | 5 - Other Services and Operating Expenditures | \$224,800      | \$225,569      | \$0         | \$14,200          | \$211,369      |
| 5000 Special Education              | 7 - Other Outgo                               | \$0            | \$186          | \$0         | \$0               | \$186          |
| 5300 Spec Ed K-12                   | 4 - Books & Supplies                          | \$0            | \$6,920        | \$0         | \$0               | \$6,920        |
| 9000 Oth Programs / Local Goals     | Contributions                                 | \$0            | \$1,774        | \$0         | \$0               | \$0            |
| Grand Total                         |   | \$12,366,271   | \$13,337,838   | \$521,525   | \$1,943,735       | \$10,870,803   |

Unallocated Balance \$ (1,595,118)

#### OUSD Budget Summary - 2022-23 Data by Fund, Resource, Program, & Object Classification

Scope: The scope of this report is to summarize the Measure G1 budgeted expenditure allocations and encumbrances by Program, Object, and Site Code. Data as of 9/16/2022

Fund 01 General Fund Resource Type Restricted

Resource Code 9332 Measure G1 Parcel Tx

|                                 |                           |                                   | Data           |                |                       |                   |                           |
|---------------------------------|---------------------------|-----------------------------------|----------------|----------------|-----------------------|-------------------|---------------------------|
| Program Code                    | Classification            | Site Code                         | Sum of Adopted | Sum of Revised | Sum of<br>Expenditure | Sum of Encumbered | Sum of Account<br>Balance |
| 1278 Measure G1 Charter Schools | 7 - Other Outgo           | 997 Charter Schools Budget        | \$3,920,044    | \$3,920,044    | \$0                   | \$0               | \$3,920,044               |
| 1279 Measure G1 Instruction     | 1 - Certificated Salaries | 112 Greenleaf Elementary          | \$65,924       | \$65,924       | \$8,465               | \$33,859          | \$23,600                  |
|                                 |                           | 201 Claremont Middle              | \$69,667       | \$69,667       | \$15,382              | \$59,377          | -\$5,092                  |
|                                 |                           | 204 West Oakland Middle           | \$28,988       | . ,            | \$5,798               | \$23,190          | \$0                       |
|                                 |                           | 206 Bret Harte Middle             | \$145,326      | \$145,326      | \$18,839              | \$14,963          | \$111,524                 |
|                                 |                           | 210 Edna Brewer Middle            | \$119,360      | \$119,360      | \$22,434              | \$89,735          | \$7,192                   |
|                                 |                           | 211 Montera Middle                | \$111,627      | \$111,627      | \$22,325              | \$89,302          | \$0                       |
|                                 |                           | 212 Roosevelt Middle              | \$127,655      | . ,            | \$37,306              | \$84,657          | \$5,692                   |
|                                 |                           | 213 Westlake Middle               | \$103,988      | . ,            | \$20,798              | \$83,191          | \$0                       |
|                                 |                           | 215 Madison Park Academy Upper    | \$74,443       |                | \$14,889              | \$60,555          | \$3,646                   |
|                                 |                           | 219 Frick United Academy of Lang  | \$123,093      |                | \$13,302              | \$53,206          | \$56,585                  |
|                                 |                           | 228 United For Success Academy    | \$67,433       | \$67,433       | \$13,487              | \$53,946          | \$0                       |
|                                 |                           | 229 Elmhurst United               | \$99,096       | \$99,096       | \$16,529              | \$71,398          | \$11,169                  |
|                                 |                           | 232 Coliseum College Prep Academy | \$147,056      |                | \$36,983              | \$147,931         | -\$37,858                 |
|                                 |                           | 235 Melrose Leadership Acad       | \$41,697       | \$41,697       | \$8,339               | \$33,357          | \$0                       |
|                                 |                           | 236 Urban Promise Academy         | \$142,904      | \$158,142      | \$28,590              | \$114,361         | \$15,191                  |
|                                 |                           | 335 LIFE Academy                  | \$30,822       | \$30,822       | \$6,050               | \$24,201          | \$571                     |
|                                 | 2 - Classified Salaries   | 219 Frick United Academy of Lang  | \$4,999        |                | \$1,250               | \$3,749           | \$0                       |
|                                 |                           | 228 United For Success Academy    | \$39,168       | \$39,168       | \$7,834               | \$31,334          | \$0                       |
|                                 |                           | 229 Elmhurst United               | \$54,570       |                | \$21,081              | \$38,802          | -\$5,313                  |
|                                 |                           | 335 LIFE Academy                  | \$33,034       | \$33,034       | \$6,599               | \$26,452          | -\$17                     |
|                                 | 3 - Benefits              | 112 Greenleaf Elementary          | \$24,676       | \$24,676       | \$2,086               | \$8,343           | \$14,247                  |
|                                 |                           | 201 Claremont Middle              | \$28,206       | \$28,206       | \$6,738               | \$26,286          | -\$4,818                  |
|                                 |                           | 204 West Oakland Middle           | \$7,143        | \$7,143        | \$1,429               | \$5,714           | \$1                       |
|                                 |                           | 206 Bret Harte Middle             | \$51,313       | \$51,313       | \$8,010               | \$7,450           | \$35,853                  |
|                                 |                           | 210 Edna Brewer Middle            | \$46,349       | \$46,349       | \$6,878               | \$34,896          | \$4,574                   |
|                                 |                           | 211 Montera Middle                | \$64,924       | \$64,924       | \$12,971              | \$51,882          | \$71                      |
|                                 |                           | 212 Roosevelt Middle              | \$51,881       | \$51,881       | \$15,321              | \$38,106          | -\$1,545                  |
|                                 |                           | 213 Westlake Middle               | \$31,803       | \$31,803       | \$6,359               | \$25,435          | \$9                       |
|                                 |                           | 215 Madison Park Academy Upper    | \$46,741       | \$48,094       | \$9,334               | \$37,589          | \$1,171                   |
|                                 |                           | 219 Frick United Academy of Lang  | \$42,820       | \$42,820       | \$5,862               | \$22,854          | \$14,103                  |
|                                 |                           | 228 United For Success Academy    | \$44,820       | \$44,820       | \$14,527              | \$58,106          | -\$27,813                 |
|                                 |                           | 229 Elmhurst United               | \$61,071       | \$61,071       | \$14,878              | \$47,807          | -\$1,614                  |
|                                 |                           | 232 Coliseum College Prep Academy | \$77,457       | \$77,457       | \$15,340              | \$72,457          | -\$10,340                 |
|                                 |                           | 235 Melrose Leadership Acad       | \$17,536       | \$17,536       | \$3,502               | \$14,007          | \$27                      |
|                                 |                           | 236 Urban Promise Academy         | \$62,033       | \$62,033       | \$10,897              | \$51,465          | -\$329                    |
|                                 |                           | 335 LIFE Academy                  | \$37,937       | \$37,937       | \$7,874               | \$31,527          | -\$1,464                  |
|                                 | 4 - Books & Supplies      | 112 Greenleaf Elementary          | \$14,548       | \$119,581      | \$349                 | \$0               | \$119,232                 |
|                                 |                           | 127 Hillcrest                     | \$6,844        | \$17,512       | \$0                   | \$0               | \$17,512                  |
|                                 |                           | 201 Claremont Middle              | \$3,194        | \$13,757       | \$0                   | \$0               | \$13,757                  |
|                                 |                           | 204 West Oakland Middle           | \$0            | \$6,547        | \$0                   | \$0               | \$6,547                   |
|                                 |                           | 206 Bret Harte Middle             | \$55,344       | \$68,126       | \$2,367               | \$1,368           | \$64,391                  |
|                                 |                           | 210 Edna Brewer Middle            | \$0            | \$23,041       | \$0                   | \$0               | \$23,041                  |
|                                 |                           | 211 Montera Middle                | \$28,146       | \$28,526       | \$0                   | \$0               | \$28,526                  |
|                                 |                           | 212 Roosevelt Middle              | \$114,011      | \$345,355      | \$1,701               | \$11,368          | \$332,286                 |
|                                 |                           | 213 Westlake Middle               | \$22,243       |                | \$0                   | \$0               | \$33,301                  |
|                                 |                           | 215 Madison Park Academy Upper    | \$48,049       |                | \$5,754               | \$89              | \$103,259                 |
|                                 |                           | 219 Frick United Academy of Lang  | \$17,609       |                | \$0                   | \$0               | \$109,943                 |
|                                 |                           | 228 United For Success Academy    | \$79,408       |                | \$2,645               | \$3,403           | \$221,398                 |
|                                 |                           | 229 Elmhurst United               | \$121,755      |                | \$0                   | \$0               | \$186,756                 |
|                                 |                           | 232 Coliseum College Prep Academy | \$94           |                | \$0                   | \$0               | \$5,458                   |
|                                 |                           | 235 Melrose Leadership Acad       | \$1,741        |                | \$0                   | \$0               | -\$5,531                  |
|                                 |                           |                                   | + -,/          | 72,201         | **                    | Ų.                | 72,201                    |

Fund Resource Type Resource Code 01 General Fund Restricted

9332 Measure G1 Parcel Tx

|                                     |   |                                | Data           |                |             |                   |                |
|-------------------------------------|---|--------------------------------|----------------|----------------|-------------|-------------------|----------------|
| Program Code                        | Classification                                | Site Code                      | Sum of Adopted | Sum of Revised | Sum of      | Sum of Encumbered | Sum of Account |
|                                     |   |                                |                |                | Expenditure |                   | Balance        |
| 1279 Measure G1 Instruction         | 4 - Books & Supplies                          | 236 Urban Promise Academy      | \$19,670       | \$9,092        | \$0         | \$2,149           | \$6,943        |
|                                     |   | 330 Independent Study 9-12     | \$84,109       | \$98,382       | \$0         | \$0               | \$98,382       |
|                                     |   | 335 LIFE Academy               | \$867          | \$1,566        | \$0         | \$0               | \$1,566        |
|                                     | 5 - Other Services and Operating Expenditures | 201 Claremont Middle           | \$21,502       | \$21,502       | \$0         | \$0               | \$21,502       |
|                                     |   | 204 West Oakland Middle        | \$75,239       | \$75,239       | \$0         | \$75,000          | \$239          |
|                                     |   | 210 Edna Brewer Middle         | \$69,475       | \$69,475       | \$0         | \$32,420          | \$37,055       |
|                                     |   | 212 Roosevelt Middle           | \$42,430       | \$42,430       | \$0         | \$0               | \$42,430       |
|                                     |   | 215 Madison Park Academy Upper | \$0            | \$266          | \$266       | \$0               | \$0            |
|                                     |   | 228 United For Success Academy | \$0            | \$400          | \$320       | \$0               | \$80           |
|                                     |   | 229 Elmhurst United            | \$106,500      | \$106,500      | \$11,300    | \$45,200          | \$50,000       |
| 1280 Meas G1 Salary Raises          | 5 - Other Services and Operating Expenditures | 999 Districtwide Expenses      | \$4,845,400    | \$4,845,400    | \$0         | \$0               | \$4,845,400    |
| 1281 Meas G1 Admin & Collection Fee | 2 - Classified Salaries                       | 965 Middle School Network      | \$74,966       | \$74,966       | \$18,484    | \$56,482          | \$0            |
|                                     | 3 - Benefits                                  | 965 Middle School Network      | \$40,723       | \$40,723       | \$10,059    | \$30,565          | \$99           |
|                                     | 4 - Books & Supplies                          | 965 Middle School Network      | \$0            | \$118,225      | \$0         | \$0               | \$118,225      |
|                                     | 5 - Other Services and Operating Expenditures | 965 Middle School Network      | \$14,200       | \$14,200       | \$0         | \$14,200          | \$0            |
|                                     |   | 999 Districtwide Expenses      | \$210,600      | \$211,369      | \$0         | \$0               | \$211,369      |
| Grand Total                         |   |                                | \$12,366,271   | \$13,287,498   | \$521,525   | \$1,943,735       | \$10,822,237   |

#### **Exhibit D - Measure G1 Account Balance**

#### Fiscal01a

#### **Account Object Summary-Balance**

| Object           | Description  | Adopted<br>Budget   | Revised<br>Budget   | Debit                 | Credit              | Account<br>Balance |
|------------------|--|---------------------|---------------------|-----------------------|---------------------|--------------------|
| 010 - General Fo | d  | <del></del>         | <del></del>         |                       |                     |                    |
| 9791             | Beginning Fund Balance   | 7,505,000.00        | 8,894,807.83        | 4,576,324.36          | 13,471,132.19       | 8,894,80           |
|                  | Total for Starting Balance accounts  | 7,505,000.00        | 8,894,807.83        | 4,576,324.36          | 13,471,132.19       | 8,894,80           |
| Object           | Description  | Adopted<br>Budget   | Revised<br>Budget   |                       | Revenue             | Account<br>Balance |
| 8621             | Parcel Taxes   | 11,700,000.00       | 11,742,720.00       |                       | 576,408.00          | 11,166,31          |
|                  | Total for Revenue accounts   | 11,700,000.00       | 11,742,720.00       |                       | 576,408.00          | 11,166,31          |
| Object           | Description  | Adopted<br>Budget   | Revised<br>Budget   | Encumbered            | Expenditure         | Account<br>Balance |
| 1105             | Teachers Salaries  | 1,269,886.00        | 1,269,885.38        | 877,054.32            | 232,331.71          | 160,49             |
| 1119             | Teacher On Spec Assin School   | 222,001.00          | 237,239.20          | 159,174.55            | 57,181.79           | 20,88              |
| 1120             | Teachers Salaries Stipends   | 7,192.00            | 11,839.00           | 1,001.00              |                     | 10,83              |
| 2205             | Classsuppt Salaries  | 39,168.00           | 39,168.00           | 31,334.24             | 7,833.56            |                    |
| 2305             | Supv&adm Salaries  | 79,965.00           | 79,965.00           | 60,231.16             | 19,733.34           |                    |
| 2405             | Clerical Salaries  | 87,604.00           | 87,604.00           | 65,253.69             | 27,680.28           | 5,32               |
| 3101             | STRS Certificated  | 286,326.00          | 287,340.72          | 194,826.68            | 53,178.73           | 39,33              |
| 3102             | STRS Classified  | 4,562.00            | 4,562.00            | 3,421.62              | 2,114.01            | 97                 |
| 3201             | PERS Certificated  |                     |                     | 4,362.08              | 1,226.84            | 5,58               |
| 3202             | PERS Classified  | 46,374.00           | 46,374.00           | 35,228.82             | 11,204.46           | 5                  |
| 3301             | Social Security Certificated   | 4,493.00            | 4,493.00            | 533.04                | 521.05              | 3,43               |
| 3302             | Social Security Classified   | 11,332.00           | 11,332.16           | 8,609.22              | 2,738.14            | 1                  |
| 3321             | Medicare Certificated  | 21,632.00           | 21,719.26           | 15,039.87             | 4,197.97            | 2,48               |
| 3322             | Medicare Classified  | 2,997.00            | 2,997.00            | 2,273.98              | 801.12              | 7                  |
| 3401             | Health & Welfare Certificated  | 248,399.00          | 248,399.20          | 220,600.06            | 52,502.14           | 24,70              |
| 3402             | Health & Welfare Classified  | 31,397.00           | 31,396.54           | 24,193.18             | 7,702.36            | 49                 |
| 3501             | St Unemploy Ins Certificated   | 7,458.00            | 7,488.64            | 5,186.10              | 1,447.54            | 85                 |
| 3502             | St Unemploy Ins Classified   | 1,034.00            | 1,034.00            | 784.04                | 276.23              | 2                  |
| 3503             | SUI-LEC Charge Cert  | 4,636.00            | 4,665.68            | 1,932.90              | 568.91              | 2,16               |
| 3504<br>3601     | SUI-LEC Charge Class   | 761.00<br>53,559.00 | 761.00<br>53,750.02 | 590.07                | 196.32<br>10,393.51 | 2                  |
| 3602             | Workers Comp Certificated Workers Comp Classified  | 7,421.00            | 7,421.00            | 37,236.53<br>5,629.82 | 1,983.36            | 6,11<br>19         |
| 3902             | Other Benefits Classified  | 5,052.00            | 5,052.00            | 4,041.12              | 1,010.28            | 19                 |
| 4304             | Classroom Supplies   | 29,681.00           | 29,681.00           | 7,071.12              | 1,010.20            | 29,68              |
| 4310             | Materials and Supplies   | 449,045.00          | 415,593.05          | 7,142.62              | 10,573.97           | 397,87             |
| 4311             | Meeting Refreshments   | 775,075.00          | 10,000.00           | 1,172.02              | 693.96              | 9,30               |
| 4318             | Central Office Supplies  | 54,011.00           | 54,011.00           |                       | 000.00              | 54,01              |
| 4380             | Uniforms   | 2 .,0 1 1100        | 1,547.73            |                       | 1,547.73            | 27,01              |
| •                | User Permissions, (Org = 30, Online/Offline = N, Fiscal Year = 2023<br>Accts? = Y, Resource = 9332, SACS Fund? = N, Fund Page Break? |                     |                     |                       |                     | ESCAPE ONL         |

030 - Oakland Unified School District

Generated for lisa grantdawson (LGRANTDAWSON30), Oct 19 2022 9:33PM

#### **Account Object Summary-Balance**

| Balances through            | June                           |              |                   |                       |              |                           | Fiscal Year 2022/2 |
|-----------------------------|--------------------------------|--------------|-------------------|-----------------------|--------------|---------------------------|--------------------|
| Object                      | Description                    |              | Adopted<br>Budget | Revised<br>Budget     | Encumbered   | Expenditure               | Account<br>Balance |
| Fund <b>010 - General F</b> | Fd (continued)                 |              |                   |                       |              |                           |                    |
| 4391                        | Carryover - Prior Year         |              |                   | 920,457.68            |              |                           | 920,457.6          |
| 4399                        | Unallocated                    |              | 28,220.00         | 28,220.42             |              |                           | 28,220.4           |
| 4410                        | Equipment < \$5,000            |              | 56,675.00         | 56,675.00             | 11,234.64    |                           | 45,440.3           |
| 5220                        | Conference Expense             |              | 27,430.00         | 27,430.00             |              |                           | 27,430.0           |
| 5710                        | Direct Costs Interprogram Svc  |              | 4,845,400.00      | 4,845,400.00          |              |                           | 4,845,400.0        |
| 5800                        | Oth Services & Operating Exps  |              | 210,600.00        | 211,368.96            |              |                           | 211,368.9          |
| 5809                        | Audit Expenses                 |              | 14,200.00         | 14,200.00             | 14,200.00    |                           | .0                 |
| 5825                        | Consultants                    |              | 282,716.00        | 282,716.00            | 152,620.00   | 11,300.00                 | 118,796.0          |
| 5826                        | Professional/Contracted Srvc   |              | 5,000.00          | 5,000.00              |              |                           | 5,000.0            |
| 5846                        | Licensing Agreements           |              |                   | 666.20                |              | 585.99                    | 80.2               |
| 7281                        | Transfers To Charter/District  |              | 3,920,044.00      | 3,920,044.00          |              |                           | 3,920,044.0        |
|                             | Total for Expe                 | nse accounts | 12,366,271.00     | 13,287,497.84         | 1,943,735.35 | 521,525.30                | 10,822,237.1       |
| Object                      | Description                    |              | Adopted<br>Budget | Revised<br>Budget     | Debit        | Credit                    | Account<br>Balance |
| 9790                        | Unassign/Unapprop Net Position |              | 6,838,729.00      | 7,350,029.99          |              |                           | .0                 |
|                             | Total for Ending Bala          | nce accounts | 6,838,729.00      | 7,350,029.99          | .00          | .00                       | .0                 |
| Total for Org 030 and F     | Fund 010                       |              |                   |                       |              |                           |                    |
|                             | Starting Balance               | + Rev        | enues -           | ncumbrances - Expendi |              | es = Calculated Ending Ba |                    |
| Budgeted                    | 8,894,807.83                   | 11,742,7     | 20.00             |                       | 13,287,497.8 | <del></del><br>34         | 7,350,029.9        |
| Actual                      | 8,894,807.83                   | 576,4        | 08.00             | 1,943,735.35          | 521,525.3    | 30                        | 7,005,955.1        |

Selection Filtered by User Permissions, (Org = 30, Online/Offline = N, Fiscal Year = 2023, Period = 12, Unposted JEs? = N, Assets and Liabilities? = N, Restricted Accts? = Y, Resource = 9332, SACS Fund? = N, Fund Page Break? = N, Obj Lvl = 4, Obj Digits = 0, Page Break? = N)

ESCAPE ONLINE
Page 2 of 2