

ANNUAL STATEMENT OF ALL RECEIPTS & EXPENDITURES OF THE DISTRICT FOR THE 2021-2022 FISCAL YEAR

PREPARED FOR
BOARD OF EDUCATION MEETING
SEPTEMBER 14, 2022

BOARD MEMO

Board Office Use: Legislative File Info.							
File ID Number	22-2098						
Introduction Date	9/14/2022						
Enactment Number	22-1543						
Enactment Date	9-14-2022 CJH						



Community Schools, Thriving Students

Board Cover Memorandum

To Board of Education

From Sondra Aguilera, Acting Superintendent

Lisa Grant-Dawson, Chief Business Officer DeCarlos Kaigler, Chief Financial Officer

Ryan Nguyen, Controller

Meeting Date September 14, 2022

Subject Annual Statement of All Receipts and Expenditures of the District - Fiscal Year 2021-22

(Unaudited Actuals) (Closing of the Books) - Chief Business Officer

Ask of the Board

It is recommended that the Governing Board review and approve the 2021-22Unaudited Actuals Report as presented and in preparation for submission to the Alameda County Office, California Department of Education, and for the ensuing audit of the District's 2021-22financial activity. The District's General Fund Unrestricted and Restricted ending fund balances are \$92,624,874.38 and \$67,517,001.42 respectively.

Background

The purpose of this agenda item and resolution is to notify the Governing Board that the District has completed all financial transactions for the 2021-22 fiscal year. The Unaudited Actuals report has been prepared in accordance with Education Code (EC) Section 41010 and is being presented for review and acceptance. The summary results of the District's 2021-22 financial activity are being presented at the September 14, 2022 regularly scheduled Governing Board Meeting.

The Unaudited Actuals report the District's actual financial activity for the 2021-22 fiscal year, and also determine the District's beginning fund and cash balances for the 2022-23 year for all funds.

The Unaudited Actuals Report will be submitted to the ACOE by September 15, 2022 for the required review and subsequent submission to the California Department of Education (CDE). The Unaudited Actuals will be audited by the District's external auditor with an anticipated date of presented to the Governing Board no later than January 2023.

The District has made significant improvements in its knowledge base and management of its operations and the resultant financial outcomes. The District's continued efforts to achieve fiscal sustainability and the intentional efforts to train, develop, share, and provide timely and accurate information to the Governing Board and constituents. Though the unrestricted reserve continues to appear healthy and growing, it is still comprised of one time and/or resources that do not have an ongoing funding stream. The allocation from AB1840 of \$10M in 2021-22 and \$16M in 2020-21 was also a key factor in its growth, but also designated to spend over the next several years.

We also saw growth in our Base Unrestricted General Fund (Resource 0000) that as of the 2019-20 Fiscal year was -\$5.9M, \$10.2M in 2020-21, and \$47M as reflected in this report for 2021-22. Our goals to continue to align funding and expenditures in their most appropriate funding streams, to include budgeting within the timelines and perimeters the funding holds will be imperative as we continue to work to ensure fiscal sustainability.

The District has been diligent in revising its budgets through a combination of strategies to drive dynamic change in the education of our students and the employment experience of its employees. The 2021-22 Unaudited actuals report continues to reflect the District's progress in maintaining stability and identifying key areas of growth and improvement in the ensuing year. The District recognizes that the work the Board, staff, and constituents have done to partner in the planning and execution of programs designed to improve student outcomes has been done in conjunction with our legislative bodies that have provided not only additional funding, but flexibility that has significantly impacted the District's financial and operational profile.

Recommendation

It is recommended that the Governing Board approve RESOLUTION NO. 2223-0053 and receive the Annual Statement of All Receipts and Expenditures of the District for Fiscal Year 2021-22 (Unaudited Actuals) (Closing of the Books).

Attachment(s)

Form CA	2021-2022 Unaudited Actuals School District Certification
Form TC	Table of Contents
Form 01	General Fund – Unrestricted and Restricted Expenditures By Object
Form 11	Adult Education Fund Expenditures By Object
Form 12	Child Development Fund Expenditures By Object
Form 13	Cafeteria Special Revenue Fund Expenditures By Object
Form 14	Deferred Maintenance Fund Expenditures By Object
Form 21	Building Fund Expenditures By Object
Form 25	Capital Facilities fund Expenditures By Object
Form 35	County Facilities Fund Expenditures By Object
Form 40	Special Reserve Fund for Capital Outlay Projects Expenditures By
	Object
Form 51	Bond Interest and Redemption Fund Expenditures By Object
Form 67	Self – Insurance Fund
Form A	Average Daily Attendance
Form Asset	Schedule of Capital Asset
Form CAT	Federal Grant Awards
Form CEA	Current Expense Formula/Minimum Classroom Compensation
CASHLOW R	EPORT
Form DEBT	Schedule of Long-Term Liabilities
Form ESMO	Every Student Succeeds Act Maintenance of Effort Expenditures
GANN Limits	Adoption GANN Board Submission
Form ICR	Indirect Cost Rate
Form L	Lottery
LCFF Calcula	ation Worksheet
Form PCR	General Fund & Charter Schools Fund Program Cost Report
Form PCRAF	General Fund and Charter School Fund—Program Cost
Form SIAA	Summary of Inter-Fund Activities for All Funds
Form SEMA	Special Education Maintenance of Effort—LEA Expenditures
Form SEMB	Special Education Maintenance of Effort—SELPA
TRC	Technical Review Checklist w/NO FATAL ERRORS
TRC UA	Technical Review Checks Unaudited Actuals
RESOLUTION	NO. 2223-0053
Annual State	ement of All Receipts and Expenditures of the District for the 2021-2022 Fiscal Year
PowerPoint	Presentation
2021-22 Ger	neral Fund Expenditure Summary with COVID Reporting
2021-22 Con	nponents of Ending Fund Balance by Resource
22-1514A 45	Day Budget Summary
22-1514A Re	evised 45 Day Budget Summary

RESOLUTION OF THE BOARD OF EDUCATION OF THE OAKLAND UNIFIED SCHOOL DISTRICT

RESOLUTION NO. 2223-0053 2021-22 Annual Statement of all Receipts and Expenditures of the District Unaudited Actuals - Year End Close)

WHEREAS, Education Code Section 42100 requires that the governing board of each school district shall approve the Annual Statement of all Receipts and Expenditures of the District (Unaudited Actuals) for proceeding year; and

WHEREAS, Education Code Section 42100 requires that the approved statement be filed with the County Superintendent of Schools,

NOW, THEREFORE, BE IT RESOLVED, that the Board of Education of the Oakland Unified School District hereby approved the Annual Statement of All Receipts and Expenditures of the District for Fiscal Year 2021-22(Unaudited Actuals), attached hereto; and

BE IT FURTHER RESOLVED, that the Board of Education hereby authorizes the submission of said Statement to the Alameda County of Superintendent of Schools.

Passed by the following vote:

PREFERENTIAL AYE: None

PREFERENTIAL NOE: None

PREFERENTIAL ABSTENTION: None

PREFERENTIAL RECUSE: None

AYES: Aime Eng, VanCedric Williams, Mike Hutchinson, Kyra Mungia, Clifford Thompson, Vice President Benjamin "Sam" Davis, President Gary Yee

NOES: None

ABSTAINED: None

RECUSE: None

ABSENT: Student Director Natalie Gallegos Chavez, Student Director Linh Le

OAKLAND UNIFIED SCHOOL DISTRICT

9-15-2022

Gary Yee President, Board of Education

Soula Agil 9-15-2022

Sondra Aguilera Acting Superintendent and Secretary, Board of Education

FORM CA UNAUDITED ACTUALS SCHOOL DISTRICT CERTIFICATION

Printed: 9/8/2022 11:15 PM

UNAUDITED ACTUAL FINANCIAL REPORT:	
To the County Superintendent of Schools:	
2021-22 UNAUDITED ACTUAL FINANCIAL REPORT with Education Code Section 41010 and is hereby app the school district pursuant to Education Code Section Signed:	proved and filed by the governing board of a 42100.
Signed:	Date of Meeting: 9-15-2022
(Original signature required)	
To the Superintendent of Public Instruction:	
2021-22 UNAUDITED ACTUAL FINANCIAL REPORT by the County Superintendent of Schools pursuant to I	-
Signed:	Date:
Signed: County Superintendent/Designee (Original signature required)	Date:
County Superintendent/Designee	
County Superintendent/Designee (Original signature required)	
County Superintendent/Designee (Original signature required) For additional information on the unaudited actual repo	orts, please contact:
County Superintendent/Designee (Original signature required) For additional information on the unaudited actual report For County Office of Education: Shirene Moira Name	orts, please contact: For School District: Lisa Grant-Dawson Name
County Superintendent/Designee (Original signature required) For additional information on the unaudited actual report For County Office of Education: Shirene Moira Name Chief District Business & Advisory Services	orts, please contact: For School District: Lisa Grant-Dawson Name Chief Business Officers
County Superintendent/Designee (Original signature required) For additional information on the unaudited actual report For County Office of Education: Shirene Moira Name Chief District Business & Advisory Services Title	orts, please contact: For School District: Lisa Grant-Dawson Name Chief Business Officers Title
County Superintendent/Designee (Original signature required) For additional information on the unaudited actual report For County Office of Education: Shirene Moira Name Chief District Business & Advisory Services Title 510-670-4192	Ports, please contact: For School District: Lisa Grant-Dawson Name Chief Business Officers Title 510-879-8856
County Superintendent/Designee (Original signature required) For additional information on the unaudited actual report For County Office of Education: Shirene Moira Name Chief District Business & Advisory Services Title	orts, please contact: For School District: Lisa Grant-Dawson Name Chief Business Officers Title
County Superintendent/Designee (Original signature required) For additional information on the unaudited actual report For County Office of Education: Shirene Moira Name Chief District Business & Advisory Services Title 510-670-4192 Telephone	Ports, please contact: For School District: Lisa Grant-Dawson Name Chief Business Officers Title 510-879-8856 Telephone

TABLE OF CONTENTS

Printed: 9/8/2022 3:33 PM

	G = General Ledger Data; S = Supplemental Data			
Form	Description	Data Supp 2021-22 Unaudited Actuals	2022-23 Budget	
01	General Fund/County School Service Fund	GS	GS	
08	Student Activity Special Revenue Fund			
09	Charter Schools Special Revenue Fund			
10	Special Education Pass-Through Fund			
11	Adult Education Fund	G	G	
12	Child Development Fund	G	G	
13	Cafeteria Special Revenue Fund	G	G	
14	Deferred Maintenance Fund	G	G	
15	Pupil Transportation Equipment Fund	-		
17	Special Reserve Fund for Other Than Capital Outlay Projects			
18	School Bus Emissions Reduction Fund			
19	Foundation Special Revenue Fund			
20	Special Reserve Fund for Postemployment Benefits			
21	Building Fund	G	G	
25	Capital Facilities Fund	G	G	
30	State School Building Lease-Purchase Fund			
35	County School Facilities Fund	G	G	
40	Special Reserve Fund for Capital Outlay Projects	G	G	
49	Capital Project Fund for Blended Component Units	<u> </u>	<u> </u>	
51	Bond Interest and Redemption Fund	G	G	
52	Debt Service Fund for Blended Component Units	G	<u> </u>	
53	Tax Override Fund			
56	Debt Service Fund			
56 57	Foundation Permanent Fund			
61	Cafeteria Enterprise Fund			
62	Charter Schools Enterprise Fund			
63	Other Enterprise Fund			
66	Warehouse Revolving Fund			
67	Self-Insurance Fund	G	G	
71	Retiree Benefit Fund			
73	Foundation Private-Purpose Trust Fund			
76	Warrant/Pass-Through Fund			
95	Student Body Fund			
A	Average Daily Attendance	S	S	
ASSET	Schedule of Capital Assets	S		
CA	Unaudited Actuals Certification			
CAT	Schedule for Categoricals	S		
CEA	Current Expense Formula/Minimum Classroom Comp Actuals	GS		
CHG	Change Order Form			
DEBT	Schedule of Long-Term Liabilities	S		
ESMOE	Every Student Succeeds Act Maintenance of Effort	GS		
GANN	Appropriations Limit Calculations	GS	GS	
ICR	Indirect Cost Rate Worksheet	GS		
L	Lottery Report	GS		
PCRAF	Program Cost Report Schedule of Allocation Factors	GS		
PCR	Program Cost Report	GS		

Printed: 9/8/2022 3:33 PM

G = General Ledger Data; S = Supplemental Data

		Data Supplied For:				
Form	Description	2021-22	2022-23			
		Unaudited Actuals	Budget			
SEA	Special Education Revenue Allocations					
SEAS	Special Education Revenue Allocations Setup (SELPA Selection)					
SIAA	Summary of Interfund Activities - Actuals	G				

FORM 01 GENERAL FUND/UNRESTRICED AND RESTRICTED EXPENDITURES

			2021	I-22 Unaudited Actu	als		2022-23 Budget		
Description	Resource Codes	Object Codes	Unrestricted (A)	Restricted (B)	Total Fund col. A + B (C)	Unrestricted (D)	Restricted (E)	Total Fund col. D + E (F)	% Diff Column C & F
A. REVENUES									
1) LCFF Sources		8010-8099	409,927,720.39	3,120,632.00	413,048,352.39	396,101,530.00	3,150,487.00	399,252,017.00	-3.3%
2) Federal Revenue		8100-8299	0.00	121,848,388.38	121,848,388.38	0.00	113,402,751.00	113,402,751.00	-6.9%
3) Other State Revenue		8300-8599	17,505,000.73	95,373,183.97	112,878,184.70	17,019,323.00	90,576,062.00	107,595,385.00	-4.7%
4) Other Local Revenue		8600-8799	7,073,972.44	90,041,212.48	97,115,184.92	5,806,054.00	75,552,876.00	81,358,930.00	-16.2%
5) TOTAL, REVENUES	<u>_</u> _		434,506,693.56	310,383,416.8 <u>3</u>	744,890,110.39	418,926,907.00	282,682,176.00	701,609,083.00	-5.8%
B. EXPENDITURES									
1) Certificated Salaries		1000-1999	140,076,498.28	96,602,603.89	236,679,102.17	149,343,497.00	87,885,595.00	237,229,092.00	0.2%
2) Classified Salaries		2000-2999	53,697,357.86	59,566,022.95	113,263,380.81	51,754,282.00	54,783,665.00	106,537,947.00	-5.9%
3) Employee Benefits		3000-3999	85,833,769.32	90,369,279.50	176,203,048.82	98,446,872.00	99,108,306.00	197,555,178.00	12.1%
4) Books and Supplies		4000-4999	15,701,731.55	23,834,421.19	39,536,152.74	20,945,710.00	35,623,059.00	56,568,769.00	43.1%
5) Services and Other Operating Expenditures		5000-5999	30,826,729.83	90,247,780.44	121,074,510.27	28,759,159.00	104,443,132.00	133,202,291.00	10.0%
6) Capital Outlay		6000-6999	386,160.89	776,188.94	1,162,349.83	148,655.00	252,974.00	401,629.00	-65.4%
7) Other Outgo (excluding Transfers of Indirect Costs)		7100-7299 7400-7499	6,167,814.25	5,522,596.93	11,690,411.18	5,996,153.00	7,002,644.00	12,998,797.00	11.2%
8) Other Outgo - Transfers of Indirect Costs		7300-7399	(10,857,894.96)	9,628,034.25	(1,229,860.71)	(7,936,338.00)	6,665,116.00	(1,271,222.00)	3.4%
9) TOTAL, EXPENDITURES			321,832,167.02	376,546,928.09	698,379,095.11	347,457,990.00	395,764,491.00	743,222,481.00	6.4%
C. EXCESS (DEFICIENCY) OF REVENUES OVER EXPENDITURES BEFORE OTHER FINANCING SOURCES AND USES (A5 - B9)			112,674,526.54	(66,163,511.26)	46,511,015.28	71,468,917.00	(113,082,315.00)	(41,613,398.00)	-189.5%
D. OTHER FINANCING SOURCES/USES									
Interfund Transfers a) Transfers In		8900-8929	0.00	0.00	0.00	0.00	0.00	0.00	0.0%
b) Transfers Out		7600-7629	5,313,811.18	165,083.52	5,478,894.70	3,000,000.00	0.00	3,000,000.00	-45.2%
2) Other Sources/Uses a) Sources		8930-8979	58,420.55	0.00	58,420.55	15,000.00	0.00	15,000.00	-74.3%
b) Uses		7630-7699	0.00	0.00	0.00	0.00	0.00	0.00	0.0%
3) Contributions		8980-8999	(80,922,473.78)	80,922,473.78	0.00	(95,772,329.00)	95,772,329.00	0.00	0.0%
4) TOTAL, OTHER FINANCING SOURCES/USI	ES	5555 5555	(86,177,864.41)	80,757,390.26	(5,420,474.15)	(98,757,329.00)	95,772,329.00	(2,985,000.00)	-44.9%

			2021	-22 Unaudited Act	uals		2022-23 Budget		
Description	Resource Codes	Object Codes	Unrestricted (A)	Restricted (B)	Total Fund col. A + B (C)	Unrestricted (D)	Restricted (E)	Total Fund col. D + E (F)	% Diff Column C & F
E. NET INCREASE (DECREASE) IN FUND BALANCE (C + D4)			26,496,662.13	14,593,879.00	41,090,541.13	(27,288,412.00)	(17,309,986.00)	(44,598,398.00)) -208.5%
F. FUND BALANCE, RESERVES									
Beginning Fund Balance a) As of July 1 - Unaudited		9791	60,443,968.25	52,920,200.71	113,364,168.96	92,624,874.38	67,517,001.42	160,141,875.80	41.3%
b) Audit Adjustments		9793	5,684,244.00	0.00	5,684,244.00	0.00	0.00	0.00	-100.0%
c) As of July 1 - Audited (F1a + F1b)			66,128,212.25	52,920,200.71	119,048,412.96	92,624,874.38	67,517,001.42	160,141,875.80	34.5%
d) Other Restatements		9795	0.00	2,921.71	2,921.71	0.00	0.00	0.00	-100.0%
e) Adjusted Beginning Balance (F1c + F1d)			66,128,212.25	52,923,122.42	119,051,334.67	92,624,874.38	67,517,001.42	160,141,875.80	34.5%
2) Ending Balance, June 30 (E + F1e)			92,624,874.38	67,517,001.42	160,141,875.80	65,336,462.38	50,207,015.42	115,543,477.80	-27.8%
Components of Ending Fund Balance a) Nonspendable Revolving Cash		9711	150,000.00	0.00	150,000.00	150,000.00	0.00	150,000.00	0.0%
Stores		9712	0.00	0.00	0.00	0.00	0.00	0.00	0.0%
		9712	0.00	0.00		0.00	0.00	0.00	0.0%
Prepaid Items									
All Others		9719	0.00	0.00	0.00	0.00	0.00	0.00	
b) Restricted		9740	0.00	67,517,001.42	67,517,001.42	0.00	51,417,716.66	51,417,716.66	-23.8%
c) Committed Stabilization Arrangements		9750	0.00	0.00	0.00	0.00	0.00	0.00	0.0%
Other Commitments		9760	0.00	0.00	0.00	0.00	0.00	0.00	0.0%
d) Assigned									
Other Assignments		9780	35,642,121.63	0.00		20,942,039.00	0.00	20,942,039.00	-41.2%
Resource 0040 Enrollment Stabilization Measure G1 2017-18 Contribution Resource 0006 S & C Carryover Resource 9960 Stale Dated Warrants	0000 0000 0000 0000	9780 9780 9780 9780	3,000,000.00 4,994,715.00 17,057,450.71 581,955.92		3,000,000.00 4,994,715.00 17,057,450.71 581,955.92				- - -
Resource 0041 AB1840 Resource 0006 S & C Carryover Resource 0040 Enrollment Stabilization Resource 0041 AB1840 Final Allocation Measure G 2017-18 Contribution	0000 0000 0000 0000 0000	9780 9780 9780 9780 9780	10,008,000.00		10,008,000.00	4,439,324.00 1,500,000.00 10,008,000.00 4,994,715.00		4,439,324.00 1,500,000.00 10,008,000.00 4,994,715.00	- -
e) Unassigned/Unappropriated	0000	0.00				.,,		,,,,,,,,,,,,,,,,,,,,,,,,,,,,,,,,,,,,,,,	
Reserve for Economic Uncertainties		9789	20,789,411.25	0.00	20,789,411.25	22,207,124.43	0.00	22,207,124.43	6.8%
Unassigned/Unappropriated Amount		9790	36,043,341.50	0.00	36,043,341.50	22,037,298.95	(1,210,701.24)	20,826,597.71	-42.2%

Object Unrestricted Restricted col. A + B Unrestricted Restricted col. D				202	1-22 Unaudited Actu	ıals	2022-23 Budget		
1) Cash a) in County Treasury 1) Fair Value Adjustment to Cash in County Treasury 1) Fair Value Adjustment to Cash in County Treasury 2) 111 970.034.30 1.00 2.040.466.18 940.343.17 3.880.809.35 2.0) in Revoking Cash Account 9130 1.00.00 0.00 0.00 0.00 1.00 0.00 0.0	Description	Resource Codes	Object Codes			col. A + B		Total Fund col. D + E (F)	% Diff Column C & F
a) in County Treasury 1) Fair Value Adjustment to Cash in Cash Information Treasury 1) Fair Value Adjustment to Cash Information Treasury 1) Fair Value Adjustment to Cash Information Treasury 1) Fair Value Adjustment to Cash Information Treasury 1) Fair Value Adjustment Treasury 1) Fair	G. ASSETS								
b) in Banks c) in Revolving Cash Account f) and in Revolving Cash Account f) with Fiscal Agent/Trustee f) and f) a			9110	111,787,386.57	39,874,223.72	151,661,610.29			
O in Revolving Cash Account 9130	1) Fair Value Adjustment to Cash i	n County Treasury	9111	970,634.30	0.00	970,634.30			
d) with Fiscal Agent/Trustee 9135 0.00 0.00 0.00 0.00 e) Collections Awaiting Deposit 9140 1.502,340,32 0.00 1.502,340,32 0.00 1.502,340,32 0.00 1.502,340,32 0.00 0.00 0.00 0.00 0.00 0.00 0.00 0.	b) in Banks		9120	2,940,466.18	940,343.17	3,880,809.35			
e) Collections Awariting Deposit 9140 1,502,340,32 0.00 1,502,340,32 2) investments 9150 0.00 0.00 0.00 0.00 0.00 3) Accounts Receivable 9200 1,676,232,69 32,481,950,72 34,158,183,41 4) Due from Grantor Government 9290 10,841,199.00 32,078,680,75 42,919,879,75 5) Due from Other Funds 9310 2,847,441,75 2,567,683,02 5,415,124,77 6) Stores 9320 0.00 0.00 0.00 0.00 0.00 7) Prepaid Expenditures 9330 0.00 0.00 0.00 0.00 0.00 8) Other Current Assets 9340 0.00 1,620.00 1,620.00 1,620.00 9) Lease Receivable 9380 0.00 0.00 0.00 0.00 0.00 0.00 1,020,00 1,02	c) in Revolving Cash Account		9130	150,000.00	0.00	150,000.00			
2 Investments	d) with Fiscal Agent/Trustee		9135	0.00	0.00	0.00			
3) Accounts Receivable 9200 1.676.232.69 32.481.950.72 34.158.183.41 4) Due from Grantor Government 9290 10.841,199.00 32.078.680.75 42.919.879.75 5) Due from Other Funds 9310 2.847.441.75 2.567.683.02 5,415,124.77 6) Stores 9320 0.00 0.00 0.00 0.00 7) Prepaid Expenditures 9330 0.00 0.00 0.00 0.00 8) Other Current Assets 9340 0.00 1.820.00 9) Lease Receivable 9380 0.00 0.00 0.00 0.00 10) TOTAL, ASSETS 132.715.700.81 107,944,501.38 240.660.202.19 H. DEFERRED OUTFLOWS OF RESOURCES 1) Deferred Outflows of Resources 9490 0.00 0.00 0.00 LIABILITIES 1) Accounts Payable 9500 33.944,838.71 22.457,544.93 56.402.383.64 2) Due to Grantor Governments 9590 0.00 0.00 0.00 3) Due to Other Funds 9610 6,145.987.72 20.292.92 6,166.280.64 4) Current Loans 9640 0.00 0.00 0.00 5) Unearned Revenue 9650 0.00 17,949.662.11 6) TOTAL, LABILITIES 40,090.826.43 40,427.499.96 80.518.326.39 J. DEFERRED INFLOWS OF RESOURCES 1) Deferred DINFLOWS OF RESOURCES 1) Deferred Funds 9690 0.00 0.00 0.00 0.00 2) TOTAL, LABILITIES 40,090.826.43 40,427.499.96 80.518.326.39 J. DEFERRED INFLOWS OF RESOURCES 1) Deferred Inflows of Resources 9690 0.00 0.00 0.00 0.00 2) TOTAL, DEFERRED INFLOWS 0.00 0.00 0.00 0.00 2) TOTAL, DEFERRED INFLOWS	e) Collections Awaiting Deposit		9140	1,502,340.32	0.00	1,502,340.32			
4) Due from Grantor Government 9290	2) Investments		9150	0.00	0.00	0.00			
5 Due from Other Funds	3) Accounts Receivable		9200	1,676,232.69	32,481,950.72	34,158,183.41			
6) Stores 9320 0.00 0.00 0.00 0.00 7) Prepaid Expenditures 9330 0.00 0.00 0.00 0.00 8) Other Current Assets 9340 0.00 1.620.00 1.620.00 9) Lease Receivable 9380 0.00 0.00 0.00 0.00 10) TOTAL, ASSETS 132,715,700.81 107,944,501.38 240,660,202.19 H. DEFERRED OUTFLOWS OF RESOURCES 1) Deferred Outflows of Resources 9490 0.00 0.00 0.00 0.00 2) TOTAL, DEFERRED OUTFLOWS 0.00 0.00 0.00 1. LIABILITIES 1) Accounts Payable 9500 33,944,838.71 22,457,544,93 56,402,383.64 2) Due to Grantor Governments 9590 0.00 0.00 0.00 0.00 3) Due to Other Funds 9610 6,145,987,72 20,292.92 6,166,280.64 4) Current Loans 9640 0.00 0.00 0.00 5) Unearned Revenue 9650 0.00 17,949,662.11 17,949,662.11 6) TOTAL, LIABILITIES 40,090,826.43 40,427,499.96 80,518,326.39 J. DEFERRED INFLOWS OF RESOURCES 1) Deferred Inflows of Resources 9690 0.00 0.00 0.00 0.00 2) TOTAL, DEFERRED INFLOWS 0.00 0.00 0.00 0.00	4) Due from Grantor Government		9290	10,841,199.00	32,078,680.75	42,919,879.75			
7) Prepaid Expenditures 9330 0.00 0.00 0.00 0.00 8) Other Current Assets 9340 0.00 1,620.00 1,620.00 9) Lease Receivable 9380 0.00 0.00 0.00 0.00 10) TOTAL, ASSETS 132,715,700.81 107,944,501.38 240,660,202.19 H. DEFERRED OUTFLOWS OF RESOURCES 1) Deferred Outflows of Resources 9490 0.00 0.00 0.00 0.00 2) TOTAL, DEFERRED OUTFLOWS 0.00 0.00 0.00 0.00 I. LIABILITIES 1) Accounts Payable 9500 33,944,838.71 22,457,544.93 56,402,383.64 2) Due to Grantor Governments 9590 0.00 0.00 0.00 0.00 3) Due to Other Funds 9610 6,145,987.72 20,292.92 6,166,280.64 4) Current Loans 9640 0.00 0.00 0.00 5) Unearmed Revenue 9650 0.00 17,949,662.11 17,949,662.11 6) TOTAL, LIABILITIES 40,090.826.43 40,427,499.96 80,518,326.39 J. DEFERRED INFLOWS OF RESOURCES 1) Deferred Inflows of Resources 9690 0.00 0.00 0.00 0.00 2) TOTAL, DEFERRED INFLOWS 0.00 0.00 0.00 0.00	5) Due from Other Funds		9310	2,847,441.75	2,567,683.02	5,415,124.77			
8) Other Current Assets 9340 0.00 1,620.00 1,620.00 9) Lease Receivable 9380 0.00 0.00 0.00 0.00 10) TOTAL, ASSETS 132,715,700.81 107,944,501.38 240,660,202.19 H. DEFERRED OUTFLOWS OF RESOURCES 1) Deferred Outflows of Resources 9490 0.00 0.00 0.00 0.00 0.00 1. LIABILITIES 1) Accounts Payable 9500 33,944,838.71 22,457,544.93 56,402,383.64 2) Due to Grantor Governments 9590 0.00 0.00 0.00 0.00 3) Due to Other Funds 9610 6,145,987.72 20,292.92 6,166,280.64 4) Current Loans 9640 0.00 0.00 0.00 0.00 5) Unearned Revenue 9650 0.00 17,949,662.11 17,949,662.11 6) TOTAL, LIABILITIES 40,090.826.43 40,427,499.96 80,518.326.39 J. DEFERRED INFLOWS OF RESOURCES 9690 0.00 0.00 0.00 0.00 0.00 0.00 0.00	6) Stores		9320	0.00	0.00	0.00			
9) Lease Receivable 9380 0.00 0.00 0.00 0.00 10) TOTAL, ASSETS 132,715,700.81 107,944,501.38 240,660,202.19 H. DEFERRED OUTFLOWS OF RESOURCES 1) Deferred Outflows of Resources 9490 0.00 0.00 0.00 2) TOTAL, DEFERRED OUTFLOWS 0.00 0.00 0.00 I. LIABILITIES 1) Accounts Payable 9500 33,944,838.71 22,457,544.93 56,402,383.64 2) Due to Grantor Governments 9590 0.00 0.00 0.00 3) Due to Other Funds 9610 6,145,987.72 20,292.92 6,166,280.64 4) Current Loans 9640 0.00 0.00 0.00 5) Unearmed Revenue 9650 0.00 17,949,662.11 17,949,662.11 6) TOTAL, LIABILITIES 40,090,826.43 40,427,499.96 80,518,326.39 J. DEFERRED INFLOWS OF RESOURCES 1) Deferred Inflows of Resources 9690 0.00 0.00 0.00 2) TOTAL, DEFERRED INFLOWS 0.00 0.00 0.00 0.00	7) Prepaid Expenditures		9330	0.00	0.00	0.00			
10) TOTAL, ASSETS	8) Other Current Assets		9340	0.00	1,620.00	1,620.00			
H. DEFERRED OUTFLOWS OF RESOURCES 1) Deferred Outflows of Resources 9490 0.00 0.00 0.00 0.00 2) TOTAL, DEFERRED OUTFLOWS 0.00 0.00 0.00 I. LIABILITIES 1) Accounts Payable 9500 33,944,838.71 22,457,544.93 56,402,383.64 2) Due to Grantor Governments 9590 0.00 0.00 0.00 3) Due to Other Funds 9610 6,145,987.72 20,292.92 6,166,280.64 4) Current Loans 9640 0.00 0.00 0.00 5) Unearned Revenue 9650 0.00 17,949,662.11 17,949,662.11 6) TOTAL, LIABILITIES 40,090,826.43 40,427,499.96 80,518,326.39 J. DEFERRED INFLOWS OF RESOURCES 1) Deferred Inflows of Resources 9690 0.00 0.00 0.00 2) TOTAL, DEFERRED INFLOWS 0.00 0.00 0.00	9) Lease Receivable		9380	0.00	0.00	0.00			
1) Deferred Outflows of Resources 2) TOTAL, DEFERRED OUTFLOWS 0.00 0.00 0.00 0.00 0.00 0.00 0.00 0.	10) TOTAL, ASSETS			132,715,700.81	107,944,501.38	240,660,202.19			
2) TOTAL, DEFERRED OUTFLOWS 0.00 0.00 0.00 0.00 0.00 0.00 0.00 0	H. DEFERRED OUTFLOWS OF RESOUR	RCES							
I. LIABILITIES 9500 33,944,838.71 22,457,544.93 56,402,383.64 2) Due to Grantor Governments 9590 0.00 0.00 0.00 3) Due to Other Funds 9610 6,145,987.72 20,292.92 6,166,280.64 4) Current Loans 9640 0.00 0.00 0.00 5) Unearned Revenue 9650 0.00 17,949,662.11 17,949,662.11 6) TOTAL, LIABILITIES 40,090,826.43 40,427,499.96 80,518,326.39 J. DEFERRED INFLOWS OF RESOURCES 1) Deferred Inflows of Resources 9690 0.00 0.00 0.00 2) TOTAL, DEFERRED INFLOWS 0.00 0.00 0.00 0.00	1) Deferred Outflows of Resources		9490	0.00	0.00	0.00			
1) Accounts Payable 9500 33,944,838.71 22,457,544.93 56,402,383.64 2) Due to Grantor Governments 9590 0.00 0.00 0.00 3) Due to Other Funds 9610 6,145,987.72 20,292.92 6,166,280.64 4) Current Loans 9640 0.00 0.00 0.00 5) Unearned Revenue 9650 0.00 17,949,662.11 17,949,662.11 6) TOTAL, LIABILITIES 40,090,826.43 40,427,499.96 80,518.326.39 J. DEFERRED INFLOWS OF RESOURCES 1) Deferred Inflows of Resources 9690 0.00 0.00 0.00 2) TOTAL, DEFERRED INFLOWS 0.00 0.00 0.00 0.00	2) TOTAL, DEFERRED OUTFLOWS			0.00	0.00	0.00			
2) Due to Grantor Governments 9590 0.00 0.00 0.00 0.00 3) Due to Other Funds 9610 6,145,987.72 20,292.92 6,166,280.64 4) Current Loans 9640 0.00 0.00 0.00 5) Unearned Revenue 9650 0.00 17,949,662.11 17,949,662.11 6) TOTAL, LIABILITIES 40,090,826.43 40,427,499.96 80,518,326.39 J. DEFERRED INFLOWS OF RESOURCES 1) Deferred Inflows of Resources 9690 0.00 0.00 0.00 2) TOTAL, DEFERRED INFLOWS 0.00 0.00 0.00 0.00	I. LIABILITIES								
3) Due to Other Funds 9610 6,145,987.72 20,292.92 6,166,280.64 4) Current Loans 9640 0.00 0.00 0.00 5) Unearned Revenue 9650 0.00 17,949,662.11 17,949,662.11 6) TOTAL, LIABILITIES 40,090,826.43 40,427,499.96 80,518,326.39 J. DEFERRED INFLOWS OF RESOURCES 1) Deferred Inflows of Resources 9690 0.00 0.00 0.00 2) TOTAL, DEFERRED INFLOWS 0.00 0.00 0.00 0.00	1) Accounts Payable		9500	33,944,838.71	22,457,544.93	56,402,383.64			
4) Current Loans 9640 0.00 0.00 0.00 0.00 5) Unearned Revenue 9650 0.00 17,949,662.11 17,949,662.11 17,949,662.11 40,090,826.43 40,427,499.96 80,518,326.39 40,090,826.43 40,427,499.96 80,518,326.39 J. DEFERRED INFLOWS OF RESOURCES 1) Deferred Inflows of Resources 9690 0.00 0.00 0.00 0.00 2) TOTAL, DEFERRED INFLOWS 0.00 0.00 0.00 0.00	2) Due to Grantor Governments		9590	0.00	0.00	0.00			
5) Unearned Revenue 9650 0.00 17,949,662.11 17,949,662.11 6) TOTAL, LIABILITIES 40,090,826.43 40,427,499.96 80,518,326.39 J. DEFERRED INFLOWS OF RESOURCES 1) Deferred Inflows of Resources 9690 0.00 0.00 0.00 2) TOTAL, DEFERRED INFLOWS 0.00 0.00 0.00	3) Due to Other Funds		9610	6,145,987.72	20,292.92	6,166,280.64			
6) TOTAL, LIABILITIES 40,090,826.43 40,427,499.96 80,518,326.39 J. DEFERRED INFLOWS OF RESOURCES 1) Deferred Inflows of Resources 9690 0.00 0.00 0.00 2) TOTAL, DEFERRED INFLOWS 0.00 0.00 0.00	4) Current Loans		9640	0.00	0.00	0.00			
J. DEFERRED INFLOWS OF RESOURCES 9690 0.00 0.00 0.00 2) TOTAL, DEFERRED INFLOWS 0.00 0.00 0.00	5) Unearned Revenue		9650	0.00	17,949,662.11	17,949,662.11			
1) Deferred Inflows of Resources 9690 0.00 0.00 0.00 2) TOTAL, DEFERRED INFLOWS 0.00 0.00 0.00	6) TOTAL, LIABILITIES			40,090,826.43	40,427,499.96	80,518,326.39			
2) TOTAL, DEFERRED INFLOWS 0.00 0.00	J. DEFERRED INFLOWS OF RESOURC	ES							
	1) Deferred Inflows of Resources		9690	0.00	0.00	0.00			
K. FUND EQUITY	2) TOTAL, DEFERRED INFLOWS			0.00	0.00	0.00			
	K. FUND EQUITY								

			2021-22 Unaudited Actuals						
Description	Resource Codes	Object Codes	Unrestricted (A)	Restricted (B)	Total Fund col. A + B (C)	Unrestricted (D)	Restricted (E)	Total Fund col. D + E (F)	% Diff Column C & F
Ending Fund Balance, June 30 (must agree with line F2) (G9 + H2) - (I6 + J2)			92,624,874.38	67,517,001.42	160,141,875.80				

			202	1-22 Unaudited Actu	als		2022-23 Budget		
Description	Resource Codes	Object Codes	Unrestricted (A)	Restricted (B)	Total Fund col. A + B (C)	Unrestricted (D)	Restricted (E)	Total Fund col. D + E (F)	% Diff Column C & F
LCFF SOURCES									
Principal Apportionment State Aid - Current Year		8011	201,764,733.00	0.00	201,764,733.00	228,537,078.00	0.00	228,537,078.00	13.3%
Education Protection Account State Aid - Current	Year	8012	60,612,339.00	0.00	60,612,339.00	35,272,635.00	0.00	35,272,635.00	-41.8%
State Aid - Prior Years		8019	(202,669.00)	0.00	(202,669.00)	0.00	0.00	0.00	-100.0%
Tax Relief Subventions Homeowners' Exemptions		8021	687,724.33	0.00	687,724.33	677,285.00	0.00	677,285.00	-1.5%
Timber Yield Tax		8022	0.00	0.00	0.00	0.00	0.00	0.00	0.0%
Other Subventions/In-Lieu Taxes		8029	2,285,501.03	0.00	2,285,501.03	1,816,921.00	0.00	1,816,921.00	-20.5%
County & District Taxes Secured Roll Taxes		8041	84,994,077.78	0.00	84,994,077.78	83,243,554.00	0.00	83,243,554.00	-2.1%
Unsecured Roll Taxes		8042	6,225,537.13	0.00	6,225,537.13	8,234,741.00	0.00	8,234,741.00	32.3%
Prior Years' Taxes		8043	(206,221.95)	0.00	(206,221.95)	(327,448.00)	0.00	(327,448.00)	58.8%
Supplemental Taxes		8044	2,465,763.02	0.00	2,465,763.02	1,235,697.00	0.00	1,235,697.00	-49.9%
Education Revenue Augmentation Fund (ERAF)		8045	48,321,558.58	0.00	48,321,558.58	52,199,270.00	0.00	52,199,270.00	8.0%
Community Redevelopment Funds (SB 617/699/1992)		8047	44,022,310.47	0.00	44,022,310.47	26,350,444.00	0.00	26,350,444.00	-40.1%
Penalties and Interest from Delinquent Taxes		8048	0.00	0.00	0.00	0.00	0.00	0.00	0.0%
Miscellaneous Funds (EC 41604) Royalties and Bonuses		8081	0.00	0.00	0.00	0.00	0.00	0.00	0.0%
Other In-Lieu Taxes		8082	0.00	0.00	0.00	0.00	0.00	0.00	0.0%
Less: Non-LCFF (50%) Adjustment		8089	0.00	0.00	0.00	0.00	0.00	0.00	0.0%
Subtotal, LCFF Sources			450,970,653.39	0.00	450,970,653.39	437,240,177.00	0.00	437,240,177.00	-3.0%
LCFF Transfers									
Unrestricted LCFF Transfers - Current Year	0000	8091	0.00		0.00	0.00		0.00	0.0%
All Other LCFF Transfers - Current Year	All Other	8091	0.00	0.00	0.00	0.00	0.00	0.00	0.0%
Transfers to Charter Schools in Lieu of Property	Гахеѕ	8096	(41,042,933.00)	0.00	(41,042,933.00)	(41,138,647.00)	0.00	(41,138,647.00)	0.29
Property Taxes Transfers		8097	0.00	3,120,632.00	3,120,632.00	0.00	3,150,487.00	3,150,487.00	1.09

			2021	-22 Unaudited Actu	als		2022-23 Budget		
Description	Resource Codes	Object Codes	Unrestricted (A)	Restricted (B)	Total Fund col. A + B (C)	Unrestricted (D)	Restricted (E)	Total Fund col. D + E (F)	% Diff Column C & F
LCFF/Revenue Limit Transfers - Prior Years		8099	0.00	0.00	0.00	0.00	0.00	0.00	0.0%
TOTAL, LCFF SOURCES			409,927,720.39	3,120,632.00	413,048,352.39	396,101,530.00	3,150,487.00	399,252,017.00	-3.3%
FEDERAL REVENUE									
Maintenance and Operations		8110	0.00	0.00	0.00	0.00	0.00	0.00	0.0%
Special Education Entitlement		8181	0.00	8,418,738.86	8,418,738.86	0.00	8,957,568.00	8,957,568.00	6.4%
Special Education Discretionary Grants		8182	0.00	844,225.00	844,225.00	0.00	2,653,605.00	2,653,605.00	214.3%
Child Nutrition Programs		8220	0.00	0.00	0.00	0.00	0.00	0.00	0.0%
Donated Food Commodities		8221	0.00	0.00	0.00	0.00	0.00	0.00	0.0%
Forest Reserve Funds		8260	0.00	0.00	0.00	0.00	0.00	0.00	0.0%
Flood Control Funds		8270	0.00	0.00	0.00	0.00	0.00	0.00	0.0%
Wildlife Reserve Funds		8280	0.00	0.00	0.00	0.00	0.00	0.00	0.0%
FEMA		8281	0.00	0.00	0.00	0.00	0.00	0.00	0.0%
Interagency Contracts Between LEAs		8285	0.00	0.00	0.00	0.00	0.00	0.00	0.0%
Pass-Through Revenues from Federal Sources		8287	0.00	0.00	0.00	0.00	0.00	0.00	0.0%
Title I, Part A, Basic	3010	8290		19,460,265.60	19,460,265.60		20,190,457.00	20,190,457.00	3.8%
Title I, Part D, Local Delinquent Programs	3025	8290		0.00	0.00		0.00	0.00	0.0%
Title II, Part A, Supporting Effective Instruction	4035	8290		2,749,771.74	2,749,771.74		1,941,745.00	1,941,745.00	-29.4%
Title III, Part A, Immigrant Student Program	4201	8290		89,275.14	89,275.14		0.00	0.00	-100.0%

		Object Codes	202	1-22 Unaudited Actu	als		2022-23 Budget		
Description	Resource Codes		Unrestricted (A)	Restricted (B)	Total Fund col. A + B (C)	Unrestricted (D)	Restricted (E)	Total Fund col. D + E (F)	% Diff Column C & F
Title III, Part A, English Learner									
Program	4203	8290		1,400,349.14	1,400,349.14		1,394,172.00	1,394,172.00	-0.4%
Public Charter Schools Grant Program (PCSGP)	4610	8290		0.00	0.00		0.00	0.00	0.0%
Other NCLB / Every Student Succeeds Act	3040, 3045, 3060, 3061, 3110, 3150, 3155, 3180, 3182, 4037, 4123, 4124, 4126, 4127, 4128, 5630	8290		9,234,356.15	9,234,356.15		9,985,430.00	9,985,430.00	8.1%
Career and Technical					,		,	, <u>, , , , , , , , , , , , , , , , , , </u>	
Education	3500-3599	8290		389,507.62	389,507.62		514,528.00	514,528.00	32.1%
All Other Federal Revenue	All Other	8290	0.00	79,261,899.13	79,261,899.13	0.00	67,765,246.00	67,765,246.00	-14.5%
TOTAL, FEDERAL REVENUE			0.00	121,848,388.38	121,848,388.38	0.00	113,402,751.00	113,402,751.00	-6.9%
OTHER STATE REVENUE Other State Apportionments									
ROC/P Entitlement Prior Years	6360	8319		0.00	0.00		0.00	0.00	0.0%
Special Education Master Plan Current Year	6500	8311		25,677,647.00	25,677,647.00		27,370,229.00	27,370,229.00	6.6%
Prior Years	6500	8319		(22,635.00)	(22,635.00)		0.00	0.00	-100.0%
All Other State Apportionments - Current Year	All Other	8311	0.00	0.00	0.00	0.00	0.00	0.00	0.0%
All Other State Apportionments - Prior Years	All Other	8319	0.00	0.00	0.00	0.00	0.00	0.00	0.0%
Child Nutrition Programs		8520	0.00	1,116,037.00	1,116,037.00	0.00	0.00	0.00	-100.0%
Mandated Costs Reimbursements		8550	1,383,481.00	0.00	1,383,481.00	1,383,481.00	0.00	1,383,481.00	0.0%
Lottery - Unrestricted and Instructional Material	s	8560	6,113,519.73	2,772,414.57	8,885,934.30	5,635,842.00	2,414,392.00	8,050,234.00	-9.4%
Tax Relief Subventions Restricted Levies - Other									
Homeowners' Exemptions		8575	0.00	0.00	0.00	0.00	0.00	0.00	0.0%
Other Subventions/In-Lieu Taxes		8576	0.00	0.00	0.00	0.00	0.00	0.00	0.0%
Pass-Through Revenues from State Sources		8587	0.00	0.00	0.00	0.00	0.00	0.00	0.0%
After School Education and Safety (ASES)	6010	8590		1,689,767.32	1,689,767.32		0.00	0.00	-100.0%

			202	1-22 Unaudited Actu	als	2022-23 Budget			
Description	Resource Codes	Object Codes	Unrestricted (A)	Restricted (B)	Total Fund col. A + B (C)	Unrestricted (D)	Restricted (E)	Total Fund col. D + E (F)	% Diff Column C & F
Charter School Facility Grant	6030	8590		0.00	0.00		0.00	0.00	0.0%
Drug/Alcohol/Tobacco Funds	6650, 6690, 6695	8590		507,947.37	507,947.37		547,617.00	547,617.00	7.8%
California Clean Energy Jobs Act	6230	8590		0.00	0.00		0.00	0.00	0.0%
Career Technical Education Incentive Grant Program	6387	8590		790,373.71	790,373.71		2,521,353.00	2,521,353.00	219.0%
American Indian Early Childhood Education	7210	8590		0.00	0.00		0.00	0.00	0.0%
Specialized Secondary	7370	8590		59,839.89	59,839.89		0.00	0.00	-100.0%
All Other State Revenue	All Other	8590	10,008,000.00	62,781,792.11	72,789,792.11	10,000,000.00	57,722,471.00	67,722,471.00	-7.0%
TOTAL, OTHER STATE REVENUE			17,505,000.73	95,373,183.97	112,878,184.70	17,019,323.00	90,576,062.00	107,595,385.00	-4.7%

			2021	-22 Unaudited Actua	als		2022-23 Budget		
Description	Resource Codes	Object Codes	Unrestricted (A)	Restricted (B)	Total Fund col. A + B (C)	Unrestricted (D)	Restricted (E)	Total Fund col. D + E (F)	% Diff Column C & F
OTHER LOCAL REVENUE									
Other Local Revenue County and District Taxes									
Other Restricted Levies Secured Roll		8615	0.00	0.00	0.00	0.00	0.00	0.00	0.09
Unsecured Roll		8616	0.00	0.00	0.00	0.00	0.00	0.00	0.09
Prior Years' Taxes		8617	0.00	0.00	0.00	0.00	0.00	0.00	0.09
Supplemental Taxes		8618	0.00	0.00	0.00	0.00	0.00	0.00	0.0%
Non-Ad Valorem Taxes Parcel Taxes		8621	0.00	44,076,220.21	44,076,220.21	0.00	44,100,000.00	44,100,000.00	0.19
Other		8622	0.00	0.00	0.00	0.00	0.00	0.00	0.09
Community Redevelopment Funds Not Subject to LCFF Deduction		8625	0.00	16,814,283.00	16,814,283.00	0.00	12,065,615.00	12,065,615.00	-28.29
Penalties and Interest from Delinquent Non-LCFF Taxes		8629	0.00	0.00	0.00	0.00	0.00	0.00	0.0%
Sales Sale of Equipment/Supplies		8631	0.00	0.00	0.00	0.00	0.00	0.00	0.0%
Sale of Publications		8632	0.00	0.00	0.00	0.00	0.00	0.00	0.09
Food Service Sales		8634	0.00	0.00	0.00	0.00	0.00	0.00	0.09
All Other Sales		8639	0.00	0.00	0.00	0.00	0.00	0.00	0.09
Leases and Rentals		8650	2,744,681.60	0.00	2,744,681.60	1,864,036.00	0.00	1,864,036.00	-32.19
Interest		8660	1,132,736.45	2.36	1,132,738.81	1,000,000.00	0.00	1,000,000.00	-11.79
Net Increase (Decrease) in the Fair Value of Investments		8662	13,683.30	0.00	13,683.30	0.00	0.00	0.00	-100.09
Fees and Contracts Adult Education Fees		8671	0.00	0.00	0.00	0.00	0.00	0.00	0.0%
Non-Resident Students		8672	0.00	0.00	0.00	0.00	0.00	0.00	0.09
Transportation Fees From Individuals		8675	0.00	0.00	0.00	0.00	0.00	0.00	0.09
Interagency Services		8677	1,257,248.00	0.00	1,257,248.00	1,302,036.00	0.00	1,302,036.00	3.6%
Mitigation/Developer Fees		8681	0.00	0.00	0.00	0.00	0.00	0.00	0.09
All Other Fees and Contracts		8689	0.00	66,395.82	66,395.82	0.00	557,667.00	557,667.00	739.99
Other Local Revenue Plus: Misc Funds Non-LCFF									

			2021	-22 Unaudited Actu	als		2022-23 Budget		
Description	Resource Codes	Object Codes	Unrestricted (A)	Restricted (B)	Total Fund col. A + B (C)	Unrestricted (D)	Restricted (E)	Total Fund col. D + E (F)	% Diff Column C & F
(50%) Adjustment		8691	0.00	0.00	0.00	0.00	0.00	0.00	0.0%
Pass-Through Revenues From									
Local Sources		8697	0.00	0.00	0.00	0.00	0.00	0.00	0.0%
All Other Local Revenue		8699	1,925,623.09	29,084,311.09	31,009,934.18	1,639,982.00	18,829,594.00	20,469,576.00	-34.0%
Tuition		8710	0.00	0.00	0.00	0.00	0.00	0.00	0.0%
All Other Transfers In		8781-8783	0.00	0.00	0.00	0.00	0.00	0.00	0.0%
Transfers of Apportionments Special Education SELPA Transfers									
From Districts or Charter Schools	6500	8791		0.00	0.00		0.00	0.00	0.0%
From County Offices	6500	8792		0.00	0.00		0.00	0.00	0.0%
From JPAs	6500	8793		0.00	0.00		0.00	0.00	0.0%
ROC/P Transfers From Districts or Charter Schools	6360	8791		0.00	0.00		0.00	0.00	0.0%
From County Offices	6360	8792		0.00	0.00		0.00	0.00	0.0%
From JPAs	6360	8793		0.00	0.00		0.00	0.00	0.0%
Other Transfers of Apportionments From Districts or Charter Schools	All Other	8791	0.00	0.00	0.00	0.00	0.00	0.00	0.0%
From County Offices	All Other	8792	0.00	0.00	0.00	0.00	0.00	0.00	0.0%
From JPAs	All Other	8793	0.00	0.00	0.00	0.00	0.00	0.00	0.0%
All Other Transfers In from All Others		8799	0.00	0.00	0.00	0.00	0.00	0.00	0.0%
TOTAL, OTHER LOCAL REVENUE			7,073,972.44	90,041,212.48	97,115,184.92	5,806,054.00	75,552,876.00	81,358,930.00	-16.2%
TOTAL, REVENUES			434,506,693.56	310,383,416.83	744,890,110.39	418,926,907.00	282,682,176.00	701,609,083.00	-5.8%

		202	1-22 Unaudited Actu	als		2022-23 Budget		
Description Res	Object ource Codes Codes	Unrestricted (A)	Restricted (B)	Total Fund col. A + B (C)	Unrestricted (D)	Restricted (E)	Total Fund col. D + E (F)	% Diff Column C & F
CERTIFICATED SALARIES								
Certificated Teachers' Salaries	1100	114,646,041.19	77,446,165.13	192,092,206.32	122,118,097.00	70,066,632.00	192,184,729.00	0.0%
Certificated Pupil Support Salaries	1200	5,400,474.82	13,693,876.13	19,094,350.95	6,147,818.00	14,206,943.00	20,354,761.00	6.6%
Certificated Supervisors' and Administrators' Salaries	1300	19,751,395.92	5,454,562.63	25,205,958.55	20,909,608.00	3,441,211.00	24,350,819.00	-3.4%
Other Certificated Salaries	1900	278,586.35	8,000.00	286,586.35	167,974.00	170,809.00	338,783.00	18.2%
TOTAL, CERTIFICATED SALARIES		140,076,498.28	96,602,603.89	236,679,102.17	149,343,497.00	87,885,595.00	237,229,092.00	0.2%
CLASSIFIED SALARIES								
Classified Instructional Salaries	2100	112,990.76	18,600,733.84	18,713,724.60	81,678.00	18,765,282.00	18,846,960.00	0.7%
Classified Support Salaries	2200	19,757,172.62	16,900,576.92	36,657,749.54	16,581,454.00	15,962,307.00	32,543,761.00	-11.2%
Classified Supervisors' and Administrators' Salaries	2300	18,360,533.51	15,333,622.50	33,694,156.01	19,005,990.00	12,746,353.00	31,752,343.00	-5.8%
Clerical, Technical and Office Salaries	2400	14,499,937.04	8,101,616.86	22,601,553.90	15,024,325.00	6,984,561.00	22,008,886.00	-2.6%
Other Classified Salaries	2900	966,723.93	629,472.83	1,596,196.76	1,060,835.00	325,162.00	1,385,997.00	-13.2%
TOTAL, CLASSIFIED SALARIES		53,697,357.86	59,566,022.9 <u>5</u>	113,263,380.81	51,754,282.00	54,783,665.00	106,537,947.00	-5.9%
EMPLOYEE BENEFITS								
STRS	3101-3102	22,802,542.57	38,525,935.46	61,328,478.03	27,983,402.00	41,311,325.00	69,294,727.00	13.0%
PERS	3201-3202	10,098,511.41	10,959,159.37	21,057,670.78	12,451,925.00	13,606,129.00	26,058,054.00	23.7%
OASDI/Medicare/Alternative	3301-3302	6,033,423.05	5,929,295.35	11,962,718.40	6,781,945.00	6,009,175.00	12,791,120.00	6.9%
Health and Welfare Benefits	3401-3402	37,426,603.32	27,382,620.37	64,809,223.69	40,816,703.00	30,528,376.00	71,345,079.00	10.1%
Unemployment Insurance	3501-3502	1,863,863.07	1,324,233.99	3,188,097.06	1,862,615.00	1,260,258.00	3,122,873.00	-2.0%
Workers' Compensation	3601-3602	6,170,331.73	4,984,974.19	11,155,305.92	7,189,394.00	5,108,225.00	12,297,619.00	10.2%
OPEB, Allocated	3701-3702	0.00	0.00	0.00	12,072.00	3,671.00	15,743.00	New
OPEB, Active Employees	3751-3752	0.00	0.00	0.00	0.00	0.00	0.00	0.0%
Other Employee Benefits	3901-3902	1,438,494.17	1,263,060.77	2,701,554.94	1,348,816.00	1,281,147.00	2,629,963.00	-2.7%
TOTAL, EMPLOYEE BENEFITS		85,833,769.32	90,369,279.50	176,203,048.82	98,446,872.00	99,108,306.00	197,555,178.00	12.1%
BOOKS AND SUPPLIES								
Approved Textbooks and Core Curricula Materials	4100	4,399,174.63	2,596,258.77	6,995,433.40	5,639,000.00	2,033,307.00	7,672,307.00	9.7%
Books and Other Reference Materials	4200	215,451.65	1,113,601.72	1,329,053.37	182,542.00	1,216,794.00	1,399,336.00	5.3%
Materials and Supplies	4300	4,115,889.59	13,662,874.11	17,778,763.70	8,807,492.00	14,396,020.00	23,203,512.00	30.5%

		2021	-22 Unaudited Actua	als		2022-23 Budget		
Description Res	Object source Codes Codes	Unrestricted (A)	Restricted (B)	Total Fund col. A + B (C)	Unrestricted (D)	Restricted (E)	Total Fund col. D + E (F)	% Diff Column C & F
Noncapitalized Equipment	4400	6,971,215.68	6,461,686.59	13,432,902.27	6,316,676.00	17,976,938.00	24,293,614.00	80.9%
Food	4700	0.00	0.00	0.00	0.00	0.00	0.00	0.0%
TOTAL, BOOKS AND SUPPLIES		15,701,731.55	23,834,421.19	39,536,152.74	20,945,710.00	35,623,059.00	56,568,769.00	43.1%
SERVICES AND OTHER OPERATING EXPENDITUR	ES							
Subagreements for Services	5100	0.00	11,744,654.59	11,744,654.59	0.00	10,401,740.00	10,401,740.00	-11.4%
Travel and Conferences	5200	147,050.99	412,586.54	559,637.53	299,257.00	525,498.00	824,755.00	47.4%
Dues and Memberships	5300	478,293.28	183,451.04	661,744.32	235,400.00	36,588.00	271,988.00	-58.9%
Insurance	5400 - 5450	0.00	0.00	0.00	0.00	0.00	0.00	0.0%
Operations and Housekeeping Services	5500	11,896,380.82	85,297.58	11,981,678.40	9,820,314.00	80,000.00	9,900,314.00	-17.4%
Rentals, Leases, Repairs, and Noncapitalized Improvements	5600	866,864.34	4,231,940.02	5,098,804.36	799,121.00	2,969,541.00	3,768,662.00	-26.1%
Transfers of Direct Costs	5710	(11,740,657.40)	11,740,657.40	0.00	(11,097,626.00)	11,097,626.00	0.00	0.0%
Transfers of Direct Costs - Interfund	5750	(930,703.53)	404,058.00	(526,645.53)	(1,021,078.00)	(8,500.00)	(1,029,578.00)	95.5%
Professional/Consulting Services and Operating Expenditures	5800	27,585,710.28	61,424,943.42	89,010,653.70	29,494,428.00	79,323,069.00	108,817,497.00	22.3%
Communications	5900	2,523,791.05	20,191.85	2,543,982.90	229,343.00	17,570.00	246,913.00	-90.3%
TOTAL, SERVICES AND OTHER OPERATING EXPENDITURES		30,826,729.83	90,247,780.44	121,074,510.27	28,759,159.00	104,443,132.00	133,202,291.00	10.0%

	•		2021	1-22 Unaudited Actu	als	2022-23 Budget			
Description	Resource Codes	Object Codes	Unrestricted (A)	Restricted (B)	Total Fund col. A + B (C)	Unrestricted (D)	Restricted (E)	Total Fund col. D + E (F)	% Diff Column C & F
CAPITAL OUTLAY									
Land		6100	0.00	0.00	0.00	0.00	0.00	0.00	0.0%
Land Improvements		6170	0.00	0.00	0.00	0.00	0.00	0.00	
Buildings and Improvements of Buildings		6200	22,180.50	0.00	22,180.50	21,655.00	0.00	21,655.00	
Books and Media for New School Libraries or Major Expansion of School Libraries		6300	0.00	0.00	0.00	0.00	0.00	0.00	0.0%
Equipment		6400	363,980.39	776,188.94	1,140,169.33	127,000.00	252,974.00	379,974.00	-66.7%
Equipment Replacement		6500	0.00	0.00	0.00	0.00	0.00	0.00	0.0%
Lease Assets		6600	0.00	0.00	0.00	0.00	0.00	0.00	0.0%
TOTAL, CAPITAL OUTLAY			386,160.89	776,188.94	1,162,349.83	148,655.00	252,974.00	401,629.00	-65.4%
OTHER OUTGO (excluding Transfers of Indirec	t Costs)								
Tuition Tuition for Instruction Under Interdistrict Attendance Agreements		7110	0.00	0.00	0.00	0.00	0.00	0.00	0.0%
State Special Schools		7130	59,104.00	0.00	59.104.00	0.00	0.00	0.00	
Tuition, Excess Costs, and/or Deficit Payments Payments to Districts or Charter Schools		7141	0.00	0.00	0.00	0.00	0.00	0.00	
Payments to County Offices		7142	19,511.00	0.00	19,511.00	10,719.00	0.00	10,719.00	-45.19
Payments to JPAs		7143	0.00	0.00	0.00	0.00	0.00	0.00	0.09
Transfers of Pass-Through Revenues To Districts or Charter Schools		7211	0.00	0.00	0.00	0.00	0.00	0.00	0.0%
To County Offices		7212	0.00	0.00	0.00	0.00	0.00	0.00	0.09
To JPAs		7213	0.00	0.00	0.00	0.00	0.00	0.00	0.0%
Special Education SELPA Transfers of Apportion To Districts or Charter Schools	nments 6500	7221		0.00	0.00		0.00	0.00	0.0%
To County Offices	6500	7222		0.00	0.00		0.00	0.00	0.09
To JPAs	6500	7223		0.00	0.00		0.00	0.00	0.09
ROC/P Transfers of Apportionments To Districts or Charter Schools	6360	7221		0.00	0.00		0.00	0.00	0.09
To County Offices	6360	7222		0.00	0.00		0.00	0.00	0.00
To JPAs	6360	7223		0.00	0.00		0.00	0.00	0.00
Other Transfers of Apportionments	All Other	7221-7223	0.00	0.00	0.00	0.00	0.00	0.00	0.0

		2021	-22 Unaudited Actua	ıls		2022-23 Budget		
Description Resource Codes	Object Codes	Unrestricted (A)	Restricted (B)	Total Fund col. A + B (C)	Unrestricted (D)	Restricted (E)	Total Fund col. D + E (F)	% Diff Column C & F
All Other Transfers	7281-7283	0.00	5,522,596.93	5,522,596.93	0.00	7,002,644.00	7,002,644.00	26.8%
All Other Transfers Out to All Others	7299	0.00	0.00	0.00	0.00	0.00	0.00	0.0%
Debt Service Debt Service - Interest	7438	392,319.21	0.00	392,319.21	210,560.00	0.00	210,560.00	-46.3%
Other Debt Service - Principal	7439	5,696,880.04	0.00	5,696,880.04	5,774,874.00	0.00	5,774,874.00	1.4%
TOTAL, OTHER OUTGO (excluding Transfers of Indirect Costs)		6,167,814.25	5,522,596.93	11,690,411.18	5,996,153.00	7,002,644.00	12,998,797.00	11.2%
OTHER OUTGO - TRANSFERS OF INDIRECT COSTS								
Transfers of Indirect Costs	7310	(9,628,034.25)	9,628,034.25	0.00	(6,665,116.00)	6,665,116.00	0.00	0.0%
Transfers of Indirect Costs - Interfund	7350	(1,229,860.71)	0.00	(1,229,860.71)	(1,271,222.00)	0.00	(1,271,222.00)	3.4%
TOTAL, OTHER OUTGO - TRANSFERS OF INDIRECT COSTS		(10,857,894.96)	9,628,034.25	(1,229,860.71)	(7,936,338.00)	6,665,116.00	(1,271,222.00)	3.4%
TOTAL, EXPENDITURES		321,832,167.02	376,546,928.09	698,379,095.11	347,457,990.00	395,764,491.00	743,222,481.00	6.4%

			2021	-22 Unaudited Actu	als		2022-23 Budget		
Description	Resource Codes	Object Codes	Unrestricted (A)	Restricted (B)	Total Fund col. A + B (C)	Unrestricted (D)	Restricted (E)	Total Fund col. D + E (F)	% Diff Column C & F
INTERFUND TRANSFERS									
INTERFUND TRANSFERS IN									
From: Special Reserve Fund		8912	0.00	0.00	0.00	0.00	0.00	0.00	0.0%
From: Bond Interest and Redemption Fund		8914	0.00	0.00	0.00	0.00	0.00	0.00	0.0%
Other Authorized Interfund Transfers In		8919	0.00	0.00	0.00	0.00	0.00	0.00	0.0%
(a) TOTAL, INTERFUND TRANSFERS IN			0.00	0.00	0.00	0.00	0.00	0.00	0.0%
INTERFUND TRANSFERS OUT									
To: Child Development Fund		7611	313,811.18	165,083.52	478,894.70	0.00	0.00	0.00	-100.0%
To: Special Reserve Fund		7612	0.00	0.00	0.00	0.00	0.00	0.00	0.0%
To: State School Building Fund/ County School Facilities Fund		7613	0.00	0.00	0.00	0.00	0.00	0.00	0.0%
To: Cafeteria Fund		7616	0.00	0.00	0.00	0.00	0.00	0.00	0.0%
Other Authorized Interfund Transfers Out		7619	5,000,000.00	0.00	5,000,000.00	3,000,000.00	0.00	3,000,000.00	-40.0%
(b) TOTAL, INTERFUND TRANSFERS OUT			5,313,811.18	165,083.52	5,478,894.70	3,000,000.00	0.00	3,000,000.00	-45.2%
OTHER SOURCES/USES									
SOURCES									
State Apportionments Emergency Apportionments		8931	0.00	0.00	0.00	0.00	0.00	0.00	0.0%
Proceeds									
Proceeds from Disposal of Capital Assets		8953	12,566.95	0.00	12,566.95	15,000.00	0.00	15,000.00	19.4%
Other Sources									
Transfers from Funds of Lapsed/Reorganized LEAs		8965	0.00	0.00	0.00	0.00	0.00	0.00	0.0%
Long-Term Debt Proceeds Proceeds from Certificates									
of Participation		8971	0.00	0.00	0.00	0.00	0.00	0.00	0.0%
Proceeds from Leases		8972	45,853.60	0.00	45,853.60	0.00	0.00	0.00	-100.0%
Proceeds from Lease Revenue Bonds		8973	0.00	0.00	0.00	0.00	0.00	0.00	0.0%
All Other Financing Sources		8979	0.00	0.00	0.00	0.00	0.00	0.00	0.0%

			2021	-22 Unaudited Actua	als		2022-23 Budget		
Description Re	esource Codes	Object Codes	Unrestricted (A)	Restricted (B)	Total Fund col. A + B (C)	Unrestricted (D)	Restricted (E)	Total Fund col. D + E (F)	% Diff Column C & F
(c) TOTAL, SOURCES			58,420.55	0.00	58,420.55	15,000.00	0.00	15,000.00	-74.3%
USES									
Transfers of Funds from Lapsed/Reorganized LEAs		7651	0.00	0.00	0.00	0.00	0.00	0.00	0.0%
All Other Financing Uses		7699	0.00	0.00	0.00	0.00	0.00	0.00	0.0%
(d) TOTAL, USES			0.00	0.00	0.00	0.00	0.00	0.00	0.0%
CONTRIBUTIONS									
Contributions from Unrestricted Revenues		8980	(85,952,448.08)	85,952,448.08	0.00	(95,772,329.00)	95,772,329.00	0.00	0.0%
Contributions from Restricted Revenues		8990	5,029,974.30	(5,029,974.30)	0.00	0.00	0.00	0.00	0.0%
(e) TOTAL, CONTRIBUTIONS			(80,922,473.78)	80,922,473.78	0.00	(95,772,329.00)	95,772,329.00	0.00	0.0%
TOTAL, OTHER FINANCING SOURCES/USES									
(a - b + c - d + e)			(86,177,864.41)	80,757,390.26	(5,420,474.15)	(98,757,329.00)	95,772,329.00	(2,985,000.00)	-44.9%

			2021	I-22 Unaudited Actu	als		2022-23 Budget		
Description	Function Codes	Object Codes	Unrestricted (A)	Restricted (B)	Total Fund col. A + B (C)	Unrestricted (D)	Restricted (E)	Total Fund col. D + E (F)	% Diff Column C & F
A. REVENUES									
1) LCFF Sources		8010-8099	409,927,720.39	3,120,632.00	413,048,352.39	396,101,530.00	3,150,487.00	399,252,017.00	-3.3%
2) Federal Revenue		8100-8299	0.00	121,848,388.38	121,848,388.38	0.00	113,402,751.00	113,402,751.00	-6.9%
3) Other State Revenue		8300-8599	17,505,000.73	95,373,183.97	112,878,184.70	17,019,323.00	90,576,062.00	107,595,385.00	-4.7%
4) Other Local Revenue		8600-8799	7,073,972.44	90,041,212.48	97,115, <u>184.92</u>	5,806,054.00	75,552,876.00	81,358,930.00	-16.2%
5) TOTAL, REVENUES			434,506,693.56	310,383,416.83	744,890,110.39	418,926,907.00	282,682,176.00	701,609,083.00	-5.8%
B. EXPENDITURES (Objects 1000-7999)									
1) Instruction	1000-1999		169,669,431.12	235,321,447.38	404,990,878.50	188,252,622.00	239,922,544.00	428,175,166.00	5.7%
2) Instruction - Related Services	2000-2999		65,150,005.85	54,776,177.22	119,926,183.07	77,379,933.00	55,727,917.00	133,107,850.00	11.0%
3) Pupil Services	3000-3999		23,773,111.45	22,729,025.94	46,502,137.39	25,694,889.00	21,530,846.00	47,225,735.00	1.6%
4) Ancillary Services	4000-4999		2,001,785.38	13,485,081.51	15,486,866.89	188,484.00	15,359,548.00	15,548,032.00	0.4%
5) Community Services	5000-5999		303,595.39	0.00	303,595.39	207,104.00	0.00	207,104.00	-31.8%
6) Enterprise	6000-6999		0.00	66,554.06	66,554.06	0.00	0.00	0.00	-100.0%
7) General Administration	7000-7999		18,654,606.33	22,450,145.44	41,104,751.77	22,711,650.00	30,785,781.00	53,497,431.00	30.1%
8) Plant Services	8000-8999		36,111,817.25	22,195,899.61	58,307,716.86	27,027,155.00	25,435,211.00	52,462,366.00	-10.0%
9) Other Outgo	9000-9999	Except 7600-7699	6,167,814.25	5,522,596.93	11,690,411.18	5,996,153.00	7,002,644.00	12,998,797.00	11.2%
10) TOTAL, EXPENDITURES			321,832,167.02	376,546,928.09	698,379,095.11	347,457,990.00	395,764,491.00	743,222,481.00	6.4%
C. EXCESS (DEFICIENCY) OF REVENUES OVER EXPENDITURES BEFORE OTHER FINANCING SOURCES AND USES (A5 - B1)	0)		112,674,526.54	(66,163,511.26)	46,511,015.28	71,468,917.00	(113,082,315.00)	(41,613,398.00)	-189.5%
D. OTHER FINANCING SOURCES/USES									
Interfund Transfers a) Transfers In		8900-8929	0.00	0.00	0.00	0.00	0.00	0.00	0.0%
b) Transfers Out		7600-7629	5,313,811.18	165,083.52	5,478,894.70	3,000,000.00	0.00	3,000,000.00	-45.2%
2) Other Sources/Uses a) Sources		8930-8979	58,420.55	0.00	58,420.55	15.000.00	0.00	15,000.00	-74.3%
b) Uses		7630-7699	0.00	0.00	0.00	0.00	0.00	0.00	
3) Contributions		8980-8999	(80,922,473.78)	80,922,473.78	0.00	(95,772,329.00)	95,772,329.00	0.00	0.07
4) TOTAL, OTHER FINANCING SOURCES/U	SES	3000 0000	(86,177,864.41)	80,757,390.26	(5,420,474.15)	(98,757,329.00)	95,772,329.00	(2,985,000.00)	

			2021	-22 Unaudited Act	uals		2022-23 Budget		
Description	Function Codes	Object Codes	Unrestricted (A)	Restricted (B)	Total Fund col. A + B (C)	Unrestricted (D)	Restricted (E)	Total Fund col. D + E (F)	% Diff Column C & F
E. NET INCREASE (DECREASE) IN FUND BALANCE (C + D4)			26,496,662.13	14,593,879.00	41,090,541.13	(27,288,412.00)	(17,309,986.00)	(44,598,398.00)) -208.5%
F. FUND BALANCE, RESERVES									
Beginning Fund Balance As of July 1 - Unaudited		9791	60,443,968.25	52,920,200.71	113,364,168.96	92,624,874.38	67,517,001.42	160,141,875.80	41.3%
b) Audit Adjustments		9793	5,684,244.00	0.00	5,684,244.00	0.00	0.00	0.00	-100.0%
c) As of July 1 - Audited (F1a + F1b)			66,128,212.25	52,920,200.71	119,048,412.96	92,624,874.38	67,517,001.42	160,141,875.80	34.5%
d) Other Restatements		9795	0.00	2,921.71	2,921.71	0.00	0.00	0.00	-100.0%
e) Adjusted Beginning Balance (F1c + F1d)			66,128,212.25	52,923,122.42	119,051,334.67	92,624,874.38	67,517,001.42	160,141,875.80	34.5%
2) Ending Balance, June 30 (E + F1e)			92,624,874.38	67,517,001.42	160,141,875.80	65,336,462.38	50,207,015.42	115,543,477.80	
Components of Ending Fund Balance a) Nonspendable			32,024,014.00	, ,					
Revolving Cash		9711	150,000.00	0.00	150,000.00	150,000.00	0.00	150,000.00	0.0%
Stores		9712	0.00	0.00	0.00	0.00	0.00	0.00	0.0%
Prepaid Items		9713	0.00	0.00	0.00	0.00	0.00	0.00	0.0%
All Others		9719	0.00	0.00	0.00	0.00	0.00	0.00	0.0%
b) Restricted		9740	0.00	67,517,001.42	67,517,001.42	0.00	51,417,716.66	51,417,716.66	-23.8%
c) Committed Stabilization Arrangements		9750	0.00	0.00	0.00	0.00	0.00	0.00	0.0%
Other Commitments (by Resource/Object)		9760	0.00	0.00	0.00	0.00	0.00	0.00	0.0%
d) Assigned									
Other Assignments (by Resource/Object) Resource 0040 Enrollment Stabilization	0000	9780 9780	35,642,121.63 3,000,000.00	0.00	35,642,121.63 3,000,000.00	20,942,039.00	0.00	20,942,039.00	-41.2%
Measure G1 2017-18 Contribution	0000	9780	4,994,715.00		4,994,715.00				
Resource 0006 S & C Carryover	0000	9780	17,057,450.71		17,057,450.71				
Resource 9960 Stale Dated Warrants	0000	9780	581,955.92		581,955.92				
Resource 0041 AB1840	0000	9780	10,008,000.00		10,008,000.00				
Resource 0006 S & C Carryover	0000	9780				4,439,324.00		4,439,324.00	_
Resource 0040 Enrollment Stabilization	0000	9780				1,500,000.00		1,500,000.00	4
Resource 0041 AB1840 Final Allocation	0000	9780				10,008,000.00		10,008,000.00	
Measure G 2017-18 Contribution	0000	9780				4,994,715.00		4,994,715.00	
e) Unassigned/Unappropriated									
Reserve for Economic Uncertainties		9789	20,789,411.25	0.00	20,789,411.25	22,207,124.43	0.00	22,207,124.43	6.8%
Unassigned/Unappropriated Amount		9790	36,043,341.50	0.00	36,043,341.50	22,037,298.95	(1,210,701.24)	20,826,597.71	-42.29

Unaudited Actuals General Fund Exhibit: Restricted Balance Detail

01 61259 0000000 Form 01

Printed: 9/8/2022 11:12 PM

Resource	Description	2021-22 Unaudited Actuals	2022-23 Budget
2600	Expanded Learning Opportunities Program	6,449,046.62	1,117,952.62
6266	Educator Effectiveness, FY 2021-22	7,946,762.98	5,574,909.98
6300	Lottery: Instructional Materials	1,274,755.55	1,274,755.55
6536	Special Ed: Dispute Prevention and Dispute Resolution	676,666.38	676,666.38
6537	Special Ed: Learning Recovery Support	2,623,323.51	1,204,091.51
6547	Special Education Early Intervention Preschool Grant	1,292,564.29	329,600.29
7028	Child Nutrition: Kitchen Infrastructure Upgrade Funds	826,909.00	826,909.00
7029	Child Nutrition: Food Service Staff Training Funds	289,128.00	289,128.00
7085	Learning Communities for School Success Program	632,632.16	406,547.16
7311	Classified School Employee Professional Development Block Grant	169,930.30	69,930.30
7412	A-G Access/Success Grant	1,695,177.00	1,695,177.00
7413	A-G Learning Loss Mitigation Grant	635,515.00	635,515.00
7425	Expanded Learning Opportunities (ELO) Grant	2,500,968.76	0.00
7426	Expanded Learning Opportunities (ELO) Grant: Paraprofessional Sta	1,481,190.00	218,950.00
8210	Student Activity Funds	746,271.72	746,271.72
9010	Other Restricted Local	38,276,160.15	36,351,312.15
Total, Restric	eted Balance	67,517,001.42	51,417,716.66

FORM 11 ADULT EDUCATION FUND

Description	Resource Codes	Object Codes	2021-22 Unaudited Actuals	2022-23 Budget	Percent Difference
A. REVENUES					
1) LCFF Sources		8010-8099	0.00	0.00	0.0%
2) Federal Revenue		8100-8299	186,609.00	222,972.00	19.5%
3) Other State Revenue		8300-8599	2,682,015.44	2,770,215.00	3.3%
4) Other Local Revenue		8600-8799	45,940.25	67,000.00	45.8%
5) TOTAL, REVENUES			2,914,564.69	3,060,187.00	5.0%
B. EXPENDITURES					
1) Certificated Salaries		1000-1999	1,489,233.96	1,718,212.00	15.4%
2) Classified Salaries		2000-2999	302,450.54	331,484.00	9.6%
3) Employee Benefits		3000-3999	879,465.12	1,141,136.00	29.8%
4) Books and Supplies		4000-4999	88,703.57	42,000.00	-52.7%
5) Services and Other Operating Expenditures		5000-5999	302,223.96	226,190.00	-25.2%
6) Capital Outlay		6000-6999	24,738.57	0.00	-100.0%
Other Outgo (excluding Transfers of Indirect Costs)		7100-7299, 7400-7499	0.00	0.00	0.0%
8) Other Outgo - Transfers of Indirect Costs		7300-7399	111,669.73	128,526.00	15.1%
9) TOTAL, EXPENDITURES			3,198,485.45	3,587,548.00	12.2%
C. EXCESS (DEFICIENCY) OF REVENUES OVER EXPENDITURES BEFORE OTHER					
FINANCING SOURCES AND USES (A5 - B9)			(283,920.76)	(527,361.00)	85.7%
D. OTHER FINANCING SOURCES/USES					
1) Interfund Transfers a) Transfers In		8900-8929	0.00	0.00	0.0%
b) Transfers Out		7600-7629	0.00	0.00	0.0%
Other Sources/Uses a) Sources		8930-8979	0.00	0.00	0.0%
b) Uses		7630-7699	0.00	0.00	0.0%
3) Contributions		8980-8999	0.00	0.00	0.0%
4) TOTAL, OTHER FINANCING SOURCES/USES			0.00	0.00	0.0%

Description	Resource Codes	Object Codes	2021-22 Unaudited Actuals	2022-23 Budget	Percent Difference
E. NET INCREASE (DECREASE) IN FUND BALANCE (C + D4)			(283,920.76)	(527,361.00)	85.7%
F. FUND BALANCE, RESERVES					
1) Beginning Fund Balance a) As of July 1 - Unaudited		9791	1,602,237.20	1,326,154.44	-17.2%
b) Audit Adjustments		9793	7,838.00	0.00	-100.0%
c) As of July 1 - Audited (F1a + F1b)			1,610,075.20	1,326,154.44	-17.6%
d) Other Restatements		9795	0.00	0.00	0.0%
e) Adjusted Beginning Balance (F1c + F1d)			1,610,075.20	1,326,154.44	-17.6%
Ending Balance, June 30 (E + F1e) Components of Ending Fund Balance			1,326,154.44	798,793.44	-39.8%
a) Nonspendable Revolving Cash		9711	0.00	0.00	0.0%
Stores		9712	0.00	0.00	0.0%
Prepaid Items		9713	0.00	0.00	0.0%
All Others		9719	0.00	0.00	0.0%
b) Restricted		9740	1,326,154.44	798,793.44	-39.8%
c) Committed					
Stabilization Arrangements		9750	0.00	0.00	0.0%
Other Commitments		9760	0.00	0.00	0.0%
d) Assigned Other Assignments		9780	0.00	0.00	0.0%
e) Unassigned/Unappropriated					
Reserve for Economic Uncertainties		9789	0.00	0.00	0.0%
Unassigned/Unappropriated Amount		9790	0.00	0.00	0.0%

Description	Resource Codes	Object Codes	2021-22 Unaudited Actuals	2022-23 Budget	Percent Difference
G. ASSETS	Resource Godes	Object Godes	Olludulica Actuals	Buuget	Difference
1) Cash		9110	779 427 20		
a) in County Treasury			778,127.29		
The state of	У	9111	4,980.01		
b) in Banks		9120	0.00		
c) in Revolving Cash Account		9130	0.00		
d) with Fiscal Agent/Trustee		9135	0.00		
e) Collections Awaiting Deposit		9140	0.00		
2) Investments		9150	0.00		
3) Accounts Receivable		9200	1,211.36		
4) Due from Grantor Government		9290	677,252.25		
5) Due from Other Funds		9310	108.46		
6) Stores		9320	0.00		
7) Prepaid Expenditures		9330	0.00		
8) Other Current Assets		9340	0.00		
9) Lease Receivable		9380	0.00		
10) TOTAL, ASSETS			1,461,679.37		
H. DEFERRED OUTFLOWS OF RESOURCES					
1) Deferred Outflows of Resources		9490	0.00		
2) TOTAL, DEFERRED OUTFLOWS			0.00		
I. LIABILITIES					
1) Accounts Payable		9500	103,861.14		
2) Due to Grantor Governments		9590	0.00		
3) Due to Other Funds		9610	31,663.79		
4) Current Loans		9640			
5) Unearned Revenue		9650	0.00		
6) TOTAL, LIABILITIES			135,524.93		
J. DEFERRED INFLOWS OF RESOURCES					
1) Deferred Inflows of Resources		9690	0.00		
2) TOTAL, DEFERRED INFLOWS			0.00		
K. FUND EQUITY					
Ending Fund Balance, June 30					
(must agree with line F2) (G10 + H2) - (I7 + J2)			1,326,154.44		

Description	Resource Codes	Object Codes	2021-22 Unaudited Actuals	2022-23 Budget	Percent Difference
LCFF SOURCES					
LCFF Transfers					
LCFF Transfers - Current Year		8091	0.00	0.00	0.0%
LCFF/Revenue Limit Transfers - Prior Years		8099	0.00	0.00	0.0%
TOTAL, LCFF SOURCES			0.00	0.00	0.0%
FEDERAL REVENUE					
Interagency Contracts Between LEAs		8285	0.00	0.00	0.0%
Pass-Through Revenues from Federal Sources		8287	0.00	0.00	0.0%
Career and Technical Education	3500-3599	8290	0.00	0.00	0.0%
All Other Federal Revenue	All Other	8290	186,609.00	222,972.00	19.5%
TOTAL, FEDERAL REVENUE			186,609.00	222,972.00	19.5%
OTHER STATE REVENUE					
Other State Apportionments					
All Other State Apportionments - Current Year		8311	0.00	0.00	0.0%
All Other State Apportionments - Prior Years		8319	0.00	0.00	0.0%
Pass-Through Revenues from State Sources		8587	0.00	0.00	0.0%
Adult Education Program	6391	8590	2,530,216.44	2,672,168.00	5.6%
All Other State Revenue	All Other	8590	151,799.00	98,047.00	-35.4%
TOTAL, OTHER STATE REVENUE			2,682,015.44	2,770,215.00	3.3%

Description	Resource Codes	Object Codes	2021-22 Unaudited Actuals	2022-23 Budget	Percent Difference
OTHER LOCAL REVENUE					
Other Local Revenue					
Sales Sale of Equipment/Supplies		8631	0.00	0.00	0.0%
Leases and Rentals		8650	0.00	0.00	0.0%
Interest		8660	7,169.24	7,000.00	-2.4%
Net Increase (Decrease) in the Fair Value of Investments		8662	(2,857.99)	0.00	-100.0%
Fees and Contracts Adult Education Fees		8671	0.00	0.00	0.0%
Interagency Services		8677	0.00	0.00	0.0%
Other Local Revenue					
All Other Local Revenue		8699	41,629.00	60,000.00	44.1%
Tuition		8710	0.00	0.00	0.0%
TOTAL, OTHER LOCAL REVENUE			45,940.25	67,000.00	45.8%
TOTAL, REVENUES			2,914,564.69	3,060,187.00	5.0%

			2021-22	2022-23	Percent
Description	Resource Codes	Object Codes	Unaudited Actuals	Budget	Difference
CERTIFICATED SALARIES					
Certificated Teachers' Salaries		1100	1,222,301.40	1,242,809.00	1.7%
Certificated Pupil Support Salaries		1200	0.00	76,381.00	New
Certificated Supervisors' and Administrators' Salaries		1300	266,932.56	399,022.00	49.5%
Other Certificated Salaries		1900	0.00	0.00	0.0%
TOTAL, CERTIFICATED SALARIES			1,489,233.96	1,718,212.00	15.4%
CLASSIFIED SALARIES					
Classified Instructional Salaries		2100	78,839.14	50,962.00	-35.4%
Classified Support Salaries		2200	692.49	0.00	-100.0%
Classified Supervisors' and Administrators' Salaries		2300	0.00	0.00	0.0%
Clerical, Technical and Office Salaries		2400	222,918.91	280,522.00	25.8%
Other Classified Salaries		2900	0.00	0.00	0.0%
TOTAL, CLASSIFIED SALARIES			302,450.54	331,484.00	9.6%
EMPLOYEE BENEFITS					
STRS		3101-3102	390,938.65	415,226.00	6.2%
PERS		3201-3202	61,109.59	95,408.00	56.1%
OASDI/Medicare/Alternative		3301-3302	50,148.01	88,415.00	76.3%
Health and Welfare Benefits		3401-3402	291,895.52	438,582.00	50.3%
Unemployment Insurance		3501-3502	18,821.74	20,020.00	6.4%
Workers' Compensation		3601-3602	57,151.31	73,377.00	28.4%
OPEB, Allocated		3701-3702	0.00	0.00	0.0%
OPEB, Active Employees		3751-3752	0.00	0.00	0.0%
Other Employee Benefits		3901-3902	9,400.30	10,108.00	7.5%
TOTAL, EMPLOYEE BENEFITS			879,465.12	1,141,136.00	29.8%
BOOKS AND SUPPLIES					
Approved Textbooks and Core Curricula Materials		4100	0.00	0.00	0.0%
Books and Other Reference Materials		4200	0.00	0.00	0.0%
Materials and Supplies		4300	53,758.28	42,000.00	-21.9%
Noncapitalized Equipment		4400	34,945.29	0.00	-100.0%
TOTAL, BOOKS AND SUPPLIES			88,703.57	42,000.00	-52.7%

Description I	Resource Codes	Object Codes	2021-22 Unaudited Actuals	2022-23 Budget	Percent Difference
SERVICES AND OTHER OPERATING EXPENDITURES					
Subagreements for Services		5100	0.00	0.00	0.09
Travel and Conferences		5200	13,353.22	15,000.00	12.39
Dues and Memberships		5300	1,850.00	3,000.00	62.29
Insurance		5400-5450	0.00	0.00	0.00
Operations and Housekeeping Services		5500	0.00	0.00	0.0
Rentals, Leases, Repairs, and Noncapitalized Improvements	S	5600	2,020.89	2,800.00	38.69
Transfers of Direct Costs		5710	0.00	0.00	0.0
Transfers of Direct Costs - Interfund		5750	13,170.00	9,000.00	-31.79
Professional/Consulting Services and Operating Expenditures		5800	271,8 <u>29.85</u>	196,390.00	-27.89
Communications		5900	0.00	0.00	0.0
TOTAL, SERVICES AND OTHER OPERATING EXPENDIT	URES		302,223.96	226,190.00	-25.2°
CAPITAL OUTLAY					
Land		6100	0.00	0.00	0.0
Land Improvements		6170	0.00	0.00	0.0
Buildings and Improvements of Buildings		6200	0.00	0.00	0.0
Equipment		6400	24,738.57	0.00	-100.0°
Equipment Replacement		6500	0.00	0.00	0.0
Lease Assets		6600	0.00	0.00	0.0
TOTAL, CAPITAL OUTLAY			24,738.57	0.00	-100.0
OTHER OUTGO (excluding Transfers of Indirect Costs) Tuition					
Tuition, Excess Costs, and/or Deficit Payments Payments to Districts or Charter Schools		7141	0.00	0.00	0.0
Payments to County Offices		7142	0.00	0.00	0.0
Payments to JPAs		7143	0.00	0.00	0.0
Other Transfers Out					
Transfers of Pass-Through Revenues To Districts or Charter Schools		7211	0.00	0.00	0.0'
To County Offices		7212	0.00	0.00	0.0
To JPAs		7213	0.00	0.00	0.0
Debt Service					
Debt Service - Interest		7438	0.00	0.00	0.0
Other Debt Service - Principal		7439	0.00	0.00	0.0
TOTAL, OTHER OUTGO (excluding Transfers of Indirect C	osts)		0.00	0.00	0.0

Description	Resource Codes	Object Codes	2021-22 Unaudited Actuals	2022-23 Budget	Percent Difference
OTHER OUTGO - TRANSFERS OF INDIRECT COSTS					
Transfers of Indirect Costs - Interfund		7350	111,669.73	128,526.00	15.1%
TOTAL, OTHER OUTGO - TRANSFERS OF INDIRECT	COSTS		111,669.73	128,526.00	15.1%
TOTAL, EXPENDITURES			3,198,485.45	3,587,548.00	12.2%

Description	Bookings Codes	Object Codes	2021-22 Unaudited Actuals	2022-23 Budget	Percent Difference
Description	Resource Codes	Object Codes	Unaudited Actuals	Budget	Difference
INTERFUND TRANSFERS					
INTERFUND TRANSFERS IN					
Other Authorized Interfund Transfers In		8919	0.00	0.00	0.0%
(a) TOTAL, INTERFUND TRANSFERS IN			0.00	0.00	0.0%
INTERFUND TRANSFERS OUT					
To: State School Building Fund/ County School Facilities Fund		7613	0.00	0.00	0.0%
Other Authorized Interfund Transfers Out		7619	0.00	0.00	0.0%
		7019			
(b) TOTAL, INTERFUND TRANSFERS OUT OTHER SOURCES/USES			0.00	0.00	0.0%
OTHER GOOKGES/GGES					
SOURCES					
Other Sources					
Transfers from Funds of Lapsed/Reorganized LEAs		8965	0.00	0.00	0.0%
Long-Term Debt Proceeds					
Proceeds from Certificates of Participation		8971	0.00	0.00	0.0%
Proceeds from Leases		8972	0.00	0.00	0.0%
All Other Financing Sources		8979	0.00	0.00	0.0%
(c) TOTAL, SOURCES			0.00	0.00	0.0%
USES					
Transfers of Funds from					
Lapsed/Reorganized LEAs		7651	0.00	0.00	0.0%
All Other Financing Uses		7699	0.00	0.00	0.0%
(d) TOTAL, USES			0.00	0.00	0.0%
CONTRIBUTIONS					
Contributions from Unrestricted Revenues		8980	0.00	0.00	0.0%
Contributions from Restricted Revenues		8990	0.00	0.00	0.0%
(e) TOTAL, CONTRIBUTIONS			0.00	0.00	0.0%
TOTAL, OTHER FINANCING SOURCES/USES			0.00	0.00	0.00
(a - b + c - d + e)			0.00	0.00	0.0

			2021-22	2022-23	Percent
Description	Function Codes	Object Codes	Unaudited Actuals	Budget	Difference
A. REVENUES					
1) LCFF Sources		8010-8099	0.00	0.00	0.0%
2) Federal Revenue		8100-8299	186,609.00	222,972.00	19.5%
3) Other State Revenue		8300-8599	2,682,015.44	2,770,215.00	3.3%
4) Other Local Revenue		8600-8799	45,940.25	67,000.00	45.8%
5) TOTAL, REVENUES			2,914,564.69	3,060,187.00	5.0%
B. EXPENDITURES (Objects 1000-7999)					
1) Instruction	1000-1999		2,328,097.00	2,286,079.00	-1.8%
2) Instruction - Related Services	2000-2999		758,718.72	1,172,943.00	54.6%
3) Pupil Services	3000-3999		0.00	0.00	0.0%
4) Ancillary Services	4000-4999		0.00	0.00	0.0%
5) Community Services	5000-5999		0.00	0.00	0.0%
6) Enterprise	6000-6999		0.00	0.00	0.0%
7) General Administration	7000-7999		111,669.73	128,526.00	15.1%
8) Plant Services	8000-8999		0.00	0.00	0.0%
9) Other Outgo	9000-9999	Except 7600-7699	0.00	0.00	0.0%
10) TOTAL, EXPENDITURES			3,198,485.45	3,587,548.00	12.2%
C. EXCESS (DEFICIENCY) OF REVENUES OVER EXPENDITURES BEFORE OTHER					
FINANCING SOURCES AND USES (A5 - B10)			(283,920.76)	(527,361.00)	85.7%
D. OTHER FINANCING SOURCES/USES					
1) Interfund Transfers a) Transfers In		8900-8929	0.00	0.00	0.0%
b) Transfers Out		7600-7629	0.00	0.00	0.0%
2) Other Sources/Uses			T		
a) Sources		8930-8979	0.00	0.00	0.0%
b) Uses		7630-7699	0.00	0.00	0.0%
3) Contributions		8980-8999	0.00	0.00	0.0%
4) TOTAL, OTHER FINANCING SOURCES/USES			0.00	0.00	0.0%

Description	Function Codes	Object Codes	2021-22 Unaudited Actuals	2022-23 Budget	Percent Difference
E. NET INCREASE (DECREASE) IN FUND BALANCE (C + D4)			(283,920.76)	(527,361.00)	85.7%
F. FUND BALANCE, RESERVES					
1) Beginning Fund Balance					
a) As of July 1 - Unaudited		9791	1,602,237.20	1,326,154.44	-17.2%
b) Audit Adjustments		9793	7,838.00	0.00	-100.0%
c) As of July 1 - Audited (F1a + F1b)			1,610,075.20	1,326,154.44	-17.6%
d) Other Restatements		9795	0.00	0.00	0.0%
e) Adjusted Beginning Balance (F1c + F1d)			1,610,075.20	1,326,154.44	-17.6%
2) Ending Balance, June 30 (E + F1e)			1,326,154.44	798,793.44	-39.8%
Components of Ending Fund Balance a) Nonspendable					
Revolving Cash		9711	0.00	0.00	0.0%
Stores		9712	0.00	0.00	0.0%
Prepaid Items		9713	0.00	0.00	0.0%
All Others		9719	0.00	0.00	0.0%
b) Restricted		9740	1,326,154.44	798,793.44	-39.8%
c) Committed Stabilization Arrangements		9750	0.00	0.00	0.0%
Other Commitments (by Resource/Object)		9760	0.00	0.00	0.0%
d) Assigned Other Assignments (by Resource/Object)		9780	0.00	0.00	0.0%
e) Unassigned/Unappropriated Reserve for Economic Uncertainties		9789	0.00	0.00	0.0%
Unassigned/Unappropriated Amount		9790	0.00	0.00	0.0%

Unaudited Actuals Adult Education Fund Exhibit: Restricted Balance Detail

01 61259 0000000 Form 11

Printed: 9/8/2022 3:02 PM

Resource	Description	2021-22 Unaudited Actuals	2022-23 Budget
6371	CalWORKs for ROCP or Adult Education	34,501.00	34,501.00
6391	Adult Education Program	582,550.73	71,561.73
9010	Other Restricted Local	709,102.71	692,730.71
Total, Restr	icted Balance	1,326,154.44	798,793.44

FORM 12 CHILD DEVELOPMENT FUND

Description	Resource Codes	Ohiect Codes	2021-22 Unaudited Actuals	2022-23 Budget	Percent Difference
A. REVENUES	Resource Codes	Object Codes	Onaudited Actuals	Duuget	Difference
A. REVENUES					
1) LCFF Sources		8010-8099	0.00	0.00	0.0%
2) Federal Revenue		8100-8299	1,653,131.41	703,782.00	-57.4%
3) Other State Revenue		8300-8599	14,476,853.46	17,011,043.00	17.5%
4) Other Local Revenue		8600-8799	802,125.79	433,780.00	-45.9%
5) TOTAL, REVENUES			16,932,110.66	18,148,605.00	7.2%
B. EXPENDITURES					
1) Certificated Salaries		1000-1999	3,714,243.25	3,946,982.00	6.3%
2) Classified Salaries		2000-2999	4,337,928.36	4,240,005.00	-2.3%
3) Employee Benefits		3000-3999	4,957,868.68	5,598,298.00	12.9%
4) Books and Supplies		4000-4999	189,161.36	345,694.00	82.8%
5) Services and Other Operating Expenditures		5000-5999	2,172,735.98	2,991,953.00	37.7%
6) Capital Outlay		6000-6999	255,666.91	962,034.00	276.3%
Other Outgo (excluding Transfers of Indirect Costs)		7100-7299, 7400-7499	0.00	0.00	0.0%
8) Other Outgo - Transfers of Indirect Costs		7300-7399	614,013.38	453,591.00	-26.1%
9) TOTAL, EXPENDITURES			16,241,617.92	18,538,557.00	14.1%
C. EXCESS (DEFICIENCY) OF REVENUES OVER EXPENDITURES BEFORE OTHER FINANCING SOURCES AND USES (A5 - B9)			690,492.74	(389,952.00)	-156.5%
D. OTHER FINANCING SOURCES/USES			333,132	(000,002.00)	
1) Interfund Transfers a) Transfers In		8900-8929	478,894.70	0.00	-100.0%
b) Transfers Out		7600-7629	0.00	0.00	0.0%
Other Sources/Uses a) Sources		8930-8979	0.00	0.00	0.0%
b) Uses		7630-7699	0.00	0.00	0.0%
3) Contributions		8980-8999	0.00	0.00	0.0%
4) TOTAL, OTHER FINANCING SOURCES/USES			478,894.70	0.00	-100.0%

Description	Resource Codes	Object Codes	2021-22 Unaudited Actuals	2022-23 Budget	Percent Difference
E. NET INCREASE (DECREASE) IN FUND BALANCE (C + D4)			1,169,387.44	(389,952.00)	-133.3%
F. FUND BALANCE, RESERVES					
1) Beginning Fund Balance					
a) As of July 1 - Unaudited		9791	2,825,006.12	4,026,228.56	42.5%
b) Audit Adjustments		9793	31,835.00	0.00	-100.0%
c) As of July 1 - Audited (F1a + F1b)			2,856,841.12	4,026,228.56	40.9%
d) Other Restatements		9795	0.00	0.00	0.0%
e) Adjusted Beginning Balance (F1c + F1d)			2,856,841.12	4,026,228.56	40.9%
Ending Balance, June 30 (E + F1e) Components of Ending Fund Balance			4,026,228.56	3,636,276.56	-9.7%
a) Nonspendable Revolving Cash		9711	0.00	0.00	0.0%
Stores		9712	0.00	0.00	0.0%
Prepaid Items		9713	0.00	0.00	0.0%
All Others		9719	0.00	0.00	0.0%
b) Restricted		9740	4,026,228.56	3,636,276.56	-9.7%
c) Committed					
Stabilization Arrangements		9750	0.00	0.00	0.0%
Other Commitments		9760	0.00	0.00	0.0%
d) Assigned					
Other Assignments		9780	0.00	0.00	0.0%
e) Unassigned/Unappropriated					
Reserve for Economic Uncertainties		9789	0.00	0.00	0.0%
Unassigned/Unappropriated Amount		9790	0.00	0.00	0.0%

Description	Resource Codes	Object Codes	2021-22 Unaudited Actuals	2022-23 Budget	Percent Difference
G. ASSETS					
1) Cash a) in County Treasury		9110	4,213,242.65		
1) Fair Value Adjustment to Cash in County Treasu	ry	9111	26,964.75		
b) in Banks		9120	77,348.00		
c) in Revolving Cash Account		9130	0.00		
d) with Fiscal Agent/Trustee		9135	0.00		
e) Collections Awaiting Deposit		9140	0.00		
2) Investments		9150	0.00		
3) Accounts Receivable		9200	368,316.97		
4) Due from Grantor Government		9290	1,501,273.77		
5) Due from Other Funds		9310	374,024.88		
6) Stores		9320	0.00		
7) Prepaid Expenditures		9330	0.00		
8) Other Current Assets		9340	0.00		
9) TOTAL, ASSETS			6,561,171.02		
H. DEFERRED OUTFLOWS OF RESOURCES					
1) Deferred Outflows of Resources		9490	0.00		
2) TOTAL, DEFERRED OUTFLOWS			0.00		
I. LIABILITIES					
1) Accounts Payable		9500	1,589,558.17		
2) Due to Grantor Governments		9590	0.00		
3) Due to Other Funds		9610	59,555.96		
4) Current Loans		9640			
5) Unearned Revenue		9650	885,828.33		
6) TOTAL, LIABILITIES			2,534,942.46		
J. DEFERRED INFLOWS OF RESOURCES					
1) Deferred Inflows of Resources		9690	0.00		
2) TOTAL, DEFERRED INFLOWS			0.00		
K. FUND EQUITY					
Ending Fund Balance, June 30 (must agree with line F2) (G9 + H2) - (l6 + J2)			4,026,228.56		

Description	Resource Codes	Object Codes	2021-22 Unaudited Actuals	2022-23 Budget	Percent Difference
FEDERAL REVENUE	Resource codes	Object Codes	Ollaudited Actuals	Budget	Difference
		9220	0.00	0.00	0.00/
Child Nutrition Programs		8220	0.00	0.00	0.0%
Interagency Contracts Between LEAs		8285	0.00	0.00	0.0%
Title I, Part A, Basic	3010	8290	0.00	0.00	0.0%
All Other Federal Revenue	All Other	8290	1,653,131.41	703,782.00	-57.4%
TOTAL, FEDERAL REVENUE			1,653,131.41	703,782.00	-57.4%
OTHER STATE REVENUE					
Child Nutrition Programs		8520	0.00	0.00	0.0%
Child Development Apportionments		8530	0.00	0.00	0.0%
Pass-Through Revenues from State Sources		8587	0.00	0.00	0.0%
State Preschool	6105	8590	13,735,163.59	15,667,618.00	14.1%
All Other State Revenue	All Other	8590	741,689.87	1,343,425.00	81.1%
TOTAL, OTHER STATE REVENUE			14,476,853.46	17,011,043.00	17.5%
OTHER LOCAL REVENUE					
Other Local Revenue					
Sales Sale of Equipment/Supplies		8631	0.00	0.00	0.0%
Food Service Sales		8634	0.00	0.00	0.0%
Interest		8660	34,389.59	32,000.00	-6.9%
Net Increase (Decrease) in the Fair Value of Investment	s	8662	(4,870.25)	0.00	-100.0%
Fees and Contracts					
Child Development Parent Fees		8673	202,347.00	174,780.00	-13.6%
Interagency Services		8677	0.00	0.00	0.0%
All Other Fees and Contracts		8689	0.00	0.00	0.0%
Other Local Revenue					
All Other Local Revenue		8699	570,259.45	227,000.00	-60.2%
All Other Transfers In from All Others		8799	0.00	0.00	0.0%
TOTAL, OTHER LOCAL REVENUE		2.00	802,125.79	433,780.00	-45.9%
TOTAL, REVENUES			16,932,110.66	18,148,605.00	7.2%

Description	Resource Codes	Object Codes	2021-22 Unaudited Actuals	2022-23 Budget	Percent Difference
CERTIFICATED SALARIES	Resource Soucs	Object Oducs	Onduction Actuals	Budget	Difference
Certificated Teachers' Salaries		1100	2,838,353.59	3,018,587.00	6.3%
		1200			
Certificated Pupil Support Salaries Certificated Supervisors' and Administrators' Salaries		1300	7,661.56	4,000.00 924,395.00	-47.89 6.59
·			868,228.10	Ź	
Other Certificated Salaries		1900	0.00	0.00	0.09
TOTAL, CERTIFICATED SALARIES CLASSIFIED SALARIES			3,714,243.25	3,946,982.00	6.3%
Classified Instructional Salaries		2100	3,359,269.95	3,285,888.00	-2.2%
Classified Support Salaries		2200	3,834.18	0.00	-100.09
Classified Supervisors' and Administrators' Salaries		2300	466,317.97	497,850.00	6.89
Clerical, Technical and Office Salaries		2400	508,506.26	456,267.00	-10.39
Other Classified Salaries		2900	0.00	0.00	0.09
TOTAL, CLASSIFIED SALARIES			4,337,928.36	4,240,005.00	-2.3°
EMPLOYEE BENEFITS			1,001,020.00	1,210,000.00	2.0
STRS		3101-3102	767,516.15	854,911.00	11.49
PERS		3201-3202	969,140.77	1,154,513.00	19.19
OASDI/Medicare/Alternative		3301-3302	433,940.91	427,762.00	-1.49
Health and Welfare Benefits		3401-3402	2,397,422.19	2,742,383.00	14.49
Unemployment Insurance		3501-3502	85,506.33	79,767.00	-6.79
Workers' Compensation		3601-3602	258,418.81	293,913.00	13.79
OPEB, Allocated		3701-3702	0.00	0.00	0.09
OPEB, Active Employees		3751-3752	0.00	0.00	0.0
Other Employee Benefits		3901-3902	45,923.52	45,049.00	-1.99
TOTAL, EMPLOYEE BENEFITS			4,957,868.68	5,598,298.00	12.9
BOOKS AND SUPPLIES					
Approved Textbooks and Core Curricula Materials		4100	0.00	0.00	0.09
Books and Other Reference Materials		4200	0.00	0.00	0.00
Materials and Supplies		4300	158,760.95	345,694.00	117.7
Noncapitalized Equipment		4400	30,400.41	0.00	-100.09
Food		4700	0.00	0.00	0.09
TOTAL, BOOKS AND SUPPLIES			189,161.36	345,694.00	82.8

Description	Resource Codes	Object Codes	2021-22 Unaudited Actuals	2022-23 Budget	Percent Difference
SERVICES AND OTHER OPERATING EXPENDITURES	Resource Codes	Object Codes	Ollaudited Actuals	Budget	Difference
Subagreements for Services		5100	522,736.88	0.00	-100.0%
Travel and Conferences		5200	38,867.40	6,000.00	-84.6%
Dues and Memberships		5300	0.00	0.00	0.0%
Insurance		5400-5450	0.00	0.00	0.0%
Operations and Housekeeping Services		5500	301,831.20	310,067.00	2.7%
Rentals, Leases, Repairs, and Noncapitalized Improvemen	ıto.	5600	2,311.02	6,692.00	189.6%
	its			,	
Transfers of Direct Costs		5710	0.00	0.00	0.0%
Transfers of Direct Costs - Interfund		5750	1,027,743.89	1,317,150.00	28.2%
Professional/Consulting Services and Operating Expenditures		5800	279,245.59	1,352,044.00	384.2%
Communications		5900	0.00	0.00	0.0%
TOTAL, SERVICES AND OTHER OPERATING EXPENDI	ITURES		2,172,735.98	2,991,953.00	37.7%
CAPITAL OUTLAY					
Land		6100	16,300.00	684,334.00	4098.4%
Land Improvements		6170	0.00	0.00	0.0%
Buildings and Improvements of Buildings		6200	239,366.91	277,700.00	16.0%
Equipment		6400	0.00	0.00	0.0%
Equipment Replacement		6500	0.00	0.00	0.0%
Lease Assets		6600	0.00	0.00	0.0%
TOTAL, CAPITAL OUTLAY			255,666.91	962,034.00	276.3%
OTHER OUTGO (excluding Transfers of Indirect Costs)					
Other Transfers Out					
All Other Transfers Out to All Others		7299	0.00	0.00	0.0%
Debt Service					
Debt Service - Interest		7438	0.00	0.00	0.0%
Other Debt Service - Principal		7439	0.00	0.00	0.0%
TOTAL, OTHER OUTGO (excluding Transfers of Indirect 0	Costs)		0.00	0.00	0.0%
OTHER OUTGO - TRANSFERS OF INDIRECT COSTS					
Transfers of Indirect Costs - Interfund		7350	614,013.38	453,591.00	-26.1%
TOTAL, OTHER OUTGO - TRANSFERS OF INDIRECT O	COSTS		614,013.38	453,591.00	-26.1%
TOTAL, EXPENDITURES			16,241,617.92	18,538,557.00	14.1%

Description	Resource Codes	Object Codes	2021-22 Unaudited Actuals	2022-23 Budget	Percent Difference
INTERFUND TRANSFERS					
INTERFUND TRANSFERS IN					
From: General Fund		8911	478,894.70	0.00	-100.0%
Other Authorized Interfund Transfers In		8919	0.00	0.00	0.0%
(a) TOTAL, INTERFUND TRANSFERS IN			478,894.70	0.00	-100.0%
INTERFUND TRANSFERS OUT					
Other Authorized Interfund Transfers Out		7619	0.00	0.00	0.0%
(b) TOTAL, INTERFUND TRANSFERS OUT			0.00	0.00	0.0%
OTHER SOURCES/USES					
SOURCES					
Other Sources					
Transfers from Funds of Lapsed/Reorganized LEAs		8965	0.00	0.00	0.0%
Long-Term Debt Proceeds Proceeds from Certificates					
of Participation		8971	0.00	0.00	0.0%
Proceeds from Leases		8972	0.00	0.00	0.0%
All Other Financing Sources		8979	0.00	0.00	0.0%
(c) TOTAL, SOURCES			0.00	0.00	0.0%
USES					
Transfers of Funds from Lapsed/Reorganized LEAs		7651	0.00	0.00	0.0%
All Other Financing Uses		7699	0.00	0.00	0.0%
(d) TOTAL, USES		7 555	0.00	0.00	0.0%
CONTRIBUTIONS			0.00	0.00	0.070
Contributions from Unrestricted Revenues		8980	0.00	0.00	0.0%
Contributions from Restricted Revenues		8990	0.00	0.00	0.0%
(e) TOTAL, CONTRIBUTIONS			0.00	0.00	0.0%
TOTAL, OTHER FINANCING SOURCES/USES					
(a - b + c - d + e)			478,894.70	0.00	-100.0%

Description	Function Codes	Object Codes	2021-22 Unaudited Actuals	2022-23 Budget	Percent Difference
A. REVENUES					
1) LCFF Sources		8010-8099	0.00	0.00	0.0%
2) Federal Revenue		8100-8299	1,653,131.41	703,782.00	-57.4%
3) Other State Revenue		8300-8599	14,476,853.46	17,011,043.00	17.5%
4) Other Local Revenue		8600-8799	802,125.79	433,780.00	-45.9%
5) TOTAL, REVENUES			16,932,110.66	18,148,605.00	7.2%
B. EXPENDITURES (Objects 1000-7999)					
1) Instruction	1000-1999		11,114,282.08	12,237,567.00	10.1%
2) Instruction - Related Services	2000-2999		3,955,824.35	4,575,298.00	15.7%
3) Pupil Services	3000-3999		0.00	0.00	0.0%
4) Ancillary Services	4000-4999		0.00	0.00	0.0%
5) Community Services	5000-5999		0.00	0.00	0.0%
6) Enterprise	6000-6999		0.00	0.00	0.0%
7) General Administration	7000-7999		614,013.38	453,591.00	-26.1%
8) Plant Services	8000-8999		557,498.11	1,272,101.00	128.2%
9) Other Outgo	9000-9999	Except 7600-7699	0.00	0.00	0.0%
10) TOTAL, EXPENDITURES			16,241,617.92	18,538,557.00	14.1%
C. EXCESS (DEFICIENCY) OF REVENUES					
OVER EXPENDITURES BEFORE OTHER FINANCING SOURCES AND USES (A5 - B10)			690,492.74	(389,952.00)	-156.5%
D. OTHER FINANCING SOURCES/USES					
Interfund Transfers a) Transfers In		8900-8929	478,894.70	0.00	-100.0%
b) Transfers Out		7600-7629	0.00	0.00	0.0%
2) Other Sources/Uses					-
a) Sources		8930-8979	0.00	0.00	0.0%
b) Uses		7630-7699	0.00	0.00	0.0%
3) Contributions		8980-8999	0.00	0.00	0.0%
4) TOTAL, OTHER FINANCING SOURCES/USES			478,894.70	0.00	-100.0%

Description	Function Codes	Object Codes	2021-22 Unaudited Actuals	2022-23 Budget	Percent Difference
E. NET INCREASE (DECREASE) IN FUND BALANCE (C + D4)			1,169,387.44	(389,952.00)	-133.3%
F. FUND BALANCE, RESERVES					
1) Beginning Fund Balance					
a) As of July 1 - Unaudited		9791	2,825,006.12	4,026,228.56	42.5%
b) Audit Adjustments		9793	31,835.00	0.00	-100.0%
c) As of July 1 - Audited (F1a + F1b)			2,856,841.12	4,026,228.56	40.9%
d) Other Restatements		9795	0.00	0.00	0.0%
e) Adjusted Beginning Balance (F1c + F1d)			2,856,841.12	4,026,228.56	40.9%
2) Ending Balance, June 30 (E + F1e)			4,026,228.56	3,636,276.56	-9.7%
Components of Ending Fund Balance					
a) Nonspendable Revolving Cash		9711	0.00	0.00	0.0%
Stores		9712	0.00	0.00	0.0%
Prepaid Items		9713	0.00	0.00	0.0%
All Others		9719	0.00	0.00	0.0%
b) Restricted		9740	4,026,228.56	3,636,276.56	-9.7%
c) Committed					
Stabilization Arrangements		9750	0.00	0.00	0.0%
Other Commitments (by Resource/Object)		9760	0.00	0.00	0.0%
d) Assigned Other Assignments (by Resource/Object)		9780	0.00	0.00	0.0%
e) Unassigned/Unappropriated Reserve for Economic Uncertainties		9789	0.00	0.00	0.0%
Unassigned/Unappropriated Amount		9790	0.00	0.00	0.0%

Unaudited Actuals Child Development Fund Exhibit: Restricted Balance Detail

01 61259 0000000 Form 12

Printed: 9/8/2022 3:03 PM

Resource	Description	2021-22 Unaudited Actuals	2022-23 Budget
5058	Child Development: Coronavirus Response and Relief Supple	877,084.59	455,132.59
5160	Child Care and Development Programs Administered by Califo	472,318.00	472,318.00
6129	Child Development: Center-Based Reserve Account for Depart	417,188.97	417,188.97
6130	Child Development: Center-Based Reserve Account	1,900,773.67	1,900,773.67
9010	Other Restricted Local	358,863.33	390,863.33
Total, Restri	icted Balance	4,026,228.56	3,636,276.56

FORM 13 CAFETERIA SPECIAL REVENUE FUND

Description	Resource Codes	Object Codes	2021-22 Unaudited Actuals	2022-23 Budget	Percent Difference
A. REVENUES					
1) LCFF Sources		8010-8099	0.00	0.00	0.0%
2) Federal Revenue		8100-8299	22,049,002.49	18,368,008.00	-16.7%
3) Other State Revenue		8300-8599	1,382,758.96	1,721,298.00	24.5%
4) Other Local Revenue		8600-8799	269,433.26	141,500.00	-47.5%
5) TOTAL, REVENUES			23,701,194.71	20,230,806.00	-14.6%
B. EXPENDITURES					
1) Certificated Salaries		1000-1999	0.00	0.00	0.0%
2) Classified Salaries		2000-2999	6,618,178.86	7,098,123.00	7.3%
3) Employee Benefits		3000-3999	3,859,754.83	4,617,211.00	19.6%
4) Books and Supplies		4000-4999	10,600,113.41	13,884,631.00	31.0%
5) Services and Other Operating Expenditures		5000-5999	255,251.43	514,428.00	101.5%
6) Capital Outlay		6000-6999	236,060.56	1,126,909.00	377.4%
Other Outgo (excluding Transfers of Indirect Costs)		7100-7299, 7400-7499	0.00	0.00	0.0%
8) Other Outgo - Transfers of Indirect Costs		7300-7399	504,177.60	689,105.00	36.7%
9) TOTAL, EXPENDITURES			22,073,536.69	27,930,407.00	26.5%
C. EXCESS (DEFICIENCY) OF REVENUES OVER EXPENDITURES BEFORE OTHER					
FINANCING SOURCES AND USES (A5 - B9)			1,627,658.02	(7,699,601.00)	-573.0%
D. OTHER FINANCING SOURCES/USES					
Interfund Transfers a) Transfers In		8900-8929	0.00	0.00	0.0%
b) Transfers Out		7600-7629	0.00	0.00	0.0%
2) Other Sources/Uses		0000 0070	0.00	0.00	0.00
a) Sources		8930-8979	0.00	0.00	0.0%
b) Uses		7630-7699	0.00	0.00	0.0%
3) Contributions		8980-8999	0.00	0.00	0.0%
4) TOTAL, OTHER FINANCING SOURCES/USES			0.00	0.00	0.0%

Description	Resource Codes	Object Codes	2021-22 Unaudited Actuals	2022-23 Budget	Percent Difference
E. NET INCREASE (DECREASE) IN FUND BALANCE (C + D4)			1,627,658.02	(7,699,601.00)	-573.0%
F. FUND BALANCE, RESERVES					
Beginning Fund Balance a) As of July 1 - Unaudited		9791	27,461,891.47	29,279,791.49	6.6%
b) Audit Adjustments		9793	190,242.00	0.00	-100.0%
c) As of July 1 - Audited (F1a + F1b)			27,652,133.47	29,279,791.49	5.9%
d) Other Restatements		9795	0.00	0.00	0.0%
e) Adjusted Beginning Balance (F1c + F1d)			27,652,133.47	29,279,791.49	5.9%
Ending Balance, June 30 (E + F1e) Components of Ending Fund Balance a) Nonspendable			29,279,791.49	21,580,190.49	-26.3%
a) Nonspendable Revolving Cash		9711	0.00	0.00	0.0%
Stores		9712	0.00	0.00	0.0%
Prepaid Items		9713	0.00	0.00	0.0%
All Others		9719	0.00	0.00	0.0%
b) Restricted		9740	29,279,791.49	22,696,227.49	-22.5%
c) Committed Stabilization Arrangements		9750	0.00	0.00	0.0%
Other Commitments		9760	0.00	0.00	0.0%
d) Assigned Other Assignments		9780	0.00	0.00	0.0%
e) Unassigned/Unappropriated Reserve for Economic Uncertainties		9789	0.00	0.00	0.0%
Unassigned/Unappropriated Amount		9790	0.00	(1,116,037.00)	New

Description	Resource Codes	Object Codes	2021-22 Unaudited Actuals	2022-23 Budget	Percent Difference
G. ASSETS					
Cash a) in County Treasury		9110	26,654,407.20		
Fair Value Adjustment to Cash in County Treasury		9111	170,588.21		
b) in Banks		9120	1,710.00		
c) in Revolving Cash Account		9130	0.00		
· ·					
d) with Fiscal Agent/Trustee		9135	0.00		
e) Collections Awaiting Deposit		9140	0.00		
2) Investments		9150	0.00		
3) Accounts Receivable		9200	1,712,434.02		
4) Due from Grantor Government		9290	2,274,135.06		
5) Due from Other Funds		9310	664,503.32		
6) Stores		9320	0.00		
7) Prepaid Expenditures		9330	0.00		
8) Other Current Assets		9340	0.00		
9) Lease Receivable		9380	0.00		
10) TOTAL, ASSETS			31,477,777.81		
I. DEFERRED OUTFLOWS OF RESOURCES					
1) Deferred Outflows of Resources		9490	0.00		
2) TOTAL, DEFERRED OUTFLOWS			0.00		
LIABILITIES					
1) Accounts Payable		9500	877,214.25		
2) Due to Grantor Governments		9590	0.00		
3) Due to Other Funds		9610	1,320,772.07		
4) Current Loans		9640			
5) Unearned Revenue		9650	0.00		
6) TOTAL, LIABILITIES		- 300	2,197,986.32		
J. DEFERRED INFLOWS OF RESOURCES			2, .01,000.02		
Deferred Inflows of Resources		9690	0.00		
2) TOTAL, DEFERRED INFLOWS		0000	0.00		
K. FUND EQUITY			0.00		
Ending Fund Balance, June 30 (must agree with line F2) (G10 + H2) - (I7 + J2)			29,279,791.49		

Description	Resource Codes	Object Codes	2021-22 Unaudited Actuals	2022-23 Budget	Percent Difference
FEDERAL REVENUE					
Child Nutrition Programs		8220	22,049,002.49	18,368,008.00	-16.7%
Donated Food Commodities		8221	0.00	0.00	0.0%
All Other Federal Revenue		8290	0.00	0.00	0.0%
TOTAL, FEDERAL REVENUE			22,049,002.49	18,368,008.00	-16.7%
OTHER STATE REVENUE					
Child Nutrition Programs		8520	1,239,158.53	1,701,879.00	37.3%
All Other State Revenue		8590	143,600.43	19,419.00	-86.5%
TOTAL, OTHER STATE REVENUE			1,382,758.96	1,721,298.00	24.5%
OTHER LOCAL REVENUE					
Other Local Revenue					
Sales Sale of Equipment/Supplies		8631	0.00	0.00	0.0%
Food Service Sales		8634	2,243.81	1,000.00	-55.4%
Leases and Rentals		8650	0.00	0.00	0.0%
Interest		8660	183,318.43	128,000.00	-30.2%
Net Increase (Decrease) in the Fair Value of Investment	s	8662	(19,653.79)	0.00	-100.0%
Fees and Contracts					
Interagency Services		8677	0.00	0.00	0.0%
Other Local Revenue					
All Other Local Revenue		8699	103,524.81	12,500.00	-87.9%
TOTAL, OTHER LOCAL REVENUE			269,433.26	141,500.00	-47.5%
TOTAL, REVENUES			23,701,194.71	20,230,806.00	-14.6%

Description	Resource Codes	Object Codes	2021-22 Unaudited Actuals	2022-23 Budget	Percent Difference
CERTIFICATED SALARIES					
Certificated Supervisors' and Administrators' Salaries		1300	0.00	0.00	0.0%
Other Certificated Salaries		1900	0.00	0.00	0.0%
TOTAL, CERTIFICATED SALARIES			0.00	0.00	0.0%
CLASSIFIED SALARIES					
Classified Support Salaries		2200	4,866,013.85	5,048,388.00	3.7%
Classified Supervisors' and Administrators' Salaries		2300	1,430,487.67	1,740,775.00	21.7%
Clerical, Technical and Office Salaries		2400	321,677.34	308,960.00	-4.0%
Other Classified Salaries		2900	0.00	0.00	0.0%
TOTAL, CLASSIFIED SALARIES			6,618,178.86	7,098,123.00	7.3%
EMPLOYEE BENEFITS					
STRS		3101-3102	87,827.38	84,686.00	-3.6%
PERS		3201-3202	1,104,765.01	1,421,296.00	28.7%
OASDI/Medicare/Alternative		3301-3302	451,372.89	452,332.00	0.2%
Health and Welfare Benefits		3401-3402	1,747,275.89	2,143,636.00	22.7%
Unemployment Insurance		3501-3502	60,281.00	61,558.00	2.1%
Workers' Compensation		3601-3602	211,920.99	250,719.00	18.3%
OPEB, Allocated		3701-3702	0.00	0.00	0.0%
OPEB, Active Employees		3751-3752	0.00	0.00	0.0%
Other Employee Benefits		3901-3902	196,311.67	202,984.00	3.4%
TOTAL, EMPLOYEE BENEFITS			3,859,754.83	4,617,211.00	19.6%
BOOKS AND SUPPLIES					
Books and Other Reference Materials		4200	0.00	0.00	0.0%
Materials and Supplies		4300	957,253.32	2,178,235.00	127.6%
Noncapitalized Equipment		4400	291,095.04	250,000.00	-14.1%
Food		4700	9,351,765.05	11,456,396.00	22.5%
TOTAL, BOOKS AND SUPPLIES			10,600,113.41	13,884,631.00	31.0%

Description Res	ource Codes Object Codes	2021-22 Unaudited Actuals	2022-23 Budget	Percent Difference
SERVICES AND OTHER OPERATING EXPENDITURES	-		•	
Subagreements for Services	5100	0.00	0.00	0.0%
Travel and Conferences	5200	3,469.59	35,000.00	908.8%
Dues and Memberships	5300	0.00	3,000.00	Nev
Insurance	5400-5450	0.00	0.00	0.0%
Operations and Housekeeping Services	5500	0.00	0.00	0.0%
Rentals, Leases, Repairs, and Noncapitalized Improvements	5600	246,846.24	301,000.00	21.9%
Transfers of Direct Costs	5710	0.00	0.00	0.0%
Transfers of Direct Costs - Interfund	5750	(514,268.36)	(296,572.00)	-42.3%
Professional/Consulting Services and Operating Expenditures	5800	519,2 <u>03.9</u> 6	471,000.00	-9.3%
Communications	5900	0.00	1,000.00	Nev
TOTAL, SERVICES AND OTHER OPERATING EXPENDITUR	ES	255,251.43	514,428.00	101.5%
CAPITAL OUTLAY				
Buildings and Improvements of Buildings	6200	0.00	0.00	0.0%
Equipment	6400	236,060.56	1,126,909.00	377.4%
Equipment Replacement	6500	0.00	0.00	0.0%
Lease Assets	6600	0.00	0.00	0.0%
TOTAL, CAPITAL OUTLAY		236,060.56	1,126,909.00	377.4%
OTHER OUTGO (excluding Transfers of Indirect Costs)				
Debt Service				
Debt Service - Interest	7438	0.00	0.00	0.0%
Other Debt Service - Principal	7439	0.00	0.00	0.0%
TOTAL, OTHER OUTGO (excluding Transfers of Indirect Costs	3)	0.00	0.00	0.0%
OTHER OUTGO - TRANSFERS OF INDIRECT COSTS				
Transfers of Indirect Costs - Interfund	7350	504,177.60	689,105.00	36.7%
TOTAL, OTHER OUTGO - TRANSFERS OF INDIRECT COST	S	504,177.60	689,105.00	36.7%
TOTAL, EXPENDITURES		22,073,536.69	27,930,407.00	26.5%

			2021-22	2022-23	Percent
Description	Resource Codes	Object Codes		Budget	Difference
INTERFUND TRANSFERS					
INTERFUND TRANSFERS IN					
From: General Fund		8916	0.00	0.00	0.0%
Other Authorized Interfund Transfers In		8919	0.00	0.00	0.0%
(a) TOTAL, INTERFUND TRANSFERS IN			0.00	0.00	0.0%
INTERFUND TRANSFERS OUT					
Other Authorized Interfund Transfers Out		7619	0.00	0.00	0.0%
(b) TOTAL, INTERFUND TRANSFERS OUT			0.00	0.00	0.0%
OTHER SOURCES/USES					
SOURCES					
Other Sources					
Transfers from Funds of Lapsed/Reorganized LEAs		8965	0.00	0.00	0.0%
Long-Term Debt Proceeds					
Proceeds from Leases		8972	0.00	0.00	0.0%
All Other Financing Sources		8979	0.00	0.00	0.0%
(c) TOTAL, SOURCES			0.00	0.00	0.0%
USES					
Transfers of Funds from					
Lapsed/Reorganized LEAs		7651	0.00	0.00	0.0%
All Other Financing Uses		7699	0.00	0.00	0.0%
(d) TOTAL, USES			0.00	0.00	0.0%
CONTRIBUTIONS					
Contributions from Unrestricted Revenues		8980	0.00	0.00	0.0%
Contributions from Restricted Revenues		8990	0.00	0.00	0.0%
(e) TOTAL, CONTRIBUTIONS			0.00	0.00	0.0%
TOTAL, OTHER FINANCING SOURCES/USES					
(a - b + c - d + e)			0.00	0.00	0.0%

Description	Function Codes	Object Codes	2021-22 Unaudited Actuals	2022-23 Budget	Percent Difference
A. REVENUES					
1) LCFF Sources		8010-8099	0.00	0.00	0.0%
2) Federal Revenue		8100-8299	22,049,002.49	18,368,008.00	-16.7%
3) Other State Revenue		8300-8599	1,382,758.96	1,721,298.00	24.5%
4) Other Local Revenue		8600-8799	269,433.26	141,500.00	-47.5%
5) TOTAL, REVENUES			23,701,194.71	20,230,806.00	-14.6%
B. EXPENDITURES (Objects 1000-7999)					
1) Instruction	1000-1999		0.00	0.00	0.0%
Instruction - Related Services	2000-1939		0.00	0.00	0.0%
3) Pupil Services	3000-3999		21,569,359.09	27,241,302.00	26.3%
4) Ancillary Services	4000-4999		0.00	0.00	0.0%
5) Community Services	5000-5999		0.00	0.00	0.0%
6) Enterprise	6000-6999		0.00	0.00	0.0%
7) General Administration	7000-7999		504,177.60	689,105.00	36.7%
8) Plant Services	8000-8999		0.00	0.00	0.0%
,		Except 7600-7699			
9) Other Outgo	9000-9999	7600-7699	0.00	0.00	0.0%
10) TOTAL, EXPENDITURES			22,073,536.69	27,930,407.00	26.5%
C. EXCESS (DEFICIENCY) OF REVENUES OVER EXPENDITURES BEFORE OTHER					
D. OTHER FINANCING SOURCES/USES			1,627,658.02	(7,699,601.00)	-573.0%
Interfund Transfers a) Transfers In		8900-8929	0.00	0.00	0.0%
b) Transfers Out		7600-7629	0.00	0.00	0.0%
2) Other Sources/Uses					
a) Sources		8930-8979	0.00	0.00	0.0%
b) Uses		7630-7699	0.00	0.00	0.0%
3) Contributions		8980-8999	0.00	0.00	0.0%
4) TOTAL, OTHER FINANCING SOURCES/USES			0.00	0.00	0.0%

Description	Function Codes	Object Codes	2021-22 Unaudited Actuals	2022-23 Budget	Percent Difference
E. NET INCREASE (DECREASE) IN FUND BALANCE (C + D4)			1,627,658.02	(7,699,601.00)	-573.0%
F. FUND BALANCE, RESERVES					
1) Beginning Fund Balance					
a) As of July 1 - Unaudited		9791	27,461,891.47	29,279,791.49	6.6%
b) Audit Adjustments		9793	190,242.00	0.00	-100.0%
c) As of July 1 - Audited (F1a + F1b)			27,652,133.47	29,279,791.49	5.9%
d) Other Restatements		9795	0.00	0.00	0.0%
e) Adjusted Beginning Balance (F1c + F1d)			27,652,133.47	29,279,791.49	5.9%
2) Ending Balance, June 30 (E + F1e)			29,279,791.49	21,580,190.49	-26.3%
Components of Ending Fund Balance a) Nonspendable					
Revolving Cash		9711	0.00	0.00	0.0%
Stores		9712	0.00	0.00	0.0%
Prepaid Items		9713	0.00	0.00	0.0%
All Others		9719	0.00	0.00	0.0%
b) Restricted		9740	29,279,791.49	22,696,227.49	-22.5%
c) Committed Stabilization Arrangements		9750	0.00	0.00	0.0%
Other Commitments (by Resource/Object)		9760	0.00	0.00	0.0%
d) Assigned Other Assignments (by Resource/Object)		9780	0.00	0.00	0.0%
e) Unassigned/Unappropriated Reserve for Economic Uncertainties		9789	0.00	0.00	0.0%
Unassigned/Unappropriated Amount		9790	0.00	(1,116,037.00)	New

Printed: 9/8/2022 3:05 PM

		2021-22	2022-23
Resource Description		Unaudited Actuals	Budget
5310	Child Nutrition: School Programs (e.g., School Lunch, School	23,275,307.34	17,154,743.34
5320	Child Nutrition: Child Care Food Program (CCFP) Claims-Cen	5,836,528.74	5,466,528.74
5465	Child Nutrition: SNP COVID-19 Emergency Operational Costs	491.59	491.59
9010	Other Restricted Local	167,463.82	74,463.82
Total. Restr	icted Balance	29.279.791.49	22.696.227.49

FORM 14 DEFERRED MAINTENANCE FUND

Description	Resource Codes	Object Codes	2021-22 Unaudited Actuals	2022-23 Budget	Percent Difference
A. REVENUES		•			
1) LCFF Sources		8010-8099	0.00	0.00	0.0%
2) Federal Revenue		8100-8299	0.00	0.00	0.0%
3) Other State Revenue		8300-8599	0.00	0.00	0.0%
4) Other Local Revenue		8600-8799	39,005.66	15,000.00	-61.5%
5) TOTAL, REVENUES			39,005.66	15,000.00	-61.5%
B. EXPENDITURES					
1) Certificated Salaries		1000-1999	0.00	0.00	0.0%
2) Classified Salaries		2000-2999	0.00	0.00	0.0%
3) Employee Benefits		3000-3999	0.00	0.00	0.0%
4) Books and Supplies		4000-4999	0.00	0.00	0.0%
5) Services and Other Operating Expenditures		5000-5999	0.00	0.00	0.0%
6) Capital Outlay		6000-6999	912,733.14	5,000,000.00	447.8%
Other Outgo (excluding Transfers of Indirect Costs)		7100-7299, 7400-7499	0.00	0.00	0.0%
8) Other Outgo - Transfers of Indirect Costs		7300-7399	0.00	0.00	0.0%
9) TOTAL, EXPENDITURES			912,733.14	5,000,000.00	447.8%
C. EXCESS (DEFICIENCY) OF REVENUES OVER EXPENDITURES BEFORE OTHER					
FINANCING SOURCES AND USES (A5 - B9)			(873,727.48)	(4,985,000.00)	470.5%
D. OTHER FINANCING SOURCES/USES					
1) Interfund Transfers a) Transfers In		8900-8929	5,000,000.00	3,000,000.00	-40.0%
b) Transfers Out		7600-7629	0.00	0.00	0.0%
Other Sources/Uses a) Sources		8930-8979	0.00	0.00	0.0%
b) Uses		7630-7699	0.00	0.00	0.0%
3) Contributions		8980-8999	0.00	0.00	0.0%
4) TOTAL, OTHER FINANCING SOURCES/USES			5,000,000.00	3,000,000.00	-40.0%

Description	Resource Codes	Object Codes	2021-22 Unaudited Actuals	2022-23 Budget	Percent Difference
E. NET INCREASE (DECREASE) IN FUND BALANCE (C + D4)			4,126,272.52	(1,985,000.00)	-148.1%
F. FUND BALANCE, RESERVES					
Beginning Fund Balance a) As of July 1 - Unaudited		9791	2,321,679.80	6,468,273.32	178.6%
b) Audit Adjustments		9793	20,321.00	0.00	-100.0%
c) As of July 1 - Audited (F1a + F1b)			2,342,000.80	6,468,273.32	176.2%
d) Other Restatements		9795	0.00	0.00	0.0%
e) Adjusted Beginning Balance (F1c + F1d)			2,342,000.80	6,468,273.32	176.2%
Ending Balance, June 30 (E + F1e) Components of Ending Fund Balance a) Nonspendable			6,468,273.32	4,483,273.32	-30.7%
a) Nonspendable Revolving Cash		9711	0.00	0.00	0.0%
Stores		9712	0.00	0.00	0.0%
Prepaid Items		9713	0.00	0.00	0.0%
All Others		9719	0.00	0.00	0.0%
b) Restricted		9740	6,468,273.32	4,483,273.32	-30.7%
c) Committed Stabilization Arrangements		9750	0.00	0.00	0.0%
Other Commitments		9760	0.00	0.00	0.0%
d) Assigned Other Assignments		9780	0.00	0.00	0.0%
e) Unassigned/Unappropriated Reserve for Economic Uncertainties		9789	0.00	0.00	0.0%
Unassigned/Unappropriated Amount		9790	0.00	0.00	0.0%

Description	Resource Codes	Object Codes	2021-22 Unaudited Actuals	2022-23 Budget	Percent Difference
G. ASSETS		•			
1) Cash		0440	0.400.774.40		
a) in County Treasury		9110	6,420,774.18		
Fair Value Adjustment to Cash in County Treasury		9111	41,092.95		
b) in Banks		9120	0.00		
c) in Revolving Cash Account		9130	0.00		
d) with Fiscal Agent/Trustee		9135	0.00		
e) Collections Awaiting Deposit		9140	0.00		
2) Investments		9150	0.00		
3) Accounts Receivable		9200	6,406.19		
4) Due from Grantor Government		9290	0.00		
5) Due from Other Funds		9310	0.00		
6) Stores		9320	0.00		
7) Prepaid Expenditures		9330	0.00		
8) Other Current Assets		9340	0.00		
9) TOTAL, ASSETS			6,468,273.32		
1. DEFERRED OUTFLOWS OF RESOURCES			5,,		
Deferred Outflows of Resources		9490	0.00		
2) TOTAL, DEFERRED OUTFLOWS			0.00		
LIABILITIES					
1) Accounts Payable		9500	0.00		
2) Due to Grantor Governments		9590	0.00		
3) Due to Other Funds		9610	0.00		
4) Current Loans		9640			
5) Unearned Revenue		9650	0.00		
6) TOTAL, LIABILITIES		2300	0.00		
J. DEFERRED INFLOWS OF RESOURCES			0.00		
Deferred Inflows of Resources		9690	0.00		
2) TOTAL, DEFERRED INFLOWS		5550	0.00		
•			0.00		
K. FUND EQUITY					
Ending Fund Balance, June 30 (must agree with line F2) (G9 + H2) - (I6 + J2)			6,468,273.32		

			2021-22	2022-23	Percent
Description	Resource Codes	Object Codes	Unaudited Actuals	Budget	Difference
LCFF SOURCES					
LCFF Transfers					
LCFF Transfers - Current Year		8091	0.00	0.00	0.0%
LCFF/Revenue Limit Transfers - Prior Years		8099	0.00	0.00	0.0%
TOTAL, LCFF SOURCES			0.00	0.00	0.0%
OTHER STATE REVENUE					
All Other State Revenue		8590	0.00	0.00	0.0%
TOTAL, OTHER STATE REVENUE			0.00	0.00	0.0%
OTHER LOCAL REVENUE					
Other Local Revenue					
Community Redevelopment Funds Not Subject to LCFF Deduction		8625	0.00	0.00	0.0%
Sales Sale of Equipment/Supplies		8631	0.00	0.00	0.0%
Interest		8660	18,233.71	15,000.00	-17.7%
Net Increase (Decrease) in the Fair Value of Investments	6	8662	20,771.95	0.00	-100.0%
Other Local Revenue					
All Other Local Revenue		8699	0.00	0.00	0.0%
All Other Transfers In from All Others		8799	0.00	0.00	0.0%
TOTAL, OTHER LOCAL REVENUE			39,005.66	15,000.00	-61.5%
TOTAL, REVENUES			39,005.66	15,000.00	-61.5%

Description	Resource Codes	Object Codes	2021-22 Unaudited Actuals	2022-23 Budget	Percent Difference
CLASSIFIED SALARIES					
Classified Support Salaries		2200	0.00	0.00	0.0%
Other Classified Salaries		2900	0.00	0.00	0.0%
TOTAL, CLASSIFIED SALARIES			0.00	0.00	0.0%
EMPLOYEE BENEFITS					
STRS		3101-3102	0.00	0.00	0.0%
PERS		3201-3202	0.00	0.00	0.0%
OASDI/Medicare/Alternative		3301-3302	0.00	0.00	0.0%
Health and Welfare Benefits		3401-3402	0.00	0.00	0.0%
Unemployment Insurance		3501-3502	0.00	0.00	0.0%
Workers' Compensation		3601-3602	0.00	0.00	0.0%
OPEB, Allocated		3701-3702	0.00	0.00	0.0%
OPEB, Active Employees		3751-3752	0.00	0.00	0.0%
Other Employee Benefits		3901-3902	0.00	0.00	0.0%
TOTAL, EMPLOYEE BENEFITS			0.00	0.00	0.0%
BOOKS AND SUPPLIES					
Books and Other Reference Materials		4200	0.00	0.00	0.0%
Materials and Supplies		4300	0.00	0.00	0.0%
Noncapitalized Equipment		4400	0.00	0.00	0.0%
TOTAL, BOOKS AND SUPPLIES			0.00	0.00	0.0%

Description	Resource Codes	Object Codes	2021-22 Unaudited Actuals	2022-23 Budget	Percent Difference
SERVICES AND OTHER OPERATING EXPENDITURES					
Subagreements for Services		5100	0.00	0.00	0.0%
Travel and Conferences		5200	0.00	0.00	0.0%
Rentals, Leases, Repairs, and Noncapitalized Improvement	s	5600	0.00	0.00	0.0%
Transfers of Direct Costs		5710	0.00	0.00	0.0%
Transfers of Direct Costs - Interfund		5750	0.00	0.00	0.0%
Professional/Consulting Services and Operating Expenditures		5800	0.00	0.00	0.0%
TOTAL, SERVICES AND OTHER OPERATING EXPENDIT	TURES		0.00	0.00	0.0%
CAPITAL OUTLAY					
Land Improvements		6170	0.00	0.00	0.0%
Buildings and Improvements of Buildings		6200	912,733.14	5,000,000.00	447.8%
Equipment		6400	0.00	0.00	0.0%
Equipment Replacement		6500	0.00	0.00	0.0%
Lease Assets		6600	0.00	0.00	0.0%
TOTAL, CAPITAL OUTLAY			912,733.14	5,000,000.00	447.8%
OTHER OUTGO (excluding Transfers of Indirect Costs)					
Debt Service					
Debt Service - Interest		7438	0.00	0.00	0.0%
Other Debt Service - Principal		7439	0.00	0.00	0.0%
TOTAL, OTHER OUTGO (excluding Transfers of Indirect C	costs)		0.00	0.00	0.0%
TOTAL, EXPENDITURES			912,733.14	5,000,000.00	447.8%

Description	Resource Codes	Object Codes	2021-22 Unaudited Actuals	2022-23 Budget	Percent Difference
INTERFUND TRANSFERS					
INTERFUND TRANSFERS IN					
Other Authorized Interfund Transfers In		8919	5,000,000.00	3,000,000.00	-40.0%
(a) TOTAL, INTERFUND TRANSFERS IN			5,000,000.00	3,000,000.00	-40.0%
INTERFUND TRANSFERS OUT					
Other Authorized Interfund Transfers Out		7619	0.00	0.00	0.0%
(b) TOTAL, INTERFUND TRANSFERS OUT			0.00	0.00	0.0%
OTHER SOURCES/USES					
SOURCES					
Other Sources					
Transfers from Funds of Lapsed/Reorganized LEAs		8965	0.00	0.00	0.0%
Long-Term Debt Proceeds					
Proceeds from Leases		8972	0.00	0.00	0.0%
All Other Financing Sources		8979	0.00	0.00	0.0%
(c) TOTAL, SOURCES			0.00	0.00	0.0%
USES					
Transfers of Funds from Lapsed/Reorganized LEAs		7651	0.00	0.00	0.0%
All Other Financing Uses		7699	0.00	0.00	0.0%
(d) TOTAL, USES			0.00	0.00	0.0%
CONTRIBUTIONS					
Contributions from Unrestricted Revenues		8980	0.00	0.00	0.0%
Contributions from Restricted Revenues		8990	0.00	0.00	0.0%
(e) TOTAL, CONTRIBUTIONS			0.00	0.00	0.0%
TOTAL, OTHER FINANCING SOURCES/USES (a - b + c - d + e)			5,000,000.00	3,000,000.00	-40.0%

Description	Function Codes	Object Codes	2021-22 Unaudited Actuals	2022-23 Budget	Percent Difference
A. REVENUES					
1) LCFF Sources		8010-8099	0.00	0.00	0.0%
2) Federal Revenue		8100-8299	0.00	0.00	0.0%
3) Other State Revenue		8300-8599	0.00	0.00	0.0%
4) Other Local Revenue		8600-8799	39,005.66	15,000.00	-61.5%
5) TOTAL, REVENUES			39,005.66	15,000.00	-61.5%
B. EXPENDITURES (Objects 1000-7999)					
1) Instruction	1000-1999		0.00	0.00	0.0%
2) Instruction - Related Services	2000-2999		0.00	0.00	0.0%
3) Pupil Services	3000-3999		0.00	0.00	0.0%
4) Ancillary Services	4000-4999		0.00	0.00	0.0%
5) Community Services	5000-5999		0.00	0.00	0.0%
6) Enterprise	6000-6999		0.00	0.00	0.0%
7) General Administration	7000-7999		0.00	0.00	0.0%
8) Plant Services	8000-8999		912,733.14	5,000,000.00	447.8%
9) Other Outgo	9000-9999	Except 7600-7699	0.00	0.00	0.0%
10) TOTAL, EXPENDITURES			912,733.14	5,000,000.00	447.8%
C. EXCESS (DEFICIENCY) OF REVENUES					
OVER EXPENDITURES BEFORE OTHER FINANCING SOURCES AND USES (A5 - B10)			(873,727.48)	(4,985,000.00)	470.5%
D. OTHER FINANCING SOURCES/USES					
1) Interfund Transfers					
a) Transfers In		8900-8929	5,000,000.00	3,000,000.00	-40.0%
b) Transfers Out		7600-7629	0.00	0.00	0.0%
Other Sources/Uses a) Sources		8930-8979	0.00	0.00	0.0%
b) Uses		7630-7699	0.00	0.00	0.0%
3) Contributions		8980-8999	0.00	0.00	0.0%
4) TOTAL, OTHER FINANCING SOURCES/USES			5,000,000.00	3,000,000.00	-40.0%

Printed: 9/8/2022 3:07 PM

Description	Function Codes	Object Codes	2021-22 Unaudited Actuals	2022-23 Budget	Percent Difference
E. NET INCREASE (DECREASE) IN FUND BALANCE (C + D4)			4,126,272.52	(1,985,000.00)	-148.1%
F. FUND BALANCE, RESERVES					
1) Beginning Fund Balance					
a) As of July 1 - Unaudited		9791	2,321,679.80	6,468,273.32	178.6%
b) Audit Adjustments		9793	20,321.00	0.00	-100.0%
c) As of July 1 - Audited (F1a + F1b)			2,342,000.80	6,468,273.32	176.2%
d) Other Restatements		9795	0.00	0.00	0.0%
e) Adjusted Beginning Balance (F1c + F1d)			2,342,000.80	6,468,273.32	176.2%
2) Ending Balance, June 30 (E + F1e)			6,468,273.32	4,483,273.32	-30.7%
Components of Ending Fund Balance a) Nonspendable					
Revolving Cash		9711	0.00	0.00	0.0%
Stores		9712	0.00	0.00	0.0%
Prepaid Items		9713	0.00	0.00	0.0%
All Others		9719	0.00	0.00	0.0%
b) Restricted		9740	6,468,273.32	4,483,273.32	-30.7%
c) Committed Stabilization Arrangements		9750	0.00	0.00	0.0%
Other Commitments (by Resource/Object)		9760	0.00	0.00	0.0%
d) Assigned Other Assignments (by Resource/Object)		9780	0.00	0.00	0.0%
e) Unassigned/Unappropriated Reserve for Economic Uncertainties		9789	0.00	0.00	0.0%
Unassigned/Unappropriated Amount		9790	0.00	0.00	0.0%

Oakland Unified Alameda County

Unaudited Actuals Deferred Maintenance Fund Exhibit: Restricted Balance Detail

01 61259 0000000 Form 14

Printed: 9/8/2022 3:07 PM

		2021-22	2022-23
Resource	Other Restricted Local	Unaudited Actuals	Budget
9010	Other Restricted Local	6,468,273.32	4,483,273.32
Total, Restr	icted Balance	6,468,273.32	4,483,273.32

FORM 21 BUILDING FUND

Description	Resource Codes Object C	odes	2021-22 Unaudited Actuals	2022-23 Budget	Percent Difference
A. REVENUES	•				
1) LCFF Sources	8010-80	099	0.00	0.00	0.0%
2) Federal Revenue	8100-82	299	0.00	0.00	0.0%
3) Other State Revenue	8300-85	599	11,454.00	10,118.00	-11.7%
4) Other Local Revenue	8600-87	799	2,765,838.61	576,500.00	-79.2%
5) TOTAL, REVENUES			2,777,292.61	586,618.00	-78.9%
B. EXPENDITURES					
1) Certificated Salaries	1000-19	999	0.00	0.00	0.0%
2) Classified Salaries	2000-29	999	2,383,548.30	3,512,169.00	47.4%
3) Employee Benefits	3000-39	999	1,080,585.99	1,723,452.00	59.5%
4) Books and Supplies	4000-49	999	149,249.59	0.00	-100.0%
5) Services and Other Operating Expenditures	5000-59	999	912,675.88	357,000.00	-60.9%
6) Capital Outlay	6000-69	999	25,778,394.49	98,378,218.00	281.6%
Other Outgo (excluding Transfers of Indirect Costs)	7100-72 7400-74		0.00	0.00	0.0%
8) Other Outgo - Transfers of Indirect Costs	7300-73	399	0.00	0.00	0.0%
9) TOTAL, EXPENDITURES			30,304,454.25	103,970,839.00	243.1%
C. EXCESS (DEFICIENCY) OF REVENUES OVER EXPENDITURES BEFORE OTHER					
FINANCING SOURCES AND USES (A5 - B9)			(27,527,161.64)	(103,384,221.00)	275.6%
D. OTHER FINANCING SOURCES/USES					
1) Interfund Transfers a) Transfers In	8900-89	929	0.00	0.00	0.0%
b) Transfers Out	7600-76	629	0.00	0.00	0.0%
Other Sources/Uses a) Sources	8930-89	979	185,000,000.00	0.00	-100.0%
b) Uses	7630-76	699	0.00	0.00	0.0%
3) Contributions	8980-89	999	0.00	0.00	0.0%
4) TOTAL, OTHER FINANCING SOURCES/USES			185,000,000.00	0.00	-100.0%

Description	Resource Codes	Object Codes	2021-22 Unaudited Actuals	2022-23 Budget	Percent Difference
E. NET INCREASE (DECREASE) IN FUND					
BALANCE (C + D4)			157,472,838.36	(103,384,221.00)	-165.7%
F. FUND BALANCE, RESERVES					
1) Beginning Fund Balance					
a) As of July 1 - Unaudited		9791	74,351,171.92	232,455,031.28	212.6%
b) Audit Adjustments		9793	631,021.00	0.00	-100.0%
c) As of July 1 - Audited (F1a + F1b)			74,982,192.92	232,455,031.28	210.0%
d) Other Restatements		9795	0.00	0.00	0.0%
e) Adjusted Beginning Balance (F1c + F1d)			74,982,192.92	232,455,031.28	210.0%
2) Ending Balance, June 30 (E + F1e)			232,455,031.28	129,070,810.28	-44.5%
Components of Ending Fund Balance					
a) Nonspendable Revolving Cash		9711	0.00	0.00	0.0%
Stores		9712	0.00	0.00	0.0%
Prepaid Items		9713	268,061.25	0.00	-100.0%
All Others		9719	0.00	0.00	0.0%
b) Restricted		9740	232,186,970.03	129,070,810.28	-44.4%
c) Committed					
Stabilization Arrangements		9750	0.00	0.00	0.0%
Other Commitments		9760	0.00	0.00	0.0%
d) Assigned					
Other Assignments		9780	0.00	0.00	0.0%
e) Unassigned/Unappropriated					
Reserve for Economic Uncertainties		9789	0.00	0.00	0.0%
Unassigned/Unappropriated Amount		9790	0.00	0.00	0.0%

source Codes Object	t Codes	2021-22 Unaudited Actuals	2022-23 Budget	Percent Difference
-				
Q	110	232 705 610 99		
	•			
	•			
	•			
	•			
	•			
92	200	380,427.85		
9:	290	0.00		
9:	310	0.00		
93	320	0.00		
9:	330	268,061.25		
9:	340	0.00		
9:	380	0.00		
		234,843,416.00		
94	490	0.00		
		0.00		
9:	500	2,333,013.54		
9:	590	0.00		
90	610	55,371.18		
90	640	0.00		
90	650	0.00		
-				
		-,,		
91	690	0.00		
0.				
		0.00		
	999999999999999999999999999999999999999	9110 9111 9120 9130 9135 9140 9150 9200 9290 9310 9320 9330 9340 9380 9490 9500 9590 9610 9640 9650	9110	9110

Description	Resource Codes	Object Codes	2021-22 Unaudited Actuals	2022-23 Budget	Percent Difference
FEDERAL REVENUE					
FEMA		8281	0.00	0.00	0.0%
All Other Federal Revenue		8290	0.00	0.00	0.0%
TOTAL, FEDERAL REVENUE			0.00	0.00	0.0%
OTHER STATE REVENUE					
Tax Relief Subventions Restricted Levies - Other					
Homeowners' Exemptions		8575	0.00	0.00	0.0%
Other Subventions/In-Lieu Taxes		8576	0.00	0.00	0.0%
All Other State Revenue		8590	11,454.00	10,118.00	-11.7%
TOTAL, OTHER STATE REVENUE			11,454.00	10,118.00	-11.7%
OTHER LOCAL REVENUE			,	, ,	
Other Local Revenue County and District Taxes					
Other Restricted Levies Secured Roll		8615	0.00	0.00	0.0%
Unsecured Roll		8616	0.00	0.00	0.0%
Prior Years' Taxes		8617	0.00	0.00	0.0%
Supplemental Taxes		8618	0.00	0.00	0.0%
Non-Ad Valorem Taxes Parcel Taxes		8621	0.00	0.00	0.0%
Other		8622	0.00	0.00	0.0%
Community Redevelopment Funds Not Subject to LCFF Deduction		8625	0.00	0.00	0.0%
Penalties and Interest from Delinquent Non-LCFF Taxes		8629	0.00	0.00	0.0%
Sales Sale of Equipment/Supplies		8631	0.00	0.00	0.0%
Leases and Rentals		8650	0.00	0.00	0.0%
Interest		8660	1,287,949.48	576,500.00	-55.2%
Net Increase (Decrease) in the Fair Value of Investments	S	8662	858,294.91	0.00	-100.0%
Other Local Revenue					
All Other Local Revenue		8699	619,594.22	0.00	-100.0%
All Other Transfers In from All Others		8799	0.00	0.00	0.0%
TOTAL, OTHER LOCAL REVENUE			2,765,838.61	576,500.00	-79.2%
TOTAL, REVENUES			2,777,292.61	586,618.00	-78.9%

Description	Resource Codes	Object Codes	2021-22 Unaudited Actuals	2022-23 Budget	Percent Difference
CLASSIFIED SALARIES					
Classified Support Salaries		2200	3,296.33	0.00	-100.0
Classified Supervisors' and Administrators' Salaries		2300	2,133,151.62	3,147,674.00	47.6
Clerical, Technical and Office Salaries		2400	247,100.35	364,495.00	47.5
Other Classified Salaries		2900	0.00	0.00	0.0
TOTAL, CLASSIFIED SALARIES			2,383,548.30	3,512,169.00	47.4
EMPLOYEE BENEFITS					
STRS		3101-3102	29,416.56	31,612.00	7.5
PERS		3201-3202	491,037.40	796,553.00	62.2
OASDI/Medicare/Alternative		3301-3302	160,993.38	250,296.00	55.5
Health and Welfare Benefits		3401-3402	281,279.46	467,391.00	66.2
Unemployment Insurance		3501-3502	25,269.11	33,255.00	31.6
Workers' Compensation		3601-3602	76,137.07	126,087.00	65.6
OPEB, Allocated		3701-3702	0.00	0.00	0.0
OPEB, Active Employees		3751-3752	0.00	0.00	0.0
Other Employee Benefits		3901-3902	16,453.01	18,258.00	11.0
TOTAL, EMPLOYEE BENEFITS			1,080,585.99	1,723,452.00	59.5
BOOKS AND SUPPLIES					
Books and Other Reference Materials		4200	0.00	0.00	0.0
Materials and Supplies		4300	0.00	0.00	0.0
Noncapitalized Equipment		4400	149,249.59	0.00	-100.0
TOTAL, BOOKS AND SUPPLIES			149,249.59	0.00	-100.0
SERVICES AND OTHER OPERATING EXPENDITURES					
Subagreements for Services		5100	0.00	0.00	0.0
Travel and Conferences		5200	48.64	0.00	-100.0
Insurance		5400-5450	0.00	0.00	0.0
Operations and Housekeeping Services		5500	0.00	0.00	0.0
Rentals, Leases, Repairs, and Noncapitalized Improvemen	its	5600	222,131.25	0.00	-100.0
Transfers of Direct Costs		5710	0.00	0.00	0.0
Transfers of Direct Costs - Interfund		5750	0.00	0.00	0.0

Description I	Resource Codes	Object Codes	2021-22 Unaudited Actuals	2022-23 Budget	Percent Difference
Professional/Consulting Services and Operating Expenditures		5800	690,495.99	357,000.00	-48.3%
Communications		5900	0.00	0.00	0.0%
TOTAL, SERVICES AND OTHER OPERATING EXPENDIT	TURES		912,675.88	357,000.00	-60.9%
CAPITAL OUTLAY					
Land		6100	242,322.67	0.00	-100.0%
Land Improvements		6170	0.00	0.00	0.0%
Buildings and Improvements of Buildings		6200	25,536,071.82	98,378,218.00	285.3%
Books and Media for New School Libraries or Major Expansion of School Libraries		6300	0.00	0.00	0.0%
Equipment		6400	0.00	0.00	0.0%
Equipment Replacement		6500	0.00	0.00	0.0%
Lease Assets		6600	0.00	0.00	0.0%
TOTAL, CAPITAL OUTLAY			25,778,394.49	98,378,218.00	281.6%
OTHER OUTGO (excluding Transfers of Indirect Costs)					
Other Transfers Out					
All Other Transfers Out to All Others		7299	0.00	0.00	0.0%
Debt Service					
Repayment of State School Building Fund Aid - Proceeds from Bonds		7435	0.00	0.00	0.0%
Debt Service - Interest		7438	0.00	0.00	0.0%
Other Debt Service - Principal		7439	0.00	0.00	0.0%
TOTAL, OTHER OUTGO (excluding Transfers of Indirect C	osts)		0.00	0.00	0.0%
TOTAL, EXPENDITURES			30,304,454.25	103,970,839.00	243.1%

Description	Resource Codes	Object Codes	2021-22 Unaudited Actuals	2022-23 Budget	Percent Difference
INTERFUND TRANSFERS					
INTERFUND TRANSFERS IN					
Other Authorized Interfund Transfers In		8919	0.00	0.00	0.0%
(a) TOTAL, INTERFUND TRANSFERS IN			0.00	0.00	0.0%
INTERFUND TRANSFERS OUT					
To: State School Building Fund/					
County School Facilities Fund		7613	0.00	0.00	0.0%
Other Authorized Interfund Transfers Out		7619	0.00	0.00	0.0%
(b) TOTAL, INTERFUND TRANSFERS OUT			0.00	0.00	0.0%

Description	Resource Codes	Object Codes	2021-22 Unaudited Actuals	2022-23 Budget	Percent Difference
OTHER SOURCES/USES					
SOURCES					
Proceeds Proceeds from Sale of Bonds		8951	185,000,000.00	0.00	-100.0%
Proceeds from Disposal of					
Capital Assets		8953	0.00	0.00	0.0%
Other Sources County School Bldg Aid		8961	0.00	0.00	0.0%
Transfers from Funds of Lapsed/Reorganized LEAs		8965	0.00	0.00	0.0%
Long-Term Debt Proceeds					
Proceeds from Certificates of Participation		8971	0.00	0.00	0.0%
Proceeds from Leases		8972	0.00	0.00	0.0%
Proceeds from Lease Revenue Bonds		8973	0.00	0.00	0.0%
All Other Financing Sources		8979	0.00	0.00	0.0%
(c) TOTAL, SOURCES			185,000,000.00	0.00	-100.0%
USES					
Transfers of Funds from		7054	0.00	0.00	0.00%
Lapsed/Reorganized LEAs		7651	0.00	0.00	0.0%
All Other Financing Uses		7699	0.00	0.00	0.0%
(d) TOTAL, USES			0.00	0.00	0.0%
CONTRIBUTIONS					
Contributions from Unrestricted Revenues		8980	0.00	0.00	0.0%
Contributions from Restricted Revenues		8990	0.00	0.00	0.0%
(e) TOTAL, CONTRIBUTIONS			0.00	0.00	0.0%
TOTAL, OTHER FINANCING SOURCES/USES (a - b + c - d + e)			185,000,000.00	0.00	-100.0%

FORM 25 CAPITAL FACILITIES FUND

Description	Resource Codes Object Code	2021-22 s Unaudited Actuals	2022-23 Budget	Percent Difference
A. REVENUES				
1) LCFF Sources	8010-8099	0.00	0.00	0.0%
2) Federal Revenue	8100-8299	0.00	0.00	0.0%
3) Other State Revenue	8300-8599	0.00	0.00	0.0%
4) Other Local Revenue	8600-8799	6,743,263.21	70,000.00	-99.0%
5) TOTAL, REVENUES		6,743,263.21	70,000.00	-99.0%
B. EXPENDITURES				
1) Certificated Salaries	1000-1999	0.00	0.00	0.0%
2) Classified Salaries	2000-2999	0.00	0.00	0.0%
3) Employee Benefits	3000-3999	0.00	0.00	0.0%
4) Books and Supplies	4000-4999	0.00	0.00	0.0%
5) Services and Other Operating Expenditures	5000-5999	0.00	0.00	0.0%
6) Capital Outlay	6000-6999	76,525.53	4,500,000.00	5780.4%
Other Outgo (excluding Transfers of Indirect Costs)	7100-7299, 7400-7499		0.00	0.0%
8) Other Outgo - Transfers of Indirect Costs	7300-7399	0.00	0.00	0.0%
9) TOTAL, EXPENDITURES		76,525.53	4,500,000.00	5780.4%
C. EXCESS (DEFICIENCY) OF REVENUES OVER EXPENDITURES BEFORE OTHER		0.000.707.00	(4.400.000.00)	400.407
FINANCING SOURCES AND USES (A5 - B9) D. OTHER FINANCING SOURCES/USES		6,666,737.68	(4,430,000.00)	-166.4%
1) Interfund Transfers a) Transfers In	8900-8929	0.00	0.00	0.0%
b) Transfers Out	7600-7629	0.00	0.00	0.0%
Other Sources/Uses a) Sources	8930-8979	0.00	0.00	0.0%
b) Uses	7630-7699	0.00	0.00	0.0%
3) Contributions	8980-8999	0.00	0.00	0.0%
4) TOTAL, OTHER FINANCING SOURCES/USES		0.00	0.00	0.0%

Description	Resource Codes	Object Codes	2021-22 Unaudited Actuals	2022-23 Budget	Percent Difference
E. NET INCREASE (DECREASE) IN FUND BALANCE (C + D4)			6,666,737.68	(4,430,000.00)	-166.4%
F. FUND BALANCE, RESERVES					
1) Beginning Fund Balance a) As of July 1 - Unaudited		9791	10,740,712.57	17,486,329.25	62.8%
b) Audit Adjustments		9793	78,879.00	0.00	-100.0%
c) As of July 1 - Audited (F1a + F1b)			10,819,591.57	17,486,329.25	61.6%
d) Other Restatements		9795	0.00	0.00	0.0%
e) Adjusted Beginning Balance (F1c + F1d)			10,819,591.57	17,486,329.25	61.6%
Ending Balance, June 30 (E + F1e) Components of Ending Fund Balance			17,486,329.25	13,056,329.25	-25.3%
a) Nonspendable Revolving Cash		9711	0.00	0.00	0.0%
Stores		9712	0.00	0.00	0.0%
Prepaid Items		9713	0.00	0.00	0.0%
All Others		9719	0.00	0.00	0.0%
b) Restricted		9740	17,486,329.25	13,056,329.25	-25.3%
c) Committed Stabilization Arrangements		9750	0.00	0.00	0.0%
Other Commitments		9760	0.00	0.00	0.0%
d) Assigned Other Assignments		9780	0.00	0.00	0.0%
e) Unassigned/Unappropriated Reserve for Economic Uncertainties		9789	0.00	0.00	0.0%
Unassigned/Unappropriated Amount		9790	0.00	0.00	0.0%

Description	Resource Codes	Object Codes	2021-22 Unaudited Actuals	2022-23 Budget	Percent Difference
G. ASSETS					
Cash a) in County Treasury		9110	15,658,068.13		
Fair Value Adjustment to Cash in County Treasury	,	9111	100,211.64		
b) in Banks		9120	0.00		
c) in Revolving Cash Account		9130	0.00		
d) with Fiscal Agent/Trustee		9135	0.00		
e) Collections Awaiting Deposit		9140	0.00		
Investments		9150	0.00		
		9200	2,209,430.15		
3) Accounts Receivable					
4) Due from Grantor Government		9290	0.00		
5) Due from Other Funds		9310	0.00		
6) Stores		9320	0.00		
7) Prepaid Expenditures		9330	0.00		
8) Other Current Assets		9340	0.00		
9) TOTAL, ASSETS			17,967,709.92		
H. DEFERRED OUTFLOWS OF RESOURCES					
1) Deferred Outflows of Resources		9490	0.00		
2) TOTAL, DEFERRED OUTFLOWS			0.00		
I. LIABILITIES					
1) Accounts Payable		9500	481,380.67		
2) Due to Grantor Governments		9590	0.00		
3) Due to Other Funds		9610	0.00		
4) Current Loans		9640	0.00		
5) Unearned Revenue		9650	0.00		
6) TOTAL, LIABILITIES			481,380.67		
J. DEFERRED INFLOWS OF RESOURCES					
1) Deferred Inflows of Resources		9690	0.00		
2) TOTAL, DEFERRED INFLOWS			0.00		
K. FUND EQUITY					
Ending Fund Balance, June 30 (must agree with line F2) (G9 + H2) - (I6 + J2)			17,486,329.25		

			2021-22	2022-23	Percent
Description	Resource Codes	Object Codes	Unaudited Actuals	Budget	Difference
OTHER STATE REVENUE					
Tax Relief Subventions Restricted Levies - Other					
Homeowners' Exemptions		8575	0.00	0.00	0.0%
Other Subventions/In-Lieu Taxes		8576	0.00	0.00	0.0%
All Other State Revenue		8590	0.00	0.00	0.0%
TOTAL, OTHER STATE REVENUE			0.00	0.00	0.0%
OTHER LOCAL REVENUE					
Other Local Revenue County and District Taxes					
Other Restricted Levies Secured Roll		8615	0.00	0.00	0.0%
Unsecured Roll		8616	0.00	0.00	0.0%
Prior Years' Taxes		8617	0.00	0.00	0.0%
Supplemental Taxes		8618	0.00	0.00	0.0%
Non-Ad Valorem Taxes Parcel Taxes		8621	0.00	0.00	0.0%
Other		8622	0.00	0.00	0.0%
Community Redevelopment Funds Not Subject to LCFF Deduction		8625	0.00	0.00	0.0%
Penalties and Interest from Delinquent Non-LCFF Taxes		8629	0.00	0.00	0.0%
Sales Sale of Equipment/Supplies		8631	0.00	0.00	0.0%
Interest		8660	92,094.68	70,000.00	-24.0%
Net Increase (Decrease) in the Fair Value of Investment	s	8662	21,332.64	0.00	-100.0%
Fees and Contracts					
Mitigation/Developer Fees		8681	6,629,835.89	0.00	-100.0%
Other Local Revenue					
All Other Local Revenue		8699	0.00	0.00	0.0%
All Other Transfers In from All Others		8799	0.00	0.00	0.0%
TOTAL, OTHER LOCAL REVENUE			6,743,263.21	70,000.00	-99.0%
TOTAL, REVENUES			6,743,263.21	70,000.00	-99.0%

Description	Resource Codes	Object Codes	2021-22 Unaudited Actuals	2022-23 Budget	Percent Difference
CERTIFICATED SALARIES					
Other Certificated Salaries		1900	0.00	0.00	0.0%
TOTAL, CERTIFICATED SALARIES			0.00	0.00	0.0%
CLASSIFIED SALARIES					
Classified Support Salaries		2200	0.00	0.00	0.0%
Classified Supervisors' and Administrators' Salaries		2300	0.00	0.00	0.0%
Clerical, Technical and Office Salaries		2400	0.00	0.00	0.0%
Other Classified Salaries		2900	0.00	0.00	0.0%
TOTAL, CLASSIFIED SALARIES			0.00	0.00	0.0%
EMPLOYEE BENEFITS					
STRS		3101-3102	0.00	0.00	0.0%
PERS		3201-3202	0.00	0.00	0.0%
OASDI/Medicare/Alternative		3301-3302	0.00	0.00	0.0%
Health and Welfare Benefits		3401-3402	0.00	0.00	0.0%
Unemployment Insurance		3501-3502	0.00	0.00	0.0%
Workers' Compensation		3601-3602	0.00	0.00	0.0%
OPEB, Allocated		3701-3702	0.00	0.00	0.0%
OPEB, Active Employees		3751-3752	0.00	0.00	0.0%
Other Employee Benefits		3901-3902	0.00	0.00	0.0%
TOTAL, EMPLOYEE BENEFITS			0.00	0.00	0.0%
BOOKS AND SUPPLIES					
Approved Textbooks and Core Curricula Materials		4100	0.00	0.00	0.0%
Books and Other Reference Materials		4200	0.00	0.00	0.0%
Materials and Supplies		4300	0.00	0.00	0.0%
Noncapitalized Equipment		4400	0.00	0.00	0.0%
TOTAL, BOOKS AND SUPPLIES			0.00	0.00	0.0%

Description	Resource Codes	Object Codes	2021-22 Unaudited Actuals	2022-23 Budget	Percent Difference
SERVICES AND OTHER OPERATING EXPENDITURES					
Subagreements for Services		5100	0.00	0.00	0.0%
Travel and Conferences		5200	0.00	0.00	0.0%
Insurance		5400-5450	0.00	0.00	0.0%
Operations and Housekeeping Services		5500	0.00	0.00	0.0%
Rentals, Leases, Repairs, and Noncapitalized Improvement	nts	5600	0.00	0.00	0.0%
Transfers of Direct Costs		5710	0.00	0.00	0.0%
Transfers of Direct Costs - Interfund		5750	0.00	0.00	0.0%
Professional/Consulting Services and Operating Expenditures		5800	0.00	0.00	0.0%
Communications		5900	0.00	0.00	0.0%
TOTAL, SERVICES AND OTHER OPERATING EXPEND	ITURES		0.00	0.00	0.0%
CAPITAL OUTLAY					
Land		6100	0.00	0.00	0.0%
Land Improvements		6170	0.00	0.00	0.0%
Buildings and Improvements of Buildings		6200	76,525.53	4,500,000.00	5780.4%
Books and Media for New School Libraries or Major Expansion of School Libraries		6300	0.00	0.00	0.0%
Equipment		6400	0.00	0.00	0.0%
Equipment Replacement		6500	0.00	0.00	0.0%
Lease Assets		6600	0.00	0.00	0.0%
TOTAL, CAPITAL OUTLAY			76,525.53	4,500,000.00	5780.4%
OTHER OUTGO (excluding Transfers of Indirect Costs))				
Other Transfers Out					
All Other Transfers Out to All Others		7299	0.00	0.00	0.0%
Debt Service					
Debt Service - Interest		7438	0.00	0.00	0.0%
Other Debt Service - Principal		7439	0.00	0.00	0.0%
TOTAL, OTHER OUTGO (excluding Transfers of Indirect	Costs)		0.00	0.00	0.0%
TOTAL, EXPENDITURES			76,525.53	4,500,000.00	5780.4%

Description	Resource Codes	Object Codes	2021-22 Unaudited Actuals	2022-23 Budget	Percent Difference
INTERFUND TRANSFERS					
INTERFUND TRANSFERS IN					
Other Authorized Interfund Transfers In		8919	0.00	0.00	0.0%
(a) TOTAL, INTERFUND TRANSFERS IN		0010	0.00	0.00	0.0%
INTERFUND TRANSFERS OUT			0.00	0.00	0.0 //
To: State School Building Fund/ County School Facilities Fund		7613	0.00	0.00	0.0%
Other Authorized Interfund Transfers Out		7619	0.00	0.00	0.0%
(b) TOTAL, INTERFUND TRANSFERS OUT			0.00	0.00	0.0%
OTHER SOURCES/USES					
SOURCES					
Proceeds					
Proceeds from Disposal of Capital Assets		8953	0.00	0.00	0.0%
Other Sources					
Transfers from Funds of Lapsed/Reorganized LEAs		8965	0.00	0.00	0.0%
Long-Term Debt Proceeds					
Proceeds from Certificates of Participation		8971	0.00	0.00	0.0%
Proceeds from Leases		8972	0.00	0.00	0.0%
Proceeds from Lease Revenue Bonds		8973	0.00	0.00	0.0%
All Other Financing Sources		8979	0.00	0.00	0.0%
(c) TOTAL, SOURCES			0.00	0.00	0.0%
USES					
Transfers of Funds from Lapsed/Reorganized LEAs		7651	0.00	0.00	0.0%
All Other Financing Uses		7699	0.00	0.00	0.0%
(d) TOTAL, USES		. 555	0.00	0.00	0.0%
CONTRIBUTIONS			5.00	5.60	<u> </u>
Contributions from Unrestricted Revenues		8980	0.00	0.00	0.0%
Contributions from Restricted Revenues		8990	0.00	0.00	0.0%
(e) TOTAL, CONTRIBUTIONS		-	0.00	0.00	0.0%
TOTAL, OTHER FINANCING SOURCES/USES			5.53	5.50	
(a - b + c - d + e)			0.00	0.00	0.09

Description	Function Codes	Object Codes	2021-22 Unaudited Actuals	2022-23 Budget	Percent Difference
A. REVENUES					
1) LCFF Sources		8010-8099	0.00	0.00	0.0%
2) Federal Revenue		8100-8299	0.00	0.00	0.0%
3) Other State Revenue		8300-8599	0.00	0.00	0.0%
4) Other Local Revenue		8600-8799	6,743,263.21	70,000.00	99.0%
5) TOTAL, REVENUES			6,743,263.21	70,000.00	-99.0%
B. EXPENDITURES (Objects 1000-7999)					
1) Instruction	1000-1999		0.00	0.00	0.0%
2) Instruction - Related Services	2000-2999		0.00	0.00	0.0%
3) Pupil Services	3000-3999		0.00	0.00	0.0%
4) Ancillary Services	4000-4999		0.00	0.00	0.0%
5) Community Services	5000-5999		0.00	0.00	0.0%
6) Enterprise	6000-6999		0.00	0.00	0.0%
7) General Administration	7000-7999		0.00	0.00	0.0%
8) Plant Services	8000-8999		76,525.53	4,500,000.00	5780.4%
9) Other Outgo	9000-9999	Except 7600-7699	0.00	0.00	0.0%
10) TOTAL, EXPENDITURES			76,525.53	4,500,000.00	5780.4%
C. EXCESS (DEFICIENCY) OF REVENUES					
OVER EXPENDITURES BEFORE OTHER FINANCING SOURCES AND USES (A5 - B10)			6,666,737.68	(4,430,000.00)	-166.4%
D. OTHER FINANCING SOURCES/USES					
1) Interfund Transfers		0000 0000	0.00	0.00	0.00/
a) Transfers In		8900-8929	0.00	0.00	0.0%
b) Transfers Out		7600-7629	0.00	0.00	0.0%
Other Sources/Uses a) Sources		8930-8979	0.00	0.00	0.0%
b) Uses		7630-7699	0.00	0.00	0.0%
3) Contributions		8980-8999	0.00	0.00	0.0%
4) TOTAL, OTHER FINANCING SOURCES/USES			0.00	0.00	0.0%

Description	Function Codes	Object Codes	2021-22 Unaudited Actuals	2022-23 Budget	Percent Difference
E. NET INCREASE (DECREASE) IN FUND BALANCE (C + D4)			6,666,737.68	(4,430,000.00)	-166.4%
F. FUND BALANCE, RESERVES					
1) Beginning Fund Balance					
a) As of July 1 - Unaudited		9791	10,740,712.57	17,486,329.25	62.8%
b) Audit Adjustments		9793	78,879.00	0.00	-100.0%
c) As of July 1 - Audited (F1a + F1b)			10,819,591.57	17,486,329.25	61.6%
d) Other Restatements		9795	0.00	0.00	0.0%
e) Adjusted Beginning Balance (F1c + F1d)			10,819,591.57	17,486,329.25	61.6%
Ending Balance, June 30 (E + F1e) Components of Ending Fund Balance			17,486,329.25	13,056,329.25	-25.3%
a) Nonspendable Revolving Cash		9711	0.00	0.00	0.0%
Stores		9712	0.00	0.00	0.0%
Prepaid Items		9713	0.00	0.00	0.0%
All Others		9719	0.00	0.00	0.0%
b) Restricted		9740	17,486,329.25	13,056,329.25	-25.3%
c) Committed Stabilization Arrangements		9750	0.00	0.00	0.0%
Other Commitments (by Resource/Object)		9760	0.00	0.00	0.0%
d) Assigned Other Assignments (by Resource/Object)		9780	0.00	0.00	0.0%
e) Unassigned/Unappropriated Reserve for Economic Uncertainties		9789	0.00	0.00	0.0%
Unassigned/Unappropriated Amount		9790	0.00	0.00	0.0%

01 61259 0000000 Form 25

Printed: 9/8/2022 3:12 PM

		2021-22	2022-23
Resource	Description	Unaudited Actuals	Budget
9010	Other Restricted Local	17,486,329.25	13,056,329.25
Total, Restric	cted Balance	17,486,329.25	13,056,329.25

FORM 35 COUNTY SCHOOL FACILITIES FUND

Description	Resource Codes Object Co	2021-22 les Unaudited Actuals	2022-23 Budget	Percent Difference
A. REVENUES				
1) LCFF Sources	8010-809	9 0.00	0.00	0.0%
2) Federal Revenue	8100-829	9 0.00	0.00	0.0%
3) Other State Revenue	8300-859	9 0.00	0.00	0.0%
4) Other Local Revenue	8600-879	9 4,146,202.40	80,000.00	-98.1%
5) TOTAL, REVENUES		4,146,202.40	80,000.00	-98.1%
B. EXPENDITURES				
1) Certificated Salaries	1000-199	9 0.00	0.00	0.0%
2) Classified Salaries	2000-299	9 0.00	0.00	0.0%
3) Employee Benefits	3000-399	9 0.00	0.00	0.0%
4) Books and Supplies	4000-499	9 170,819.98	0.00	-100.0%
5) Services and Other Operating Expenditures	5000-599	9 45,299.70	0.00	-100.0%
6) Capital Outlay	6000-699	9 2,049,264.29	2,500,000.00	22.0%
Other Outgo (excluding Transfers of Indirect Costs)	7100-729 7400-749		0.00	0.0%
8) Other Outgo - Transfers of Indirect Costs	7300-739	9 0.00	0.00	0.0%
9) TOTAL, EXPENDITURES		2,265,383.97	2,500,000.00	10.4%
C. EXCESS (DEFICIENCY) OF REVENUES OVER EXPENDITURES BEFORE OTHER				
FINANCING SOURCES AND USES (A5 - B9)		1,880,818.43	(2,420,000.00)	-228.7%
D. OTHER FINANCING SOURCES/USES				
1) Interfund Transfers a) Transfers In	8900-892	9 0.00	0.00	0.0%
b) Transfers Out	7600-762	9 0.00	0.00	0.0%
Other Sources/Uses a) Sources	8930-897	9 0.00	0.00	0.0%
b) Uses	7630-769	9 0.00	0.00	0.0%
3) Contributions	8980-899	9 0.00	0.00	0.0%
4) TOTAL, OTHER FINANCING SOURCES/USES		0.00	0.00	0.0%

					1
Description	Resource Codes	Object Codes	2021-22 Unaudited Actuals	2022-23 Budget	Percent Difference
E. NET INCREASE (DECREASE) IN FUND BALANCE (C + D4)			1,880,818.43	(2,420,000.00)	-228.7%
F. FUND BALANCE, RESERVES					
Beginning Fund Balance As of July 1 - Unaudited		9791	10,009,849.11	11,974,694.54	19.6%
b) Audit Adjustments		9793	84,027.00	0.00	-100.0%
c) As of July 1 - Audited (F1a + F1b)			10,093,876.11	11,974,694.54	18.6%
d) Other Restatements		9795	0.00	0.00	0.0%
e) Adjusted Beginning Balance (F1c + F1d)			10,093,876.11	11,974,694.54	18.6%
Ending Balance, June 30 (E + F1e) Components of Ending Fund Balance a) Nonspendable			11,974,694.54	9,554,694.54	-20.2%
Revolving Cash		9711	0.00	0.00	0.0%
Stores		9712	0.00	0.00	0.0%
Prepaid Items		9713	0.00	0.00	0.0%
All Others		9719	0.00	0.00	0.0%
b) Restricted		9740	11,974,694.54	9,554,694.54	-20.2%
c) Committed Stabilization Arrangements		9750	0.00	0.00	0.0%
Other Commitments		9760	0.00	0.00	0.0%
d) Assigned Other Assignments		9780	0.00	0.00	0.0%
e) Unassigned/Unappropriated Reserve for Economic Uncertainties		9789	0.00	0.00	0.0%
Unassigned/Unappropriated Amount		9790	0.00	0.00	0.0%

Description	Resource Codes	Object Codes	2021-22 Unaudited Actuals	2022-23 Budget	Percent Difference
G. ASSETS					
1) Cash a) in County Treasury		9110	11,962,560.03		
Fair Value Adjustment to Cash in County Treasur	ту	9111	76,560.38		
b) in Banks		9120	0.00		
c) in Revolving Cash Account		9130	0.00		
d) with Fiscal Agent/Trustee		9135	0.00		
e) Collections Awaiting Deposit		9140	0.00		
2) Investments		9150	0.00		
3) Accounts Receivable		9200	19,433.49		
4) Due from Grantor Government		9290	0.00		
5) Due from Other Funds		9310	0.00		
6) Stores		9320	0.00		
7) Prepaid Expenditures		9330	0.00		
8) Other Current Assets		9340	0.00		
9) Lease Receivable		9380	0.00		
10) TOTAL, ASSETS			12,058,553.90		
H. DEFERRED OUTFLOWS OF RESOURCES					
Deferred Outflows of Resources		9490	0.00		
2) TOTAL, DEFERRED OUTFLOWS			0.00		
I. LIABILITIES					
1) Accounts Payable		9500	83,859.36		
2) Due to Grantor Governments		9590	0.00		
3) Due to Other Funds		9610	0.00		
4) Current Loans		9640	0.00		
5) Unearned Revenue		9650	0.00		
6) TOTAL, LIABILITIES			83,859.36		
J. DEFERRED INFLOWS OF RESOURCES					
1) Deferred Inflows of Resources		9690	0.00		
2) TOTAL, DEFERRED INFLOWS			0.00		
K. FUND EQUITY					
Ending Fund Balance, June 30 (must agree with line F2) (G9 + H2) - (I6 + J2)			11,974,694.54		

Description	Resource Codes	Object Codes	2021-22 Unaudited Actuals	2022-23 Budget	Percent Difference
FEDERAL REVENUE					
All Other Federal Revenue		8290	0.00	0.00	0.0%
TOTAL, FEDERAL REVENUE			0.00	0.00	0.0%
OTHER STATE REVENUE					
School Facilities Apportionments		8545	0.00	0.00	0.0%
Pass-Through Revenues from State Sources		8587	0.00	0.00	0.0%
All Other State Revenue		8590	0.00	0.00	0.0%
TOTAL, OTHER STATE REVENUE			0.00	0.00	0.0%
OTHER LOCAL REVENUE					
Sales Sale of Equipment/Supplies		8631	0.00	0.00	0.0%
Leases and Rentals		8650	0.00	0.00	0.0%
Interest		8660	93,500.32	80,000.00	-14.4%
Net Increase (Decrease) in the Fair Value of Investments	S	8662	(7,466.62)	0.00	-100.0%
Other Local Revenue					
All Other Local Revenue		8699	4,060,168.70	0.00	-100.0%
All Other Transfers In from All Others		8799	0.00	0.00	0.0%
TOTAL, OTHER LOCAL REVENUE			4,146,202.40	80,000.00	-98.1%
TOTAL, REVENUES			4,146,202.40	80,000.00	-98.1%

Description	Resource Codes	Object Codes	2021-22 Unaudited Actuals	2022-23 Budget	Percent Difference
CLASSIFIED SALARIES					
Classified Support Salaries		2200	0.00	0.00	0.0%
Classified Supervisors' and Administrators' Salaries		2300	0.00	0.00	0.0%
Clerical, Technical and Office Salaries		2400	0.00	0.00	0.0%
Other Classified Salaries		2900	0.00	0.00	0.0%
TOTAL, CLASSIFIED SALARIES			0.00	0.00	0.0%
EMPLOYEE BENEFITS					
STRS		3101-3102	0.00	0.00	0.0%
PERS		3201-3202	0.00	0.00	0.0%
OASDI/Medicare/Alternative		3301-3302	0.00	0.00	0.0%
Health and Welfare Benefits		3401-3402	0.00	0.00	0.0%
Unemployment Insurance		3501-3502	0.00	0.00	0.0%
Workers' Compensation		3601-3602	0.00	0.00	0.0%
OPEB, Allocated		3701-3702	0.00	0.00	0.0%
OPEB, Active Employees		3751-3752	0.00	0.00	0.0%
Other Employee Benefits		3901-3902	0.00	0.00	0.0%
TOTAL, EMPLOYEE BENEFITS			0.00	0.00	0.0%
BOOKS AND SUPPLIES					
Books and Other Reference Materials		4200	0.00	0.00	0.0%
Materials and Supplies		4300	0.00	0.00	0.0%
Noncapitalized Equipment		4400	170,819.98	0.00	-100.0%
TOTAL, BOOKS AND SUPPLIES			170,819.98	0.00	-100.0%

Description Resource (Codes Object Codes	2021-22 Unaudited Actuals	2022-23 Budget	Percent Difference
SERVICES AND OTHER OPERATING EXPENDITURES				
Subagreements for Services	5100	0.00	0.00	0.09
Travel and Conferences	5200	0.00	0.00	0.0
Insurance	5400-5450	0.00	0.00	0.0
Operations and Housekeeping Services	5500	0.00	0.00	0.0
Rentals, Leases, Repairs, and Noncapitalized Improvements	5600	0.00	0.00	0.0
Transfers of Direct Costs	5710	0.00	0.00	0.0
Transfers of Direct Costs - Interfund	5750	0.00	0.00	0.0
Professional/Consulting Services and Operating Expenditures	5800	45,299.70	0.00	-100.0
Communications	5900	0.00	0.00	0.0
TOTAL, SERVICES AND OTHER OPERATING EXPENDITURES		45,299.70	0.00	-100.0
CAPITAL OUTLAY				
Land	6100	0.00	0.00	0.0
Land Improvements	6170	0.00	0.00	0.0
Buildings and Improvements of Buildings	6200	1,993,926.79	2,500,000.00	25.4
Books and Media for New School Libraries or Major Expansion of School Libraries	6300	0.00	0.00	0.0
Equipment	6400	55,337.50	0.00	-100.0
Equipment Replacement	6500	0.00	0.00	0.0
Lease Assets	6600	0.00	0.00	0.0
TOTAL, CAPITAL OUTLAY		2,049,264.29	2,500,000.00	22.0
OTHER OUTGO (excluding Transfers of Indirect Costs)				
Other Transfers Out				
Transfers of Pass-Through Revenues To Districts or Charter Schools	7211	0.00	0.00	0.0
To County Offices	7212	0.00	0.00	0.0
To JPAs	7213	0.00	0.00	0.0
All Other Transfers Out to All Others	7299	0.00	0.00	0.0
Debt Service				
Debt Service - Interest	7438	0.00	0.00	0.0
Other Debt Service - Principal	7439	0.00	0.00	0.0
TOTAL, OTHER OUTGO (excluding Transfers of Indirect Costs)		0.00	0.00	0.0
FOTAL, EXPENDITURES		2,265,383.97	2,500,000.00	10.4

Description	Resource Codes	Object Codes	2021-22 Unaudited Actuals	2022-23 Budget	Percent Difference
INTERFUND TRANSFERS					
INTERFUND TRANSFERS IN					
To: State School Building Fund/ County School Facilities Fund					
From: All Other Funds		8913	0.00	0.00	0.0%
Other Authorized Interfund Transfers In		8919	0.00	0.00	0.0%
(a) TOTAL, INTERFUND TRANSFERS IN			0.00	0.00	0.0%
INTERFUND TRANSFERS OUT					
To: State School Building Fund/					
County School Facilities Fund		7613	0.00	0.00	0.0%
Other Authorized Interfund Transfers Out		7619	0.00	0.00	0.0%
(b) TOTAL, INTERFUND TRANSFERS OUT			0.00	0.00	0.0%

Description	Resource Codes	Object Codes	2021-22 Unaudited Actuals	2022-23 Budget	Percent Difference
OTHER SOURCES/USES					
SOURCES					
Proceeds					
Proceeds from Disposal of Capital Assets		8953	0.00	0.00	0.0%
Other Sources					
Transfers from Funds of Lapsed/Reorganized LEAs		8965	0.00	0.00	0.0%
Long-Term Debt Proceeds Proceeds from Certificates of Participation		8971	0.00	0.00	0.0%
Proceeds from Leases		8972	0.00	0.00	0.0%
Proceeds from Lease Revenue Bonds		8973	0.00	0.00	0.0%
All Other Financing Sources		8979	0.00	0.00	0.0%
(c) TOTAL, SOURCES			0.00	0.00	0.0%
USES					
Transfers of Funds from Lapsed/Reorganized LEAs		7651	0.00	0.00	0.0%
(d) TOTAL, USES			0.00	0.00	0.0%
CONTRIBUTIONS					
Contributions from Unrestricted Revenues		8980	0.00	0.00	0.0%
Contributions from Restricted Revenues		8990	0.00	0.00	0.0%
(e) TOTAL, CONTRIBUTIONS			0.00	0.00	0.0%
TOTAL, OTHER FINANCING SOURCES/USES (a - b + c - d + e)			0.00	0.00	0.0%

Description	Function Codes	Object Codes	2021-22 Unaudited Actuals	2022-23 Budget	Percent Difference
A. REVENUES					
1) LCFF Sources		8010-8099	0.00	0.00	0.0%
2) Federal Revenue		8100-8299	0.00	0.00	0.0%
3) Other State Revenue		8300-8599	0.00	0.00	0.0%
4) Other Local Revenue		8600-8799	4,146,202.40	80,000.00	-98.1%
5) TOTAL, REVENUES			4,146,202.40	80,000.00	-98.1%
B. EXPENDITURES (Objects 1000-7999)					
1) Instruction	1000-1999		0.00	0.00	0.0%
2) Instruction - Related Services	2000-2999		0.00	0.00	0.0%
3) Pupil Services	3000-3999		0.00	0.00	0.0%
4) Ancillary Services	4000-4999		0.00	0.00	0.0%
5) Community Services	5000-5999		0.00	0.00	0.0%
6) Enterprise	6000-6999		0.00	0.00	0.0%
7) General Administration	7000-7999		0.00	0.00	0.0%
8) Plant Services	8000-8999		2,265,383.97	2,500,000.00	10.4%
9) Other Outgo	9000-9999	Except 7600-7699	0.00	0.00	0.0%
10) TOTAL, EXPENDITURES			2,265,383.97	2,500,000.00	10.4%
C. EXCESS (DEFICIENCY) OF REVENUES					
OVER EXPENDITURES BEFORE OTHER FINANCING SOURCES AND USES (A5 - B10)			1,880,818.43	(2,420,000.00)	-228.7%
D. OTHER FINANCING SOURCES/USES					
Interfund Transfers a) Transfers In		8900-8929	0.00	0.00	0.0%
b) Transfers Out		7600-7629	0.00	0.00	0.0%
2) Other Sources/Uses			5.50	3.30	2.070
a) Sources		8930-8979	0.00	0.00	0.0%
b) Uses		7630-7699	0.00	0.00	0.0%
3) Contributions		8980-8999	0.00	0.00	0.0%
4) TOTAL, OTHER FINANCING SOURCES/USES			0.00	0.00	0.0%

Printed: 9/8/2022 3:12 PM

Description	Function Codes	Object Codes	2021-22 Unaudited Actuals	2022-23 Budget	Percent Difference
E. NET INCREASE (DECREASE) IN FUND BALANCE (C + D4)			1,880,818.43	(2,420,000.00)	-228.7%
F. FUND BALANCE, RESERVES					
1) Beginning Fund Balance					
a) As of July 1 - Unaudited		9791	10,009,849.11	11,974,694.54	19.6%
b) Audit Adjustments		9793	84,027.00	0.00	-100.0%
c) As of July 1 - Audited (F1a + F1b)			10,093,876.11	11,974,694.54	18.6%
d) Other Restatements		9795	0.00	0.00	0.0%
e) Adjusted Beginning Balance (F1c + F1d)			10,093,876.11	11,974,694.54	18.6%
Ending Balance, June 30 (E + F1e) Components of Ending Fund Balance			11,974,694.54	9,554,694.54	-20.2%
a) Nonspendable Revolving Cash		9711	0.00	0.00	0.0%
Stores		9712	0.00	0.00	0.0%
Prepaid Items		9713	0.00	0.00	0.0%
All Others		9719	0.00	0.00	0.0%
b) Restricted		9740	11,974,694.54	9,554,694.54	-20.2%
c) Committed Stabilization Arrangements		9750	0.00	0.00	0.0%
Other Commitments (by Resource/Object)		9760	0.00	0.00	0.0%
d) Assigned Other Assignments (by Resource/Object)		9780	0.00	0.00	0.0%
e) Unassigned/Unappropriated Reserve for Economic Uncertainties		9789	0.00	0.00	0.0%
Unassigned/Unappropriated Amount		9790	0.00	0.00	0.0%

		2021-22	2022-23
Resource	Description	Unaudited Actuals	Budget
7710	State School Facilities Projects	11,974,194.54	9,554,194.54
9010	Other Restricted Local	500.00	500.00
		<u></u>	
Total, Restric	ted Balance	11,974,694.54	9,554,694.54

FORM 40 SPECIAL RESERVE FUND FOR CAPITAL OUTLAY PROJECTS

Description	Resource Codes	Object Codes	2021-22 Unaudited Actuals	2022-23 Budget	Percent Difference
A. REVENUES					
1) LCFF Sources		8010-8099	0.00	0.00	0.0%
2) Federal Revenue		8100-8299	0.00	0.00	0.0%
3) Other State Revenue		8300-8599	0.00	0.00	0.0%
4) Other Local Revenue		8600-8799	55,845.87	6,000.00	-89.3%
5) TOTAL, REVENUES			55,845.87	6,000.00	-89.3%
B. EXPENDITURES					
1) Certificated Salaries		1000-1999	0.00	0.00	0.0%
2) Classified Salaries		2000-2999	228.30	0.00	-100.0%
3) Employee Benefits		3000-3999	57.07	0.00	-100.0%
4) Books and Supplies		4000-4999	0.00	0.00	0.0%
5) Services and Other Operating Expenditures		5000-5999	30,284.31	0.00	-100.0%
6) Capital Outlay		6000-6999	13,074.75	0.00	-100.0%
Other Outgo (excluding Transfers of Indirect Costs)		7100-7299, 7400-7499	0.00	0.00	0.0%
8) Other Outgo - Transfers of Indirect Costs		7300-7399	0.00	0.00	0.0%
9) TOTAL, EXPENDITURES			43,644.43	0.00	-100.0%
C. EXCESS (DEFICIENCY) OF REVENUES OVER EXPENDITURES BEFORE OTHER			40 204 44	0.000.00	50.0%
D. OTHER FINANCING SOURCES/USES			12,201.44	6,000.00	-50.8%
Interfund Transfers a) Transfers In		8900-8929	0.00	0.00	0.0%
b) Transfers Out		7600-7629	0.00	0.00	0.0%
Other Sources/Uses a) Sources		8930-8979	0.00	0.00	0.0%
b) Uses		7630-7699	0.00	0.00	0.0%
3) Contributions		8980-8999	0.00	0.00	0.0%
4) TOTAL, OTHER FINANCING SOURCES/USES			0.00	0.00	0.0%

Description	Resource Codes	Object Codes	2021-22 Unaudited Actuals	2022-23 Budget	Percent Difference
E. NET INCREASE (DECREASE) IN FUND BALANCE (C + D4)			12,201.44	6,000.00	-50.8%
F. FUND BALANCE, RESERVES					
Beginning Fund Balance a) As of July 1 - Unaudited		9791	729,270.36	747,681.80	2.5%
b) Audit Adjustments		9793	6,210.00	0.00	-100.0%
c) As of July 1 - Audited (F1a + F1b)			735,480.36	747,681.80	1.7%
d) Other Restatements		9795	0.00	0.00	0.0%
e) Adjusted Beginning Balance (F1c + F1d)			735,480.36	747,681.80	1.7%
Ending Balance, June 30 (E + F1e) Components of Ending Fund Balance			747,681.80	753,681.80	0.8%
a) Nonspendable Revolving Cash		9711	0.00	0.00	0.0%
Stores		9712	0.00	0.00	0.0%
Prepaid Items		9713	0.00	0.00	0.0%
All Others		9719	0.00	0.00	0.0%
b) Restricted		9740	747,681.80	753,681.80	0.8%
c) Committed Stabilization Arrangements		9750	0.00	0.00	0.0%
Other Commitments		9760	0.00	0.00	0.0%
d) Assigned Other Assignments		9780	0.00	0.00	0.0%
e) Unassigned/Unappropriated Reserve for Economic Uncertainties		9789	0.00	0.00	0.0%
Unassigned/Unappropriated Amount		9790	0.00	0.00	0.0%

Γ					-
Description	Resource Codes	Object Codes	2021-22 Unaudited Actuals	2022-23 Budget	Percent Difference
G. ASSETS					
1) Cash a) in County Treasury		9110	730,348.71		
Fair Value Adjustment to Cash in County Treasur	у	9111	4,674.23		
b) in Banks	•	9120	0.00		
c) in Revolving Cash Account		9130	0.00		
d) with Fiscal Agent/Trustee		9135	0.00		
e) Collections Awaiting Deposit		9140	0.00		
2) Investments		9150	0.00		
3) Accounts Receivable		9200	1,189.04		
4) Due from Grantor Government		9290	0.00		
5) Due from Other Funds		9310	55,371.18		
6) Stores		9320	0.00		
7) Prepaid Expenditures		9330	0.00		
8) Other Current Assets		9340	0.00		
9) Lease Receivable		9380	0.00		
10) TOTAL, ASSETS			791,583.16		
H. DEFERRED OUTFLOWS OF RESOURCES					
1) Deferred Outflows of Resources		9490	0.00		
2) TOTAL, DEFERRED OUTFLOWS			0.00		
I. LIABILITIES					
1) Accounts Payable		9500	43,901.36		
2) Due to Grantor Governments		9590	0.00		
3) Due to Other Funds		9610	0.00		
4) Current Loans		9640	0.00		
5) Unearned Revenue		9650	0.00		
6) TOTAL, LIABILITIES			43,901.36		
J. DEFERRED INFLOWS OF RESOURCES					
1) Deferred Inflows of Resources		9690	0.00		
2) TOTAL, DEFERRED INFLOWS			0.00		
K. FUND EQUITY					
Ending Fund Balance, June 30 (must agree with line F2) (G9 + H2) - (I6 + J2)			747,681.80		

Description	Resource Codes	Object Codes	2021-22 Unaudited Actuals	2022-23 Budget	Percent Difference
FEDERAL REVENUE					
FEMA		8281	0.00	0.00	0.0%
All Other Federal Revenue		8290	0.00	0.00	0.0%
TOTAL, FEDERAL REVENUE			0.00	0.00	0.0%
OTHER STATE REVENUE					
Pass-Through Revenues from State Sources		8587	0.00	0.00	0.0%
California Clean Energy Jobs Act	6230	8590	0.00	0.00	0.0%
All Other State Revenue	All Other	8590	0.00	0.00	0.0%
TOTAL, OTHER STATE REVENUE			0.00	0.00	0.0%
OTHER LOCAL REVENUE					
Other Local Revenue					
Community Redevelopment Funds Not Subject to LCFF Deduction		8625	0.00	0.00	0.0%
Sales Sale of Equipment/Supplies		8631	0.00	0.00	0.0%
Leases and Rentals		8650	0.00	0.00	0.0%
Interest		8660	5,516.15	6,000.00	8.8%
Net Increase (Decrease) in the Fair Value of Inves	stments	8662	(1,535.77)	0.00	-100.0%
Other Local Revenue					
All Other Local Revenue		8699	51,865.49	0.00	-100.0%
All Other Transfers In from All Others		8799	0.00	0.00	0.0%
TOTAL, OTHER LOCAL REVENUE			55,845.87	6,000.00	-89.3%
TOTAL, REVENUES			55,845.87	6,000.00	-89.3%

Description	Resource Codes	Object Codes	2021-22 Unaudited Actuals	2022-23 Budget	Percent Difference
CLASSIFIED SALARIES					
Classified Support Salaries		2200	228.30	0.00	-100.0%
Classified Supervisors' and Administrators' Salaries		2300	0.00	0.00	0.0%
Clerical, Technical and Office Salaries		2400	0.00	0.00	0.0%
Other Classified Salaries		2900	0.00	0.00	0.0%
TOTAL, CLASSIFIED SALARIES			228.30	0.00	-100.0%
EMPLOYEE BENEFITS					
STRS		3101-3102	0.00	0.00	0.0%
PERS		3201-3202	26.37	0.00	-100.0%
OASDI/Medicare/Alternative		3301-3302	17.47	0.00	-100.0%
Health and Welfare Benefits		3401-3402	0.37	0.00	-100.0%
Unemployment Insurance		3501-3502	5.60	0.00	-100.0%
Workers' Compensation		3601-3602	7.26	0.00	-100.0%
OPEB, Allocated		3701-3702	0.00	0.00	0.0%
OPEB, Active Employees		3751-3752	0.00	0.00	0.0%
Other Employee Benefits		3901-3902	0.00	0.00	0.0%
TOTAL, EMPLOYEE BENEFITS			57.07	0.00	-100.0%
BOOKS AND SUPPLIES					
Books and Other Reference Materials		4200	0.00	0.00	0.0%
Materials and Supplies		4300	0.00	0.00	0.0%
Noncapitalized Equipment		4400	0.00	0.00	0.0%
TOTAL, BOOKS AND SUPPLIES			0.00	0.00	0.0%

December 1997	on the second se	2021-22	2022-23	Percent
	source Codes Object Codes	Unaudited Actuals	Budget	Difference
SERVICES AND OTHER OPERATING EXPENDITURES				
Subagreements for Services	5100	0.00	0.00	0.0%
Travel and Conferences	5200	0.00	0.00	0.0%
Insurance	5400-5450	0.00	0.00	0.0%
Operations and Housekeeping Services	5500	0.00	0.00	0.0%
Rentals, Leases, Repairs, and Noncapitalized Improvements	5600	0.00	0.00	0.0%
Transfers of Direct Costs	5710	0.00	0.00	0.0%
Transfers of Direct Costs - Interfund	5750	0.00	0.00	0.0%
Professional/Consulting Services and Operating Expenditures	5800	30,284.31	0.00	-100.0%
Communications	5900	0.00	0.00	0.0%
TOTAL, SERVICES AND OTHER OPERATING EXPENDITUR	RES	30,284.31	0.00	-100.0%
CAPITAL OUTLAY				
Land	6100	0.00	0.00	0.0%
Land Improvements	6170	0.00	0.00	0.0%
Buildings and Improvements of Buildings	6200	13,074.75	0.00	-100.0%
Books and Media for New School Libraries or Major Expansion of School Libraries	6300	0.00	0.00	0.0%
Equipment	6400	0.00	0.00	0.0%
Equipment Replacement	6500	0.00	0.00	0.0%
Lease Assets	6600	0.00	0.00	0.0%
TOTAL, CAPITAL OUTLAY		13,074.75	0.00	-100.0%
OTHER OUTGO (excluding Transfers of Indirect Costs)				
Other Transfers Out				
Transfers of Pass-Through Revenues To Districts or Charter Schools	7211	0.00	0.00	0.0%
To County Offices	7212	0.00	0.00	0.0%
To JPAs	7213	0.00	0.00	0.0%
All Other Transfers Out to All Others	7299	0.00	0.00	0.0%
Debt Service				
Debt Service - Interest	7438	0.00	0.00	0.0%
Other Debt Service - Principal	7439	0.00	0.00	0.0%
TOTAL, OTHER OUTGO (excluding Transfers of Indirect Cost	s)	0.00	0.00	0.0%
TOTAL, EXPENDITURES		43,644.43	0.00	-100.0%

Description	Resource Codes	Object Codes	2021-22 Unaudited Actuals	2022-23 Budget	Percent Difference
INTERFUND TRANSFERS					
INTERFUND TRANSFERS IN					
From: General Fund/CSSF		8912	0.00	0.00	0.0%
Other Authorized Interfund Transfers In		8919	0.00	0.00	0.0%
(a) TOTAL, INTERFUND TRANSFERS IN			0.00	0.00	0.0%
INTERFUND TRANSFERS OUT					
To: General Fund/CSSF		7612	0.00	0.00	0.09
To: State School Building Fund/ County School Facilities Fund		7613	0.00	0.00	0.09
Other Authorized Interfund Transfers Out		7619	0.00	0.00	0.09
(b) TOTAL, INTERFUND TRANSFERS OUT			0.00	0.00	0.0%

Description	Resource Codes	Object Codes	2021-22 Unaudited Actuals	2022-23 Budget	Percent Difference
OTHER SOURCES/USES		,			
SOURCES					
Proceeds					
Proceeds from Disposal of Capital Assets		8953	0.00	0.00	0.0%
Other Sources					
Transfers from Funds of Lapsed/Reorganized LEAs		8965	0.00	0.00	0.0%
Long-Term Debt Proceeds Proceeds from Certificates		0074	0.00	0.00	0.0%
of Participation		8971	0.00	0.00	0.0%
Proceeds from Leases		8972	0.00	0.00	0.0%
Proceeds from Lease Revenue Bonds		8973	0.00	0.00	0.0%
All Other Financing Sources		8979	0.00	0.00	0.0%
(c) TOTAL, SOURCES			0.00	0.00	0.0%
USES					
Transfers of Funds from Lapsed/Reorganized LEAs		7651	0.00	0.00	0.0%
All Other Financing Uses		7699	0.00	0.00	0.0%
(d) TOTAL, USES			0.00	0.00	0.0%
CONTRIBUTIONS					
Contributions from Unrestricted Revenues		8980	0.00	0.00	0.0%
Contributions from Restricted Revenues		8990	0.00	0.00	0.0%
(e) TOTAL, CONTRIBUTIONS			0.00	0.00	0.0%
TOTAL, OTHER FINANCING SOURCES/USES (a - b + c - d + e)			0.00	0.00	0.0%

Description	Function Codes	Object Codes	2021-22 Unaudited Actuals	2022-23 Budget	Percent Difference
A. REVENUES					
1) LCFF Sources		8010-8099	0.00	0.00	0.0%
2) Federal Revenue		8100-8299	0.00	0.00	0.0%
3) Other State Revenue		8300-8599	0.00	0.00	0.0%
4) Other Local Revenue		8600-8799	55,845.87	6,000.00	-89.3%
5) TOTAL, REVENUES			55,845.87	6,000.00	-89.3%
B. EXPENDITURES (Objects 1000-7999)					
1) Instruction	1000-1999		0.00	0.00	0.0%
2) Instruction - Related Services	2000-2999		0.00	0.00	0.0%
3) Pupil Services	3000-3999		0.00	0.00	0.0%
4) Ancillary Services	4000-4999		0.00	0.00	0.0%
5) Community Services	5000-5999		0.00	0.00	0.0%
6) Enterprise	6000-6999		0.00	0.00	0.0%
7) General Administration	7000-7999		0.00	0.00	0.0%
8) Plant Services	8000-8999		43,644.43	0.00	-100.0%
9) Other Outgo	9000-9999	Except 7600-7699	0.00	0.00	0.0%
10) TOTAL, EXPENDITURES			43,644.43	0.00	-100.0%
C. EXCESS (DEFICIENCY) OF REVENUES					
OVER EXPENDITURES BEFORE OTHER FINANCING SOURCES AND USES (A5 - B10)			12,201.44	6,000.00	-50.8%
D. OTHER FINANCING SOURCES/USES					
1) Interfund Transfers					
a) Transfers In		8900-8929	0.00	0.00	0.0%
b) Transfers Out		7600-7629	0.00	0.00	0.0%
Other Sources/Uses a) Sources		8930-8979	0.00	0.00	0.0%
b) Uses		7630-7699	0.00	0.00	0.0%
3) Contributions		8980-8999	0.00	0.00	0.0%
4) TOTAL, OTHER FINANCING SOURCES/USES			0.00	0.00	0.0%

Description	Function Codes	Object Codes	2021-22 Unaudited Actuals	2022-23 Budget	Percent Difference
E. NET INCREASE (DECREASE) IN FUND BALANCE (C + D4)			12,201.44	6,000.00	-50.8%
F. FUND BALANCE, RESERVES					
1) Beginning Fund Balance					
a) As of July 1 - Unaudited		9791	729,270.36	747,681.80	2.5%
b) Audit Adjustments		9793	6,210.00	0.00	-100.0%
c) As of July 1 - Audited (F1a + F1b)			735,480.36	747,681.80	1.7%
d) Other Restatements		9795	0.00	0.00	0.0%
e) Adjusted Beginning Balance (F1c + F1d)			735,480.36	747,681.80	1.7%
Ending Balance, June 30 (E + F1e) Components of Ending Fund Balance			747,681.80	753,681.80	0.8%
a) Nonspendable Revolving Cash		9711	0.00	0.00	0.0%
Stores		9712	0.00	0.00	0.0%
Prepaid Items		9713	0.00	0.00	0.0%
All Others		9719	0.00	0.00	0.0%
b) Restricted		9740	747,681.80	753,681.80	0.8%
c) Committed Stabilization Arrangements		9750	0.00	0.00	0.0%
Other Commitments (by Resource/Object)		9760	0.00	0.00	0.0%
d) Assigned Other Assignments (by Resource/Object)		9780	0.00	0.00	0.0%
e) Unassigned/Unappropriated Reserve for Economic Uncertainties		9789	0.00	0.00	0.0%
Unassigned/Unappropriated Amount		9790	0.00	0.00	0.0%

Printed: 9/8/2022 3:23 PM

		2021-22	2022-23
Resource Description		Unaudited Actuals	Budget
7810	Other Restricted State	175,415.90	175,415.90
9010	Other Restricted Local	572,265.90	578,265.90
Total, Restric	ted Balance	747,681.80	753,681.80

FORM 51 BOND INTEREST AND REDEMPTION FUND

Description	Resource Codes	Object Codes	2021-22 Unaudited Actuals	2022-23 Budget	Percent Difference
A. REVENUES					
1) LCFF Sources		8010-8099	0.00	0.00	0.0%
2) Federal Revenue		8100-8299	1,095,822.58	1,162,060.00	6.0%
3) Other State Revenue		8300-8599	452,699.84	409,000.00	-9.7%
4) Other Local Revenue		8600-8799	107,060,061.02	96,369,730.00	-10.0%
5) TOTAL, REVENUES			108,608,583.44	97,940,790.00	-9.8%
B. EXPENDITURES					
1) Certificated Salaries		1000-1999	0.00	0.00	0.0%
2) Classified Salaries		2000-2999	0.00	0.00	0.0%
3) Employee Benefits		3000-3999	0.00	0.00	0.0%
4) Books and Supplies		4000-4999	0.00	0.00	0.0%
5) Services and Other Operating Expenditures		5000-5999	0.00	0.00	0.0%
6) Capital Outlay		6000-6999	0.00	0.00	0.0%
Other Outgo (excluding Transfers of Indirect Costs)		7100-7299, 7400-7499	136,660,678.93	94,581,475.00	-30.8%
8) Other Outgo - Transfers of Indirect Costs		7300-7399	0.00	0.00	0.0%
9) TOTAL, EXPENDITURES			136,660,678.93	94,581,475.00	-30.8%
C. EXCESS (DEFICIENCY) OF REVENUES					
OVER EXPENDITURES BEFORE OTHER FINANCING SOURCES AND USES (A5 - B9)			(28,052,095.49)	3,359,315.00	-112.0%
D. OTHER FINANCING SOURCES/USES					
Interfund Transfers a) Transfers In		8900-8929	0.00	0.00	0.0%
b) Transfers Out		7600-7629	0.00	0.00	0.0%
Other Sources/Uses a) Sources		8930-8979	147,051,983.04	0.00	-100.0%
b) Uses		7630-7699	102,395,000.00	0.00	-100.0%
3) Contributions		8980-8999	0.00	0.00	0.0%
4) TOTAL, OTHER FINANCING SOURCES/USES			44,656,983.04	0.00	-100.0%

Description	Resource Codes	Object Codes	2021-22 Unaudited Actuals	2022-23 Budget	Percent Difference
E. NET INCREASE (DECREASE) IN FUND BALANCE (C + D4)			16,604,887.55	3,359,315.00	-79.8%
F. FUND BALANCE, RESERVES					
Beginning Fund Balance As of July 1 - Unaudited		9791	114,563,540.55	131,168,428.10	14.5%
b) Audit Adjustments		9793	0.00	0.00	0.0%
c) As of July 1 - Audited (F1a + F1b)			114,563,540.55	131,168,428.10	14.5%
d) Other Restatements		9795	0.00	0.00	0.0%
e) Adjusted Beginning Balance (F1c + F1d)			114,563,540.55	131,168,428.10	14.5%
Ending Balance, June 30 (E + F1e) Components of Ending Fund Balance a) Nonspendable			131,168,428.10	134,527,743.10	2.6%
Revolving Cash		9711	0.00	0.00	0.0%
Stores		9712	0.00	0.00	0.0%
Prepaid Items		9713	0.00	0.00	0.0%
All Others		9719	0.00	0.00	0.0%
b) Restricted		9740	131,168,428.10	134,527,743.10	2.6%
c) Committed Stabilization Arrangements		9750	0.00	0.00	0.0%
Other Commitments		9760	0.00	0.00	0.0%
d) Assigned Other Assignments		9780	0.00	0.00	0.0%
e) Unassigned/Unappropriated Reserve for Economic Uncertainties		9789	0.00	0.00	0.0%
Unassigned/Unappropriated Amount		9790	0.00	0.00	0.0%

Description	Resource Codes	Object Codes	2021-22 Unaudited Actuals	2022-23 Budget	Percent Difference
G. ASSETS					
1) Cash		0440	120 050 100 55		
a) in County Treasury		9110	130,956,196.55		
Fair Value Adjustment to Cash in County Treasury		9111	0.00		
b) in Banks		9120	0.00		
c) in Revolving Cash Account		9130	0.00		
d) with Fiscal Agent/Trustee		9135	0.00		
e) Collections Awaiting Deposit		9140	0.00		
2) Investments		9150	0.00		
3) Accounts Receivable		9200	212,231.55		
4) Due from Grantor Government		9290	0.00		
5) Due from Other Funds		9310	0.00		
6) Stores		9320	0.00		
7) Prepaid Expenditures		9330	0.00		
8) Other Current Assets		9340	0.00		
9) TOTAL, ASSETS			131,168,428.10		
H. DEFERRED OUTFLOWS OF RESOURCES			2 , 12, 2		
Deferred Outflows of Resources		9490	0.00		
2) TOTAL, DEFERRED OUTFLOWS			0.00		
I. LIABILITIES					
1) Accounts Payable		9500	0.00		
2) Due to Grantor Governments		9590	0.00		
3) Due to Other Funds		9610	0.00		
4) Current Loans		9640	0.00		
5) Unearned Revenue		9650	0.00		
		9000			
6) TOTAL, LIABILITIES			0.00		
J. DEFERRED INFLOWS OF RESOURCES					
1) Deferred Inflows of Resources		9690	0.00		
2) TOTAL, DEFERRED INFLOWS			0.00		
K. FUND EQUITY					
Ending Fund Balance, June 30 (must agree with line F2) (G9 + H2) - (I6 + J2)			131,168,428.10		

			2021-22	2022-23	Percent
Description	Resource Codes	Object Codes	Unaudited Actuals	Budget	Difference
FEDERAL REVENUE					
All Other Federal Revenue		8290	1,095,822.58	1,162,060.00	6.0%
TOTAL, FEDERAL REVENUE			1,095,822.58	1,162,060.00	6.0%
OTHER STATE REVENUE					
Tax Relief Subventions Voted Indebtedness Levies					
Homeowners' Exemptions		8571	452,699.84	409,000.00	-9.7%
Other Subventions/In-Lieu Taxes		8572	0.00	0.00	0.0%
TOTAL, OTHER STATE REVENUE			452,699.84	409,000.00	-9.7%
OTHER LOCAL REVENUE					
Other Local Revenue County and District Taxes Voted Indebtedness Levies					
Secured Roll		8611	95,188,391.72	83,675,165.00	-12.1%
Unsecured Roll		8612	3,542,118.94	3,800,000.00	7.3%
Prior Years' Taxes		8613	1,022,744.18	1,000,000.00	-2.2%
Supplemental Taxes		8614	3,506,344.71	3,700,000.00	5.5%
Penalties and Interest from Delinguent Non-LCFF					
Taxes		8629	0.00	0.00	0.0%
Interest		8660	756,246.53	1,150,350.00	52.1%
Net Increase (Decrease) in the Fair Value of Investment	s	8662	0.00	0.00	0.0%
Other Local Revenue					
All Other Local Revenue		8699	3,044,214.94	3,044,215.00	0.0%
All Other Transfers In from All Others		8799	0.00	0.00	0.0%
TOTAL, OTHER LOCAL REVENUE			107,060,061.02	96,369,730.00	-10.0%
TOTAL, REVENUES			108,608,583.44	97,940,790.00	-9.8%

Unaudited Actuals Bond Interest and Redemption Fund Expenditures by Object

Description	Resource Codes	Object Codes	2021-22 Unaudited Actuals	2022-23 Budget	Percent Difference
OTHER OUTGO (excluding Transfers of Indirect Costs)					
Debt Service					
Bond Redemptions		7433	74,639,214.94	52,464,215.00	-29.7%
Bond Interest and Other Service Charges		7434	62,021,463.99	42,117,260.00	-32.1%
Debt Service - Interest		7438	0.00	0.00	0.0%
Other Debt Service - Principal		7439	0.00	0.00	0.0%
TOTAL, OTHER OUTGO (excluding Transfers of Indirect C	Costs)		136,660,678.93	94,581,475.00	-30.8%
TOTAL, EXPENDITURES			136,660,678.93	94,581,475.00	-30.8%

Description	Resource Codes	Object Codes	2021-22 Unaudited Actuals	2022-23 Budget	Percent Difference
INTERFUND TRANSFERS	Resource Codes	Object Godes	Chadated Actadis	Budget	Difference
INTERFUND TRANSFERS IN					
Other Authorized Interfund Transfers In		8919	0.00	0.00	0.0%
(a) TOTAL, INTERFUND TRANSFERS IN			0.00	0.00	0.0%
INTERFUND TRANSFERS OUT					
To: General Fund		7614	0.00	0.00	0.0%
Other Authorized Interfund Transfers Out		7619	0.00	0.00	0.0%
(b) TOTAL, INTERFUND TRANSFERS OUT			0.00	0.00	0.0%
OTHER SOURCES/USES					
SOURCES					
Other Sources					
Transfers from Funds of Lapsed/Reorganized LEAs		8965	0.00	0.00	0.0%
All Other Financing Sources		8979	147,051,983.04	0.00	-100.0%
(c) TOTAL, SOURCES			147,051,983.04	0.00	-100.0%
USES					
Transfers of Funds from Lapsed/Reorganized LEAs		7651	0.00	0.00	0.0%
· -					
All Other Financing Uses		7699	102,395,000.00	0.00	-100.0%
(d) TOTAL, USES CONTRIBUTIONS			102,395,000.00	0.00	-100.0%
Contributions from Unrestricted Revenues		8980	0.00	0.00	0.0%
Contributions from Restricted Revenues		8990	0.00	0.00	0.0%
(e) TOTAL, CONTRIBUTIONS			0.00	0.00	0.0%
TOTAL, OTHER FINANCING SOURCES/USES (a - b + c - d + e)			44,656,983.04	0.00	-100.0%

Description	Function Codes	Object Codes	2021-22 Unaudited Actuals	2022-23 Budget	Percent Difference
A. REVENUES					
1) LCFF Sources		8010-8099	0.00	0.00	0.0%
2) Federal Revenue		8100-8299	1,095,822.58	1,162,060.00	6.0%
3) Other State Revenue		8300-8599	452,699.84	409,000.00	-9.7%
4) Other Local Revenue		8600-8799	107,060,061.02	96,369,730.00	10.0%
5) TOTAL, REVENUES			108,608,583.44	97,940,790.00	-9.8%
B. EXPENDITURES (Objects 1000-7999)					
1) Instruction	1000-1999		0.00	0.00	0.0%
2) Instruction - Related Services	2000-2999		0.00	0.00	0.0%
3) Pupil Services	3000-3999		0.00	0.00	0.0%
4) Ancillary Services	4000-4999		0.00	0.00	0.0%
5) Community Services	5000-5999		0.00	0.00	0.0%
6) Enterprise	6000-6999		0.00	0.00	0.0%
7) General Administration	7000-7999		0.00	0.00	0.0%
8) Plant Services	8000-8999		0.00	0.00	0.0%
9) Other Outgo	9000-9999	Except 7600-7699	136,660,678.93	94,581,475.00	-30.8%
10) TOTAL, EXPENDITURES			136,660,678.93	94,581,475.00	-30.8%
C. EXCESS (DEFICIENCY) OF REVENUES					
OVER EXPENDITURES BEFORE OTHER FINANCING SOURCES AND USES (A5 - B10)			(28,052,095.49)	3,359,315.00	-112.0%
D. OTHER FINANCING SOURCES/USES					
1) Interfund Transfers a) Transfers In		8900-8929	0.00	0.00	0.0%
b) Transfers Out		7600-7629	0.00	0.00	0.0%
2) Other Sources/Uses					
a) Sources		8930-8979	147,051,983.04	0.00	-100.0%
b) Uses		7630-7699	102,395,000.00	0.00	-100.0%
3) Contributions		8980-8999	0.00	0.00	0.0%
4) TOTAL, OTHER FINANCING SOURCES/USES			44,656,983.04	0.00	-100.0%

<u>Description</u>	Function Codes	Object Codes	2021-22 Unaudited Actuals	2022-23 Budget	Percent Difference
E. NET INCREASE (DECREASE) IN FUND BALANCE (C + D4)			16,604,887.55	3,359,315.00	-79.8%
F. FUND BALANCE, RESERVES					
1) Beginning Fund Balance					
a) As of July 1 - Unaudited		9791	114,563,540.55	131,168,428.10	14.5%
b) Audit Adjustments		9793	0.00	0.00	0.0%
c) As of July 1 - Audited (F1a + F1b)			114,563,540.55	131,168,428.10	14.5%
d) Other Restatements		9795	0.00	0.00	0.0%
e) Adjusted Beginning Balance (F1c + F1d)			114,563,540.55	131,168,428.10	14.5%
Ending Balance, June 30 (E + F1e) Components of Ending Fund Balance			131,168,428.10	134,527,743.10	2.6%
a) Nonspendable Revolving Cash		9711	0.00	0.00	0.0%
Stores		9712	0.00	0.00	0.0%
Prepaid Items		9713	0.00	0.00	0.0%
All Others		9719	0.00	0.00	0.0%
b) Restricted		9740	131,168,428.10	134,527,743.10	2.6%
c) Committed Stabilization Arrangements		9750	0.00	0.00	0.0%
Other Commitments (by Resource/Object)		9760	0.00	0.00	0.0%
d) Assigned Other Assignments (by Resource/Object)		9780	0.00	0.00	0.0%
e) Unassigned/Unappropriated Reserve for Economic Uncertainties		9789	0.00	0.00	0.0%
Unassigned/Unappropriated Amount		9790	0.00	0.00	0.0%

		2021-22	2022-23
Resource	Description	Unaudited Actuals	Budget
9010	Other Restricted Local	131,168,428.10	134,527,743.10
Total. Restric	ted Balance	131.168.428.10	134.527.743.10

FORM 67 SELF-INSURANCE FUND

Description	Resource Codes	Object Codes	2021-22 Unaudited Actuals	2022-23 Budget	Percent Difference
A. REVENUES		•			
1) LCFF Sources		8010-8099	0.00	0.00	0.0%
2) Federal Revenue		8100-8299	0.00	0.00	0.0%
3) Other State Revenue		8300-8599	0.00	0.00	0.0%
4) Other Local Revenue		8600-8799	18,359,538.56	17,850,765.00	-2.8%
5) TOTAL, REVENUES			18,359,538.56	17,850,765.00	-2.8%
B. EXPENSES					
1) Certificated Salaries		1000-1999	0.00	0.00	0.0%
2) Classified Salaries		2000-2999	1,186,653.01	1,072,067.00	-9.7%
3) Employee Benefits		3000-3999	484,468.11	529,243.00	9.2%
4) Books and Supplies		4000-4999	94,199.99	128,110.00	36.0%
5) Services and Other Operating Expenses		5000-5999	21,047,050.34	22,957,622.00	9.1%
6) Depreciation and Amortization		6000-6999	0.00	0.00	0.0%
Other Outgo (excluding Transfers of Indirect Costs)		7100-7299, 7400-7499	0.00	0.00	0.0%
8) Other Outgo - Transfers of Indirect Costs		7300-7399	0.00	0.00	0.0%
9) TOTAL, EXPENSES			22,812,371.45	24,687,042.00	8.2%
C. EXCESS (DEFICIENCY) OF REVENUES					
OVER EXPENSES BEFORE OTHER FINANCING SOURCES AND USES (A5 - B9)			(4,452,832.89)	(6,836,277.00)	53.5%
D. OTHER FINANCING SOURCES/USES					
1) Interfund Transfers		2022 2022	2.22		0.004
a) Transfers In		8900-8929	0.00	0.00	0.0%
b) Transfers Out		7600-7629	0.00	0.00	0.0%
Other Sources/Uses a) Sources		8930-8979	0.00	0.00	0.0%
b) Uses		7630-7699	0.00	0.00	0.0%
3) Contributions		8980-8999	0.00	0.00	0.0%
4) TOTAL, OTHER FINANCING SOURCES/USES			0.00	0.00	0.0%

Description	Resource Codes	Object Codes	2021-22 Unaudited Actuals	2022-23 Budget	Percent Difference
E. NET INCREASE (DECREASE) IN NET POSITION (C + D4)			(4,452,832.89)	(6,836,277.00)	53.5%
F. NET POSITION					
1) Beginning Net Position					
a) As of July 1 - Unaudited		9791	24,163,485.03	19,903,939.14	-17.6%
b) Audit Adjustments		9793	193,287.00	0.00	-100.0%
c) As of July 1 - Audited (F1a + F1b)			24,356,772.03	19,903,939.14	-18.3%
d) Other Restatements		9795	0.00	0.00	0.0%
e) Adjusted Beginning Net Position (F1c + F1d)			24,356,772.03	19,903,939.14	-18.3%
2) Ending Net Position, June 30 (E + F1e)			19,903,939.14	13,067,662.14	-34.3%
Components of Ending Net Position					
a) Net Investment in Capital Assets		9796	0.00	0.00	0.0%
b) Restricted Net Position		9797	19,903,939.14	13,067,662.14	-34.3%
c) Unrestricted Net Position		9790	0.00	0.00	0.0%

			2021-22	2022-23	Percent
	Resource Codes	Object Codes	Unaudited Actuals	Budget	Difference
G. ASSETS 1) Cash					
a) in County Treasury		9110	18,875,660.34		
1) Fair Value Adjustment to Cash in County Treasury		9111	120,804.23		
b) in Banks		9120	0.00		
c) in Revolving Cash Account		9130	0.00		
d) with Fiscal Agent/Trustee		9135	476,335.65		
e) Collections Awaiting Deposit		9140	0.00		
2) Investments		9150	0.00		
3) Accounts Receivable		9200	1,326,304.19		
4) Due from Grantor Government		9290	0.00		
5) Due from Other Funds		9310	1,124,511.03		
6) Stores		9320	0.00		
7) Prepaid Expenditures		9330	100,000.00		
8) Other Current Assets		9340	0.00		
9) Lease Receivable		9380	0.00		
10) Fixed Assets					
a) Land		9410	0.00		
b) Land Improvements		9420	0.00		
c) Accumulated Depreciation - Land Improvements		9425	0.00		
d) Buildings		9430	0.00		
e) Accumulated Depreciation - Buildings		9435	0.00		
f) Equipment		9440	0.00		
g) Accumulated Depreciation - Equipment		9445	0.00		
h) Work in Progress		9450	0.00		
i) Lease Assets		9460	0.00		
j) Accumulated Amortization-Lease Assets		9465	0.00		
10) TOTAL, ASSETS			22,023,615.44		
H. DEFERRED OUTFLOWS OF RESOURCES					
1) Deferred Outflows of Resources		9490	0.00		
2) TOTAL, DEFERRED OUTFLOWS			0.00		

Description	Resource Codes	Object Codes	2021-22 Unaudited Actuals	2022-23 Budget	Percent Difference
I. LIABILITIES					
1) Accounts Payable		9500	2,119,676.30		
2) Due to Grantor Governments		9590	0.00		
3) Due to Other Funds		9610	0.00		
4) Current Loans		9640			
5) Unearned Revenue		9650	0.00		
Cong-Term Liabilities And the properties of the propertie		9663	0.00		
b) Total/Net OPEB Liability		9664	0.00		
c) Compensated Absences		9665	0.00		
d) COPs Payable		9666	0.00		
e) Leases Payable		9667	0.00		
f) Lease Revenue Bonds Payable		9668	0.00		
g) Other General Long-Term Liabilities		9669	0.00		
7) TOTAL, LIABILITIES			2,119,676.30		
J. DEFERRED INFLOWS OF RESOURCES					
1) Deferred Inflows of Resources		9690	0.00		
2) TOTAL, DEFERRED INFLOWS			0.00		
K. NET POSITION					
Net Position, June 30 (must agree with line F2) (G10 + H2) - (I7 + J2)			19,903,939.14		

Description	Resource Codes	Object Codes	2021-22 Unaudited Actuals	2022-23 Budget	Percent Difference
OTHER STATE REVENUE					
STRS On-Behalf Pension Contributions	7690	8590	0.00	0.00	0.0%
All Other State Revenue	All Other	8590	0.00	0.00	0.0%
TOTAL, OTHER STATE REVENUE			0.00	0.00	0.0%
OTHER LOCAL REVENUE					
Other Local Revenue					
Sales Sale of Equipment/Supplies		8631	0.00	0.00	0.0%
Interest		8660	140,772.87	120,000.00	-14.8%
Net Increase (Decrease) in the Fair Value of Investme	nts	8662	(72,482.77)	0.00	-100.0%
Fees and Contracts					
In-District Premiums/ Contributions		8674	17,645,599.56	17,730,765.00	0.5%
All Other Fees and Contracts		8689	0.00	0.00	0.0%
Other Local Revenue					
All Other Local Revenue		8699	645,648.90	0.00	-100.0%
All Other Transfers In from All Others		8799	0.00	0.00	0.0%
TOTAL, OTHER LOCAL REVENUE			18,359,538.56	17,850,765.00	-2.8%
TOTAL, REVENUES			18,359,538.56	17,850,765.00	-2.8%

Description	Resource Codes	Object Codes	2021-22 Unaudited Actuals	2022-23 Budget	Percent Difference
CERTIFICATED SALARIES					
Certificated Pupil Support Salaries		1200	0.00	0.00	0.0%
Certificated Supervisors' and Administrators' Salaries		1300	0.00	0.00	0.0%
TOTAL, CERTIFICATED SALARIES			0.00	0.00	0.0%
CLASSIFIED SALARIES					
Classified Support Salaries		2200	70,508.53	0.00	-100.0%
Classified Supervisors' and Administrators' Salaries		2300	1,041,932.53	1,000,148.00	-4.0%
Clerical, Technical and Office Salaries		2400	74,211.95	71,919.00	-3.1%
Other Classified Salaries		2900	0.00	0.00	0.0%
TOTAL, CLASSIFIED SALARIES			1,186,653.01	1,072,067.00	-9.7%
EMPLOYEE BENEFITS					
STRS		3101-3102	0.00	0.00	0.0%
PERS		3201-3202	221,765.78	264,735.00	19.4%
OASDI/Medicare/Alternative		3301-3302	76,793.03	71,070.00	-7.5%
Health and Welfare Benefits		3401-3402	129,567.43	139,197.00	7.4%
Unemployment Insurance		3501-3502	13,695.02	10,720.00	-21.7%
Workers' Compensation		3601-3602	37,897.49	38,487.00	1.6%
OPEB, Allocated		3701-3702	0.00	0.00	0.0%
OPEB, Active Employees		3751-3752	0.00	0.00	0.0%
Other Employee Benefits		3901-3902	4,749.36	5,034.00	6.0%
TOTAL, EMPLOYEE BENEFITS			484,468.11	529,243.00	9.2%
BOOKS AND SUPPLIES					
Books and Other Reference Materials		4200	0.00	0.00	0.0%
Materials and Supplies		4300	51,828.97	68,000.00	31.2%
Noncapitalized Equipment		4400	42,371.02	60,110.00	41.9%
TOTAL, BOOKS AND SUPPLIES			94,199.99	128,110.00	36.0%

Description Re	source Codes	Object Codes	2021-22 Unaudited Actuals	2022-23 Budget	Percent Difference
SERVICES AND OTHER OPERATING EXPENSES					
Subagreements for Services		5100	0.00	0.00	0.0%
Travel and Conferences		5200	1,432.79	2,750.00	91.9%
Dues and Memberships		5300	0.00	2,000.00	New
Insurance		5400-5450	3,327,189.25	3,852,500.00	15.8%
Operations and Housekeeping Services		5500	0.00	0.00	0.0%
Rentals, Leases, Repairs, and Noncapitalized Improvements		5600	0.00	500.00	New
Transfers of Direct Costs - Interfund		5750	0.00	0.00	0.0%
Professional/Consulting Services and Operating Expenditures		5800	17,718,428.30	19,099,872.00	7.8%
Communications		5900	0.00	0.00	0.0%
TOTAL, SERVICES AND OTHER OPERATING EXPENSES			21,047,050.34	22,957,622.00	9.1%
DEPRECIATION AND AMORTIZATION					
Depreciation Expense		6900	0.00	0.00	0.0%
Amortization Expense-Lease Assets		6910	0.00	0.00	0.0%
TOTAL, DEPRECIATION AND AMORTIZATION			0.00	0.00	0.0%
TOTAL. EXPENSES			22,812,371.45	24,687,042.00	8.2%

Description	Resource Codes	Object Codes	2021-22 Unaudited Actuals	2022-23 Budget	Percent Difference
INTERFUND TRANSFERS					
INTERFUND TRANSFERS IN					
Other Authorized Interfund Transfers In		8919	0.00	0.00	0.0%
(a) TOTAL, INTERFUND TRANSFERS IN			0.00	0.00	0.0%
INTERFUND TRANSFERS OUT					
Other Authorized Interfund Transfers Out		7619	0.00	0.00	0.0%
(b) TOTAL, INTERFUND TRANSFERS OUT			0.00	0.00	0.0%
OTHER SOURCES/USES					
SOURCES					
Other Sources					
Transfers from Funds of Lapsed/Reorganized LEAs		8965	0.00	0.00	0.0%
(c) TOTAL, SOURCES			0.00	0.00	0.0%
USES					
Transfers of Funds from Lapsed/Reorganized LEAs		7651	0.00	0.00	0.0%
(d) TOTAL, USES			0.00	0.00	0.0%
CONTRIBUTIONS					
Contributions from Unrestricted Revenues		8980	0.00	0.00	0.0%
Contributions from Restricted Revenues		8990	0.00	0.00	0.0%
(e) TOTAL, CONTRIBUTIONS			0.00	0.00	0.0%
TOTAL, OTHER FINANCING SOURCES/USES (a - b + c - d + e)			0.00	0.00	0.0%

Function Codes	Object Codes	Unaudited Actuals	Budget	Difference
	8010-8099	0.00	0.00	0.0%
	8100-8299	0.00	0.00	0.0%
	8300-8599	0.00	0.00	0.0%
	8600-8799	18,359,538.56	17,850,765.00	-2.8%
		18,359,538.56	17,850,765.00	-2.8%
1000-1999		0.00	0.00	0.0%
2000-2999		0.00	0.00	0.0%
3000-3999		0.00	0.00	0.0%
4000-4999		0.00	0.00	0.0%
5000-5999		0.00	0.00	0.0%
6000-6999		22,812,371.45	24,687,042.00	8.2%
7000-7999		0.00	0.00	0.0%
8000-8999		0.00	0.00	0.0%
9000-9999	Except 7600-7699	0.00	0.00	0.0%
		22,812,371.45	24,687,042.00	8.2%
		(4,452,832.89)	(6,836,277.00)	53.5%
	8900-8929	0.00	0.00	0.0%
	7600-7629	0.00	0.00	0.0%
	8930-8979	0.00	0.00	0.0%
		0.00	0.00	0.0%
	8980-8999	0.00	0.00	0.0%
	2000-2999 3000-3999 4000-4999 5000-5999 6000-6999 7000-7999 8000-8999	8300-8599 8600-8799 1000-1999 2000-2999 3000-3999 4000-4999 5000-5999 6000-6999 7000-7999 8000-8999 9000-9999 Except 7600-7699 8900-8929 7600-7629 8930-8979 7630-7699	8300-8599	8300-8599

Description	Function Codes	Object Codes	2021-22 Unaudited Actuals	2022-23 Budget	Percent Difference
E. NET INCREASE (DECREASE) IN		•		•	
NET POSITION (C + D4)			(4,452,832.89)	(6,836,277.00)	53.5%
F. NET POSITION					
1) Beginning Net Position					
a) As of July 1 - Unaudited		9791	24,163,485.03	19,903,939.14	-17.6%
b) Audit Adjustments		9793	193,287.00	0.00	-100.0%
c) As of July 1 - Audited (F1a + F1b)			24,356,772.03	19,903,939.14	-18.3%
d) Other Restatements		9795	0.00	0.00	0.0%
e) Adjusted Beginning Net Position (F1c + F1d)			24,356,772.03	19,903,939.14	-18.3%
2) Ending Net Position, June 30 (E + F1e)			19,903,939.14	13,067,662.14	-34.3%
Components of Ending Net Position					
a) Net Investment in Capital Assets		9796	0.00	0.00	0.0%
b) Restricted Net Position		9797	19,903,939.14	13,067,662.14	-34.3%
c) Unrestricted Net Position		9790	0.00	0.00	0.0%

		2021-22	2022-23
Resource	Description	Unaudited Actuals	Budget
9010	Other Restricted Local	19,903,939.14	13,067,662.14
Total, Restr	icted Net Position	19,903,939.14	13,067,662.14

FORMA AVERAGE DAILY ATTENDANCE

Printed: 9/8/2022 1:18 AM

larneda County	2021-	22 Unaudited	l Actuals	2	022-23 Budge	et
L				Estimated P-2	Estimated	Estimated
Description	P-2 ADA	Annual ADA	Funded ADA	ADA	Annual ADA	Funded ADA
A. DISTRICT						
Total District Regular ADA						
Includes Opportunity Classes, Home &						
Hospital, Special Day Class, Continuation						
Education, Special Education NPS/LCI						
and Extended Year, and Community Day						
School (includes Necessary Small School						
ADA)	29,378.65	29,285.31	33,877.73	33,877.73	33,877.73	33,911.00
2. Total Basic Aid Choice/Court Ordered						
Voluntary Pupil Transfer Regular ADA						
Includes Opportunity Classes, Home &						
Hospital, Special Day Class, Continuation						
Education, Special Education NPS/LCI						
and Extended Year, and Community Day						
School (ADA not included in Line A1 above)						
3. Total Basic Aid Open Enrollment Regular ADA						
Includes Opportunity Classes, Home &						
Hospital, Special Day Class, Continuation						
Education, Special Education NPS/LCI						
and Extended Year, and Community Day						
School (ADA not included in Line A1 above)						
4. Total, District Regular ADA						
(Sum of Lines A1 through A3)	29,378.65	29,285.31	33,877.73	33,877.73	33,877.73	33,911.00
5. District Funded County Program ADA		,				
a. County Community Schools						
 b. Special Education-Special Day Class 						
c. Special Education-NPS/LCI						
d. Special Education Extended Year						
e. Other County Operated Programs:						
Opportunity Schools and Full Day						
Opportunity Classes, Specialized Secondary						
Schools						
f. County School Tuition Fund						
(Out of State Tuition) [EC 2000 and 46380]						
g. Total, District Funded County Program ADA						
(Sum of Lines A5a through A5f)	0.00	0.00	0.00	0.00	0.00	0.00
6. TOTAL DISTRICT ADA	00.070.5			00.077		00.044.55
(Sum of Line A4 and Line A5g)	29,378.65	29,285.31	33,877.73	33,877.73	33,877.73	33,911.00
7. Adults in Correctional Facilities						
8. Charter School ADA						
(Enter Charter School ADA using						
Tab C. Charter School ADA)						

FORM ASSET SCHEDULE OF CAPITAL ASSET

	Unaudited Balance July 1	Audit Adjustments/ Restatements	Audited Balance July 1	Increases	Decreases	Ending Balance June 30
Governmental Activities: Capital assets not being depreciated:						
Land	17,701,767.37	(0.37)	17,701,767.00			17,701,767.00
Work in Progress	376,662,032.00	(33,167,615.00)	343,494,417.00			343,494,417.00
Total capital assets not being depreciated	394,363,799.37	(33,167,615.37)	361,196,184.00	00.00	0.00	361,196,184.00
Capital assets being depreciated:	00 544 081 00		90 544 081 00			00 544 081 00
	4 004 607 046 00	40 420 540 00	4 4 2 4 6 2 7 4 E E OO			4 4 24 627 456 00
Bulldings	16.860.594.00	40,139,340.00	17.298.542.00			17.298.542.00
Total capital assets being depreciated		40,577,488.00	1,239,680,079.00	00:00	00.00	1,239,680,079.00
Accumulated Depreciation for:	000		(00 000 010 000)			
Land Improvements Buildings	(43,750,449.00)	(72 643 760 00)	(43,750,449.00)			(43,750,449.00)
י בייייייייייייייייייייייייייייייייייי	(8 489 472 00)	(3 489 741 00)	(11 979 213 00)			(11 979 213 00)
Total accumulated depreciation	(401 208 839 00)	(76 133 501 00)	(477 342 340 00)	00.0	000	(477 342 340 00)
Total capital assets being depreciated, net excluding lease assets		(35.556.013.00)	762.337.739.00	00:0	00:0	762.337.739.00
Lease Assets		(-)	00.00			00.0
Accumulated amortization for lease assets			00.0			0.00
Total lease assets, net	0.00	0.00	00.00	00:00	00.00	0.00
Governmental activity capital assets, net	1,192,257,551.37	(68,723,628.37)	1,123,533,923.00	0.00	0.00	1,123,533,923.00
Business-Type Activities: Capital assets not being depreciated: Land			0.00			0.00
Work in Progress			0.00			0.00
Total capital assets not being depreciated	0.00	00.00	00.00	00:00	00.00	0.00
Capital assets being depreciated: Land Improvements			0.00			0.00
Buildings			00.00			0.00
Equipment			0.00			0.00
Total capital assets being depreciated	0.00	0.00	0.00	00:00	00.00	0.00
Accumulated Depreciation for:			1			
Land Improvements			00:00			0.00
Buildings			00.0			0.00
Equipment			0.00			0.00
Total accumulated depreciation	0.00	00:00	00.00	00:00	0.00	0.00
Total capital assets being depreciated, net excluding lease assets	0.00	0.00	0.00	00:00	0.00	00.00
Lease Assets			0.00			00.00
Accumulated amortization for lease assets			0.00			0.00
Total lease assets, net	0.00	0.00	00.00	00.00	0.00	0.00
Business-type activity capital assets, net	0.00	0.00	00.00	00:00	0.00	0.00

Printed: 9/8/2022 1:19 AM

FORM CAT FEDERAL GRANT AWARDS

		School	School	ESSA School	ESSA School	ESSA School	ESSA School
			Improvement Grant	Improvement	Improvement	Improvement	Improvement
FEDERAL PROGRAM NAME	Title I Basic Grant	(SIG)	(SIG)	Funding (CSI0	Funding (CSI)	Fundign (CSI)	Fundign (CSI)
FEDERAL CATALOG NUMBER	84.01	84.377A	84.377A	84.01	84.01	84.01	84.01
RESOURCE CODE	3010	3180	3180	3182	3182	3182	3182
REVENUE OBJECT	8290	8290	8290	8290	8290	8290	8290
LOCAL DESCRIPTION (if any)	0_00	Comb. to site 160	923 Network 4	Prog 3185	Prog 3186	Prog 3187	Prog 3188
AWARD						g	
Prior Year Carryover	7,090,057.35	391,063.89	10,061.64	49,552.93	1,113,206.88	3,550,935.00	0.00
2. a. Current Year Award	17,446,401.00	0.00	0.00	0.00	0.00	0.00	4,149,629.00
b. Transferability (ESSA)	0.00	0.00	0.00	0.00	0.00	0.00	0.00
c. Other Adjustments	(835,645.00)	0.00	0.00	0.00	0.00	0.00	0.00
d. Adj Curr Yr Award	, , ,						
(sum lines 2a, 2b, & 2c)	16,610,756.00	0.00	0.00	0.00	0.00	0.00	4,149,629.00
3. Required Matching Funds/Other	0.00	0.00	0.00	0.00	0.00	0.00	0.00
4. Total Available Award							
(sum lines 1, 2d, & 3)	23,700,813.35	391,063.89	10,061.64	49,552.93	1,113,206.88	3,550,935.00	4,149,629.00
REVENUES							
5. Unearned Revenue Deferred from							
Prior Year	926,867.35	0.00	0.00	0.00	0.00	887,734.00	0.00
6. Cash Received in Current Year	9,976,167.00	388,419.77	9,511.79	49,547.86	111,371.07	474,764.02	1,037,407.00
7. Contributed Matching Funds	0.00	0.00	0.00	0.00	0.00	0.00	0.00
8. Total Available (sum lines 5, 6, & 7)	10,903,034.35	388,419.77	9,511.79	49,547.86	111,371.07	1,362,498.02	1,037,407.00
EXPENDITURES							
Donor-Authorized Expenditures	19,460,265.60	388,419.77	9,511.79	49,547.86	586,269.16	2,602,358.20	0.00
10. Non Donor-Authorized							
Expenditures	0.00	0.00	0.00	0.00	0.00	0.00	0.00
11. Total Expenditures (lines 9 & 10)	19,460,265.60	388,419.77	9,511.79	49,547.86	586,269.16	2,602,358.20	0.00
12. Amounts Included in							
Line 6 above for Prior							
Year Adjustments							
13. Calculation of Unearned Revenue							
or A/P, & A/R amounts							
(line 8 minus line 9 plus line 12)	(8,557,231.25)	0.00	0.00	0.00	(474,898.09)	(1,239,860.18)	1,037,407.00
a. Unearned Revenue	0.00	0.00	0.00	0.00	0.00	0.00	1,037,407.00
b. Accounts Payable	0.00	0.00	0.00	0.00	0.00	0.00	0.00
c. Accounts Receivable	8,557,231.25	0.00	0.00	0.00	474,898.09	1,239,860.18	0.00
14. Unused Grant Award Calculation							
(line 4 minus line 9)	4,240,547.75	2,644.12	549.85	5.07	526,937.72	948,576.80	4,149,629.00
15. If Carryover is allowed,							
enter line 14 amount here	4,240,547.75	0.00	0.00	0.00	526,937.72	948,576.80	4,149,629.00
16. Reconciliation of Revenue							
(line 5 plus line 6 minus line 13a							
minus line 13b plus line 13c)	19,460,265.60	388,419.77	9,511.79	49,547.86	586,269.16	2,602,358.20	0.00

				1			
		ESSER CA Comm			ESSER III	GEER Learning	ELO Esser II St
FEDERAL PROGRAM NAME	ESSER I	School Partner	ESSER II	ESSER III	Elementary	Loss	Reserve
FEDERAL CATALOG NUMBER	84.425	84.425	84.425	84.425	84.425U	84.425C	84.425
RESOURCE CODE	3210	3211	3212	3213	3214	3215	3216
REVENUE OBJECT	8290	8290	8290	8290	8290	8290	8290
LOCAL DESCRIPTION (if any)							
AWARD							
Prior Year Carryover	3,943,297.96	0.00	2,370,158.08	0.00	0.00	52,713.25	0.00
2. a. Current Year Award	0.00	2,987,406.90	26,803,021.78	29,256,238.65	3,070,675.00	0.00	999,991.00
b. Transferability (ESSA)	0.00	0.00	0.00	0.00	0.00	0.00	0.00
c. Other Adjustments	0.00	0.00	0.00	0.00	0.00	0.00	0.00
d. Adj Curr Yr Award							
(sum lines 2a, 2b, & 2c)	0.00	2,987,406.90	26,803,021.78	29,256,238.65	3,070,675.00	0.00	999,991.00
3. Required Matching Funds/Other	0.00	0.00	0.00	0.00	0.00	0.00	0.00
4. Total Available Award							
(sum lines 1, 2d, & 3)	3,943,297.96	2,987,406.90	29,173,179.86	29,256,238.65	3,070,675.00	52,713.25	999,991.00
REVENUES							
5. Unearned Revenue Deferred from							
Prior Year	3,943,297.96	0.00	2,370,158.08	0.00	0.00	52,713.25	0.00
Cash Received in Current Year	0.00	2,688,666.21	13,431,199.00	12,282,699.00	3,070,675.00	0.00	999,991.00
7. Contributed Matching Funds	0.00	0.00	0.00	0.00	0.00	0.00	0.00
8. Total Available (sum lines 5, 6, & 7)	3,943,297.96	2,688,666.21	15,801,357.08	12,282,699.00	3,070,675.00	52,713.25	999,991.00
EXPENDITURES							
Donor-Authorized Expenditures	3,196,845.56	1,527,862.95	29,173,179.86	29,256,238.65	0.00	14,538.89	171,225.00
10. Non Donor-Authorized							
Expenditures	0.00	0.00	0.00	0.00	0.00	0.00	0.00
11. Total Expenditures (lines 9 & 10)	3,196,845.56	1,527,862.95	29,173,179.86	29,256,238.65	0.00	14,538.89	171,225.00
12. Amounts Included in							
Line 6 above for Prior							
Year Adjustments	0.00	0.00	0.00	0.00	0.00	0.00	0.00
13. Calculation of Unearned Revenue							
or A/P, & A/R amounts							
(line 8 minus line 9 plus line 12)	746,452.40	1,160,803.26	(13,371,822.78)	(16,973,539.65)	3,070,675.00	38,174.36	828,766.00
a. Unearned Revenue	746,452.40	1,160,803.26	0.00	0.00	3,070,675.00	38,174.36	828,766.00
b. Accounts Payable	0.00	0.00	0.00	0.00	0.00	0.00	0.00
c. Accounts Receivable	0.00	0.00	13,371,822.78	16,973,539.65	0.00	0.00	0.00
14. Unused Grant Award Calculation							
(line 4 minus line 9)	746,452.40	1,459,543.95	0.00	0.00	3,070,675.00	38,174.36	828,766.00
15. If Carryover is allowed,							
enter line 14 amount here	746,452.40	1,459,543.95	0.00	0.00	3,070,675.00	38,174.36	828,766.00
16. Reconciliation of Revenue							
(line 5 plus line 6 minus line 13a							
minus line 13b plus line 13c)	3,196,845.56	1,527,862.95	29,173,179.86	29,256,238.65	0.00	14,538.89	171,225.00

				46 0 1			
	Expanded Learning	Exp. Lrng. Opp.	Exp. Lrng. Opp.	After School	ARP IDEA Part B-	ARP IDEA Part B-	400,0540,40
FEDERAL PROGRAM NAME	Opportunities (ELO)	(ELO) Grant:	(ELO) Grant: ESSERIII St Res	Education & Safety	Local Assistance	Local Assist Coord.	
	Grant GEER II 84.425	ESSERIII St Res. 84.425	84.425	(ASES) ESSER III 84.425	Entitlement 84.027	Early Intervention 84.027	Preschool Grants
FEDERAL CATALOG NUMBER	3217	3218		3226		3307	84.137 3308
RESOURCE CODE			3219		3305		
REVENUE OBJECT	8290	8290	8290	8290	8182	8990	8182
LOCAL DESCRIPTION (if any)					21-22 Plan	21-22 Plan	21-22 Plan
AWARD	0.00	0.00	0.00	0.00	0.00	0.00	0.00
Prior Year Carryover	0.00	0.00	0.00	0.00	0.00	0.00	0.00
2. a. Current Year Award	229,507.00	651,878.00	1,123,725.00	9,896,275.81	1,773,058.00	0.00	151,924.00
b. Transferability (ESSA)	0.00	0.00	0.00	0.00	0.00	0.00	0.00
c. Other Adjustments	0.00	0.00	0.00	0.00	0.00	0.00	0.00
d. Adj Curr Yr Award							
(sum lines 2a, 2b, & 2c)	229,507.00	651,878.00	1,123,725.00	9,896,275.81	1,773,058.00	0.00	151,924.00
Required Matching Funds/Other	0.00	0.00	0.00	0.00	(265,959.00)	265,959.00	(22,789.00)
4. Total Available Award							
(sum lines 1, 2d, & 3)	229,507.00	651,878.00	1,123,725.00	9,896,275.81	1,507,099.00	265,959.00	129,135.00
REVENUES							
5. Unearned Revenue Deferred from							
Prior Year	0.00	0.00	0.00	0.00	0.00	0.00	0.00
6. Cash Received in Current Year	229,507.00	651,878.00	1,123,725.00	8,906,648.23	0.00	0.00	0.00
7. Contributed Matching Funds	0.00	0.00	0.00	0.00	0.00	0.00	0.00
8. Total Available (sum lines 5, 6, & 7)	229,507.00	651,878.00	1,123,725.00	8,906,648.23	0.00	0.00	0.00
EXPENDITURES							
Donor-Authorized Expenditures	0.00	0.00	0.00	8,060,699.97	0.00	0.00	0.00
10. Non Donor-Authorized							
Expenditures	0.00	0.00	0.00	0.00	0.00	0.00	0.00
11. Total Expenditures (lines 9 & 10)	0.00	0.00	0.00	8,060,699.97	0.00	0.00	0.00
12. Amounts Included in							
Line 6 above for Prior							
Year Adjustments	0.00	0.00	0.00	0.00	0.00	0.00	0.00
13. Calculation of Unearned Revenue							
or A/P, & A/R amounts							
(line 8 minus line 9 plus line 12)	229,507.00	651,878.00	1,123,725.00	845,948.26	0.00	0.00	0.00
a. Unearned Revenue	229,507.00	651,878.00	1,123,725.00	845,948.26	0.00	0.00	0.00
b. Accounts Payable	0.00	0.00	0.00	0.00	0.00	0.00	0.00
c. Accounts Receivable	0.00	0.00	0.00	0.00	0.00	0.00	0.00
14. Unused Grant Award Calculation	0.00	0.00	0.00	0.00	0.00	0.00	0.00
(line 4 minus line 9)	229,507.00	651,878.00	1,123,725.00	1,835,575.84	1,507,099.00	265,959.00	129,135.00
15. If Carryover is allowed,		331,010.00	.,0,, _0.00	.,555,575.57	.,557,555.00	_55,555.00	0,100.00
enter line 14 amount here	229,507.00	651,878.00	1,123,725.00	1,835,575.84	1.507.099.00	265.959.00	129,135.00
16. Reconciliation of Revenue	220,001.00	331,070.00	1,120,120.00	1,000,010.04	1,007,000.00	250,000.00	120,100.00
(line 5 plus line 6 minus line 13a							
minus line 13b plus line 13c)	0.00	0.00	0.00	8.060.699.97	0.00	0.00	0.00
minus ime rob pius ime roc)	0.00	0.00	0.00	0,000,099.97	0.00	0.00	0.00

	ADD IDEA Dout D						
	ARP IDEA Part B- Preschool Grants		Local Assistance/ Parentally Placed	SPED Idea Early	SPED Idea Early		
FEDERAL PROGRAM NAME	Coord. Early Intv.	Local Assistance	Private School	Intervening	Intervening	Preschool Grants	Preschool Grants
FEDERAL CATALOG NUMBER	84.137	84.027A	84.027	84.027	84.027	84.137A	84.173
RESOURCE CODE	3309	3310	3311	3312	3312	3315	3318
REVENUE OBJECT	8990	8181	8181	8990	8990	8182	8990
LOCAL DESCRIPTION (if any)	21-22 Plan	0101	0101	2021 Plan	0990	5321-2021 Plan	0990
AWARD	21-22 Fidii			2021 Fidii		3321-2021 Flaii	
Prior Year Carryover	0.00	0.00	0.00	1,278,644.05	0.00	0.00	0.00
2. a. Current Year Award	0.00	8,846,050.00	0.00	0.00	0.00	242,146.00	0.00
b. Transferability (ESSA)	0.00	0.00	0.00	0.00	0.00	0.00	0.00
c. Other Adjustments	0.00	0.00	0.00	0.00	0.00	0.00	0.00
d. Adj Curr Yr Award	0.00	0.00	0.00	0.00	0.00	0.00	0.00
(sum lines 2a, 2b, & 2c)	0.00	8,846,050.00	0.00	0.00	0.00	242,146.00	0.00
3. Required Matching Funds/Other	22,789.00	(1,384,855.00)	57,947.00	0.00	1,326,908.00	(36,322.00)	36,322.00
Required Matching Funds/Other A. Total Available Award	22,789.00	(1,384,833.00)	57,947.00	0.00	1,320,908.00	(30,322.00)	30,322.00
	22 700 00	7 464 405 00	E7 047 00	1 070 644 05	4 226 000 00	205 224 00	26 222 00
(sum lines 1, 2d, & 3) REVENUES	22,789.00	7,461,195.00	57,947.00	1,278,644.05	1,326,908.00	205,824.00	36,322.00
Unearned Revenue Deferred from Prior Year	0.00	0.00	0.00	0.00	0.00	0.00	0.00
6. Cash Received in Current Year	0.00	0.00	0.00	0.00	0.00	0.00	0.00
	0.00	0.00	0.00	0.00	0.00	0.00	
7. Contributed Matching Funds	0.00					0.00	0.00
8. Total Available (sum lines 5, 6, & 7)	0.00	0.00	0.00	0.00	0.00	0.00	0.00
EXPENDITURES	0.00	7 404 405 00	F7.047.00	000 500 00	0.00	005 004 00	0.00
9. Donor-Authorized Expenditures	0.00	7,461,195.00	57,947.00	899,596.86	0.00	205,824.00	0.00
10. Non Donor-Authorized	0.00	0.00	0.00	0.00	0.00	0.00	0.00
Expenditures	0.00	0.00	0.00	0.00	0.00	0.00	0.00
11. Total Expenditures (lines 9 & 10)	0.00	7,461,195.00	57,947.00	899,596.86	0.00	205,824.00	0.00
12. Amounts Included in							
Line 6 above for Prior	0.00	0.00	0.00	0.00	0.00	0.00	0.00
Year Adjustments	0.00	0.00	0.00	0.00	0.00	0.00	0.00
13. Calculation of Unearned Revenue							
or A/P, & A/R amounts		<i>i</i> =				(
(line 8 minus line 9 plus line 12)	0.00	(7,461,195.00)	(57,947.00)	(899,596.86)	0.00	(205,824.00)	0.00
a. Unearned Revenue	0.00	0.00	0.00	0.00	0.00	0.00	0.00
b. Accounts Payable	0.00	0.00	0.00	0.00	0.00	0.00	0.00
c. Accounts Receivable	0.00	7,461,195.00	57,947.00	899,596.86	0.00	205,824.00	0.00
14. Unused Grant Award Calculation							
(line 4 minus line 9)	22,789.00	0.00	0.00	379,047.19	1,326,908.00	0.00	36,322.00
15. If Carryover is allowed,							
enter line 14 amount here	22,789.00	0.00	0.00	379,047.19	1,326,908.00	0.00	36,322.00
16. Reconciliation of Revenue							
(line 5 plus line 6 minus line 13a							
minus line 13b plus line 13c)	0.00	7,461,195.00	57,947.00	899,596.86	0.00	205,824.00	0.00

					Workability II,	Carl D. Perkins	Title II, Part A
	IDEA Mental Health	Preschool Staff	Part C, Early	Alternate Dispute	Transition	Carreer & Tech. Ed.	
FEDERAL PROGRAM NAME	ADA Allocation	Development	Intervention Grant	Resolution Program	Partnership	Improvement	Quality
FEDERAL CATALOG NUMBER	84.027A	84.173A	84.181	84.027A	84.126	84.048	84.367
RESOURCE CODE	3327	3345	3385	3395	3410	3550	4035
REVENUE OBJECT	8182	8182	8182	8182	8290	8290	8290
LOCAL DESCRIPTION (if any)	0102	0102	0102	0102	0200	0200	0200
AWARD							
Prior Year Carryover	0.00	0.00	0.00	0.00	0.00	0.00	1,113,107.47
2. a. Current Year Award	412,668.00	2,545.00	205,411.00	17,777.00	428,931.16	477,865.00	1,964,143.00
b. Transferability (ESSA)	0.00	0.00	0.00	0.00	0.00	0.00	0.00
c. Other Adjustments	0.00	0.00	0.00	0.00	0.00	0.00	0.00
d. Adj Curr Yr Award							
(sum lines 2a, 2b, & 2c)	412,668.00	2,545.00	205,411.00	17,777.00	428,931.16	477,865.00	1,964,143.00
3. Required Matching Funds/Other	0.00	0.00	0.00	0.00	0.00	0.00	0.00
4. Total Available Award							
(sum lines 1, 2d, & 3)	412,668.00	2,545.00	205,411.00	17,777.00	428,931.16	477,865.00	3,077,250.47
REVENUES		•			•		
5. Unearned Revenue Deferred from							
Prior Year	0.00	0.00	0.00	0.00	0.00	0.00	0.00
6. Cash Received in Current Year	0.00	0.00	0.00	0.00	288,255.81	0.00	2,234,140.47
7. Contributed Matching Funds	0.00	0.00	0.00	0.00	0.00	0.00	0.00
8. Total Available (sum lines 5, 6, & 7)	0.00	0.00	0.00	0.00	288,255.81	0.00	2,234,140.47
EXPENDITURES							
Donor-Authorized Expenditures	412,668.00	2,545.00	205,411.00	17,777.00	428,931.16	389,507.62	2,749,771.74
10. Non Donor-Authorized							
Expenditures	0.00	0.00	0.00	0.00	0.00	0.00	0.00
11. Total Expenditures (lines 9 & 10)	412,668.00	2,545.00	205,411.00	17,777.00	428,931.16	389,507.62	2,749,771.74
12. Amounts Included in							
Line 6 above for Prior							
Year Adjustments	0.00	0.00	0.00	0.00	0.00	0.00	0.00
13. Calculation of Unearned Revenue							
or A/P, & A/R amounts							
(line 8 minus line 9 plus line 12)	(412,668.00)	(2,545.00)		(17,777.00)	(140,675.35)	(389,507.62)	· · · · · · · · · · · · · · · · · · ·
a. Unearned Revenue	0.00	0.00	0.00	0.00	0.00	0.00	0.00
b. Accounts Payable	0.00	0.00	0.00	0.00	0.00	0.00	0.00
c. Accounts Receivable	412,668.00	2,545.00	205,411.00	17,777.00	140,675.35	389,507.62	515,631.27
14. Unused Grant Award Calculation							
(line 4 minus line 9)	0.00	0.00	0.00	0.00	0.00	88,357.38	327,478.73
15. If Carryover is allowed,							
enter line 14 amount here	0.00	0.00	0.00	0.00	0.00	88,357.38	327,478.73
16. Reconciliation of Revenue							
(line 5 plus line 6 minus line 13a							
minus line 13b plus line 13c)	412,668.00	2,545.00	205,411.00	17,777.00	428,931.16	389,507.62	2,749,771.74

	Odet Centum	Of at Contum	21at Cantum	Odet Centum	Office Company	21 at Contum	Odat Cantum
	21st Century - Community						
FEDERAL PROGRAM NAME	Learning Centers						
FEDERAL CATALOG NUMBER	84.287 (PCA14603)			84.287 (PCA14603)		84.287 (PCA14603)	
RESOURCE CODE	4124	4124	4124	4124	4124	4124	4124
REVENUE OBJECT	8290	8290	8290	8290	8290	8290	8290
LOCAL DESCRIPTION (if any)	Prog 1879	Prog 1880	Prog 1881	Prog 1882	Prog 1883	Prog 1884	Prog 1886
AWARD	1109 1070	1109 1000	1109 1001	1 10g 1002	1109 1000	1 10g 100-1	1 10g 1000
Prior Year Carryover	450,636.44	0.00	36,852.30	4,266.10	4,786.10	26,036.19	32,271.96
2. a. Current Year Award	2,191,957.60	50,000.00	254,500.00	25,000.00	25,000.00	469,043.39	125,000.00
b. Transferability (ESSA)	0.00	0.00	0.00	0.00	0.00	0.00	0.00
c. Other Adjustments	0.00	0.00	0.00	0.00	0.00	0.00	0.00
d. Adj Curr Yr Award							
(sum lines 2a, 2b, & 2c)	2,191,957.60	50,000.00	254,500.00	25,000.00	25,000.00	469,043.39	125,000.00
3. Required Matching Funds/Other	0.00	0.00	0.00	0.00	0.00	0.00	0.00
4. Total Available Award							
(sum lines 1, 2d, & 3)	2,642,594.04	50,000.00	291,352.30	29,266.10	29,786.10	495,079.58	157,271.96
REVENUES							
5. Unearned Revenue Deferred from							
Prior Year	0.00	0.00	0.00	0.00	0.00	0.00	0.00
6. Cash Received in Current Year	1,546,615.24	45,000.00	164,102.30	16,766.10	27,286.10	260,557.89	144,771.96
7. Contributed Matching Funds	0.00	0.00	0.00	0.00	0.00	0.00	0.00
8. Total Available (sum lines 5, 6, & 7)	1,546,615.24	45,000.00	164,102.30	16,766.10	27,286.10	260,557.89	144,771.96
EXPENDITURES							
Donor-Authorized Expenditures	2,198,680.92	42,890.68	240,560.67	26,685.83	25,017.86	368,682.46	116,159.50
10. Non Donor-Authorized							
Expenditures	0.00	0.00	0.00	0.00	0.00	0.00	0.00
11. Total Expenditures (lines 9 & 10)	2,198,680.92	42,890.68	240,560.67	26,685.83	25,017.86	368,682.46	116,159.50
12. Amounts Included in							
Line 6 above for Prior							
Year Adjustments	0.00	0.00	0.00	0.00	0.00	0.00	0.00
13. Calculation of Unearned Revenue							
or A/P, & A/R amounts							
(line 8 minus line 9 plus line 12)	(652,065.68)	2,109.32	(76,458.37)	(9,919.73)	2,268.24	(108,124.57)	28,612.46
a. Unearned Revenue	0.00	2,109.32	0.00	0.00	2,268.24	0.00	28,612.46
b. Accounts Payable	0.00	0.00	0.00	0.00	0.00	0.00	0.00
c. Accounts Receivable	652,065.68	0.00	76,458.37	9,919.73	0.00	108,124.57	0.00
14. Unused Grant Award Calculation							
(line 4 minus line 9)	443,913.12	7,109.32	50,791.63	2,580.27	4,768.24	126,397.12	41,112.46
15. If Carryover is allowed,	,					,	
enter line 14 amount here	443,913.12	7,109.32	50,791.63	2,580.27	4,768.24	126,397.12	41,112.46
16. Reconciliation of Revenue							
(line 5 plus line 6 minus line 13a	0.400.000.00	10 000	0.40	00 00=	0-0/	000 000 15	4404-0
minus line 13b plus line 13c)	2,198,680.92	42,890.68	240,560.67	26,685.83	25,017.86	368,682.46	116,159.50

	21st Contum	21 of Contum	21st Contum	Title IV Student			
	21st Century - Community	21st Century - Community	21st Century - Community	Support & Acad.	Title III Immigrant		
FEDERAL PROGRAM NAME	Learning Centers	Learning Centers	Learning Centers	Achievement	Ed. Program	Title III LEP	Indian Education
FEDERAL CATALOG NUMBER	84.287 (PCA14603)			84.24A	84.365	84.365	84.06
RESOURCE CODE	4124	4124	4124	4127	4201	4203	4510
REVENUE OBJECT	8290	8290	8290	8290	8290	8290	8290
LOCAL DESCRIPTION (if any)	Prog 1887	Prog 1888	Prog 1889	0200	0200	0200	0200
AWARD	1109 1007	1109 1000	1 10g 1000				
Prior Year Carryover	78,074.03	29,744.46	9,279.77	926,735.95	89,275.14	404,207.06	0.00
2. a. Current Year Award	1,405,117.54	702,635.82	75,000.00	1,302,708.00	0.00	1,521,591.00	38,688.00
b. Transferability (ESSA)	0.00	0.00	0.00	0.00	0.00	0.00	0.00
c. Other Adjustments	0.00	0.00	0.00	0.00	0.00	0.00	0.00
d. Adj Curr Yr Award	0.00	0.00	0.00	0.00	0.00	0.00	0.00
(sum lines 2a, 2b, & 2c)	1,405,117.54	702,635.82	75.000.00	1.302.708.00	0.00	1,521,591.00	38.688.00
3. Required Matching Funds/Other	0.00	0.00	0.00	0.00	0.00	0.00	0.00
4. Total Available Award			2.22	*****	2.00	****	*****
(sum lines 1, 2d, & 3)	1,483,191.57	732,380.28	84,279.77	2,229,443.95	89,275.14	1,925,798.06	38,688.00
REVENUES	,,,,,,,,,,,,,,,,,,,,,,,,,,,,,,,,,,,,,,,		,	_,,		.,,	
5. Unearned Revenue Deferred from							
Prior Year	0.00	0.00	0.00	0.00	0.00	0.00	0.00
6. Cash Received in Current Year	780,632.78	662,116.71	46,779.77	569,504.95	89,275.14	1,827,278.06	38,688.00
7. Contributed Matching Funds	0.00	0.00	0.00	0.00	0.00	0.00	0.00
8. Total Available (sum lines 5, 6, & 7)	780,632.78	662,116.71	46,779.77	569,504.95	89,275.14	1,827,278.06	38,688.00
EXPENDITURES				·			·
9. Donor-Authorized Expenditures	1,005,280.76	649,987.67	61,180.45	857,270.30	89,275.14	1,400,349.14	38,688.00
10. Non Donor-Authorized							
Expenditures	0.00	0.00	0.00	0.00	0.00	0.00	0.00
11. Total Expenditures (lines 9 & 10)	1,005,280.76	649,987.67	61,180.45	857,270.30	89,275.14	1,400,349.14	38,688.00
12. Amounts Included in							
Line 6 above for Prior							
Year Adjustments	0.00	0.00	0.00	0.00	0.00	0.00	0.00
13. Calculation of Unearned Revenue							
or A/P, & A/R amounts							
(line 8 minus line 9 plus line 12)	(224,647.98)	12,129.04	(14,400.68)	(287,765.35)	0.00	426,928.92	0.00
a. Unearned Revenue	0.00	12,129.04	0.00	0.00	0.00	426,928.92	0.00
b. Accounts Payable	0.00	0.00	0.00	0.00	0.00	0.00	0.00
c. Accounts Receivable	224,647.98	0.00	14,400.68	287,765.35	0.00	0.00	0.00
14. Unused Grant Award Calculation							
(line 4 minus line 9)	477,910.81	82,392.61	23,099.32	1,372,173.65	0.00	525,448.92	0.00
15. If Carryover is allowed,							
enter line 14 amount here	477,910.81	82,392.61	23,099.32	1,372,173.65	0.00	525,448.92	0.00
16. Reconciliation of Revenue							
(line 5 plus line 6 minus line 13a							
minus line 13b plus line 13c)	1,005,280.76	649,987.67	61,180.45	857,270.30	89,275.14	1,400,349.14	38,688.00

						Safety Through	DOJ COPS SVPP
	Ed. for Homeless	Ed. for Homeless	Refugee Children	Emergency	Healthy Oakland	Education &	Schools Violence
FEDERAL PROGRAM NAME	Children & Youth	Children & Youth	Support Asst.	Connectivity Fund	Teens (HOT)	Prevention (STEP)	Prevention
FEDERAL CATALOG NUMBER	84.196A	84.196A	93.576	32.009	93.079	93.327	16.71
RESOURCE CODE	5630	5634	5810	5820	5844	5846	5856
REVENUE OBJECT	8290	8290	8290	8290	8290	8290	8290
LOCAL DESCRIPTION (if any)				Site 986	Prg1208-1209-1211		
AWARD							
Prior Year Carryover	7,414.78	0.00	1,393.86	0.00	181,679.51	343,087.50	329,336.00
2. a. Current Year Award	0.00	397,408.00	110,000.00	6,351,780.88	768,957.00	34,130.92	0.00
b. Transferability (ESSA)	0.00	0.00	0.00	0.00	0.00	0.00	0.00
c. Other Adjustments	(1,562.51)	0.00	0.00	0.00	0.00	0.00	0.00
d. Adj Curr Yr Award							
(sum lines 2a, 2b, & 2c)	(1,562.51)	397,408.00	110,000.00	6,351,780.88	768,957.00	34,130.92	0.00
3. Required Matching Funds/Other	(3,809.78)	0.00	0.00		0.00	0.00	0.00
4. Total Available Award							
(sum lines 1, 2d, & 3)	2,042.49	397,408.00	111,393.86	6,351,780.88	950,636.51	377,218.42	329,336.00
REVENUES							
5. Unearned Revenue Deferred from							
Prior Year	5,852.27	0.00	0.00	0.00	0.00	0.00	0.00
6. Cash Received in Current Year	0.00	99,352.00	44,094.13	0.00	338,972.39	246,119.37	0.00
7. Contributed Matching Funds	(3,809.78)	0.00	0.00	0.00	0.00	0.00	0.00
8. Total Available (sum lines 5, 6, & 7)	2,042.49	99,352.00	44,094.13	0.00	338,972.39	246,119.37	0.00
EXPENDITURES							
Donor-Authorized Expenditures	2,042.49	36,477.00	111,324.13	6,315,311.06	512,066.81	377,218.42	41,291.67
10. Non Donor-Authorized							
Expenditures	0.00	0.00	0.00	0.00	0.00	0.00	0.00
11. Total Expenditures (lines 9 & 10)	2,042.49	36,477.00	111,324.13	6,315,311.06	512,066.81	377,218.42	41,291.67
12. Amounts Included in							
Line 6 above for Prior							
Year Adjustments	0.00	0.00	0.00		0.00	0.00	0.00
13. Calculation of Unearned Revenue							
or A/P, & A/R amounts							
(line 8 minus line 9 plus line 12)	0.00	62,875.00	(67,230.00)	(6,315,311.06)	(173,094.42)	(131,099.05)	(41,291.67)
a. Unearned Revenue	0.00	62,875.00	0.00		0.00	0.00	0.00
b. Accounts Payable	0.00	0.00	0.00		0.00	0.00	0.00
c. Accounts Receivable	0.00	0.00	67,230.00	6,315,311.06	173,094.42	131,099.05	41,291.67
14. Unused Grant Award Calculation							
(line 4 minus line 9)	0.00	360,931.00	69.73	36,469.82	438,569.70	0.00	288,044.33
15. If Carryover is allowed,							
enter line 14 amount here	0.00	360,931.00	69.73		438,569.70	0.00	288,044.33
16. Reconciliation of Revenue							
(line 5 plus line 6 minus line 13a							
minus line 13b plus line 13c)	5,852.27	36,477.00	111,324.13	6,315,311.06	512,066.81	377,218.42	41,291.67

FEDERAL PROGRAM NAME	TOTAL
FEDERAL CATALOG NUMBER	101712
RESOURCE CODE	
REVENUE OBJECT	
LOCAL DESCRIPTION (if any)	
AWARD	
Prior Year Carryover	23,917,875.65
2. a. Current Year Award	126,985,785.45
b. Transferability (ESSA)	0.00
c. Other Adjustments	(837,207.51)
d. Adj Curr Yr Award	, ,
(sum lines 2a, 2b, & 2c)	126,148,577.94
3. Required Matching Funds/Other	(3,809.78)
4. Total Available Award	, , ,
(sum lines 1, 2d, & 3)	150,062,643.81
REVENUES	
5. Unearned Revenue Deferred from	
Prior Year	8,186,622.91
Cash Received in Current Year	64,902,486.12
7. Contributed Matching Funds	(3,809.78)
8. Total Available (sum lines 5, 6, & 7)	73,085,299.25
EXPENDITURES	
9. Donor-Authorized Expenditures	121,844,578.60
10. Non Donor-Authorized	
Expenditures	0.00
11. Total Expenditures (lines 9 & 10)	121,844,578.60
12. Amounts Included in	
Line 6 above for Prior	
Year Adjustments	0.00
13. Calculation of Unearned Revenue	
or A/P, & A/R amounts	
(line 8 minus line 9 plus line 12)	(48,759,279.35)
a. Unearned Revenue	10,268,259.26
b. Accounts Payable	0.00
c. Accounts Receivable	59,027,538.61
14. Unused Grant Award Calculation	
(line 4 minus line 9)	28,218,065.21
15. If Carryover is allowed,	
enter line 14 amount here	28,178,396.35
16. Reconciliation of Revenue	
(line 5 plus line 6 minus line 13a	
minus line 13b plus line 13c)	121,848,388.38

		After School Educ.					
OTATE DECORAM NAME	After School	& Safety Kids Code	ODA (ODZO)	ODA (OD70)	ODA (ODZO)	ODA (ODZO)	ODA (ODZO)
STATE PROGRAM NAME	Education & Safety	Pilot Prog	CPA (SB70)				
RESOURCE CODE	6010	6011	6385 Prg. 4005	6385 Prg. 4007	6385 Prg. 4010	6385 Prg. 4021	6385 Prg. 4022
REVENUE OBJECT	8590	8590	8590 Fremont	8590 Oak Int	8590 Oak Tech	8590 Oak Int.	8590 Oak. Tech.
LOCAL DESCRIPTION (if any)	Ended 12/31/21	7/1/18-6/30/22					
AWARD							
Prior Year Carryover	1,689,767.32	155,547.45	1,139.18	1,000.00	3,401.01	81,000.00	79,021.34
2. a. Current Year Award	0.00	0.00	0.00	0.00	0.00	0.00	0.00
b. Other Adjustments	0.00	0.00	0.00	0.00	0.00	0.00	0.00
c. Adj Curr Yr Award							
(sum lines 2a & 2b)	0.00	0.00	0.00	0.00	0.00	0.00	0.00
Required Matching Funds/Other	0.00	0.00	0.00	0.00	0.00	0.00	0.00
4. Total Available Award							
(sum lines 1, 2c, & 3)	1,689,767.32	155,547.45	1,139.18	1,000.00	3,401.01	81,000.00	79,021.34
REVENUES							
5. Unearned Revenue Deferred from							
Prior Year	804,190.93	114,047.45	1,139.18	1,000.00	3,401.01	0.00	0.00
Cash Received in Current Year	885,576.39	0.00	0.00	0.00	0.00	81,000.00	79,021.34
7. Contributed Matching Funds	0.00	0.00	0.00	0.00	0.00	0.00	0.00
8. Total Available (sum lines 5, 6, & 7)	1,689,767.32	114,047.45	1,139.18	1,000.00	3,401.01	81,000.00	79,021.34
EXPENDITURES							
9. Donor-Authorized Expenditures	1,689,767.32	114,047.45	806.87	0.00	210.69	81,000.00	79,021.34
10. Non Donor-Authorized							
Expenditures	0.00	0.00	0.00	0.00	0.00	0.00	0.00
11. Total Expenditures (lines 9 & 10)	1,689,767.32	114,047.45	806.87	0.00	210.69	81,000.00	79,021.34
12. Amounts Included in Line 6 above							
for Prior Year Adjustments	0.00	0.00	0.00	0.00	0.00	0.00	0.00
13. Calculation of Unearned Revenue							
or A/P, & A/R amounts							
(line 8 minus line 9 plus line 12)	0.00	0.00	332.31	1,000.00	3,190.32	0.00	0.00
a. Unearned Revenue	0.00	0.00	332.31	1,000.00	3,190.32	0.00	0.00
b. Accounts Payable	0.00	0.00	0.00	0.00	0.00	0.00	0.00
c. Accounts Receivable	0.00	0.00	0.00	0.00	0.00	0.00	0.00
14. Unused Grant Award Calculation							
(line 4 minus line 9)	0.00	41,500.00	332.31	1,000.00	3,190.32	0.00	0.00
15. If Carryover is allowed,		·		·	·		
enter line 14 amount here	0.00	0.00	332.31	1,000.00	3,190.32	0.00	0.00
16. Reconciliation of Revenue					·		
(line 5 plus line 6 minus line 13a							
minus line 13b plus line 13c)	1,689,767.32	114,047.45	806.87	0.00	210.69	81,000.00	79,021.34

						-	
STATE PROGRAM NAME	CPA (SB70)						
RESOURCE CODE	6385 Prg. 4023	6385 Prg. 4024	6385 Prg. 4025	6385 Prg. 4026	6385 Prg. 4027	6385 Prg. 4028	6385 Prg. 4029
REVENUE OBJECT	8590 Skyline	8590 Oak High	8590 Oak High	8590 Oak. High	8590 Oak. High	8590 Oak. Int.	8590 Oak Tech
LOCAL DESCRIPTION (if any)	-						
AWARD							
Prior Year Carryover	21,088.92	81,000.00	74,495.37	0.00	0.00	0.00	0.00
2. a. Current Year Award	0.00	0.00	0.00	81,000.00	81,000.00	81,000.00	81,000.00
b. Other Adjustments	0.00	0.00	0.00	0.00	0.00	0.00	0.00
c. Adj Curr Yr Award							
(sum lines 2a & 2b)	0.00	0.00	0.00	81,000.00	81,000.00	81,000.00	81,000.00
3. Required Matching Funds/Other	0.00	0.00	0.00	0.00	0.00	0.00	0.00
4. Total Available Award							
(sum lines 1, 2c, & 3)	21,088.92	81,000.00	74,495.37	81,000.00	81,000.00	81,000.00	81,000.00
REVENUES							
5. Unearned Revenue Deferred from							
Prior Year	0.00	0.00	0.00	0.00	0.00	0.00	0.00
Cash Received in Current Year	21,088.92	81,000.00	74,495.37	40,500.00	40,500.00	40,500.00	40,500.00
7. Contributed Matching Funds	0.00	0.00	0.00	0.00	0.00	0.00	0.00
8. Total Available (sum lines 5, 6, & 7)	21,088.92	81,000.00	74,495.37	40,500.00	40,500.00	40,500.00	40,500.00
EXPENDITURES							
Donor-Authorized Expenditures	21,088.92	81,000.00	74,495.37	834.19	37,010.11	0.00	40,667.96
10. Non Donor-Authorized							
Expenditures	0.00	0.00	0.00	0.00	0.00	0.00	0.00
11. Total Expenditures (lines 9 & 10)	21,088.92	81,000.00	74,495.37	834.19	37,010.11	0.00	40,667.96
12. Amounts Included in Line 6 above							
for Prior Year Adjustments	0.00	0.00	0.00	0.00	0.00	0.00	0.00
13. Calculation of Unearned Revenue							
or A/P, & A/R amounts							
(line 8 minus line 9 plus line 12)	0.00	0.00	0.00	39,665.81	3,489.89	40,500.00	(167.96)
a. Unearned Revenue	0.00	0.00	0.00	39,665.81	3,489.89	40,500.00	0.00
b. Accounts Payable	0.00	0.00	0.00	0.00	0.00	0.00	0.00
c. Accounts Receivable	0.00	0.00	0.00	0.00	0.00	0.00	167.96
14. Unused Grant Award Calculation							
(line 4 minus line 9)	0.00	0.00	0.00	80,165.81	43,989.89	81,000.00	40,332.04
15. If Carryover is allowed,							
enter line 14 amount here	0.00	0.00	0.00	80,165.81	43,989.89	81,000.00	40,332.04
16. Reconciliation of Revenue							
(line 5 plus line 6 minus line 13a							
minus line 13b plus line 13c)	21,088.92	81,000.00	74,495.37	834.19	37,010.11	0.00	40,667.96

					(CPA) Clean Tech &	Career Technical	Career Technical
STATE PROGRAM NAME	CPA (SB70)	Renewable Energy Program	Renewable Energy Program	Renewable Energy Program	Renewable Energy Program	Educ. Incentive Grant	Educ. Incentive Grant
RESOURCE CODE	6385 Prg. 4030	6386	6386	6386	6386	6387	6387
REVENUE OBJECT	8590 Skyline	8590	8590	8590	8590	8590	8590
LOCAL DESCRIPTION (if any)		4116 Castlemont	4117 Skyline	4118 Skyline	4119 Castlemont	Prg 3800	Prg 3800
AWARD							
Prior Year Carryover	0.00	142,236.90	113,016.97	0.00	0.00	331,013.80	0.00
2. a. Current Year Award	81,000.00	0.00	0.00	144,750.00	144,750.00	0.00	2,092,791.00
b. Other Adjustments	0.00	0.00	0.00	0.00	0.00	0.00	0.00
c. Adj Curr Yr Award							
(sum lines 2a & 2b)	81,000.00	0.00	0.00	144,750.00	144,750.00	0.00	2,092,791.00
3. Required Matching Funds/Other	0.00	0.00	0.00	0.00	0.00	0.00	0.00
Total Available Award							
(sum lines 1, 2c, & 3)	81,000.00	142,236.90	113,016.97	144,750.00	144,750.00	331,013.80	2,092,791.00
REVENUES							
5. Unearned Revenue Deferred from							
Prior Year	0.00	69,861.90	40,641.97	0.00	0.00	198,929.80	0.00
6. Cash Received in Current Year	40,500.00	71,410.00	72,375.00	72,375.00	72,375.00	0.00	1,883,511.00
7. Contributed Matching Funds	0.00	0.00	0.00	0.00	0.00	0.00	0.00
8. Total Available (sum lines 5, 6, & 7)	40,500.00	141,271.90	113,016.97	72,375.00	72,375.00	198,929.80	1,883,511.00
EXPENDITURES							
9. Donor-Authorized Expenditures	41,915.32	141,271.90	113,016.97	12,073.55	0.00	331,013.80	0.00
10. Non Donor-Authorized							
Expenditures	0.00	0.00	0.00	0.00	0.00	0.00	0.00
11. Total Expenditures (lines 9 & 10)	41,915.32	141,271.90	113,016.97	12,073.55	0.00	331,013.80	0.00
12. Amounts Included in Line 6 above							
for Prior Year Adjustments	0.00	0.00	0.00	0.00	0.00	0.00	0.00
13. Calculation of Unearned Revenue							
or A/P, & A/R amounts							
(line 8 minus line 9 plus line 12)	(1,415.32)	0.00	0.00	60,301.45	72,375.00	(132,084.00)	1,883,511.00
a. Unearned Revenue	0.00	0.00	0.00	60,301.45	72,375.00	0.00	1,883,511.00
b. Accounts Payable	0.00	0.00	0.00	0.00	0.00	0.00	0.00
c. Accounts Receivable	1,415.32	0.00	0.00	0.00	0.00	132,084.00	0.00
14. Unused Grant Award Calculation	,					,	
(line 4 minus line 9)	39,084.68	965.00	0.00	132,676.45	144,750.00	0.00	2,092,791.00
15. If Carryover is allowed,	,			, , , , , , , , , , , , , , , , , , , ,	,		, ,
enter line 14 amount here	39,084.68	0.00	0.00	132,676.45	144,750.00	0.00	2,092,791.00
16. Reconciliation of Revenue	,	7.77		. ,	,	0.00	, ,
(line 5 plus line 6 minus line 13a							
minus line 13b plus line 13c)	41,915.32	141,271.90	113,016.97	12,073.55	0.00	331.013.80	0.00

	Career Technical	Career Technical					
CTATE DDOCDAM NAME	Educ. Incentive	Educ. Incentive	Strong Workforce				
STATE PROGRAM NAME	Grant	Grant	Program	Program	Program	Program	Program
RESOURCE CODE	6387	6387	6388	6388	6388	6388	6388
REVENUE OBJECT	8590	8590	8590	8590	8590	8590	8590
LOCAL DESCRIPTION (if any)	Prg. 3801	Prg. 3802	Prg. 3800	Prg. 2020	Prg. 2022	Prg. 2023	Prg. 2024
AWARD							
Prior Year Carryover	845,113.00	0.00	954,895.70	0.00	1,279,627.04	35,326.09	0.00
2. a. Current Year Award	0.00	496,848.05	0.00	130,000.00	0.00	0.00	930,862.00
b. Other Adjustments	0.00	0.00	0.00	0.00	0.00	0.00	0.00
c. Adj Curr Yr Award							
(sum lines 2a & 2b)	0.00	496,848.05	0.00	130,000.00	0.00	0.00	930,862.00
3. Required Matching Funds/Other	0.00	0.00	0.00	0.00	0.00	0.00	0.00
Total Available Award							
(sum lines 1, 2c, & 3)	845,113.00	496,848.05	954,895.70	130,000.00	1,279,627.04	35,326.09	930,862.00
REVENUES							
5. Unearned Revenue Deferred from							
Prior Year	760,601.70	0.00	200,020.70	0.00	854,782.04	0.00	0.00
Cash Received in Current Year	0.00	496,848.05	0.00	0.00	91,000.00	0.00	651,603.00
7. Contributed Matching Funds	0.00	0.00	0.00	0.00	0.00	0.00	0.00
8. Total Available (sum lines 5, 6, & 7)	760,601.70	496,848.05	200,020.70	0.00	945,782.04	0.00	651,603.00
EXPENDITURES							
Donor-Authorized Expenditures	459,359.91	0.00	954,895.70	110,186.92	563,486.88	35,326.00	228,604.29
10. Non Donor-Authorized							
Expenditures	0.00	0.00	0.00	0.00	0.00	0.00	0.00
11. Total Expenditures (lines 9 & 10)	459,359.91	0.00	954,895.70	110,186.92	563,486.88	35,326.00	228,604.29
12. Amounts Included in Line 6 above							
for Prior Year Adjustments	0.00	0.00	0.00	0.00	0.00	0.00	0.00
13. Calculation of Unearned Revenue							
or A/P, & A/R amounts							
(line 8 minus line 9 plus line 12)	301,241.79	496,848.05	(754,875.00)	(110,186.92)	382,295.16	(35,326.00)	422,998.71
a. Unearned Revenue	301,241.79	496,848.05	0.00	0.00	382,295.16	0.00	422,998.71
b. Accounts Payable	0.00	0.00	0.00	0.00	0.00	0.00	0.00
c. Accounts Receivable	0.00	0.00	754,875.00	110,186.92	0.00	35,326.00	0.00
14. Unused Grant Award Calculation							
(line 4 minus line 9)	385,753.09	496,848.05	0.00	19,813.08	716,140.16	0.09	702,257.71
15. If Carryover is allowed,							
enter line 14 amount here	385,753.09	496,848.05	0.00	19,813.08	716,140.16	0.00	702,257.71
16. Reconciliation of Revenue							
(line 5 plus line 6 minus line 13a							
minus line 13b plus line 13c)	459,359.91	0.00	954,895.70	110,186.92	563,486.88	35,326.00	228,604.29

	Q	Q	a			Tobacco Use	Tobacco Use
STATE PROGRAM NAME	Strong Workforce Program	Strong Workforce Program	Strong Workforce Program	Infant Discretionary	Workability	Prevention Education 6-Tier 2	Prevention (Prop 56)
RESOURCE CODE	6388	6388	6388	6515	6520	6690	6695
REVENUE OBJECT	8590	8590	8590	8590	8590	8590	8590
LOCAL DESCRIPTION (if any)	Prg. 2025	Prg. 2026	Prg. 2027			Prg. 1121/4752	Prg. 4753
AWARD	· ·	·	· ·				· ·
Prior Year Carryover	0.00	0.00	0.00	0.00	0.00	0.00	0.00
2. a. Current Year Award	1,208,184.00	1,134,470.00	252,749.00	7,106.00	318,420.00	318,527.48	249,091.00
b. Other Adjustments	0.00	0.00	0.00	0.00	0.00	0.00	0.00
c. Adj Curr Yr Award							
(sum lines 2a & 2b)	1,208,184.00	1,134,470.00	252,749.00	7,106.00	318,420.00	318,527.48	249,091.00
3. Required Matching Funds/Other	0.00	0.00	0.00	0.00	0.00	0.00	0.00
Total Available Award							
(sum lines 1, 2c, & 3)	1,208,184.00	1,134,470.00	252,749.00	7,106.00	318,420.00	318,527.48	249,091.00
REVENUES							
5. Unearned Revenue Deferred from							
Prior Year	0.00	0.00	0.00	0.00	0.00	0.00	0.00
6. Cash Received in Current Year	845,728.00	794,129.00	126,374.50	0.00	0.00	159,263.74	224,181.90
7. Contributed Matching Funds	0.00	0.00	0.00	0.00	0.00	0.00	0.00
8. Total Available (sum lines 5, 6, & 7)	845,728.00	794,129.00	126,374.50	0.00	0.00	159,263.74	224,181.90
EXPENDITURES							
Donor-Authorized Expenditures	263,382.51	337,865.52	252,749.00	7,106.00	318,420.00	258,856.37	249,091.00
10. Non Donor-Authorized							
Expenditures	0.00	0.00	0.00	0.00	0.00	0.00	0.00
11. Total Expenditures (lines 9 & 10)	263,382.51	337,865.52	252,749.00	7,106.00	318,420.00	258,856.37	249,091.00
12. Amounts Included in Line 6 above							
for Prior Year Adjustments	0.00	0.00	0.00	0.00	0.00	0.00	0.00
13. Calculation of Unearned Revenue							
or A/P, & A/R amounts							
(line 8 minus line 9 plus line 12)	582,345.49	456,263.48	(126,374.50)	(7,106.00)	(318,420.00)	(99,592.63)	(24,909.10)
a. Unearned Revenue	582,345.49	456,263.48	0.00	0.00	0.00	0.00	0.00
b. Accounts Payable	0.00	0.00	0.00	0.00	0.00	0.00	0.00
c. Accounts Receivable	0.00	0.00	126,374.50	7,106.00	318,420.00	99,592.63	24,909.10
14. Unused Grant Award Calculation							
(line 4 minus line 9)	944,801.49	796,604.48	0.00	0.00	0.00	59,671.11	0.00
15. If Carryover is allowed,							-
enter line 14 amount here	944,801.49	796,604.48	0.00	0.00	0.00	0.00	0.00
16. Reconciliation of Revenue							
(line 5 plus line 6 minus line 13a							
minus line 13b plus line 13c)	263,382.51	337,865.52	252,749.00	7,106.00	318,420.00	258,856.37	249,091.00

0 5 1	0.1.0.1.1.	0.1.0.1.	0 0 1			Cal. Partnership
						(Comp. Com. & Repair Acad.)
	· · ·	· ,		• .	,	7220 Prg 3868
						8590
8090	8090	8090	8090	8090	8090	8090
6 7/2 00	6 622 64	5 760 00	20 245 01	0.076.55	4 965 97	8,086.62
					,	81,000.00
				· ·	·	495.00
495.00	495.00	495.00	(13,737.37)	495.00	495.00	495.00
91 405 00	91 405 00	91 405 00	67 242 42	91 405 00	91 405 00	81,495.00
			- , -	·		0.00
0.00	0.00	0.00	0.00	0.00	0.00	0.00
00 227 00	00 110 61	97 255 00	05 500 04	01 171 55	06 260 07	89.581.62
00,237.00	00,110.04	67,255.99	95,566.24	91,471.55	00,300.07	09,301.02
6 742 88	6 623 64	5 760 99	28 345 81	9 976 55	4 865 87	8,086.62
						81,495.00
·		- ,	•	- ,		0.00
						89,581.62
00,237.00	00,110.04	07,200.99	30,000.24	91,471.00	00,000.07	03,301.02
81 500 57	80 145 85	79 830 00	79 830 00	83 054 40	79 830 00	79,830.00
01,000.01	00,140.00	7 0,000.00	70,000.00	00,004.40	70,000.00	70,000.00
0.00	0.00	0.00	0.00	0.00	0.00	0.00
						79,830.00
01,000.01	00,110.00	7 0,000.00	10,000.00	00,001.10	70,000.00	10,000.00
0.00	0.00	0.00	0.00	0.00	0.00	0.00
0.00	0.00	0.00	0.00	0.00	0.00	0.00
6.737.31	7.972.79	7.425.99	15.758.24	8.417.15	6.530.87	9,751.62
						9,751.62
						0.00
						0.00
2.00	3.00	2.50	2.30	2.00	3.30	2.00
6.737.31	7.972.79	7,425,99	15.758.24	8.417.15	6.530.87	9,751.62
3,7 37 .01	1,012.10	1,120.00	.0,100.21	3,111.10	0,000.01	0,701.02
6.737.31	7.972.79	7,425.99	15.758.24	8.417.15	6.530.87	9,751.62
3,7 37 .01	1,012.10	1,120.00	.0,100.24	3,111.10	0,000.01	0,701.02
81.500.57	80.145.85	79.830.00	79.830.00	83.054.40	79.830.00	79,830.00
	Cal. Partnership (Health & Bios) 7220 Prg 3821 8590 6,742.88 81,000.00 495.00 81,495.00 0.00 88,237.88 6,742.88 81,495.00 0.00 88,237.88 81,500.57 0.00 81,500.57 0.00 6,737.31 6,737.31 6,737.31 6,737.31 6,737.31	(Health & Bios) (Skyline Ed Acad) 7220 Prg 3821 7220 Prg 3822 8590 8590 6,742.88 6,623.64 81,000.00 81,000.00 495.00 495.00 81,495.00 0.00 88,237.88 88,118.64 6,742.88 6,623.64 81,495.00 81,495.00 0.00 0.00 88,237.88 88,118.64 81,500.57 80,145.85 0.00 0.00 81,500.57 80,145.85 0.00 0.00 6,737.31 7,972.79 6,737.31 7,972.79 0.00 0.00 6,737.31 7,972.79 6,737.31 7,972.79 6,737.31 7,972.79 6,737.31 7,972.79 6,737.31 7,972.79 6,737.31 7,972.79 6,737.31 7,972.79 6,737.31 7,972.79	(Health & Bios) (Skyline Ed Acad) (Media College) 7220 Prg 3821 7220 Prg 3822 7220 Prg 3851 8590 8590 8590 8590 8590 8590 6,742.88 6,623.64 5,760.99 81,000.00 81,000.00 81,000.00 495.00 495.00 495.00 81,495.00 81,495.00 81,495.00 88,237.88 88,118.64 87,255.99 6,742.88 6,623.64 5,760.99 81,495.00 81,495.00 81,495.00 0.00 0.00 0.00 88,237.88 88,118.64 87,255.99 81,500.57 80,145.85 79,830.00 0.00 0.00 0.00 81,500.57 80,145.85 79,830.00 0.00 0.00 0.00 6,737.31 7,972.79 7,425.99 6,737.31 7,972.79 7,425.99 6,737.31 7,972.79 7,425.99 6,737.31 7,972.79 7,425.99	(Health & Bios) (Skyline Ed Aca'd) (Media College) (Health & Bios) 7220 Prg 3821 7220 Prg 3822 7220 Prg 3851 7220 Prg 3852 8590 8590 8590 8590 6,742.88 6,623.64 5,760.99 28,345.81 81,000.00 81,000.00 81,000.00 81,000.00 495.00 495.00 495.00 (13,757.57) 81,495.00 81,495.00 67,242.43 0.00 0.00 0.00 0.00 88,237.88 88,118.64 87,255.99 95,588.24 6,742.88 6,623.64 5,760.99 28,345.81 81,495.00 81,495.00 67,242.43 0.00 0.00 0.00 0.00 88,237.88 88,118.64 87,255.99 95,588.24 81,500.57 80,145.85 79,830.00 79,830.00 0.00 0.00 0.00 0.00 81,500.57 80,145.85 79,830.00 79,830.00 0.00 0.00 0.00 0.00	(Health & Bios) (Skyline Ed Acad) (Media College) (Health & Bios) Academy) 7220 Prg 3821 7220 Prg 3822 7220 Prg 3851 7220 Prg 3852 7220 Prg 3860 8590 8590 8590 8590 6,742.88 6,623.64 5,760.99 28,345.81 9,976.55 81,000.00 81,000.00 81,000.00 81,000.00 81,000.00 495.00 495.00 (13,757.57) 495.00 81,495.00 81,495.00 67,242.43 81,495.00 0.00 0.00 0.00 0.00 0.00 88,237.88 88,118.64 87,255.99 95,588.24 91,471.55 6,742.88 6,623.64 5,760.99 28,345.81 9,976.55 81,495.00 81,495.00 67,242.43 81,495.00 0.00 0.00 0.00 0.00 0.00 88,237.88 88,118.64 87,255.99 95,588.24 91,471.55 81,500.57 80,145.85 79,830.00 79,830.00 83,054.40 0.00	Cal. Partnership (Health & Bios) Cal. Partnership (Skyline Ed Acad) Cal. Partnership (Media College) Cal. Partnership (Health & Bios) (Visual Arts Acaditrecture) (College Prep & Architecture) 7220 Prg 3821 7220 Prg 3822 7220 Prg 3852 7220 Prg 3860 7220 Prg 3860 8590 8590 8590 8590 8590 6,742.88 6,623.64 5,760.99 28,345.81 9,976.55 4,865.87 81,000.00 81,000.00 81,000.00 81,000.00 81,000.00 81,000.00 81,000.00 495.00 495.00 495.00 495.00 495.00 495.00 495.00 495.00 81,495.00 91,471.55 86,360.87 81,495.00 81,495.00 81,495.00

	Cal. Partnership (Environmental	Cal. Partnership	Cal. Partnership	Cal. Partnership	Cal. Partnership	Specialized	Specialized
STATE PROGRAM NAME	Science)	(Mentee Grant)	(Public Service)	(Mentee Grant)	(Mentee Grant)	Secondary Prog.	Secondary Prog.
RESOURCE CODE	7220 Prg 3881	7220 Prg 3889	7220 Prg 3892	7220 Prg 3897	7220 Prg. 3898	7370	7370
REVENUE OBJECT	8590	8590	8590	8590	8590	8590	8590
LOCAL DESCRIPTION (if any)						Prg. 1139	Prg. 1247
AWARD						· ·	·
1. Prior Year Carryover	10,304.61	7,886.07	3,318.97	3,113.03	5,832.66	0.00	31,889.20
2. a. Current Year Award	81,000.00	0.00	0.00	0.00	0.00	110,000.00	0.00
b. Other Adjustments	(6,440.50)	0.00	0.00	0.00	0.00	0.00	0.00
c. Adj Curr Yr Award	, .						
(sum lines 2a & 2b)	74,559.50	0.00	0.00	0.00	0.00	110,000.00	0.00
3. Required Matching Funds/Other	0.00	0.00	0.00	0.00	0.00	0.00	0.00
Total Available Award							
(sum lines 1, 2c, & 3)	84,864.11	7,886.07	3,318.97	3,113.03	5,832.66	110,000.00	31,889.20
REVENUES							
5. Unearned Revenue Deferred from							
Prior Year	10,304.61	7,886.07	3,318.97	3,113.03	5,832.66	0.00	23,139.20
6. Cash Received in Current Year	74,559.50	0.00	0.00	0.00	0.00	82,500.00	0.00
7. Contributed Matching Funds	0.00	0.00	0.00	0.00	0.00	0.00	0.00
8. Total Available (sum lines 5, 6, & 7)	84,864.11	7,886.07	3,318.97	3,113.03	5,832.66	82,500.00	23,139.20
EXPENDITURES							
Donor-Authorized Expenditures	82,826.33	0.00	0.00	0.00	0.00	27,950.69	31,889.20
10. Non Donor-Authorized							
Expenditures	0.00	0.00	0.00	0.00	0.00	0.00	0.00
11. Total Expenditures (lines 9 & 10)	82,826.33	0.00	0.00	0.00	0.00	27,950.69	31,889.20
12. Amounts Included in Line 6 above							
for Prior Year Adjustments	0.00	0.00	0.00	0.00	0.00	0.00	0.00
13. Calculation of Unearned Revenue							
or A/P, & A/R amounts							
(line 8 minus line 9 plus line 12)	2,037.78	7,886.07	3,318.97	3,113.03	5,832.66	54,549.31	(8,750.00)
a. Unearned Revenue	2,037.78	7,886.07	3,318.97	3,113.03	5,832.66	54,549.31	0.00
b. Accounts Payable	0.00	0.00	0.00	0.00	0.00	0.00	0.00
c. Accounts Receivable	0.00	0.00	0.00	0.00	0.00	0.00	8,750.00
14. Unused Grant Award Calculation							
(line 4 minus line 9)	2,037.78	7,886.07	3,318.97	3,113.03	5,832.66	82,049.31	0.00
15. If Carryover is allowed,	·	·	·	·	·	·	
enter line 14 amount here	2,037.78	7,886.07	3,318.97	3,113.03	5,832.66	82,049.31	0.00
16. Reconciliation of Revenue	·	·	·	·	·		
(line 5 plus line 6 minus line 13a							
minus line 13b plus line 13c)	82,826.33	0.00	0.00	0.00	0.00	27,950.69	31,889.20

		1			•		
				Comm. on T.E.	Comm. on T.E.	Comm. on T.E.	Comm. on T.E.
CTATE DDOCDAMANAME	Specialized	In-Person	OTDO O D	Credentialing	Credentialing Local	Credentialing TE	Credentialing
STATE PROGRAM NAME	Secondary Prog.	Instructional Grant	STRS On-Behalf	Classified to TE	Solution	Residency Exp	Special Ed.
RESOURCE CODE	7370	7422	7690	7810	7810	7810	7810
REVENUE OBJECT	8590	8590	8590	8590	8590	8590	8590
LOCAL DESCRIPTION (if any)	Prg. 3607			Prg. 1316	Prg. 7800	Prg. 7801	Prg. 7802
AWARD							
Prior Year Carryover	0.00	1,773,329.91	0.00	116,396.65	214,574.15	5,867.26	32,633.27
2. a. Current Year Award	100,000.00	0.00	0.00	160,000.00	381,104.27	240,000.00	0.00
b. Other Adjustments	0.00	0.00	0.00	0.00	0.00	0.00	0.00
c. Adj Curr Yr Award							
(sum lines 2a & 2b)	100,000.00	0.00	0.00	160,000.00	381,104.27	240,000.00	0.00
3. Required Matching Funds/Other	0.00	0.00	23,876,591.00	0.00	0.00	0.00	0.00
4. Total Available Award							
(sum lines 1, 2c, & 3)	100,000.00	1,773,329.91	23,876,591.00	276,396.65	595,678.42	245,867.26	32,633.27
REVENUES							
5. Unearned Revenue Deferred from							
Prior Year	0.00	1,773,329.91	0.00	116,396.65	214,574.15	0.00	32,633.27
Cash Received in Current Year	0.00	0.00	0.00	160,000.00	342,993.84	221,867.26	0.00
7. Contributed Matching Funds	0.00	0.00	23,876,591.00	0.00	0.00	0.00	0.00
8. Total Available (sum lines 5, 6, & 7)	0.00	1,773,329.91	23,876,591.00	276,396.65	557,567.99	221,867.26	32,633.27
EXPENDITURES							
9. Donor-Authorized Expenditures	0.00	9,048.03	23,876,591.00	123,996.33	286,868.25	231,976.34	11,931.56
10. Non Donor-Authorized							
Expenditures	0.00	0.00	0.00	0.00	0.00	0.00	0.00
11. Total Expenditures (lines 9 & 10)	0.00	9,048.03	23,876,591.00	123,996.33	286,868.25	231,976.34	11,931.56
12. Amounts Included in Line 6 above							
for Prior Year Adjustments	0.00	0.00	0.00	0.00	0.00	0.00	0.00
13. Calculation of Unearned Revenue							
or A/P, & A/R amounts							
(line 8 minus line 9 plus line 12)	0.00	1,764,281.88	0.00	152,400.32	270,699.74	(10,109.08)	20,701.71
a. Unearned Revenue	0.00	1,764,281.88	0.00	152,400.32	270,699.74	0.00	20,701.71
b. Accounts Payable	0.00	0.00	0.00	0.00	0.00	0.00	0.00
c. Accounts Receivable	0.00	0.00	0.00	0.00	0.00	10,109.08	0.00
14. Unused Grant Award Calculation						.,	
(line 4 minus line 9)	100.000.00	1.764.281.88	0.00	152.400.32	308.810.17	13.890.92	20.701.71
15. If Carryover is allowed,	,	,,	5.00	, ::::02			,:
enter line 14 amount here	100,000.00	1,764,281.88	0.00	152,400.32	308,810.17	13,890.92	25,701.71
16. Reconciliation of Revenue		,,	5.00	, ::::02		,	,
(line 5 plus line 6 minus line 13a							
minus line 13b plus line 13c)	0.00	9.048.03	0.00	123.996.33	286.868.25	231.976.34	11,931.56

				,		7
	T.E. Davidson	Comm. on	O-1 N	F	O-INEW O	
STATE PROGRAM NAME	T.E. Residency Special Education	T.E.Credentialing Capacity Grant	Cal Newcomer Ed.	Early Literacy Support Block Grant	CalNEW Grant CDSS	TOTAL
RESOURCE CODE	7810	7810	7811	7812	7816	TOTAL
	8590	8590		8590		
REVENUE OBJECT			8590	8590	8590 Decr. 0000	
LOCAL DESCRIPTION (if any) AWARD	Prg 7803	Prg. 7804			Prg. 9000	
	404 004 00	0.00	404 407 00	E 000 040 4E	0.00	44 047 550 04
1. Prior Year Carryover	124,884.23	0.00	404,487.63	5,623,949.15	0.00	14,317,559.24
2. a. Current Year Award	110,000.00	225,000.00	0.00	0.00	139,684.38	9,947,337.18
b. Other Adjustments	0.00	0.00	0.00	0.00	0.00	(17,228.07)
c. Adj Curr Yr Award	440,000,00	005 000 00		2.22	400 004 00	0.000.400.44
(sum lines 2a & 2b)	110,000.00	225,000.00	0.00	0.00	139,684.38	9,930,109.11
3. Required Matching Funds/Other	0.00	0.00	0.00	0.00	0.00	23,876,591.00
4. Total Available Award	00100100		404 40= 00		400 004 00	40 404 0-0 0-
(sum lines 1, 2c, & 3)	234,884.23	225,000.00	404,487.63	5,623,949.15	139,684.38	48,124,259.35
REVENUES						
5. Unearned Revenue Deferred from	404 004 00	2.22		00.475.45	0.00	5 404 000 04
Prior Year	124,884.23	0.00	0.00	60,475.15	0.00	5,494,906.94
6. Cash Received in Current Year	99,000.00	225,000.00	105,136.21	1,725,359.79	0.00	10,578,485.24
7. Contributed Matching Funds	0.00	0.00	0.00	0.00	0.00	23,876,591.00
8. Total Available (sum lines 5, 6, & 7)	223,884.23	225,000.00	105,136.21	1,785,834.94	0.00	39,949,983.18
EXPENDITURES						
Donor-Authorized Expenditures	217,740.73	0.00	395,297.99	1,429,349.49	139,684.38	34,327,743.00
10. Non Donor-Authorized						
Expenditures	0.00	0.00	0.00	0.00	0.00	0.00
11. Total Expenditures (lines 9 & 10)	217,740.73	0.00	395,297.99	1,429,349.49	139,684.38	34,327,743.00
12. Amounts Included in Line 6 above						
for Prior Year Adjustments	0.00	0.00	0.00	0.00	0.00	0.00
13. Calculation of Unearned Revenue						
or A/P, & A/R amounts						
(line 8 minus line 9 plus line 12)	6,143.50	225,000.00	(290,161.78)	356,485.45	(139,684.38)	5,622,240.18
a. Unearned Revenue	6,143.50	225,000.00	0.00	356,485.45	0.00	7,681,402.85
b. Accounts Payable	0.00	0.00	0.00	0.00	0.00	0.00
c. Accounts Receivable	0.00	0.00	290,161.78	0.00	139,684.38	2,059,162.67
14. Unused Grant Award Calculation						
(line 4 minus line 9)	17,143.50	225,000.00	9,189.64	4,194,599.66	0.00	13,796,516.35
15. If Carryover is allowed,						
enter line 14 amount here	17,143.50	225,000.00	9,189.64	4,194,599.66	0.00	13,699,380.15
16. Reconciliation of Revenue						
(line 5 plus line 6 minus line 13a						
minus line 13b plus line 13c)	217,740.73	0.00	395,297.99	1,429,349.49	139,684.38	10,451,152.00

LOCAL PROGRAM NAME		TOTAL
RESOURCE CODE		TOTAL
REVENUE OBJECT		
LOCAL DESCRIPTION (if any) AWARD		
Prior Year Carryover		0.00
2. a. Current Year Award		0.00
b. Other Adjustments		0.00
c. Adj Curr Yr Award		0.00
	0.00	0.00
(sum lines 2a & 2b)	0.00	0.00
Required Matching Funds/Other Total Available Award		0.00
	0.00	0.00
(sum lines 1, 2c, & 3)	0.00	0.00
REVENUES		
Unearned Revenue Deferred from Prior Year		0.00
		0.00
6. Cash Received in Current Year		0.00
7. Contributed Matching Funds	0.00	0.00
8. Total Available (sum lines 5, 6, & 7)	0.00	0.00
EXPENDITURES		0.00
9. Donor-Authorized Expenditures		0.00
10. Non Donor-Authorized		2.22
Expenditures	0.00	0.00
11. Total Expenditures (lines 9 & 10)	0.00	0.00
12. Amounts Included in Line 6 above		
for Prior Year Adjustments		0.00
13. Calculation of Unearned Revenue		
or A/P, & A/R amounts		
(line 8 minus line 9 plus line 12)	0.00	0.00
a. Unearned Revenue		0.00
b. Accounts Payable		0.00
c. Accounts Receivable		0.00
14. Unused Grant Award Calculation		
(line 4 minus line 9)	0.00	0.00
15. If Carryover is allowed,		
enter line 14 amount here		0.00
16. Reconciliation of Revenue		
(line 5 plus line 6 minus line 13a		
minus line 13b plus line 13c)	0.00	0.00

2021-22 Unaudited Actuals FEDERAL AWARDS, REVENUES, AND EXPENDITURES - ALL FUNDS SCHEDULE FOR CATEGORICALS SUBJECT TO RESTRICTED ENDING BALANCES

	Medi Cal Biling	
FEDERAL PROGRAM NAME	Option	TOTAL
FEDERAL CATALOG NUMBER	93.778	TOTAL
RESOURCE CODE	5640	
REVENUE OBJECT	8290	
LOCAL DESCRIPTION (if any)	0230	
AWARD		
Prior Year Restricted		
Ending Balance	0.00	0.00
2. a. Current Year Award	0.00	0.00
b. Other Adjustments	0.00	0.00
c. Adj Curr Yr Award	0.00	0.00
(sum lines 2a & 2b)	0.00	0.00
3. Required Matching Funds/Other	0.00	0.00
4. Total Available Award 4. Total Available Award	0.00	0.00
(sum lines 1, 2c, & 3)	0.00	0.00
REVENUES	0.00	0.00
5. Cash Received in Current Year	0.00	0.00
6. Amounts Included in Line 5 for	0.00	0.00
Prior Year Adjustments	0.00	0.00
7. a. Accounts Receivable	0.00	0.00
(line 2c minus lines 5 & 6)	0.00	0.00
b. Noncurrent Accounts Receivable	0.00	0.00
c. Current Accounts Receivable	0.00	0.00
(line 7a minus line 7b)	0.00	0.00
8. Contributed Matching Funds	0.00	0.00
9. Total Available	*****	
(sum lines 5, 7c, & 8)	0.00	0.00
EXPENDITURES		
10. Donor-Authorized Expenditures	0.00	0.00
11. Non Donor-Authorized		
Expenditures	0.00	0.00
12. Total Expenditures		
(line 10 plus line 11)	0.00	0.00
RESTRICTED ENDING BALANCE		
13. Current Year		
(line 4 minus line 10)	0.00	0.00

2021-22 Unaudited Actuals STATE AWARDS, REVENUES, AND EXPENDITURES - ALL FUNDS SCHEDULE FOR CATEGORICALS SUBJECT TO RESTRICTED ENDING BALANCES

				Special Ed: Dispute	Special Ed:		
	Educator	Lottery Instructional	Special ED AB602	Prevention &	Learning Recovery	Special Ed Mental	Special Ed Mental
STATE PROGRAM NAME	Effectiveness	Materials	Master Plan	Dispute Resolution	Support	Health Services	Health Services
RESOURCE CODE	6266	6300	6500	6536	6537	6546	6547
REVENUE OBJECT	8590	8560	8311	8590	8590	8590	8590
LOCAL DESCRIPTION (if any)	0090	0300	0311	0090	0090	0090	0390
AWARD							
Prior Year Restricted							
	0.00	1 026 124 76	0.00	0.00	0.00	0.00	0.00
Ending Balance 2. a. Current Year Award	7,977,624.00	1,036,134.76 2,772,414.57	31,402,259.80	731,422.00	3,291,398.00	2,370,356.00	2,397,865.00
	0.00	2,772,414.57	0.00	0.00	3,291,398.00	2,370,356.00	
b. Other Adjustments	0.00	0.00	0.00	0.00	0.00	0.00	0.00
c. Adj Curr Yr Award	7 077 004 00	0.770.444.57	04 400 050 00	704 400 00	2 204 200 00	0.070.050.00	0.007.005.00
(sum lines 2a & 2b)	7,977,624.00	2,772,414.57	31,402,259.80	731,422.00	3,291,398.00	2,370,356.00	2,397,865.00
3. Required Matching Funds/Other	0.00	0.00	82,397,904.68	0.00	0.00	572,716.00	0.00
4. Total Available Award	7 077 004 00	0.000 540.00	440 000 404 40	704 400 00	0.004.000.00	0.040.070.00	0.007.005.00
(sum lines 1, 2c, & 3)	7,977,624.00	3,808,549.33	113,800,164.48	731,422.00	3,291,398.00	2,943,072.00	2,397,865.00
REVENUES							
5. Cash Received in Current Year	7,977,624.00	1,867,641.20	31,402,259.80	731,422.00	3,291,398.00	2,370,356.00	2,397,865.00
6. Amounts Included in Line 5 for							
Prior Year Adjustments	0.00	0.00	0.00	0.00	0.00	0.00	0.00
7. a. Accounts Receivable							
(line 2c minus lines 5 & 6)	0.00	904,773.37	0.00	0.00	0.00	0.00	0.00
b. Noncurrent Accounts Receivable	0.00	0.00	0.00	0.00	0.00	0.00	0.00
c. Current Accounts Receivable							
(line 7a minus line 7b)	0.00	904,773.37	0.00	0.00	0.00	0.00	0.00
Contributed Matching Funds	0.00	0.00	82,397,904.68	0.00	0.00	0.00	0.00
9. Total Available							
(sum lines 5, 7c, & 8)	7,977,624.00	2,772,414.57	113,800,164.48	731,422.00	3,291,398.00	2,370,356.00	2,397,865.00
EXPENDITURES							
10. Donor-Authorized Expenditures	30,861.02	2,533,793.78	113,800,164.48	54,755.62	668,074.49	2,943,072.00	1,105,300.71
11. Non Donor-Authorized							
Expenditures	0.00	0.00	0.00	0.00	0.00	0.00	0.00
12. Total Expenditures							
(line 10 plus line 11)	30,861.02	2,533,793.78	113,800,164.48	54,755.62	668,074.49	2,943,072.00	1,105,300.71
RESTRICTED ENDING BALANCE							
13. Current Year							
(line 4 minus line 10)	7,946,762.98	1,274,755.55	0.00	676,666.38	2,623,323.51	0.00	1,292,564.29

2021-22 Unaudited Actuals STATE AWARDS, REVENUES, AND EXPENDITURES - ALL FUNDS SCHEDULE FOR CATEGORICALS SUBJECT TO RESTRICTED ENDING BALANCES

				Classified School			
		O. # T		Employee Prof Dev		A-G Learning Loss	
STATE PROGRAM NAME	Kitchen Upgrade	Staff Training	Prop 47 LCSSP	Blk. Grant	A-G Access Grant	Mitigation	Opportunities
RESOURCE CODE	7028	7029	7085	7311	7412	7413	7425
REVENUE OBJECT	8520	8520	8590	8590	8590	8590	8590
LOCAL DESCRIPTION (if any)							
AWARD							
Prior Year Restricted							
Ending Balance	0.00	0.00	722,944.85	255,730.30	0.00	0.00	12,196,561.00
2. a. Current Year Award	826,909.00	289,128.00	319,184.40	0.00	1,695,177.00	635,515.00	1,468,145.00
b. Other Adjustments	0.00	0.00	0.00	0.00	0.00	0.00	0.00
c. Adj Curr Yr Award							
(sum lines 2a & 2b)	826,909.00	289,128.00	319,184.40	0.00	1,695,177.00	635,515.00	1,468,145.00
3. Required Matching Funds/Other	0.00	0.00	0.00	0.00	0.00	0.00	0.00
Total Available Award							
(sum lines 1, 2c, & 3)	826,909.00	289,128.00	1,042,129.25	255,730.30	1,695,177.00	635,515.00	13,664,706.00
REVENUES							
5. Cash Received in Current Year	826,909.00	289,128.00	319,184.40	0.00	1,695,177.00	635,515.00	1,468,145.00
6. Amounts Included in Line 5 for							
Prior Year Adjustments	0.00	0.00	0.00	0.00	0.00	0.00	0.00
7. a. Accounts Receivable							
(line 2c minus lines 5 & 6)	0.00	0.00	0.00	0.00	0.00	0.00	0.00
b. Noncurrent Accounts Receivable	0.00	0.00	0.00	0.00	0.00	0.00	0.00
c. Current Accounts Receivable							
(line 7a minus line 7b)	0.00	0.00	0.00	0.00	0.00	0.00	0.00
8. Contributed Matching Funds	0.00	0.00	0.00	0.00	0.00	0.00	0.00
9. Total Available							
(sum lines 5, 7c, & 8)	826,909.00	289,128.00	319,184.40	0.00	1,695,177.00	635,515.00	1,468,145.00
EXPENDITURES	,	,	,		<i>.</i>	,	, ,
10. Donor-Authorized Expenditures	0.00	0.00	409,497.09	85,800.00	0.00	0.00	11,163,737.24
11. Non Donor-Authorized			,	,			, ,
Expenditures	0.00	0.00	0.00	0.00	0.00	0.00	0.00
12. Total Expenditures							
(line 10 plus line 11)	0.00	0.00	409,497.09	85.800.00	0.00	0.00	11.163.737.24
RESTRICTED ENDING BALANCE	,,,,,		,				,,
13. Current Year							
(line 4 minus line 10)	826,909.00	289,128.00	632,632.16	169,930.30	1,695,177.00	635,515.00	2,500,968.76

2021-22 Unaudited Actuals STATE AWARDS, REVENUES, AND EXPENDITURES - ALL FUNDS SCHEDULE FOR CATEGORICALS SUBJECT TO RESTRICTED ENDING BALANCES

	Expanded	Laur Danfarmain a	
STATE PROGRAM NAME	Lrng.OppParaprof. Staff	Low Performing Grant	TOTAL
			TOTAL
RESOURCE CODE	7426	7510	
REVENUE OBJECT	8590	8590	
LOCAL DESCRIPTION (if any)			
AWARD			
1. Prior Year Restricted	4 0 4 0 0 0 0 0 0		4= 004 004 4=
Ending Balance	1,318,063.00	162,550.24	15,691,984.15
2. a. Current Year Award	163,127.00	0.00	56,340,524.77
b. Other Adjustments	0.00	0.00	0.00
c. Adj Curr Yr Award			
(sum lines 2a & 2b)	163,127.00	0.00	56,340,524.77
3. Required Matching Funds/Other	0.00	0.00	82,970,620.68
4. Total Available Award			
(sum lines 1, 2c, & 3)	1,481,190.00	162,550.24	155,003,129.60
REVENUES			
Cash Received in Current Year	163,127.00	0.00	55,435,751.40
6. Amounts Included in Line 5 for			
Prior Year Adjustments	0.00	0.00	0.00
7. a. Accounts Receivable			
(line 2c minus lines 5 & 6)	0.00	0.00	904,773.37
b. Noncurrent Accounts Receivable	0.00	0.00	0.00
c. Current Accounts Receivable			
(line 7a minus line 7b)	0.00	0.00	904,773.37
8. Contributed Matching Funds	0.00	0.00	82,397,904.68
9. Total Available			
(sum lines 5, 7c, & 8)	163,127.00	0.00	138,738,429.45
EXPENDITURES			
10. Donor-Authorized Expenditures	0.00	162,550.24	132,957,606.67
11. Non Donor-Authorized			
Expenditures	0.00	0.00	0.00
12. Total Expenditures			
(line 10 plus line 11)	0.00	162,550.24	132,957,606.67
RESTRICTED ENDING BALANCE			
13. Current Year			
(line 4 minus line 10)	1,481,190.00	0.00	22,045,522.93

2021-22 Unaudited Actuals LOCAL AWARDS, REVENUES, AND EXPENDITURES - ALL FUNDS SCHEDULE FOR CATEGORICALS SUBJECT TO RESTRICTED ENDING BALANCES

		Restricted		
	Local SACS Roll Up	Maintenance	Student Activity	
LOCAL PROGRAM NAME	9010	Account (RRMA)	Fund	TOTAL
RESOURCE CODE	9000-9999	8150	8210	
REVENUE OBJECT	8699	8980	8699	
LOCAL DESCRIPTION (if any)	SACS Rollup 9010		Site 908	
AWARD				
Prior Year Restricted				
Ending Balance	36,458,798.17	0.00	772,340.10	37,231,138.27
2. a. Current Year Award	87,009,621.88	0.00	431,537.92	87,441,159.80
b. Other Adjustments	(67,876.92)	0.00	0.00	(67,876.92)
c. Adj Curr Yr Award				
(sum lines 2a & 2b)	86,941,744.96	0.00	431,537.92	87,373,282.88
Required Matching Funds/Other	(21,595,557.68)	19,592,534.36	0.00	(2,003,023.32)
4. Total Available Award				
(sum lines 1, 2c, & 3)	101,804,985.45	19,592,534.36	1,203,878.02	122,601,397.83
REVENUES				
5. Cash Received in Current Year	85,012,071.05	0.00	431,537.92	85,443,608.97
6. Amounts Included in Line 5 for				
Prior Year Adjustments	0.00	0.00	0.00	0.00
7. a. Accounts Receivable				
(line 2c minus lines 5 & 6)	1,929,673.91	0.00	0.00	1,929,673.91
b. Noncurrent Accounts				
Receivable		0.00	0.00	0.00
c. Current Accounts Receivable				
(line 7a minus line 7b)	1,929,673.91	0.00	0.00	1,929,673.91
Contributed Matching Funds		0.00	0.00	0.00
9. Total Available				
(sum lines 5, 7c, & 8)	86,941,744.96	0.00	431,537.92	87,373,282.88
EXPENDITURES	00 500 005 00	10 500 501 00	457.000.00	00 570 005 00
10. Donor-Authorized Expenditures	63,528,825.30	19,592,534.36	457,606.30	83,578,965.96
11. Non Donor-Authorized	0.00	0.00	0.00	0.00
Expenditures	0.00	0.00	0.00	0.00
12. Total Expenditures	00 500 005 00	40 500 504 00	457 000 00	00 570 005 00
(line 10 plus line 11)	63,528,825.30	19,592,534.36	457,606.30	83,578,965.96
RESTRICTED ENDING BALANCE 13. Current Year				
(line 4 minus line 10)	20 276 160 15	0.00	746,271.72	20 022 424 07
(IIIIe 4 Militus IIIIe 10)	38,276,160.15	0.00	140,211.12	39,022,431.87

FORM CEA CURRENT EXPENSE FORMULA/MINIMUM CLASSROOM COMPENSATION

Current Expense Formula/Minimum Classroom Compensation

PART I - CURRENT EXPENSE FORMULA	Total Expense for Year (1)	EDP No.	Reductions (See Note 1) (2)	EDP No.	Current Expense of Education (Col 1 - Col 2) (3)	EDP No.	Reductions (Extracted) (See Note 2) (4a)	Reductions (Overrides)* (See Note 2) (4b)	EDP No.	Current Expense- Part II (Col 3 - Col 4) (5)	EDP No.
1000 - Certificated Salaries	236,679,102.17	301	0.00	303	236,679,102.17	305	1,219,671.41	19,028,138.00	307	217,650,964.17	309
2000 - Classified Salaries	113,263,380.81	311	2,239,924.61	313	111,023,456.20	315	685,716.40	7,096,788.00	317	103,926,668.20	319
3000 - Employee Benefits	176,203,048.82	321	840,154.12	323	175,362,894.70	325	751,232.93	11,133,559.00	327	164,229,335.70	329
4000 - Books, Supplies Equip Replace. (6500)	39,536,152.74	331	8,058.09	333	39,528,094.65	335	4,312,001.29	6,858,671.00	337	32,669,423.65	339
5000 - Services & 7300 - Indirect Costs	119,844,649.56	341	195,990.52	343	119,648,659.04	345	53,751,738.12	64,897,807.00	347	54,750,852.04	349
	• •		TO	OTAL	682,242,206.76	365	,	T	OTAL	573,227,243.76	369

- Note 1 In Column 2, report expenditures for the following programs: Nonagency (Goals 7100-7199), Community Services (Goal 8100), Food Services (Function 3700), Fringe Benefits for Retired Persons (Objects 3701-3702), and Facilities Acquisition & Construction (Function 8500).
- Note 2 In Column 4, report expenditures for: Transportation (Function 3600), Lottery Expenditures (Resource 1100), Special Education Students in Nonpublic Schools (Function 1180), and other federal or state categorical aid in which funds were granted for expenditures in a program not incurring any teacher salary expenditures or requiring disbursement of the funds without regard to the requirements of EC Section 41372.
- * If an amount (even zero) is entered in any row of Column 4b or in Line 13b, the form uses only the values in Column 4b and Line 13b rather than the values in Column 4a and Line 13a.

				EDP
PAF	RT II: MINIMUM CLASSROOM COMPENSATION (Instruction, Functions 1000-1999)	Object		No.
1.	Teacher Salaries as Per EC 41011	1100	190,557,187.02	375
2.	Salaries of Instructional Aides Per EC 41011	2100	18,712,999.57	380
3.	STRS.	3101 & 3102	47,201,422.29	382
4.	PERS	3201 & 3202	5,656,411.72	383
5.	OASDI - Regular, Medicare and Alternative	3301 & 3302	4,978,552.02	384
6.	Health & Welfare Benefits (EC 41372)			
	(Include Health, Dental, Vision, Pharmaceutical, and			
	Annuity Plans)	3401 & 3402	41,385,118.23	385
7.	Unemployment Insurance	3501 & 3502	1,863,019.53	390
8.	Workers' Compensation Insurance.	3601 & 3602	6,694,955.57	392
9.	OPEB, Active Employees (EC 41372).	3751 & 3752	0.00	
10.	Other Benefits (EC 22310).	3901 & 3902	741,969.93	393
11.	SUBTOTAL Salaries and Benefits (Sum Lines 1 - 10).		317,791,635.88	395
12.	Less: Teacher and Instructional Aide Salaries and			
	Benefits deducted in Column 2.		0.00	
13a	Less: Teacher and Instructional Aide Salaries and			
	Benefits (other than Lottery) deducted in Column 4a (Extracted).		336,432.05	396
b	Less: Teacher and Instructional Aide Salaries and			
	Benefits (other than Lottery) deducted in Column 4b (Overrides)*		(1,535,019.00)	
	TOTAL SALARIES AND BENEFITS		319,326,654.88	397
15.	Percent of Current Cost of Education Expended for Classroom			
	Compensation (EDP 397 divided by EDP 369) Line 15 must			
	equal or exceed 60% for elementary, 55% for unified and 50%			
	for high school districts to avoid penalty under provisions of EC 41372		55.71%	↓
16.	District is exempt from EC 41372 because it meets the provisions			
	of EC 41374. (If exempt, enter 'X')			

PAF	RT III: DEFICIENCY AMOUNT	
	eficiency amount (Line 5) is only applicable to districts not meeting the minimum classroom compensation percentage required under EC 41372 and not ex	empt under the
1.	Minimum percentage required (60% elementary, 55% unified, 50% high)	55.00%
2.	Percentage spent by this district (Part II, Line 15)	
3.	Percentage below the minimum (Part III, Line 1 minus Line 2)	0.00%
1.	District's Current Expense of Education after reductions in columns 4a or 4b (Part I, EDP 369).	573,227,243.76
5.	Deficiency Amount (Part III, Line 3 times Line 4)	0.00

Reduction overrides per CEA excluded function/resources, local resources not requiring instruction and teachers coded incorrectly to non-instructions.

CASHFLOW SUMMARY

Cashflow Summary	
Fiscal12a	

Fund 01 - Actuals through June	h June							Fisca	Fiscal Year 2021/22
	Object	Baginning Balance	July	August	September	October	November	December	
A. BEGINNING CASH	9110		104,083,405.48	86,403,514.78	79,288,893.33	103,066,029.08	77,966,086.51	149,450,397.76	
B. RECEIPTS LCFF Revenue Sources Dringing Apportionment	8010-8019		11,450,921.00	11,450,921.00	35,049,348.00	20,660,854.00	20,611,656.00	35,049,348.00	
Property Taxes	8020-8079		848,113.48	6,314,237.34	5,133,576.21	16,164.06	65,166,907 92	2,781,581,44-	
Miscellaneous Funds	8080-8099			2,485,596.00-	4,971,194.00-	3,314,129.00-	3,314,129.00-	3,363,327.00-	
Federal Revenues	8100-8299			10,042,519.53	6,873,425.64	9,038,352.05	122,278.04	10,008,483.33	
Other State Revenues	8300-8599		1,379,554.00	2,364,631.33	9,054,507.27	3,703,717.99	11,079,443.84	16,801,817.02	
Other Local Revenues	8600-8799		775,949.45	8,023,122.26	264,948.23	1,914,474.33	28,078,530.55	9,519,287.66	
Interfund Transfers In	8910-8929								
All Other Financing Sources	8930-8979		22,836.17	22,836.17-					
Undefined Objects				8,998.00		8,998.00-			
TOTAL RECEIPTS		00'	14,477,374.10	35,695,997.29	51,404,611.35	32,010,435.43	121,744,687.35	65,234,027.57	
C. DISBURSEMENTS Certificated Salaries	1000-1999		4,027,536.38	20,012,129.89	21,544,804.97	21,124,223.68	21,468,084.33	21,140,716.85	
Classified Salaries	2000-2999		4,975,500.15	6,840,264.43	8,541,827.38	8,803,940.24	8,856,132.84	9,111,044.14	
Employee Benefits	3000-3999		4,750,513.61	12,376,345.84	13,126,077.10	14,130,404.93	14,029,959.48	13,872,420.12	
Books and Supplies	4000-4999		13,806.87	1,054,054.54	2,136,088.67	2,351,986.77	2,074,259.34	2,598,733.06	
Services	5000-5999		377,854.88	2,136,326.51	4,761,082.88	8,159,548.25	8,181,661.76	7,251,866.76	
Capital Outlay	6000-6599			56,816.91	5,611.73	5,677.88	14,546.39	30,776.29	
Other Outgo	7000-7499		230,348.55-	227,672.66-	693,182.70-	229,521.87-	229,350.97-	180,820.78-	
Interfund Transfers Out	7600-7629								
All Other Financing Uses	7630-7699								
Undefined Objects									
TOTAL DISBURSEMENTS		00'	13,914,863.34	42,248,265.46	49,422,310.03	54,346,259.88	54,395,293.17	53,824,736.44	
D. BALANCE SHEET ITEMS									
Assets and Deferred Outflows Cash Not In Treasury	9111-9199	2,560,785,76-	1,546,288.81	2,133,89	241,488.48-	3,206,72	1,746,20	4,409,87-	
Accounts Receivable	9200-9299	120,537,387.26-	21,429,830.67	53,406,321.31	28,872,202.68	2,806,098.56-	4,135,346 15	7,057,620.72	
Due From Other Funds	9310	661,491.13-	658,492.03	2,999.10					
Stores	9320								
Prepaid Expenditures	9330								
Other Current Assets	9340	1,661.15-							
Deferred Outflows of Resrcs	9490								
Undefined Objects									
SUBTOTAL ASSETS		123,761,325.30-	23,634,611.51	53,411,454.30	28,630,714.20	2,802,891.84-	4,137,092.35	7,053,210.85	
(continued)									
Selection Grouped by Org, Fur	and, Filtered by (Grouped by Org, Fund, Filtered by (Org = 30, Actuals Thru Period = 12, Fund = 010, Use SACS? = Y, Restricted? = Y, Cash JE Only? = N,	ıru Period = 12, Func	1 = 010, Use SACS	? = Y, Restricted? =	Y, Cash JE Only? =	ź	ESCAPE	E ONLINE
Separate? = Y)									Page 1 of 4
	030 - Oa	030 - Oakland Unified School District	ool District		Generated for	Generated for lisa grantdawson (LGRANTDAWSON30), Sep 9	GRANTDAWSON3 (), Sep 9	

030 - Oakland Unified School District

Generated for lisa grantdawson (LGRANTDAWSON30), Sep 9 2022 9:14AM

Fiscal12a

Fund 01 - Actuals through June	າ June							Fiscal	Fiscal Year 2021/22
	Object	Beginning Balance	July	August	September	October	November	December	
<u>Liabilities and Deferred Inflows</u> Accounts Payable	9500-9599	62,932,455.39	41,789,367.01-	9,952,562.91-	73,731.07-	38,773.72	2,175.29-	1,687.83-	
Due To Other Funds	9610	829,880.41	87,645.96-	225.77-					
Current Loans	9640	42,850,000.00		42,914,941.57-					
Unearned Revenues	9650	5,498,067.94		1,106,077.33-	4,391,990.62-		10.		
Deferred Inflows of Resrcs	0696	2,370,158.08			2,370,158.08-				
Undefined Objects									
SUBTOTAL LIABILITIES		114,480,561.82	41,877,012.97-	53,973,807.58-	6,835,879.77-	38,773.72	2,175.28-	1,687.83-	
Nonoperating Suspense Clearing	9910								
TOTAL BALANCE SHEET ITEMS		9,280,763.48-	18,242,401.46-	562,353.28-	21,794,834.43	2,764,118.12-	4,134,917.07	7,051,523.02	
E. NET INCREASE/DECREASE									
B-C+D			-07.068,830.70-	7,114,621.45	23,777,135.75	25,099,942.57-	71,484,311.25	18,460,814.15	
F. ENDING CASH (A + E)			86,403,514.78	79,288,893.33	103,066,029.08	77,966,086.51	149,450,397.76	167,911,211.91	
G. Ending Cash, Plus Cash Accruals and Adjustments									

ESCAPE ONLINE Page 2 of 4

Selection Grouped by Org, Fund, Filtered by (Org = 30, Actuals Thru Period = 12, Fund = 010, Use SACS? = Y, Restricted? = Y, Cash JE Only? = N, Separate? = Y)

Fiscal12a

>
≘
$\boldsymbol{\sigma}$
⋤
≒
ב
\neg
ភ
••
≥
ล
<u> </u>
=
S
چ
sh.
ash

Fund 01 - Actuals through June	June							Fiscal	Fiscal Year 2021/22
	Object	January	February	March	April	Мау	June	Total	Budget
A. BEGINNING CASH	9110	167,911,211.91	137,926,486.12	140,496,721.58	179,337,705.78	126,045,306.04	117,730,883.30		
B. RECEIPTS LCFF Revenue Sources Dringing Americanout	8010-8019	20.635.983.00	21,453,783,00	23.605.075.00	21,453,783,00	21.453.783.00	19.298.948.00	262.174.403.00	279,477,694,00
Property Taxes	8020-8079	849,899.89	37,247,987.15	56,409,026.10	21,794,959.28-	23,387,460.05	17,999,418.91	188,796,250.39	173,430,464.00
Miscellaneous Funds	6608-0808	1,969,992.00-	3,314,129.00-	5,687,338.00-	2,843,671.00-	2,843,671.00-	3,815,125.00-	37,922,301.00-	38,694,936.00-
Federal Revenues	8100-8299	4,263,784.16	1,384,021.00	647,876.58-	18,762,513.07	2,335,399.27	59,665,488.87	121,848,388.38	270,722,343.41
Other State Revenues	8300-8599	6,198,714.79	4,212,081.79	7,302,316.70	3,866,963.19	4,563,292.71	42,351,144.07	112,878,184.70	116,826,101.70
Other Local Revenues	8600-8799	2,718,897.89	408,300.66	26,515,865.26	1,194,736.61	11,036,496.74	6,664,575.28	97,115,184.92	93,613,495.41
Interfund Transfers In	8910-8929								
All Other Financing Sources	8930-8979	6,885.60				5,681.35	45,853.60	58,420.55	25,000.00
Undefined Objects TOTAL RECEIPTS		32 704 173 33	61 392 044 60	107 497 068 48	20 639 365 59	59 938 442 12	142 210 303 73	744 948 530 94	895 400 162 52
C. DISBURSEMENTS					000000000000000000000000000000000000000	1	000000000000000000000000000000000000000		1000
Certificated Salaries	1000-1999	21,594,584.99	21,488,637.00	21,740,222.36	28,817,221.84	22,325,565.09	11,395,374.79	236,679,102.17	253,750,097.38
Classified Salaries	2000-2999	10,117,109.47	9,180,944.70	8,925,226.68	16,439,888.28	8,942,515.27	12,528,987.23	113,263,380.81	113,211,794.39
Employee Benefits	3000-3999	14,343,009.64	14,287,961 76	13,724,215.87	16,337,340.81	13,993,643.38	31,231,156.28	176,203,048.82	183,805,758.79
Books and Supplies	4000-4999	1,419,372.19	2,103,333.03	2,898,461.95	4,362,157.11	8,283,125.27	10,240,773.94	39,536,152.74	79,343,787.27
Services	2000-2999	14,385,963.26	11,681,599.48	10,239,539.54	15,457,696.52	10,188,973.63	28,252,396.80	121,074,510.27	146,642,577.42
Capital Outlay	6000-6599	27,266.46	12,598.75	54,700.32	87,380.72	82,828.34	784,146.04	1,162,349.83	2,329,752.05
Other Outgo	7000-7499	470,856.34	2,835.00	83,498.47-	4,496,329.89	344,677.49	7,020,247.75	10,460,550.47	10,352,021.72
Interfund Transfers Out	7600-7629	144,790.60				5,000,000.00	334,104.10	5,478,894.70	5,144,790.60
All Other Financing Uses	7630-7699								
Undefined Objects									
TOTAL DISBURSEMENTS		62,502,952.95	58,757,909.72	57,498,868.25	85,998,015.17	69,161,328.47	101,787,186.93	703,857,989.81	794,580,579.62
D. BALANCE SHEET ITEMS									
Assets and Deferred Outflows Cash Not In Treasury	9111-9199	2,516.09	2,674.99	2,052.41	990,612.64-	958,890.34	4,140,466.11-	2,857,467.65-	
Accounts Receivable	9200-9299	90,861.51-	1,448.29	279,416.70	7,417,991.19	5,852.27-	76,238,041.27-	43,459,324.10	
Due From Other Funds	9310						2,863,637.84-	2,202,146.71-	
Stores	9320								
Prepaid Expenditures	9330								
Other Current Assets	9340						41.15	41.15	
Deferred Outflows of Resrcs	9490								
Undefined Objects									
SUBTOTAL ASSETS		88,345.42-	4,123.28	281,469.11	6,427,378.55	953,038.07	83,242,104.07-	38,399,750.89	
(continued)									
Selection Grouped by Org, Fund, Filtered by (Org = 30, Actuals Thru Period = 12, Fund = 010, Use SACS? = Y, Restricted? = Y, Cash JE Only? = N,	d, Filtered by (Org = 30, Actuals Th	ıru Period = 12, Fun	d = 010, Use SACS	? = Y, Restricted? =	Y, Cash JE Only? =	ź	ESCAPE	
Separate? = Y)									Page 3 of 4
	030 - Oal	030 - Oakland Unified School District	ool District		Generated tor	lisa grantdawson (LGRA	Generated for lisa grantdawson (LGRANTDAWSON30), Sep 9	0), Sep 9	

Generated for lisa grantdawson (LGRANTDAWSON30), Sep 9 2022 9:14AM

Fiscal12a

Fund 01 - Actuals through June	ո June							Fisca	Fiscal Year 2021/22
	Object	January	February	March	April	May	June	Total	Budget
<u>Liabilities and Deferred Inflows</u> Accounts Payable	9500-9599	-52.009'26	68,022.70-	11,438,685.14-	45,372.71-	44,574.46-	37,126,704.61	26,348,301.54-	
Due To Other Funds	9610						2,848,114.91	2,760,243.18	
Current Loans	9640						64,941.57	42,850,000.00-	
Unearned Revenues	9650						17,949,662.11	12,451,594.17	
Deferred Inflows of Resrcs	0696							2,370,158.08-	
Undefined Objects					5,684,244.00		2,921.71	5,687,165.71	
SUBTOTAL LIABILITIES		97,600.75-	68,022.70-	11,438,685.14-	5,638,871.29	44,574.46-	57,992,344.91	50,669,456.56-	
Nonoperating Suspense Clearing	9910								
TOTAL BALANCE SHEET ITEMS		185,946.17-	63,899.42-	11,157,216.03-	12,066,249.84	908,463.61	25,249,759.16-	12,269,705.67-	
E. NET INCREASE/DECREASE B-C+D		29,984,725.79-	2,570,235.46	38,840,984.20	53,292,399.74-	8,314,422.74-	15,173,357.64	28,820,835.46	100,819,582.90
F. ENDING CASH (A + E)		137,926,486.12	140,496,721.58	179,337,705.78	126,045,306.04	117,730,883.30	132,904,240.94		
G. Ending Cash, Plus Cash Accruals and Adjustments									

ESCAPE ONLINE Page 4 of 4

Selection Grouped by Org, Fund, Filtered by (Org = 30, Actuals Thru Period = 12, Fund = 010, Use SACS? = Y, Restricted? = Y, Cash JE Only? = N, Separate? = Y)

FORM DEBT SCHEDULE OF LONG-TERM LIABILITIES

Unaudited Actuals 2021-22 Unaudited Actuals Schedule of Long-Term Liabilities

	Unaudited Balance July 1	Audit Adjustments/ Restatements	Audited Balance July 1	Increases	Decreases	Ending Balance June 30	Amounts Due Within One Year
Governmental Activities:							
General Obligation Bonds Payable	1,088,933,106.00	(8,927,891.00)	1,080,005,215.00		55,807,891.00	1,024,197,324.00	
State School Building Loans Payable			0.00		00.00	00:00	
Certificates of Participation Payable			00.0		00.0	00:0	
Leases Payable			00'0		00:00	00'0	
Lease Revenue Bonds Payable			00'0		00.00	00.0	
Other General Long-Term Debt	61,027,216.00	(3,302,419.00)	57,724,797.00		5,574,871.00	52,149,926.00	
Net Pension Liability	503,385,375.00	50,825,923.00	554,211,298.00		00:00	554,211,298.00	
Total/Net OPEB Liability			00'0		00.00	00'0	
Compensated Absences Payable	6,550,794.00		6,550,794.00	3,283,575.00	3,108,951.00	6,725,418.00	
Governmental activities long-term liabilities	1,659,896,491.00	38,595,613.00	1,698,492,104.00	3,283,575.00	64,491,713.00	1,637,283,966.00	0.00
Business-Tvne Activities:							
General Obligation Bonds Payable			0.00			0.00	
State School Building Loans Payable			00.00			00.00	
Certificates of Participation Payable			00.0			00.00	
Leases Payable			00.0			00.00	
Lease Revenue Bonds Payable			00.00			00.00	
Other General Long-Term Debt			00.0			00.00	
Net Pension Liability			00.00			00.00	
Total/Net OPEB Liability			00.00			00.00	
Compensated Absences Payable			0.00			00.00	
Business-type activities long-term liabilities	0.00	0.00	0.00	0.00	0.00	0.00	0.00

FORM ESMOE **EVERY STUDENT** SUCCEEDS ACT MAINTENANCE OF EFFORT **EXPENDITURES**

Unaudited Actuals 2021-22 Unaudited Actuals Every Student Succeeds Act Maintenance of Effort Expenditures

01 61259 0000000 Form ESMOE

			Fun	ds 01, 09, and	d 62	2021-22
S	ectio	n I - Expenditures	Goals	Functions	Objects	Expenditures
A.	Tot	al state, federal, and local expenditures (all resources)	All	All	1000-7999	703,857,989.81
B.		s all federal expenditures not allowed for MOE				404 000 407 00
	(Re	esources 3000-5999, except 3385)	All	All	1000-7999	121,639,167.60
C.		s state and local expenditures not allowed for MOE:				
		resources, except federal as identified in Line B)				000 505 00
	1.	Community Services	All	5000-5999	1000-7999	303,595.39
			All except	All except	6000-6999 except 6600,	
	2.	Capital Outlay	7100-7199	5000-5999	6910	1,072,647.70
					5400-5450, 5800, 7430-	
	3.	Debt Service	All	9100	7439	6,089,199.25
	4.	Other Transfers Out	A.II	0000	7000 7000	5,522,596.93
	4.	Other Transfers Out	All	9200	7200-7299	5,522,590.93
	5.	Interfund Transfers Out	All	9300	7600-7629	5,478,894.70
				9100	7699	
	6.	All Other Financing Uses	All	9200	7651	0.00
				All except		
	7.	Nonagency	7100-7199	5000-5999, 9000-9999	1000-7999	1,901,167.08
	8.	Tuition (Revenue, in lieu of expenditures, to approximate costs of services for which tuition is received)				
			All	All	8710	0.00
	9.	Supplemental expenditures made as a result of a Presidentially declared disaster		entered. Must		
		residentially declared disaster	expenditure	s in lines B, C D2.	1-C8, D1, or	
	10	Total state and local expenditures not				
	10.	allowed for MOE calculation				
		(Sum lines C1 through C9)				20,368,101.05
		· ,			1000-7143,	
D.	_	s additional MOE expenditures:			7300-7439	
	1.	Expenditures to cover deficits for food services (Funds 13 and 61) (If negative, then zero)	All	All	minus 8000-8699	0.00
		(i and to and on) (in negative, then zero)				0.00
	2.	Expenditures to cover deficits for student body activities		entered. Must itures in lines i		
L	Tat	al expanditures subject to MOF				
-		al expenditures subject to MOE ne A minus lines B and C10, plus lines D1 and D2)				561,850,721.16
ь	7-11					001,000,721.10

Oakland Unified Alameda County

Unaudited Actuals 2021-22 Unaudited Actuals Every Student Succeeds Act Maintenance of Effort Expenditures

01 61259 0000000 Form ESMOE

Section II - Expenditures Per ADA		2021-22 Annual ADA/ Exps. Per ADA
A. Average Daily Attendance (Form A, Annual ADA column, sum of lines A6 and C9)		
D = " ABA#: 15 " : 1 11 1: " NA		29,285.31
B. Expenditures per ADA (Line I.E divided by Line II.A)		19,185.41
Section III - MOE Calculation (For data collection only. Final determination will be done by CDE)	Total	Per ADA
A. Base expenditures (Preloaded expenditures from prior year official Cl MOE calculation). (Note: If the prior year MOE was not met, CDE has adjusted the prior year base to 90 percent of the preceding prior year amount rather than the actual prior year expenditure amount.)	5	
Adjustment to base expenditure and expenditure per ADA amount LEAs failing prior year MOE calculation (From Section IV)	528,966,554.04 hts for 0.00	15,598.37
Total adjusted base expenditure amounts (Line A plus Line A.1)	528,966,554.04	15,598.37
B. Required effort (Line A.2 times 90%)	476,069,898.64	14,038.53
C. Current year expenditures (Line I.E and Line II.B)	561,850,721.16	19,185.41
D. MOE deficiency amount, if any (Line B minus Line C) (If negative, then zero)	0.00	0.00
E. MOE determination (If one or both of the amounts in line D are zero, the MOE requirement is met; if both amounts are positive, the MOE requirement is not met. either column in Line A.2 or Line C equals zero, the MOE calculation incomplete.)	If	E Met
F. MOE deficiency percentage, if MOE not met; otherwise, zero (Line D divided by Line B) (Funding under ESSA covered programs in FY 2023-24 may be reduced by the lower of the two percentages)	0.00%	0.00%

Oakland Unified Alameda County

Unaudited Actuals 2021-22 Unaudited Actuals Every Student Succeeds Act Maintenance of Effort Expenditures

01 61259 0000000 Form ESMOE

Description of Adjustments	Total Expenditures	Expenditures Per ADA
otal adjustments to base expenditures	0.00	0.

GANN LIMITS ADOPTION BOARD SUBMISSION

Board Office Use: Legis	lative File Info.
File ID Number	22-2099
Introduction Date	9/14/2022
Enactment Number	
Enactment Date	



Board Cover Memorandum

To Board of Education

Sondra Aguilera, Acting Superintendent Lisa Grant-Dawson, Chief Business Officer DeCarlos Kaigler, Chief Financial Officer

Ryan Nguyen, Controller

Board Meeting Date September 14, 2022

Subject Adopting 2021-2022 Gann Limit Calculations and 2022-2023 Estimated Gann Limits

Ask of the Board

From

Approval by the Board of Education of Resolution No. 2223-0052 for adopting the 2022-23 Gann Limit Calculations and 2022-23 Estimated Gann Limit in accordance with the provisions of Article XIII-B and applicable statutory law.

Background

In November 1979, California adopted Proposition 4, known as the Gann Amendment, adding Article XIII-B to the California Constitution limiting government spending by population growth and inflation. This Article established maximum appropriation limitations, called Gann Limits, for school districts.

Statutory provisions do not require school districts to reduce spending to meet Gann Limits. However, Article XIII-B requires school districts to annually calculate both their Gann appropriations limit and their revenues subject to this limit for 2021-2022 and the 2022-2023 fiscal years.

Discussion

No budget adjustments are required for either the current or prior year limit. On or before September 15th of each year, Education Code 42132 requires school districts to adopt a resolution identifying the actual appropriations limit for the prior year and the estimated limit for the forthcoming year. This resolution shall include the report used to calculate the limit and identify if an increase to the limit is required.

The Gann Limit calculation is a coinciding calculation and supplemental report included in the Unaudited Actuals Financial Report (Form GANN). The 2022-23 estimated Gann Limit is based on the 2021-2022 limit increased for inflation and the projected change in the 2022-2023 average daily attendance (ADA). Senate Bill 98 and Assembly Bill 198 passed by the respective houses of the State Legislature in 1989 amended the statutes, which determine how school districts calculate their Appropriations Limit. The District is reporting an increase in its Gann Limit appropriation as reflected in Section D, line 11, of the Form GANN report. This calculation indicates that the 2021-2022 Gann Limit for Oakland Unified School District is \$382,897,648.53

and is estimated to be \$474,853,984.05 for 2022-2023 fiscal year. Upon adoption of the resolution, this report will be submitted to the San Joaquin County Office of Education as a component of the District's 2021-2022 Unaudited Actuals Report.

Recommendation

Approval by the Board of Education of Resolution No. 2223-0052 for adopting the 2021-2022 Gann Limit Calculations and 2022-2023 Estimated Gann Limit in accordance with the provisions of Article XIII-B and applicable statutory law.

Attachments(s)

- Resolution No. 2223-0052
- Form GANN Appropriations Limit Calculations

RESOLUTION OF THE THE BOARD OF EDUCATION OF THE OAKLAND UNIFIED SCHOOL DISTRICT

RESOLUTION NO. 2223-0052 GANN LIMIT - FISCAL YEARS 2021-2022 AND ESTIMATED 2022-2023

WHEREAS, in November of 1979, the California electorate did adopt Proposition 4, commonly called the Gann Amendment, which added Article XIII-B to the California Constitution; and,

WHEREAS, the provisions of that Article established maximum appropriation limitations, commonly called "Gann Limits," for public agencies, including school districts; and,

WHEREAS, the District must establish a Gann Limit for the 2021-2022 and 2022-2023 fiscal years in accordance with the provisions of Article XIII-B and applicable statutory law;

NOW, THEREFORE, BE IT RESOLVED that this Board does provide public notice that the attached calculations and documentation of the Gann Limits for 2021-2022 and 2022-2023 fiscal years are made in accord with applicable constitutional and statutory law;

AND BE IT FURTHER RESOLVED that this Board does hereby declare that the appropriations in the Budget for the 2021-2022 and 2022-2023 fiscal years do not exceed the limitations imposed by Proposition 4;

AND BE IT FURTHER RESOLVED that the Superintendent provides copies of this resolution along with the appropriate attachments to interested citizens of this district.

attachments to interested citizens of this district.
Passed by the following vote:
PREFERENTIAL AYE:
PREFERENTIAL NOE:
PREFERENTIAL ABSTENTION:
PREFERENTIAL RECUSE:
AYES:
NOES:
ABSTAINED:
RECUSE:
ABSENT:

CERTIFICATION

We hereby certify that the foregoing is a full, true and correct copy of a Resolution passed at a Regular Meeting of the Board of Education of the Oakland Unified School District held on the 14th Day of September, 2022.

OAKLAND UNIFIED SCHOOL DISTRICT

Gary Yee President, Board of Education

Sondra Aguilera
Acting Superintendent and Secretary, Board of Education

Resolution No. 2021-0259

Legislativ	e File
File ID Number:	22-2099
Introduction Date:	9/14/2022
Enactment Number:	
Enactment Date:	
By:	

			2021-22 Calculations			2022-23 Calculations	
		Extracted		Entered Data/	Extracted		Entered Data/
		Data	Adjustments*	Totals	Data	Adjustments*	Totals
A. PR	IOR YEAR DATA		2020-21 Actual			2021-22 Actual	
(20	20-21 Actual Appropriations Limit and Gann ADA						
are	from district's prior year Gann data reported to the CDE)						
1.	FINAL PRIOR YEAR APPROPRIATIONS LIMIT						
	(Preload/Line D11, PY column)	418,038,376.69		418,038,376.69			382,897,648.53
2.	PRIOR YEAR GANN ADA (Preload/Line B3, PY column)	33,911.00		33,911.00			29,378.65
AD	JUSTMENTS TO PRIOR YEAR LIMIT	Ad	ljustments to 2020-	21	Ad	djustments to 2021-	22
3.	District Lapses, Reorganizations and Other Transfers					-	
4.	Temporary Voter Approved Increases						
5.	Less: Lapses of Voter Approved Increases						
6.	TOTAL ADJUSTMENTS TO PRIOR YEAR LIMIT						
	(Lines A3 plus A4 minus A5)			0.00			0.00
7.	ADJUSTMENTS TO PRIOR YEAR ADA						
	(Only for district lapses, reorganizations and						
	other transfers, and only if adjustments to the						
	appropriations limit are entered in Line A3 above)						
B. CU	RRENT YEAR GANN ADA		2021-22 P2 Report		2	2022-23 P2 Estimate	•
(20	21-22 data should tie to Principal Apportionment		•				
	ftware Attendance reports and include ADA for charter schools orting with the district)						
1.	Total K-12 ADA (Form A, Line A6)	29,378.65		29,378.65	33,877.73		33,877.73
2.	Total Charter Schools ADA (Form A, Line C9)	0.00		0.00	0.00		0.00
3.	TOTAL CURRENT YEAR P2 ADA (Line B1 plus B2)			29,378.65			33,877.73
	RRENT YEAR LOCAL PROCEEDS OF TAXES/STATE		2021-22 Actual			2022-23 Budget	
	XES AND SUBVENTIONS (Funds 01, 09, and 62)						
1.	Homeowners' Exemption (Object 8021)	687,724.33		687,724.33	677,285.00		677,285.00
2.	Timber Yield Tax (Object 8022)	0.00		0.00	0.00		0.00
3.	Other Subventions/In-Lieu Taxes (Object 8029)	2,285,501.03		2,285,501.03	1,816,921.00		1,816,921.00
4.	Secured Roll Taxes (Object 8041)	84,994,077.78		84,994,077.78	83,243,554.00		83,243,554.00
5.	Unsecured Roll Taxes (Object 8042)	6,225,537.13		6,225,537.13	8,234,741.00		8,234,741.00
6.	Prior Years' Taxes (Object 8043)	(206,221.95)		(206,221.95)	(327,448.00)		(327,448.00)
7.	Supplemental Taxes (Object 8044)	2,465,763.02		2,465,763.02	1,235,697.00		1,235,697.00
8.	Ed. Rev. Augmentation Fund (ERAF) (Object 8045)	48,321,558.58		48,321,558.58	52,199,270.00		52,199,270.00
9.	Penalties and Int. from Delinquent Taxes (Object 8048)	0.00		0.00	0.00		0.00
10.	Other In-Lieu Taxes (Object 8082)	0.00		0.00	0.00		0.00
11.	Comm. Redevelopment Funds (objects 8047 & 8625)	60,836,593.47		60,836,593.47	38,416,059.00		38,416,059.00
12.	. , , , , , , , , , , , , , , , , , , ,	44,076,220.21		44,076,220.21	44,100,000.00		44,100,000.00
	Other Non-Ad Valorem Taxes (Object 8622) (Taxes only)	0.00		0.00	0.00		0.00
	Penalties and Int. from Delinquent Non-LCFF						
	Taxes (Object 8629) (Only those for the above taxes)	0.00		0.00	0.00		0.00
15.	Transfers to Charter Schools						
	in Lieu of Property Taxes (Object 8096)						
16.	TOTAL TAXES AND SUBVENTIONS						
	(Lines C1 through C15)	249,686,753.60	0.00	249,686,753.60	229,596,079.00	0.00	229,596,079.00
ОТ	HER LOCAL REVENUES (Funds 01, 09, and 62)						
17.	To General Fund from Bond Interest and Redemption						
	Fund (Excess debt service taxes) (Object 8914)	0.00		0.00	0.00		0.00
18.	TOTAL LOCAL PROCEEDS OF TAXES	040.000.770.77	2.5	040 000 750 65	000 500 070 55	2.5	000 500 070 55
	(Lines C16 plus C17)	249,686,753.60	0.00	249,686,753.60	229,596,079.00	0.00	229,596,079.00

			2021-22			2022-23	
		Fortuna et a el	Calculations	Fortage of Date/	Fttd	Calculations	Futered Detail
		Extracted Data	Adjustments*	Entered Data/ Totals	Extracted Data	Adjustments*	Entered Data/ Totals
EXC	CLUDED APPROPRIATIONS		·			·	
19a	. Medicare (Enter federally mandated amounts only from objs. 3301 & 3302; do not include negotiated amounts)						
19b	. Qualified Capital Outlay Projects			0.00			0.00
19c	. Routine Restricted Maintenance Account (Fund 01, Resource 8150, Objects 8900-8999)	19,592,534.36		19,592,534.36	19,897,299.00		19,897,299.00
ОТІ	HER EXCLUSIONS	,			,,		, ,
20. 21.	Americans with Disabilities Act Unreimbursed Court Mandated Desegregation Costs						
22.	Other Unfunded Court-ordered or Federal Mandates						
23.	TOTAL EXCLUSIONS (Lines C19 through C22)	19,592,534.36	0.00	19,592,534.36	19,897,299.00	0.00	19,897,299.00
STA	ATE AID RECEIVED (Funds 01, 09, and 62)						
	LCFF - CY (objects 8011 and 8012)	262,377,072.00		262,377,072.00	263,809,713.00		263,809,713.00
	LCFF/Revenue Limit State Aid - Prior Years (Object 8019)	(202,669.00)		(202,669.00)	0.00		0.00
20.	TOTAL STATE AID RECEIVED (Lines C24 plus C25)	262,174,403.00	0.00	262,174,403.00	263,809,713.00	0.00	263,809,713.00
D.4.	FA FOR INTEREST CALCULATION						
	FA FOR INTEREST CALCULATION Total Revenues (Funds 01, 09 & 62; objects 8000-8799)	744,890,110.39		744,890,110.39	701,609,083.00		701,609,083.00
	Total Interest and Return on Investments (Funds 01, 09, and 62; objects 8660 and 8662)	1,146,422.11		1,146,422.11	1,000,000.00		1,000,000.00
	(i dids 01, 09, and 02, objects 0000 and 0002)	1,140,422.11		1,140,422.11	1,000,000.00		1,000,000.00
	PROPRIATIONS LIMIT CALCULATIONS ELIMINARY APPROPRIATIONS LIMIT		2021-22 Actual			2022-23 Budget	
1.	Revised Prior Year Program Limit (Lines A1 plus A6)			418,038,376.69			382,897,648.53
2. 3.	Inflation Adjustment			1.0573			1.0755
٥.	Program Population Adjustment (Lines B3 divided by [A2 plus A7]) (Round to four decimal places)			0.8663			1.1531
4.	PRELIMINARY APPROPRIATIONS LIMIT			0.0000			
	(Lines D1 times D2 times D3)			382,897,648.53			474,853,984.05
API	PROPRIATIONS SUBJECT TO THE LIMIT						
5.	Local Revenues Excluding Interest (Line C18)			249,686,753.60			229,596,079.00
6.	Preliminary State Aid Calculation						
	Minimum State Aid in Local Limit (Greater of \$120 times Line B3 or \$2,400; but not greater						
	than Line C26 or less than zero)			3,525,438.00			4,065,327.60
	b. Maximum State Aid in Local Limit						
	(Lesser of Line C26 or Lines D4 minus D5 plus C23;			152 902 420 20			263,809,713.00
	but not less than zero) c. Preliminary State Aid in Local Limit			152,803,429.29			203,009,713.00
	(Greater of Lines D6a or D6b)			152,803,429.29			263,809,713.00
7.	Local Revenues in Proceeds of Taxes						
	a. Interest Counting in Local Limit (Line C28 divided by [Lines C27 minus C28] times [Lines D5 plus D6c])			620,406.80			704,252.63
	b. Total Local Proceeds of Taxes (Lines D5 plus D6cj)			250,307,160.40			230,300,331.63
8.	State Aid in Proceeds of Taxes (Greater of Line D6a,			, ,			, ,
	or Lines D4 minus D7b plus C23; but not greater			450 400 000 40			
9.	than Line C26 or less than zero)			152,183,022.49			263,809,713.00
J.	Total Appropriations Subject to the Limit a. Local Revenues (Line D7b)			250,307,160.40			
	b. State Subventions (Line D8)			152,183,022.49			
	c. Less: Excluded Appropriations (Line C23)			19,592,534.36			
	d. TOTAL APPROPRIATIONS SUBJECT TO THE LIMIT (Lines D9a plus D9b minus D9c)			382,897,648.53			

		2021-22			2022-23	
		Calculations	1		Calculations	T =
	Extracted	A	Entered Data/	Extracted	A di	Entered Data/
	Data	Adjustments*	Totals	Data	Adjustments*	Totals
10. Adjustments to the Limit Per						
Government Code Section 7902.1						
(Line D9d minus D4)			0.00			
SUMMARY		2021-22 Actual			2022-23 Budget	
11. Adjusted Appropriations Limit						
(Lines D4 plus D10)			382,897,648.53			474,853,984.05
12. Appropriations Subject to the Limit (Line D9d)			382,897,648.53			
(Line Dau)			302,097,040.33			
* Please provide below an explanation for each entry in the adjustments	column.					
Pyon Nauvon		E10 962 9690				
Ryan Nguyen Gann Contact Person		510-862-8689 Contact Phone Num	nber			-

FORMICR INDIRECT COST RATE WORKSHEET

B.

Part I - General Administrative Share of Plant Services Costs

California's indirect cost plan allows that the general administrative costs in the indirect cost pool may include that portion of plant services costs (maintenance and operations costs and facilities rents and leases costs) attributable to the general administrative offices. The calculation of the plant services costs attributed to general administration and included in the pool is standardized and automated using the percentage of salaries and benefits relating to general administration as proxy for the percentage of square footage occu

A.

ıpie	d by general administration.	
	laries and Benefits - Other General Administration and Centralized Data Processing Salaries and benefits paid through payroll (Funds 01, 09, and 62, objects 1000-3999 except 3701-3702)	
١.	(Functions 7200-7700, goals 0000 and 9000)	18,136,362.18
2.	Contracted general administrative positions not paid through payroll	
	a. Enter the costs, if any, of general administrative positions performing services ON SITE but paid through a contract, rather than through payroll, in functions 7200-7700, goals 0000 and 9000, Object 5800.	
	b. If an amount is entered on Line A2a, provide the title, duties, and approximate FTE of each general administrative position paid through a contract. Retain supporting documentation in case of audit.	
	laries and Benefits - All Other Activities	
1.	Salaries and benefits paid through payroll (Funds 01, 09, and 62, objects 1000-3999 except 3701-3702) (Functions 1000-6999, 7100-7180, & 8100-8400; Functions 7200-7700, all goals except 0000 & 9000)	507,979,726.71

Percentage of Plant Services Costs Attributable to General Administration

(Line A1 plus Line A2a, divided by Line B1; zero if negative) (See Part III, Lines A5 and A6)

3.57%

Part II - Adjustments for Employment Separation Costs

When an employee separates from service, the local educational agency (LEA) may incur costs associated with the separation in addition to the employee's regular salary and benefits for the final pay period. These additional costs can be categorized as "normal" or "abnormal or mass" separation costs.

Normal separation costs include items such as pay for accumulated unused leave or routine severance pay authorized by governing board policy. Normal separation costs are not allowable as direct costs to federal programs, but are allowable as indirect costs. State programs may have similar restrictions. Where federal or state program guidelines required that the LEA charge an employee's normal separation costs to an unrestricted resource rather than to the restricted program in which the employee worked, the LEA may identify and enter these costs on Line A for inclusion in the indirect cost pool.

Abnormal or mass separation costs are those costs resulting from actions taken by an LEA to influence employees to terminate their employment earlier than they normally would have. Abnormal or mass separation costs include retirement incentives such as a Golden Handshake or severance packages negotiated to effect termination. Abnormal or mass separation costs may not be charged to federal programs as either direct costs or indirect costs. Where an LEA paid abnormal or mass separation costs on behalf of positions in general administrative functions included in the indirect cost pool, the LEA must identify and enter these costs on Line B for exclusion from the pool.

Normal Separation Costs (optional)

Enter any normal separation costs paid on behalf of employees of restricted state or federal programs that were charged to an unrestricted resource (0000-1999) in funds 01, 09, and 62 with functions 1000-6999 or 8100-8400 rather than to the restricted program. These costs will be moved in Part III from base costs to the indirect cost pool. Retain supporting documentation.

Abnormal or Mass Separation Costs (required)

Enter any abnormal or mass separation costs paid on behalf of general administrative positions charged to unrestricted resources (0000-1999) in funds 01, 09, and 62 with functions 7200-7700. These costs will be moved in Part III from the indirect cost pool to base costs. If none, enter zero.

0	. (n	0

Par	i III -	Indirect Cost Rate Calculation (Funds 01, 09, and 62, unless indicated otherwise)	
A.	Indi	irect Costs	
	1.	Other General Administration, less portion charged to restricted resources or specific goals	
		(Functions 7200-7600, objects 1000-5999, minus Line B9)	12,646,372.08
	2.	Centralized Data Processing, less portion charged to restricted resources or specific goals	
		(Function 7700, objects 1000-5999, minus Line B10)	9,729,352.99
	3.	External Financial Audit - Single Audit (Function 7190, resources 0000-1999,	
		goals 0000 and 9000, objects 5000-5999)	0.00
	4.	Staff Relations and Negotiations (Function 7120, resources 0000-1999,	_
		goals 0000 and 9000, objects 1000-5999)	515,081.53
	5.	Plant Maintenance and Operations (portion relating to general administrative offices only)	
		(Functions 8100-8400, objects 1000-5999 except 5100, times Part I, Line C)	2,057,158.19
	6.	Facilities Rents and Leases (portion relating to general administrative offices only)	
	_	(Function 8700, resources 0000-1999, objects 1000-5999 except 5100, times Part I, Line C)	599.76
	7.	Adjustment for Employment Separation Costs	0.00
		a. Plus: Normal Separation Costs (Part II, Line A)	0.00
	8.	b. Less: Abnormal or Mass Separation Costs (Part II, Line B) Total Indirect Costs (Lines A1 through A7a, minus Line A7b)	0.00 24,948,564.55
		Carry-Forward Adjustment (Part IV, Line F)	(3,844,741.23)
		Total Adjusted Indirect Costs (Line A8 plus Line A9)	21,103,823.32
В.		se Costs	,,.
	1.	Instruction (Functions 1000-1999, objects 1000-5999 except 5100)	402,589,172.57
	2.	Instruction-Related Services (Functions 2000-2999, objects 1000-5999 except 5100)	119,389,797.92
	3.	Pupil Services (Functions 3000-3999, objects 1000-5999 except 4700 and 5100)	46,489,504.39
	4.	Ancillary Services (Functions 4000-4999, objects 1000-5999 except 5100)	6,363,957.31
	5.	Community Services (Functions 5000-5999, objects 1000-5999 except 5100)	303,595.39
	6.	Enterprise (Function 6000, objects 1000-5999 except 4700 and 5100)	66,554.06
	7.	Board and Superintendent (Functions 7100-7180, objects 1000-5999,	
		minus Part III, Line A4)	6,524,251.72
	8.	External Financial Audit - Single Audit and Other (Functions 7190-7191,	
		objects 5000-5999, minus Part III, Line A3)	242,000.00
	9.	Other General Administration (portion charged to restricted resources or specific goals only)	
		(Functions 7200-7600, resources 2000-9999, objects 1000-5999; Functions 7200-7600,	
	40	resources 0000-1999, all goals except 0000 and 9000, objects 1000-5999)	5,888,400.68
	10.	Centralized Data Processing (portion charged to restricted resources or specific goals only)	
		(Function 7700, resources 2000-9999, objects 1000-5999; Function 7700, resources 0000-1999, all goals	6 502 777 06
	11	except 0000 and 9000, objects 1000-5999) Plant Maintenance and Operations (all except portion relating to general administrative offices)	6,593,777.96
		(Functions 8100-8400, objects 1000-5999 except 5100, minus Part III, Line A5)	55,566,320.52
	12	Facilities Rents and Leases (all except portion relating to general administrative offices)	00,000,020.02
		(Function 8700, objects 1000-5999 except 5100, minus Part III, Line A6)	16,200.24
	13.	Adjustment for Employment Separation Costs	10,200.21
		a. Less: Normal Separation Costs (Part II, Line A)	0.00
		b. Plus: Abnormal or Mass Separation Costs (Part II, Line B)	0.00
	14.	Student Activity (Fund 08, functions 4000-5999, objects 1000-5999 except 5100)	0.00
	15.	Adult Education (Fund 11, functions 1000-6999, 8100-8400, and 8700, objects 1000-5999 except 5100)	3,062,077.15
	16.	Child Development (Fund 12, functions 1000-6999, 8100-8400 & 8700, objects 1000-5999 except 4700 & 5100)	14,849,200.75
	17.	Cafeteria (Funds 13 & 61, functions 1000-6999, 8100-8400 & 8700, objects 1000-5999 except 4700 & 5100)	11,981,533.48
	18.	Foundation (Funds 19 & 57, functions 1000-6999, 8100-8400 & 8700, objects 1000-5999 except 4700 & 5100)	0.00
_		Total Base Costs (Lines B1 through B12 and Lines B13b through B18, minus Line B13a)	679,926,344.14
C.		ight Indirect Cost Percentage Before Carry-Forward Adjustment	
	-	r information only - not for use when claiming/recovering indirect costs)	2 670/
_	•	e A8 divided by Line B19)	3.67%
D.		iminary Proposed Indirect Cost Rate	
	-	r final approved fixed-with-carry-forward rate for use in 2023-24 see www.cde.ca.gov/fg/ac/ic)	2 100/
	(LIII	e A10 divided by Line B19)	3.10%

Printed: 9/8/2022 2:59 PM

Part IV - Carry-forward Adjustment

The carry-forward adjustment is an after-the-fact adjustment for the difference between indirect costs recoverable using the indirect cost rate approved for use in a given year, and the actual indirect costs incurred in that year. The carry-forward adjustment eliminates the need for LEAs to file amended federal reports when their actual indirect costs vary from the estimated indirect costs on which the approved rate was based.

Where the ratio of indirect costs incurred in the current year is less than the estimated ratio of indirect costs on which the approved rate for use in the current year was based, the carry-forward adjustment is limited by using either the approved rate times current year base costs, or the highest rate actually used to recover costs from any program times current year base costs, if the highest rate used was less than the approved rate. Rates used to recover costs from programs are displayed in Exhibit A.

A.	Indirect co	osts incurred in the current year (Part III, Line A8)	24,948,564.55
В.	Carry-for	ward adjustment from prior year(s)	
	1. Carry	-forward adjustment from the second prior year	(100,414.06)
	2. Carry	-forward adjustment amount deferred from prior year(s), if any	0.00
C.	Carry-for	ward adjustment for under- or over-recovery in the current year	
		r-recovery: Part III, Line A8, plus carry-forward adjustment from prior years, minus (approved indirect ate (4.22%) times Part III, Line B19); zero if negative	0.00
	(appro	recovery: Part III, Line A8, plus carry-forward adjustment from prior years, minus the lesser of oved indirect cost rate (4.22%) times Part III, Line B19) or (the highest rate used to er costs from any program (4.22%) times Part III, Line B19); zero if positive	(3,844,741.23)
D.	Prelimina	ry carry-forward adjustment (Line C1 or C2)	(3,844,741.23)
E.	Optional a	allocation of negative carry-forward adjustment over more than one year	
	the LEA c	negative carry-forward adjustment causes the proposed approved rate to fall below zero or would reduce the could recover indirect costs to such an extent that it would cause the LEA significant fiscal harm, the LEA material representation of a negative carry-forward adjustment be allocated over more than one year. Where allocation of a negative carry-forward adjusted and case-by-case basis to establish the countries of the coun	ay request that ustment over more
	Option 1.	Preliminary proposed approved rate (Part III, Line D) if entire negative carry-forward adjustment is applied to the current year calculation:	3.10%
	Option 2.	Preliminary proposed approved rate (Part III, Line D) if one-half of negative carry-forward adjustment (\$-1,922,370.62) is applied to the current year calculation and the remainder (\$-1,922,370.61) is deferred to one or more future years:	3.39%
	Option 3.	Preliminary proposed approved rate (Part III, Line D) if one-third of negative carry-forward adjustment (\$-1,281,580.41) is applied to the current year calculation and the remainder (\$-2,563,160.82) is deferred to one or more future years:	3.48%
	LEA reque	est for Option 1, Option 2, or Option 3	
			1
F.		vard adjustment used in Part III, Line A9 (Line D minus amount deferred if or Option 3 is selected)	(3,844,741.23)

Unaudited Actuals 2021-22 Unaudited Actuals Exhibit A: Indirect Cost Rates Charged to Programs

01 61259 0000000 Form ICR

Approved indirect cost rate: 4.22% Highest rate used in any program: 4.22%

_	Fund	Resource	Eligible Expenditures (Objects 1000-5999 except 4700 & 5100)	Indirect Costs Charged (Objects 7310 and 7350)	Rate Used
	01	2600	2,767,962.19	116,808.00	4.22%
	01	3010	18,666,427.42	787,723.24	4.22%
	01	3180	159,404.69	6,726.87	4.22%
	01	3182	2,903,906.83	122,539.80	4.22%
	01	3210	3,067,401.23	129,444.33	4.22%
	01	3211	1,465,997.84	61,865.11	4.22%
	01	3212	27,991,920.80	1,181,259.06	4.22%
	01	3213	28,050,071.82	1,183,713.04	4.22%
	01	3215	13,950.19	588.70	4.22%
	01	3226	2,696,266.22	113,782.43	4.22%
	01	3310	7,159,081.75	302,113.25	4.22%
	01	3311	55,601.00	2,346.00	4.22%
	01	3312	863,171.05	36,425.81	4.22%
	01	3315	197,490.00	8,334.00	4.22%
	01	3327	395,959.00	16,709.00	4.22%
	01	3345	2,442.00	103.00	4.22%
	01	3385	197,094.00	8,317.00	4.22%
	01	3395	17,058.00	719.00	4.22%
	01	3410	411,563.19	17,367.97	4.22%
	01	3550	333,153.04	14,059.06	4.22%
	01	4035	2,638,430.02	111,341.72	4.22%
	01	4124	1,616,708.13	68,214.00	4.22%
	01	4127	822,558.71	34,711.59	4.22%
	01	4201	85,661.14	3,614.00	4.22%
	01	4203	1,343,647.25	56,701.89	4.22%
	01	4510	25,000.00	1,055.00	4.22%
	01	5630	1,959.79	82.70	4.22%
	01	5634	35,000.00	1,477.00	4.22%
	01	5810	7,266,503.41	40,515.91	0.56%
	01	6010	517,458.44	21,836.75	4.22%
	01	6011	55,332.44	2,335.02	4.22%
	01	6266	29,611.42	1,249.60	4.22%
	01	6385	436,156.61	18,359.50	4.21%
	01	6386	257,867.74	8,494.68	3.29%
	01	6387	758,370.48	32,003.23	4.22%
	01	6388	2,611,580.35	108,715.95	4.16%
	01	6500	109,175,531.87	4,606,863.61	4.22%
	01	6515	6,818.00	288.00	4.22%
	01	6520	305,527.00	12,893.00	4.22%
	01	6536	52,538.50	2,217.12	4.22%
	01	6537	641,023.30	27,051.19	4.22%
	01	6546	2,823,903.28	119,168.72	4.22%
	υı	0340	2,023,303.20	118,100.72	7.22 /0

California Dept of Education

SACS Financial Reporting Software - 2022.2.0

File: icr (Rev 02/10/2020) Page 1 of 2 Printed: 9/8/2022 2:59 PM

Oakland Unified Alameda County

Unaudited Actuals 2021-22 Unaudited Actuals Exhibit A: Indirect Cost Rates Charged to Programs

01 61259 0000000 Form ICR

4,903.51

4.22%

Printed: 9/8/2022 2:59 PM

Fund	Resource	Eligible Expenditures (Objects 1000-5999 except 4700 & 5100)	Indirect Costs Charged (Objects 7310 and 7350)	Rate Used
01	6547	1,060,545.68	44,755.03	4.22%
01	6690	190,461.94	8,037.49	4.22%
01	6695	159,226.64	6,719.36	4.22%
01	7085	392,962.98	16,534.11	4.21%
01	7220	620,991.15	25,856.00	4.16%
01	7370	57,417.39	2,422.50	4.22%
01	7422	8,681.66	366.37	4.22%
01	7510	155,968.37	6,581.87	4.22%
01	7810	2,454,998.82	100,747.35	4.10%
01	9010	57,646,069.66	25,879.32	0.04%
11	6391	2,646,202.11	111,669.73	4.22%
12	5025	705,827.49	29,785.92	4.22%
12	5058	18,971.57	800.60	4.22%
12	6052	6,000.00	253.20	4.22%
12	6105	13,198,227.44	556,965.20	4.22%
12	6127	21,286.10	898.27	4.22%
12	6128	152,312.79	6,427.60	4.22%
12	9010	447,730.36	18,882.59	4.22%
13	5310	9,003,760.05	379,958.67	4.22%
13	5320	2,722,405.86	114,885.53	4.22%
13	7810	104,973.54	4,429.89	4.22%

116,197.03

13

9010

FORM L LOTTERY REPORT

Ending Balances - All Funds

Description	Object Codes	Lottery: Unrestricted (Resource 1100)	Transferred to Other Resources for Expenditure	Lottery: Instructional Materials (Resource 6300)*	Totals
A. AMOUNT AVAILABLE FOR THIS FISCA	L YEAR				
Adjusted Beginning Fund Balance	9791-9795	0.00		1,036,134.76	1,036,134.76
2. State Lottery Revenue	8560	6,113,519.73		2,772,414.57	8,885,934.30
3. Other Local Revenue	8600-8799	0.00		0.00	0.00
Transfers from Funds of Lapsed/Reorganized Districts	8965	0.00		0.00	0.00
Contributions from Unrestricted Resources (Total must be zero) Total Available	8980	0.00			0.00
(Sum Lines A1 through A5)		6,113,519.73	0.00	3,808,549.33	9,922,069.06
B. EXPENDITURES AND OTHER FINANCI	NG USES				
Certificated Salaries	1000-1999	834,257.29			834,257.29
Classified Salaries	2000-2999	0.00			0.00
Employee Benefits	3000-3999	353,554.66			353,554.66
Books and Supplies	4000-4999	0.00		2,411,993.78	2,411,993.78
5. a. Services and Other Operating Expenditures (Resource 1100)	5000-5999	4,925,707.78			4,925,707.78
b. Services and Other Operating Expenditures (Resource 6300)	5000-5999, except 5100, 5710, 5800				
c. Duplicating Costs for Instructional Materials (Resource 6300)	5100, 5710, 5800			121,800.00	121,800.00
6. Capital Outlay	6000-6999	0.00			0.00
7. Tuition	7100-7199	0.00			0.00
Interagency Transfers Out a. To Other Districts, County Offices, and Charter Schools	7211,7212,7221, 7222,7281,7282	0.00			0.00
b. To JPAs and All Others	7213,7223, 7213,7299	0.00			0.00
9. Transfers of Indirect Costs	7300-7399				
10. Debt Service	7400-7499	0.00			0.00
11. All Other Financing Uses	7630-7699	0.00			0.00
12. Total Expenditures and Other Financin	g Uses				
(Sum Lines B1 through B11)		6,113,519.73	0.00	2,533,793.78	8,647,313.51
C. ENDING BALANCE					
(Must equal Line A6 minus Line B12)	979Z	0.00	0.00	1,274,755.55	1,274,755.55

D. COMMENTS:

Funds were used to pay for services related to mail out of year end math exam materials. Funds were also used to pay for teacher professional development related to developing science and engineering coursework.

Data from this report will be used to prepare a report to the Legislature as required by Control Section 24.60 of the Budget Act.

*Pursuant to Government Code Section 8880.4(a)(2)(B) and the definition in Education Code Section 60010(h), Resource 6300 funds are to be used for the purchase of instructional materials only. Any amounts in the shaded cells of this column should be reviewed for appropriateness.

LCFF CALCULATION WORKSHEET



Oakland Unified (61259) - FY 2022-23 LCFF Revenue updated with Latest Ce	rti v.23.2					PY3	v.23.2			8/18/2022		PY2
LOCAL CONTROL FUNDING FORMULA						2019-20						2020-21
LCFF ENTITLEMENT CALCULATION												
	COL		Base Grant		olicated		COLA	. &	Base Grant	Undup		
	Augmei	ntation	Proration	Pupil Pe	rcentage		Augmen	<u>tation</u>	Proration	Pupil Pe	rcentage	
Calculation Factors	3.2	5%	0.00%	76.42%	76.42%		0.00	%	0.00%	75.92%	75.92%	
		_						_				
	ADA	Base	Grade Span	Supplemental	Concentration	Total	ADA	Base	Grade Span	Supplemental	Concentration	Total
Grades TK-3	12,331.17	,	\$ 801				12,441.67 \$		\$ 801	. ,		\$132,920,697
Grades 4-6	7,967.19	7,818		1,195	837	78,478,501	8,026.02	7,818		1,187	818	78,838,374
Grades 7-8	4,462.12	8,050	242	1,230	862	45,257,128	4,505.00	8,050	242	1,222	842	45,565,111
Grades 9-12 Subtract Necessary Small School ADA and Funding	8,938.97	9,329	243	1,463	1,025	107,805,280	8,938.97	9,329	243	1,453	1,001	107,505,808
Total Base, Supplemental, and Concentration Grant	-	276.573.879	\$ 12.049.438	\$ 44,113,187	\$ 30.911.557	\$363,648,061	<u> </u>	278,230,067	\$ 12.137.948	\$ 44,089,480	\$ 30.372.495	\$364.829.990
NSS Allowance		-	. ,,	. , -, -	,-	-	·	-	, , , , , ,	. ,,	,,- ,	-
TOTAL BASE	33,699.45	276,573,879	\$ 12,049,438	\$ 44,113,187	\$ 30,911,557	\$363,648,061	33,911.66 \$	278,230,067	\$ 12,137,948	\$ 44,089,480	\$ 30,372,495	\$364,829,990
ADD ONS:						_						
Targeted Instructional Improvement Block Grant						\$ 10,094,682						\$ 10,094,682
Home-to-School Transportation (COLA added commencing 2023-24)						5,724,962						5,724,962
Small School District Bus Replacement Program (COLA added commencing 2023-24)						-						-
Transitional Kindergarten (Commencing 2022-23)												
ECONOMIC RECOVERY TARGET PAYMENT						-						-
LCFF ENTITLEMENT						\$ 379,467,705						\$ 380,649,634
STATE AID CALCULATION												
Miscellaneous Adjustments												
Adjusted LCFF Entitlement						379,467,705						380,649,634
Local Revenue (including RDA) Gross State Aid						\$261,648,541						(133,528,409) \$247,121,225
						\$201,046,341						\$247,121,225
MINIMUM STATE AID CALCULATION												
			12-13 Rate	2019-20 ADA	-	N/A			12-13 Rate	2020-21 ADA		N/A
2012-13 RL/Charter Gen BG adjusted for ADA			\$ 5,303.44	33,699.45		\$178,723,011			\$ 5,303.44	33,911.66		\$179,848,454
2012-13 NSS Allowance (deficited) Minimum State Aid Adjustments			\$ -			-			\$ -			-
Less Current Year Property Taxes/In-Lieu						(117,819,164)						(133,528,409)
Subtotal State Aid for Historical RL/Charter General BG						60,903,847						46,320,045
Categorical funding from 2012-13 net of fair share reduction						67,542,666						67,542,666
Charter School Categorical Block Grant adjusted for ADA			-	-					-	-		
Minimum State Aid Guarantee Before Proration Factor						128,446,513						113,862,711
Proration Factor												0.00%
Minimum State Aid Guarantee						\$128,446,513						\$113,862,711
CHARTER SCHOOL MINIMALIM STATE AID OFFSET												
CHARTER SCHOOL MINIMUM STATE AID OFFSET LCFF Entitlement						_						_
Minimum State Aid plus Property Taxes including RDA						-						-
Offset												-
Minimum State Aid Prior to Offset												<u> </u>
Total Minimum State Aid with Offset						-						-
GROSS STATE AID						\$261,648,541					•	\$247,121,225
ADDITIONAL STATE AID						\$ -						\$ -
LCFF Entitlement (before COE transfer, Choice & Charter Supplemental)						\$379,467,705						\$380,649,634
Change Over Prior Year									0.31%	1,181,929		
LCFF Entitlement Per ADA						\$ 11,260						11,225
Per-ADA Change Over Prior Year									-0.31%	(35)		
Basic Aid Status (school districts only)						Non-Basic Aid						Non-Basic Aid
LCFF SOURCES INCLUDING EXCESS TAXES												
						2019-20				Increase		2020-21
State Aid						\$232,806,256			-13.75%	(32,004,737)		\$200,801,519
Education Protection Account						28,842,285						46,319,706
Property Taxes Net of In-Lieu Transfers						117,819,164			13.33%	15,709,245		133,528,409
Charter In-Lieu Taxes Total LCFF (Evaluate Resid Aid Chaice and Resid Aid Supplemental Funding)						- caro 467 705			0.00%	- (16 30F 403)		\$380,649,634
Total LCFF (Excludes Basic Aid Choice and Basic Aid Supplemental Funding)						\$379,467,705			-4.29%	(16,295,492)		\$380,649,634



Oakland Unified (61259) - FY 2022-23 LCFF Revenue updated with Latest Ce	erti v.23.2					PY1	v.23.2			8/18/2022		CY
LOCAL CONTROL FUNDING FORMULA						2021-22						2022-23
LCFF ENTITLEMENT CALCULATION												
	COL	A &	Base Grant	Undup	licated		COLA	&	Base Grant	Undup	licated	
	<u>Augme</u>	<u>ntation</u>	<u>Proration</u>	Pupil Pe	rcentage		Augment	ation	<u>Proration</u>	Pupil Pe	rcentage	
Calculation Factors	5.0	17%	0.00%	76.61%	76.61%		12.84	1%	0.00%	77.49%	77.49%	
	ADA	Base	Grade Span	Supplemental	Concentration	Total	ADA	Base	Grade Span	Supplemental	Concentration	Total
Grades TK-3	12,439.15	\$ 8,093	\$ 842	\$ 1,369	\$ 1,255	\$143,785,108	12,331.17 \$	9,132	\$ 950	\$ 1,563	\$ 1,474	\$161,764,549
Grades 4-6	8,016.93	8,215		1,259	1,154	85,200,936	7,967.19	9,270		1,437	1,355	96,098,649
Grades 7-8	4,497.83	8,458		1,296	1,188	49,215,224	4,462.12	9,544		1,479	1,395	55,412,029
Grades 9-12	8,933.66	9,802	255	1,541	1,413	116,232,233	8,939.70	11,061	288	1,759	1,659	132,011,848
Subtract Necessary Small School ADA and Funding Total Base, Supplemental, and Concentration Grant	-	-	ć 12.7F1.0F1	¢ 46 715 460	ć 42.02C 570	ć204 422 F04		-	ć 14 200 24F	ć 52.027.540	\$ 50,027,700	
NSS Allowance		5292,139,603	\$ 12,751,651	\$ 46,715,469	3 42,820,378	\$394,433,501	۶۶	327,932,590	\$ 14,269,245	\$ 55,057,540	\$ 50,027,700	\$445,267,075
		-	4 10 751 051	4 45 747 450	4 40 000 570				4	4 = 2 = 2 = 1 = 1	4 50 005 500	
TOTAL BASE	33,887.58	\$292,139,603	\$ 12,751,851	\$ 46,715,469	\$ 42,826,578	\$394,433,501	33,700.18 \$3	327,932,590	\$ 14,289,245	\$ 53,037,540	\$ 50,027,700	\$445,287,075
ADD ONS:												
Targeted Instructional Improvement Block Grant						\$ 10,094,682						\$ 10,094,682
Home-to-School Transportation (COLA added commencing 2023-24)						5,724,962						5,724,962
Small School District Bus Replacement Program (COLA added commencing 2023-24) Transitional Kindergarten (Commencing 2022-23)						-						- 1,898,775
												1,030,773
ECONOMIC RECOVERY TARGET PAYMENT LCFF ENTITLEMENT						\$ 410,253,145						\$ 463,005,494
STATE AID CALCULATION						ψ .10)230)1 is						ψ 100,000, 15 i
Miscellaneous Adjustments						-						-
Adjusted LCFF Entitlement						410,253,145						463,005,494
Local Revenue (including RDA)						(144,453,146)						(185,496,079)
Gross State Aid						\$265,799,999						\$277,509,415
MINIMUM STATE AID CALCULATION												
			12-13 Rate	2021-22 ADA		N/A			12-13 Rate	2022-23 ADA		N/A
2012-13 RL/Charter Gen BG adjusted for ADA			\$ 5,303.44	33,887.58		\$179,720,756			\$ 5,303.44	33,700.18		\$178,726,883
2012-13 NSS Allowance (deficited)			\$ -			-						-
Minimum State Aid Adjustments						- (4.4.4.4.5.2.4.4.5.)						- (405, 406, 070)
Less Current Year Property Taxes/In-Lieu Subtotal State Aid for Historical RL/Charter General BG						<u>(144,453,146)</u> 35,267,610						(185,496,079)
Categorical funding from 2012-13 net of fair share reduction						67,542,666						67,542,666
Charter School Categorical Block Grant adjusted for ADA			_	_		-			_	_		-
Minimum State Aid Guarantee Before Proration Factor						102,810,276						67,542,666
Proration Factor						0.00%						0.00%
Minimum State Aid Guarantee						\$102,810,276						\$ 67,542,666
CHARTER COURCE ANNUALINA STATE AND OFFICE												
CHARTER SCHOOL MINIMUM STATE AID OFFSET LCFF Entitlement												
Minimum State Aid plus Property Taxes including RDA						-						-
Offset												
Minimum State Aid Prior to Offset												
Total Minimum State Aid with Offset						-						-
GROSS STATE AID						\$265,799,999						\$277,509,415
ADDITIONAL STATE AID						\$ -						\$ -
LCFF Entitlement (before COE transfer, Choice & Charter Supplemental)						\$410,253,145						\$463,005,494
Change Over Prior Year			7.78%	29,603,511					12.86%	52,752,349		,,,
LCFF Entitlement Per ADA						12,106				, ,		13,739
Per-ADA Change Over Prior Year			7.85%	881		,			13.49%	1,633		,
Basic Aid Status (school districts only)						Non-Basic Aid						Non-Basic Aid
LCFF SOURCES INCLUDING EXCESS TAXES												
				Increase		2021-22				Increase		2022-23
State Aid			0.54%	1,085,970		\$201,887,489			19.94%	40,247,363		\$242,134,852
Education Protection Account			0.400/	40.024.727		63,912,510			20.440/	44 042 022		35,374,563
Property Taxes Net of In-Lieu Transfers Charter In-Lieu Taxes			8.18% 0.00%	10,924,737		144,453,146			28.41% 0.00%	41,042,933		185,496,079
Total LCFF (Excludes Basic Aid Choice and Basic Aid Supplemental Funding)			3.16%	12,010,707		\$410,253,145			19.81%	81,290,296		\$463,005,494
,	-		2.20,0	,,, , , , ,		,,,	1			,-50,250		,,,



Oakland Unified (61259) - FY 2022-23 LCFF Revenue updated with Latest C	erti v.23.2					CY1	v.23.2					CY2
LOCAL CONTROL FUNDING FORMULA						2023-24						2024-25
CFF ENTITLEMENT CALCULATION												
		LA &	Base Grant		licated			.A &	Base Grant		olicated	
	Augme	entation	<u>Proration</u>	Pupil Pe	rcentage		Augme	ntation	<u>Proration</u>	Pupil Pe	rcentage	
Calculation Factors	5.	38%	0.00%	79.09%	79.09%		4.0	02%	0.00%	79.86%	79.86%	
		_						_				
	ADA	Base	Grade Span	Supplemental	Concentration	Total	ADA	Base	Grade Span		Concentration	Total
irades TK-3	12,330.42	. ,	\$ 1,001					\$ 10,010	\$ 1,041			
irades 4-6	7,964.91	9,769		1,545	1,530		7,972.62	10,162		1,623	1,642	107,049,
irades 7-8	4,459.07	10,057		1,591	1,575	58,960,461	4,258.23	10,461		1,671	1,690	58,858,
Grades 9-12	8,927.95	11,656	303	1,892	1,873	140,376,609	8,983.07	12,125	315	1,987	2,010	147,655,
ubtract Necessary Small School ADA and Funding		-		¢ 57.044.534	¢ 50 420 040			-		ć 50 000 047	¢ 60 500 000	6404 770
otal Base, Supplemental, and Concentration Grant ISS Allowance		\$345,373,890	\$ 15,047,919	\$ 57,011,521	\$ 56,436,648	\$473,869,978		\$358,711,637	\$ 15,748,966	\$ 59,808,847	\$ 60,509,089	\$494,778,
TOTAL BASE	33 682 35	\$345 373 890	\$ 15 047 919	\$ 57,011,521	\$ 56.436.648	\$473,869,978	33 624 30	¢250 711 627	\$ 15 7/8 966	\$ 59,808,847	\$ 60 500 080	\$494,778,
	33,082.33	7343,373,630	7 13,047,313	ÿ 37,011,321	3 30,430,040	= 3473,803,378	33,024.33	3330,711,037	J 13,740,300	\$ 33,800,647	\$ 00,303,063	= 5434,778,
ADD ONS: Targeted Instructional Improvement Block Grant						\$ 10,094,682						\$ 10,094,
Home-to-School Transportation (COLA added commencing 2023-24)						6,032,965						6,275,
Small School District Bus Replacement Program (COLA added commencing 2023-24)						-	1					3,213,
Transitional Kindergarten (Commencing 2022-23)						2,030,572						2,143,
CONOMIC RECOVERY TARGET PAYMENT						-						
LCFF ENTITLEMENT						\$ 492,028,197						\$ 513,291,
TATE AID CALCULATION												
Aiscellaneous Adjustments						402 020 107						F12 201
Adjusted LCFF Entitlement						492,028,197						513,291,
ocal Revenue (including RDA) Gross State Aid						(185,496,079) \$306,532,118						(185,496, \$327,795,
						3300,332,118						3321,133,
MINIMUM STATE AID CALCULATION			12-13 Rate	2023-24 ADA		N/A			12-13 Rate	2024-25 ADA		
2012-13 RL/Charter Gen BG adjusted for ADA			\$ 5,303.44	33,682.35		\$178,632,322			\$ 5,303.44	33,624.39		\$178,324,
2012-13 NSS Allowance (deficited)			, ,,,,,,,,,,,,,,,,,,,,,,,,,,,,,,,,,,,,,	55,552.55		-			, ,,,,,,,,,,,,,,,,,,,,,,,,,,,,,,,,,,,,,			7,,
Minimum State Aid Adjustments						_						
ess Current Year Property Taxes/In-Lieu						(185,496,079)						(185,496,
Subtotal State Aid for Historical RL/Charter General BG						-						
Categorical funding from 2012-13 net of fair share reduction						67,542,666						67,542,
Charter School Categorical Block Grant adjusted for ADA			-	-		-			-	-		
Minimum State Aid Guarantee Before Proration Factor						67,542,666						67,542,
Proration Factor						0.00%						0
Minimum State Aid Guarantee						\$ 67,542,666						\$ 67,542,
CHARTER SCHOOL MINIMUM STATE AID OFFSET												
CFF Entitlement						-						
Ninimum State Aid plus Property Taxes including RDA							1					
Offset							1					
Minimum State Aid Prior to Offset												
otal Minimum State Aid with Offset												
GROSS STATE AID						\$306,532,118						\$327,795,
ADDITIONAL STATE AID						\$ -						\$
LCFF Entitlement (before COE transfer, Choice & Charter Supplemental)						\$492,028,197						\$513,291
hange Over Prior Year			6.27%	29,022,703					4.32%	21,263,550		
CFF Entitlement Per ADA						14,608						15,
er-ADA Change Over Prior Year			6.33%	869					4.50%	657		
asic Aid Status (school districts only)						Non-Basic Aid						Non-Basic
CFF SOURCES INCLUDING EXCESS TAXES												
				Increase		2023-24				Increase	_	2024-2
ate Aid			7.13%	17,262,827		\$259,397,679			4.75%	12,328,045		\$271,725
ducation Protection Account						47,134,439						56,069
roperty Taxes Net of In-Lieu Transfers			0.00%	-		185,496,079			0.00%	-		185,496,
harter In-Lieu Taxes			0.00%	-	-		1		0.00%	-	-	4=
otal LCFF (Excludes Basic Aid Choice and Basic Aid Supplemental Funding)			3.73%	17,262,827		\$492,028,197			2.51%	12,328,045		\$513,291



Oakland Unified (61259) - FY 2022-23 LCFF Revenue updated with Latest Ce	rti v.23.2					CY3	v.23.2					CY4
LOCAL CONTROL FUNDING FORMULA						2025-26						2026-27
LCFF ENTITLEMENT CALCULATION												
		.A &	Base Grant		licated		COLA	. &	Base Grant		licated	
	Augme	ntation	<u>Proration</u>	Pupil Pe	rcentage_		Augmen	<u>tation</u>	Proration	Pupil Pe	rcentage	
Calculation Factors	3.7	'2%	0.00%	80.45%	80.45%		3.47	'%	0.00%	80.23%	80.23%	
	404		Cond. Con	6		T. 1.1			Cond. Con	6	6	T 1
	ADA	Base	Grade Span	Supplemental	Concentration	Total	ADA	Base	Grade Span	Supplemental	Concentration	Total
Grades TK-3	,	\$ 10,382	\$ 1,080	\$ 1,844			12,340.47 \$,	\$ 1,117	. ,		\$193,828,206
Grades 4-6	7,936.72	10,540		1,696	1,744		7,905.95	10,906		1,750		114,197,545
Grades 7-8 Grades 9-12	4,287.51 8,932.02	10,850 12,576	327	1,746 2,076	1,795 2,134		4,182.90 8,917.72	11,226 13,012	338	1,801 2,142	1,841 2,189	62,192,745 157,678,437
Subtract Necessary Small School ADA and Funding	6,932.02	12,370	-	2,070	2,134	132,838,703	- 0,917.72	- 13,012	-	2,142	2,189	137,078,437
Total Base, Supplemental, and Concentration Grant	_	\$370,706,735	\$ 16,257,463	\$ 62,262,540	\$ 64,013,552	\$513,240,290	\$	381,778,228	\$ 16,798,494	\$ 63,955,621	\$ 65,364,590	\$527,896,933
NSS Allowance		-				-		-				-
TOTAL BASE	33,505.04	\$370,706,735	\$ 16,257,463	\$ 62,262,540	\$ 64,013,552	\$513,240,290	33,347.04 \$	381,778,228	\$ 16,798,494	\$ 63,955,621	\$ 65,364,590	\$527,896,933
ADD ONS:						=						
Targeted Instructional Improvement Block Grant						\$ 10,094,682						\$ 10,094,682
Home-to-School Transportation (COLA added commencing 2023-24)						6,508,938						6,734,798
Small School District Bus Replacement Program (COLA added commencing 2023-24)						-						-
Transitional Kindergarten (Commencing 2022-23)						2,254,740						2,366,071
ECONOMIC RECOVERY TARGET PAYMENT						¢ 522 000 550						\$ 547,092,484
LCFF ENTITLEMENT STATE AID CALCULATION						\$ 532,098,650						\$ 547,092,484
Miscellaneous Adjustments						-						-
Adjusted LCFF Entitlement						532,098,650						547,092,484
Local Revenue (including RDA)						(185,496,079)						(185,496,079)
Gross State Aid						\$346,602,571						\$361,596,405
MINIMUM STATE AID CALCULATION												
			12-13 Rate	2025-26 ADA	-	N/A			12-13 Rate	2026-27 ADA		N/A
2012-13 RL/Charter Gen BG adjusted for ADA			\$ 5,303.44	33,505.04		\$177,691,969			\$ 5,303.44	33,347.04		\$176,854,026
2012-13 NSS Allowance (deficited)						-						-
Minimum State Aid Adjustments						(195 406 070)						(195 406 070)
Less Current Year Property Taxes/In-Lieu Subtotal State Aid for Historical RL/Charter General BG						(185,496,079)						(185,496,079)
Categorical funding from 2012-13 net of fair share reduction						67,542,666						67,542,666
Charter School Categorical Block Grant adjusted for ADA			-	-					-	-		-
Minimum State Aid Guarantee Before Proration Factor						67,542,666						67,542,666
Proration Factor						0.00%						0.00%
Minimum State Aid Guarantee						\$ 67,542,666						\$ 67,542,666
CHARTER SCHOOL MINIMUM STATE AID OFFSET												
LCFF Entitlement						-						-
Minimum State Aid plus Property Taxes including RDA												
Offset												-
Minimum State Aid Prior to Offset												
Total Minimum State Aid with Offset						-						-
GROSS STATE AID						\$346,602,571						\$361,596,405
ADDITIONAL STATE AID						\$ -						\$ -
LCFF Entitlement (before COE transfer, Choice & Charter Supplemental)						\$532,098,650						\$547,092,484
Change Over Prior Year			3.66%	18,806,902					2.82%	14,993,834		
LCFF Entitlement Per ADA						15,881						16,406
Per-ADA Change Over Prior Year			4.04%	616					3.31%	525		
Basic Aid Status (school districts only)						Non-Basic Aid						Non-Basic Aid
LCFF SOURCES INCLUDING EXCESS TAXES												_
State Aid			2.040/	Increase 10.710.130	-	2025-26			2 670/	Increase 7 F 48 O 61		2026-27
State Aid Education Protection Account			3.94%	10,710,120		\$282,435,844 64,166,727			2.67%	7,548,961		\$289,984,805 71,611,600
Property Taxes Net of In-Lieu Transfers			0.00%	-		185,496,079			0.00%	-		185,496,079
Charter In-Lieu Taxes			0.00%						0.00%			
Total LCFF (Excludes Basic Aid Choice and Basic Aid Supplemental Funding)			2.09%	10,710,120	-	\$532,098,650			1.53%	7,548,961		\$547,092,484
							•					

FORM PCR GENERAL FUND & CHARTER SCHOOLS FUND PROGRAM COST REPORT

Unaudited Actuals 2021-22 General Fund and Charter Schools Funds Program Cost Report

Printed: 9/8/2022 3:00 PM

			Direct Costs -		Central Admin		Total Costs by
		Direct Charged	Allocated	Subtotal	Costs	Other Costs	Program
		(Schedule DCC)	(Schedule AC)	(col. 1 + 2)	(col. 3 x Sch. CAC line E)	(Schedule OC)	(col. 3 + 4 + 5)
Goal	Program/Activity	Column 1	Column 2	Column 3	Column 4	Column 5	Column 6
Instructional							
Goals							
0001	Pre-Kindergarten	32,628.54	61.02	32,689.56	1,968.15		34,657.71
1110	Regular Education, K-12	393,361,266.23	59,835,353.92	453,196,620.15	27,285,733.74		480,482,353.89
3100	Alternative Schools	0.00	0.00	0.00	0.00		0.00
3200	Continuation Schools	6,199,814.52	607,522.85	6,807,337.37	409,851.24		7,217,188.61
3300	Independent Study Centers	6,972,278.88	431,566.81	7,403,845.69	445,765.38		7,849,611.07
3400	Opportunity Schools	0.00	0.00	0.00	0.00		0.00
3550	Community Day Schools	952,930.89	146,165.63	1,099,096.52	66,173.61		1,165,270.13
3700	Specialized Secondary Programs	0.00	0.00	0.00	0.00		0.00
3800	Career Technical Education	22,189,798.83	1,030,179.81	23,219,978.64	1,398,011.65		24,617,990.29
4110	Regular Education, Adult	72,498.76	0.00	72,498.76	4,364.95		76,863.71
4610	Adult Independent Study Centers	0.00	0.00	0.00	0.00		0.00
4620	Adult Correctional Education	0.00	0.00	0.00	0.00		0.00
4630	Adult Career Technical Education	0.00	0.00	0.00	0.00		0.00
4760	Bilingual	176,235.46	0.00	176,235.46	10,610.66		186,846.12
4850	Migrant Education	0.00	0.00	0.00	0.00		0.00
5000-5999	Special Education	132,629,769.48	12,635,423.45	145,265,192.93	8,746,021.48		154,011,214.41
6000	Regional Occupational Ctr/Prg (ROC/P)	0.00	0.00	0.00	0.00		0.00
Other Goals							
7110	Nonagency - Educational	1,100,498.55	0.00	1,100,498.55	66,258.02		1,166,756.57
7150	Nonagency - Other	909,049.88	0.00	909,049.88	54,731.42		963,781.30
8100	Community Services	303,595.39	0.00	303,595.39	18,278.65		321,874.04
8500	Child Care and Development Services	6,038,073.70	0.00	6,038,073.70	363,535.97		6,401,609.67
Other Costs	1	.,,		-,,			-, -,
	Food Services					941,540.61	941,540.61
	Enterprise					66,554.06	66,554.06
	Facilities Acquisition & Construction					51,623.41	51,623.41
	Other Outgo					17,169,305.88	17,169,305.88
Other	Adult Education, Child Development,	_				17,103,500.00	17,103,200.00
Funds	Cafeteria, Foundation ([Column 3 +						
	CAC, line C5] times CAC, line E)		0.00	0.00	2,362,809.02		2,362,809.02
	Indirect Cost Transfers to Other Funds		0.00	0.00	2,302,007.02		2,302,007.02
	(Net of Funds 01, 09, 62, Function 7210,						
	Object 7350)				(1,229,860.71)		(1,229,860.71
	Total General Fund and Charter				(-,,,,,,,,,,,,,,,,,,,,,,,,,,,,,,,,,,,		(-,,
	Schools Funds Expenditures	570,938,439.11	74,686,273.49	645,624,712.60	40,004,253.23	18,229,023.96	703,857,989.79

Unaudited Actuals 2021-22 General Fund and Charter Schools Funds Program Cost Report Schedule of Direct Charged Costs (DCC)

		T .	1						1	ı	T .	1	
		Instruction	Instructional Supervision and Administration	Library, Media, Technology and Other Instructional Resources	School Administration	Pupil Support Services	Pupil Transportation	Ancillary Services	Community Services	General Administration	Plant Maintenance and Operations	Facilities Rents and Leases	
0.1	T. CD	(Functions 1000-	(Functions 2100-	(Functions 2420-	Æ .: 2700)	(Functions 3110-	(F: 2600)	(Functions 4000-	(Functions 5000-	(Functions 7000-	(Functions 8100-	(F: 0700)	T . 1
Goal Instructiona	Type of Program	1999)	2200)	2495)	(Function 2700)	3160 and 3900)	(Function 3600)	4999)	5999)	7999, except 7210)*	8400)	(Function 8700)	Total
Goals													
0001	Pre-Kindergarten	32,628.54	0.00	0.00	0.00	0.00	0.00	0.00	=		0.00	0.00	32,628.54
1110	Regular Education, K-12	268,176,684.44	11,467,015.62	46,865,016.03	36,401,514.22	12,148,416.99	0.00	14,248,834.39			4,036,984.54	16,800.00	393,361,266.23
3100	Alternative Schools	0.00	0.00	0.00	0.00	0.00	0.00	0.00			0.00	0.00	0.00
3200	Continuation Schools	3,949,557.70	486.91	526,064.45	1,394,722.84	0.00	0.00	328,982.62			0.00	0.00	6,199,814.52
				Í									
3300	Independent Study Centers	5,793,984.54	0.00	536,009.71	642,284.63	0.00	0.00	0.00	-		0.00	0.00	6,972,278.88
3400	Opportunity Schools	0.00	0.00	0.00	0.00	0.00	0.00	0.00			0.00	0.00	0.00
3550	Community Day Schools	480,156.81	0.00	130,184.83	342,589.25	0.00	0.00	0.00			0.00	0.00	952,930.89
3700	Specialized Secondary Programs	0.00	0.00	0.00	0.00	0.00	0.00	0.00			0.00	0.00	0.00
2,00				0.00									
3800	Career Technical Education	12,156,526.37	3,079,646.89	5,733,435.85	833,953.21	386,236.51	0.00	0.00	_		0.00	0.00	22,189,798.83
4110	Regular Education, Adult	33,703.72	0.00	0.00	38,795.04	0.00	0.00	0.00			0.00	0.00	72,498.76
1110	Adult Independent Study	33,703.172	0.00	0.00	30,730.01	0.00	0.00	0.00			0.00	0.00	72,150.70
4610	Centers	0.00	0.00	0.00	0.00	0.00	0.00	0.00			0.00	0.00	0.00
4620	Adult Correctional Education	0.00	0.00	0.00	0.00	0.00	0.00	0.00			0.00	0.00	0.00
4020	Adult Career Technical	0.00	0.00	0.00	0.00	0.00	0.00	0.00			0.00	0.00	0.00
4630	Education	0.00	0.00	0.00	0.00	0.00	0.00	0.00			0.00	0.00	0.00
4760	Bilingual	7,229,49	169,005.97	0.00	0.00	0.00	0.00	0.00			0.00	0.00	176,235.46
4700	Diniguui	1,227.47	105,005.57	0.00	0.00	0.00	0.00	0.00			0.00	0.00	170,233.40
4850	Migrant Education	0.00	0.00	0.00	0.00	0.00	0.00	0.00			0.00	0.00	0.00
5000-5999	Special Education	108,499,372.05	377,131.00	3,159,444.45	2,910,514.36	17,683,307.62	0.00	0.00			0.00	0.00	132,629,769.48
3000-3777	Special Education	100,477,572.03	377,131.00	3,132,444.43	2,710,314.30	17,005,507.02	0.00	0.00	_		0.00	0.00	132,023,703.40
6000	ROC/P	0.00	0.00	0.00	0.00	0.00	0.00	0.00			0.00	0.00	0.00
Other Goals													
Other Goals													
7110	Nonagency - Educational	0.00	0.00	0.00	0.00	0.00	0.00	0.00	0.00	1,100,498.55	0.00	0.00	1,100,498.55
7150	Nama ann av Othan	0.00	0.00	0.00	0.00	0.00	0.00	909,049.88	0.00	0.00	0.00	0.00	909,049.88
/150	Nonagency - Other	0.00	0.00	0.00	0.00	0.00	0.00	909,049.88	0.00	0.00	0.00	0.00	909,049.88
8100	Community Services		0.00	0.00	0.00	0.00	0.00		303,595.39	0.00	0.00	0.00	303,595.39
8500	Child Care and Development	5 961 034 04	0.00	90,088.40	86,950.46	0.00	0.00		0.00	0.00	0.00	0.00	6,038,073.70
6300	Services	5,861,034.84	0.00	90,088.40	80,930.46	0.00	0.00		0.00	0.00	0.00	0.00	0,038,073.70
Total Direct	Charged Costs	404,990,878.50	15,093,286.39	57,040,243.72	42,651,324.01	30,217,961.12	0.00	15,486,866.89	303,595.39	1,100,498.55	4,036,984.54	16,800.00	570,938,439.11

^{*} Functions 7100-7199 for goals 8100 and 8500

Unaudited Actuals 2021-22 General Fund and Charter Schools Funds Program Cost Report Schedule of Allocated Support Costs (AC)

01 61259 0000000 Form PCR

		Allocated Support Co	sts (Based on factors in	put on Form PCRAF)	
Goal	Type of Program	Full-Time Equivalents	Classroom Units	Pupils Transported	Total
Instructional Goa	ls				
0001	Pre-Kindergarten	61.02	0.00	0.00	61.02
1110	Regular Education, K-12	3,953,131.39	47,803,425.22	8,078,797.31	59,835,353.92
3100	Alternative Schools	0.00	0.00	0.00	0.00
3200	Continuation Schools	42,915.47	564,607.38	0.00	607,522.85
3300	Independent Study Centers	28,275.82	403,290.99	0.00	431,566.81
3400	Opportunity Schools	0.00	0.00	0.00	0.00
3550	Community Day Schools	11,735.30	134,430.33	0.00	146,165.63
3700	Specialized Secondary Programs	0.00	0.00	0.00	0.00
3800	Career Technical Education	895,749.48	134,430.33	0.00	1,030,179.81
4110	Regular Education, Adult	0.00	0.00	0.00	0.00
4610	Adult Independent Study Centers	0.00	0.00	0.00	0.00
4620	Adult Correctional Education	0.00	0.00	0.00	0.00
4630	Adult Career Technical Education	0.00	0.00	0.00	0.00
4760	Bilingual	0.00	0.00	0.00	0.00
4850	Migrant Education	0.00	0.00	0.00	0.00
5000-5999	Special Education (allocated to 5001)	230,239.14	5,162,124.66	7,243,059.65	12,635,423.45
6000	ROC/P	0.00	0.00	0.00	0.00
Other Goals					
7110	Nonagency - Educational	0.00	0.00	0.00	0.00
7150	Nonagency - Other	0.00	0.00	0.00	0.00
8100	Community Services	0.00	0.00	0.00	0.00
8500	Child Care and Development Svcs.	0.00	0.00	0.00	0.00
Other Funds					
	Adult Education (Fund 11)		0.00		0.00
	Child Development (Fund 12)	0.00	0.00	0.00	0.00
	Cafeteria (Funds 13 and 61)		0.00		0.00
Total Allocated Su	upport Costs	5,162,107.62	54,202,308.91	15,321,856.96	74,686,273.49

Unaudited Actuals 2021-22 Program Cost Report Schedule of Central Administration Costs (CAC)

Printed: 9/8/2022 3:00 PM

Α.	Central Administration Costs in General Fund and Charter Schools Funds	
	Board and Superintendent (Funds 01, 09, and 62, Functions 7100-7180, Goals 0000-6999 and	
1	9000, Objects 1000-7999)	7,094,938.32
	External Financial Audits (Funds 01, 09, and 62, Functions 7190-7191, Goals 0000-6999 and	
2	9000, Objects 1000-7999)	242,000.00
	Other General Administration (Funds 01, 09, and 62, Functions 7200-7600 except 7210, Goal	
3	0000, Objects 1000-7999)	17,459,274.21
	Centralized Data Processing (Funds 01, 09, and 62, Function 7700, Goal 0000, Objects 1000-	
4	7999)	16,437,901.40
5	Total Central Administration Costs in General Fund and Charter Schools Funds	41,234,113.93
	Tomic Colline Transmission Collis in College Tuna and Charter Sonocis Tunas	11,25 1,115.55
В.	Direct Charged and Allocated Costs in General Fund and Charter Schools Funds	
1	Total Direct Charged Costs (from Form PCR, Column 1, Total)	570,938,439.11
		74 (0(072 40
2	Total Allocated Costs (from Form PCR, Column 2, Total)	74,686,273.49
3	Total Direct Charged and Allocated Costs in General Fund and Charter Schools Funds	645,624,712.60
		,
C.	Direct Charged Costs in Other Funds	
1	Adult Education (Fund 11, Objects 1000-5999, except 5100)	3,062,077.15
2	Child Development (Fund 12, Objects 1000-5999, except 5100)	14,849,200.75
	Cinia Development (1 and 12, Objects 1000 3777, except 3100)	17,077,200.73
3	Cafeteria (Funds 13 & 61, Objects 1000-5999, except 5100)	21,333,298.53
4	Foundation (Funds 19 & 57, Objects 1000-5999, except 5100)	0.00
-	1 ouncert (1 unds 17 & 57, Objects 1000 5777, except 5100)	0.00
5	Total Direct Charged Costs in Other Funds	39,244,576.43
D.	Total Direct Charged and Allocated Costs (B3 + C5)	684,869,289.03
E.	Ratio of Central Administration Costs to Direct Charged and Allocated Costs (A5/D)	6.02%

Unaudited Actuals 2021-22 General Fund and Charter Schools Funds Program Cost Report Schedule of Other Costs (OC)

	Food Services	Enterprise	Facilities Acquisition & Construction	Other Outgo	
Type of Activity	(Function 3700)	(Function 6000)	(Function 8500)	(Functions 9000-9999)	Total
Food Services (Objects 1000-5999, 6400-6910)	941,540.61				941,540.61
Enterprise (Objects 1000-5999, 6400-6910)		66,554.06			66,554.06
Facilities Acquisition & Construction (Objects 1000-6600)			51,623.41		51,623.41
Other Outgo (Objects 1000-7999)				17,169,305.88	17,169,305.88
Total Other Costs	941.540.61	66,554.06	51,623,41	17.169.305.88	18.229.023.96

FORM PCRAF GENERAL FUND AND CHARTER SCHOOL FUND—PROGRAM COST

Unaudited Actuals 2021-22 General Fund and Charter Schools Funds Program Cost Report Schedule of Allocation Factors (AF) for Support Costs

		Teacher Full-Time Equivalents				Classroom Units		Pupils Transported
		Instructional Supervision and Administration (Functions 2100-2200)	Library, Media, Technology and Other Instructional Resources (Functions 2420-2495)	School Administration (Function 2700)	Pupil Support Services (Functions 3100-3199 & 3900)	Plant Maintenance and Operations (Functions 8100-8400)	Facilities Rents and Leases (Function 8700)	Pupil Transportation (Function 3600)
A. Amount of Undistributed Expenditures, Funds 01, 09, and 62, Goals 0000 and 9000 (will be allocated based on factors input)		2,949,518.18	1,482,136.11	709,674.66	20,778.70	54,202,308.91	0.00	15,321,856.96
B. Enter Allocation Factor(s) by Goal: (Note: Allocation factors are only needed for a column if there are undistributed expenditures in line A.)		FTE Factor(s)	FTE Factor(s)	FTE Factor(s)	FTE Factor(s)	CU Factor(s)	CU Factor(s)	PT Factor(s)
Instructional Goa	ls Description							
0001	Pre-Kindergarten				0.60			
1110	Regular Education, K-12	63.10	417.99	131.89	86.70	1,778.00		2,175.00
3100	Alternative Schools							
3200	Continuation Schools		5.60	6.00		21.00		
3300	Independent Study Centers		6.80	1.85		15.00		
3400	Opportunity Schools							
3550	Community Day Schools		1.00	2.00		5.00		
3700	Specialized Secondary Programs							
3800	Career Technical Education	21.62	48.85	5.00	3.50	5.00		
4110	Regular Education, Adult							
4610	Adult Independent Study Centers							
4620	Adult Correctional Education							
4630	Adult Career Technical Education							
4760	Bilingual							
4850	Migrant Education							
5000-5999	Special Education (allocated to 5001)	2.80	19.60	15.10	113.50	192.00		1,950.00
6000	ROC/P							
Other Goals	Description							
7110	Nonagency - Educational							
7150	Nonagency - Other							
8100	Community Services							
8500	Child Care and Development Services							
Other Funds	Description							
	Adult Education (Fund 11)							
	Child Development (Fund 12)							
	Cafeteria (Funds 13 & 61)							
C. Total Allocation	Factors	87.52	499.84	161.84	204.30	2,016.00	0.00	4,125.00

FORM SIAA SUMMARY OF INTERFUND ACTIVITIES FOR ALL FUNDS

Propulation Chairs				FOR ALL FUND	S				
Control Cont	Description	Transfers In	Transfers Out	Transfers In	Transfers Out	Transfers In	Transfers Out	Other Funds	Other Funds
Dec Secretica Policy Dec	01 GENERAL FUND	0.00	0.00			3333 3323		55.5	55.5
Section (Company Control (Control (Company Control (Control (Control (Control (Control (C		0.00	(526,645.53)	0.00	(1,229,860.71)	0.00	E 470 004 70		
## STREAM CATCOMY SERVICE (PROVIDE PROVIDE PRO					ŀ	0.00	5,478,894.70	5,415,124.77	6,166,280.64
District Securities 1,000	08 STUDENT ACTIVITY SPECIAL REVENUE FUND								
Fund Recomplement Compared		0.00	0.00	0.00	0.00	0.00	0.00		
Special Registration						0.00	0.00	0.00	0.00
Deep Control (Compressed 1000 1	09 CHARTER SCHOOLS SPECIAL REVENUE FUND	0.00	0.00	0.00	0.00				
Total Procession Total Proce		0.00	0.00	0.00	0.00	0.00	0.00		
Figure Control Figure								0.00	0.00
Color Supervision Color									
11 ADM FUNCTION PLAN									
Expenditure Denial 13,170.00 0.00 100,00 100,00 100,00 13,150.00 10,00								0.00	0.00
Divide Standard Deal		13 170 00	0.00	111 669 73	0.00				
2 OHILD DEPLOMENT FUND 1 007 FAST 388 0.00		10,170.00	0.00	111,000.70	0.00	0.00	0.00		
Convention Petal 1007/15/389 0.00 916/13/38 0.00 30 476,664.70 0.00 374,064.60 58,000.00 374,064.60 58,000.00 374,064.60 58,000.00 374,064.60 58,000.00 374,064.60 58,000.00 374,064.60 58,000.00 374,064.60 38,000.00 374,064.60 38,000.00 374,064.60 38,000.00 374,064.60 38,000.00 374,064.60 38,000.00 374,064.60 38,000.00 374,064.60 38,000.00 374,064.60 38,000.00 374,064.60 38,000.00 374,064.60 38,000.00 374,064.60 38,000.00 374,064.60 38,000.00								108.46	31,663.79
Chief SourceUses Detail		1 027 743 89	0.00	614 013 38	0.00				
13 CAPTIFICA SECULAL SEVENINE FIND 0.00 (54.526.30) 50.4.77.80 0.00		1,021,110.00	0.00	011,010.00	0.00	478,894.70	0.00		
PRIVATE DATE 1.000								374,024.88	59,555.96
Obt Source-Liber Deal		0.00	(514.268.36)	504.177.60	0.00				
16 OEFEREND MANIFERD MANUELE PURD 0.00	Other Sources/Uses Detail		, , ,			0.00	0.00		
Expenditure Data							-	664,503.32	1,320,772.07
First Recordision 0.00		0.00	0.00						
19						5,000,000.00	0.00		
Expenditus Data							-	0.00	0.00
Find Recordision		0.00	0.00						
79 SPICAL PRISERS FROM PORT PRIVA CUTLAY PROJECTS						0.00	0.00		
Expenditure Detail							-	0.00	0.00
Fund Recordition									
18 SCHOOL BUSINSHON REDUCTION FUND						0.00	0.00	0.00	2.22
Expenditure Detail								0.00	0.00
Fund Reconcilation 0.00		0.00	0.00						
19 FOUNDATION SPECIAL REVENUE FUND 0.00						0.00	0.00	0.00	0.00
Expenditure Detail							ŀ	0.00	0.00
Fund Reconcilation 0,00		0.00	0.00	0.00	0.00				
20 SPECIAL RESERVE PUND FOR POSTEME CONVENTIS EMPRITS							0.00	0.00	0.00
Expenditure Detail							ŀ	0.00	0.00
Fund Reconciliation	Expenditure Detail								
18 BUILING FUND					-	0.00	0.00	0.00	0.00
Other Sources Uses Detail Fund Reconciliation Other Sources Uses Detail Other So	21 BUILDING FUND						ŀ	0.00	0.00
Fund Reconciliation		0.00	0.00						
25 CAPTAL FACILITIES FUND Expenditure Detail 0.00					-	0.00	0.00	0.00	55 371 19
Other Sources/Uses Detail Fund Reconciliation	25 CAPITAL FACILITIES FUND						ľ	0.00	00,071.10
Fund Reconciliation		0.00	0.00			0.00	0.00		
30 STATS SCHOOL BULDING LEASE/PURCHASE FUND					-	0.00	0.00	0.00	0.00
Other Sources/Uses Detail Fund Reconcilation 515 COUNTY SCHOOL FACILITIES FUND Expenditure Detail Other Sources/Uses Detail Fund Reconcilation 50 SCOURT SCHOOL FACILITIES FUND Expenditure Detail Other Sources/Uses Detail Fund Reconcilation 50 SEQUENTIAL OUTLAY PROJECTS Expenditure Detail Other Sources/Uses Detail Fund Reconcilation 51 DOND INTEREST AND REDEMPTION FUND Expenditure Detail Other Sources/Uses Detail Fund Reconcilation 51 DOND INTEREST AND REDEMPTION FUND Expenditure Detail Other Sources/Uses Detail Fund Reconcilation 51 DOND INTEREST AND REDEMPTION FUND Expenditure Detail Other Sources/Uses Detail Fund Reconcilation 51 DOND INTEREST AND REDEMPTION FUND Expenditure Detail Other Sources/Uses Detail Fund Reconcilation 51 DOND INTEREST AND REDEMPTION FUND Expenditure Detail Other Sources/Uses Detail Fund Reconcilation 51 DOND INTEREST AND REDEMPTION FUND Expenditure Detail Other Sources/Uses Detail Fund Reconcilation 51 DOND INTEREST AND REDEMPTION FUND Expenditure Detail Other Sources/Uses Detail Fund Reconcilation 51 DOND INTEREST AND REDEMPTION FUND Expenditure Detail Other Sources/Uses Detail Fund Reconcilation 51 DOND INTEREST AND REDEMPTION FUND Expenditure Detail Other Sources/Uses Detail Fund Reconcilation 51 DOND INTEREST AND REDEMPTION FUND Expenditure Detail Other Sources/Uses Detail Fund Reconcilation 51 DOND INTEREST AND REDEMPTION FUND Expenditure Detail Other Sources/Uses Detail Fund Reconcilation 51 DOND INTEREST AND REDEMPTION FUND Expenditure Detail Other Sources/Uses Detail Fund Reconcilation 51 DOND INTEREST AND REDEMPTION FUND Expenditure Detail Other Sources/Uses Detail OUTHOR FUND FUND FUND FUND FUND FUND FUND FUND	30 STATE SCHOOL BUILDING LEASE/PURCHASE FUND						ľ	0.00	0.00
Fund Reconciliation Expenditure Detail Other Sources/Uses Detail Fund Reconciliation 10 SPECAL RESERVE FUND FOR CAPITAL OUTLAY PROJECTS Expenditure Detail Other Sources/Uses Detail Fund Reconciliation 10 SPECAL RESERVE FUND FOR REINDE COMPONENT UNITS Expenditure Detail Other Sources/Uses Detail Fund Reconciliation 10 CAP PROJ FUND FOR BEINDED COMPONENT UNITS Expenditure Detail Other Sources/Uses Detail Fund Reconciliation 10 CAP PROJ FUND FOR BEINDED COMPONENT UNITS Expenditure Detail Other Sources/Uses Detail Fund Reconciliation 10 CAP PROJ FUND FOR BEINDED COMPONENT UNITS Expenditure Detail Other Sources/Uses Detail Fund Reconciliation 11 CAP Sources/Uses Detail Other Sources/Uses Detail Fund Reconciliation 12 CEBT SVC FUND FOR BEINDED COMPONENT UNITS Expenditure Detail Other Sources/Uses Detail Fund Reconciliation 13 TAX OVERRIDE FUND Expenditure Detail Other Sources/Uses Detail Fund Reconciliation 14 CAP PROJ FUND Expenditure Detail Other Sources/Uses Detail Fund Reconciliation 15 CEBT SERVICE FUND Expenditure Detail Other Sources/Uses Detail Fund Reconciliation 15 CEBT SERVICE FUND Expenditure Detail Other Sources/Uses Detail Fund Reconciliation 15 CEBT SERVICE FUND Expenditure Detail Other Sources/Uses Detail Fund Reconciliation 15 CEBT SERVICE FUND Expenditure Detail Other Sources/Uses Detail Fund Reconciliation 15 CEBT SERVICE FUND Expenditure Detail Other Sources/Uses Detail Fund Reconciliation 15 CEBT SERVICE FUND Expenditure Detail Other Sources/Uses Detail Fund Reconciliation 15 CEBT SERVICE FUND Expenditure Detail Other Sources/Uses Detail Fund Reconciliation 15 CEBT SERVICE FUND Expenditure Detail Other Sources/Uses Detail Fund Reconciliation 15 CEBT SERVICE FUND Expenditure Detail OTHOR SOURCES/USES DETAIL EXPENDITION TO THE SERVICE FUND Expenditure Detail OTHOR SOURCES/USES DETAIL EXPENDITION TO THE SERVICE FUND Expenditure Detail OTHOR SOURCES/USES DETAIL EXPENDITION TO THE SERVICE FUND Expenditure Detail OTHOR SOURCES/USES DETAIL EXPENDITION TO THE SERVICE FUND EXPENDITION T		0.00	0.00			0.00	0.00		
SCOUNTY SCHOOL FACILITIES FUND Expenditure Detail 0.00 0.					·	0.00	0.00	0.00	0.00
Other Sources/Uses Detail O.00	35 COUNTY SCHOOL FACILITIES FUND								
Fund Reconciliation 0.00		0.00	0.00			0.00	0.00		
Expenditure Detail 0.00					1	0.00	0.00	0.00	0.00
Other Sources/Uses Detail	40 SPECIAL RESERVE FUND FOR CAPITAL OUTLAY PROJECTS								
FUND RECONCISION 9 CAP PROJ FUND FOR BLENDED COMPONENT UNITS EXPENDITURE Detail Other Sources/Uses Detail Fund Reconcilation 10 DET SVC FUND FOR BLENDED COMPONENT UNITS EXPENDITURE Detail Other Sources/Uses Detail Fund Reconcilation 10 DET SVC FUND FOR BLENDED COMPONENT UNITS EXPENDITURE Detail Other Sources/Uses Detail Fund Reconcilation 10 DET SVC FUND FOR BLENDED COMPONENT UNITS EXPENDITURE DETAIL OTHER SOURCES/Uses Detail Fund Reconcilation 10 DETAIL SVC FUND FOR BLENDED COMPONENT UNITS EXPENDITURE DETAIL OTHER SOURCES/Uses Detail FUND RECONCILIATION EXPENDITURE DETAIL OTHER SOURCES/USES DETAIL OTHER SOUR		0.00	0.00			0.00	0.00		
Expenditure Detail						0.00	0.00	55,371.18	0.00
Other Sources/Uses Detail Fund Reconciliation 0.00 0.0	49 CAP PROJ FUND FOR BLENDED COMPONENT UNITS								
Fund Reconciliation Standard Recomposition Standard Reconciliation Standard Reconciliati		0.00	0.00			0.00	0.00		
Expenditure Detail Other Sources/Uses Detail 0.00						0.00	0.00	0.00	0.00
Other Sources/Uses Detail Fund Reconciliation	51 BOND INTEREST AND REDEMPTION FUND								
Fund Reconciliation 52 DEBT SVC FUND FOR BLENDED COMPONENT UNITS Expenditure Detail Other Sources/Uses Detail Fund Reconciliation 53 TAX OVERIDE FUND Expenditure Detail Other Sources/Uses Detail Fund Reconciliation 56 DEBT SERVICE FUND Expenditure Detail Other Sources/Uses Detail Fund Reconciliation 57 FOUNDATION PERMANENT FUND Expenditure Detail Other Sources/Uses Detail Fund Reconciliation 58 OUNDATION PERMANENT FUND Expenditure Detail Other Sources/Uses Detail Fund Reconciliation 59 FOUNDATION PERMANENT FUND Expenditure Detail Other Sources/Uses Detail Fund Reconciliation O.00 O.00 O.00 O.00 O.00 O.00 O.00 O.0						0.00	0.00		
Expenditure Detail	Fund Reconciliation					0.00	0.00	0.00	0.00
Other Sources/Uses Detail Fund Reconciliation	52 DEBT SVC FUND FOR BLENDED COMPONENT UNITS								
Fund Reconciliation						0.00	0.00		
Expenditure Detail Other Sources/Uses Deta	Fund Reconciliation					0.00	5.55	0.00	0.00
Other Sources/Uses Detail Fund Reconciliation DET SERVICE FUND Expenditure Detail Other Sources/Uses Detail Expenditure Detail Other Sources/Uses Detail Other Sources/Uses Detail Expenditure Detail Other Sources/Uses Detail	53 TAX OVERRIDE FUND								
Fund Reconciliation 0.00 0.00 56 DEBT SERVICE FUND Expenditure Detail Other Sources/Uses Detail 0.00 0.00 0.00 FUNDATION PERMANENT FUND Expenditure Detail 0.00 0.00 0.00 0.00 Other Sources/Uses Detail 0.00 0.00 0.00 0.00 To FOUNDATION PERMANENT FUND Expenditure Detail 0.00 0.00 0.00 0.00 Other Sources/Uses Detail 0.00 0.00 0.00						0.00	0.00		
Expenditure Detail Other Sources/Uses Detail 0.00 0.00 0.00 0.00 0.00	Fund Reconciliation					0.30	3.30	0.00	0.00
Other Sources/Uses Detail 0.00	56 DEBT SERVICE FUND								
Fund Reconciliation 0.00 0.00 57 FOUNDATION PERMANENT FUND Expenditure Detail 0.00 0.00 0.00 0.00 Other Sources/Uses Detail 0.00						0.00	0.00		
Expenditure Detail 0.00 0.00 0.00 Other Sources/Uses Detail 0.00 0.00	Fund Reconciliation					0.30	3.50	0.00	0.00
Other Sources/Uses Detail 0.00	57 FOUNDATION PERMANENT FUND	0.00	0.00	0.00	0.00				
		0.00	0.00	0.00	0.00		0.00		
								0.00	0.00

			FOR ALL FUND	S				
Description	Direct Costs - Transfers In 5750	Interfund Transfers Out 5750	Indirect Cost Transfers In 7350	s - Interfund Transfers Out 7350	Interfund Transfers In 8900-8929	Interfund Transfers Out 7600-7629	Due From Other Funds 9310	Due To Other Funds 9610
61 CAFETERIA ENTERPRISE FUND								
Expenditure Detail	0.00	0.00	0.00	0.00				
Other Sources/Uses Detail					0.00	0.00		
Fund Reconciliation							0.00	0.00
62 CHARTER SCHOOLS ENTERPRISE FUND								
Expenditure Detail	0.00	0.00	0.00	0.00				
Other Sources/Uses Detail					0.00	0.00		
Fund Reconciliation							0.00	0.00
63 OTHER ENTERPRISE FUND								
Expenditure Detail	0.00	0.00						
Other Sources/Uses Detail					0.00	0.00		
Fund Reconciliation							0.00	0.00
66 WAREHOUSE REVOLVING FUND								
Expenditure Detail	0.00	0.00						
Other Sources/Uses Detail					0.00	0.00		
Fund Reconciliation							0.00	0.00
67 SELF-INSURANCE FUND								
Expenditure Detail	0.00	0.00				0.00		
Other Sources/Uses Detail Fund Reconciliation					0.00	0.00	4 404 544 00	0.00
71 RETIREE BENEFIT FUND							1,124,511.03	0.00
Expenditure Detail								
Other Sources/Uses Detail					0.00			
Fund Reconciliation					0.00		0.00	0.00
73 FOUNDATION PRIVATE-PURPOSE TRUST FUND							0.00	0.00
Expenditure Detail	0.00	0.00						
Other Sources/Uses Detail	0.00	0.00			0.00			
Fund Reconciliation					0.00		0.00	0.00
76 WARRANT/PASS-THROUGH FUND							0.00	0.00
Expenditure Detail								
Other Sources/Uses Detail								
Other Sources/Uses Detail Fund Reconciliation							0.00	0.00
							0.00	0.00
95 STUDENT BODY FUND								
Expenditure Detail								
Other Sources/Uses Detail								
Fund Reconciliation	1 4 1 4 4 1 7 7 7	44.04.04.00.00.00		// *** *** - ::			0.00	0.00
TOTALS	1,040,913.89	(1,040,913.89)	1.229.860.71	(1,229,860,71)	5.478.894.70	5.478.894.70	7.633.643.64	7,633,643.64

REPORT SEMA SPECIAL **EDUCATION** MAINTENANCE OF EFFORT—LEA **EXPENDITURES**

Unaudited Actuals Special Education Maintenance of Effort 2021-22 Actual vs. Actual Comparison Year 2021-22 Expenditures by LEA (LE-CY)

			2021	-22 Expenditures by	LEA (LE-CY)				
Object Code	e Description	Special Education, Unspecified (Goal 5001)	Regionalized Services (Goal 5050)	Regionalized Program Specialist (Goal 5060)	Special Education, Infants (Goal 5710)	Special Education, Preschool Students (Goal 5730)	Spec. Education, Ages 5-22 (Goal 5760)	Adjustments*	Total
	UNDUPLICATED PUPIL COUNT								7,366
TOTAL EXPI	ENDITURES (Funds 01, 09, & 62; resources 0000-9999)								
	Certificated Salaries	0.00	98,000.09	0.00	187,288.72	449,314.49	42,043,038.94		42,777,642.24
2000-2999	Classified Salaries	115,374.21	124,155.49	0.00	17,831.10	776,033.87	18.792.307.17		19,825,701.84
3000-3999	Employee Benefits	45,871.91	111,547.88	0.00	128,421.33	806,258.14	34,562,793.37		35,654,892.63
4000-4999	Books and Supplies	0.00	0.00	0.00	0.00	0.00	795,052.43		795,052.43
5000-5999	Services and Other Operating Expenditures	17,058.00	0.00	0.00	0.00	0.00	33,702,899.46		33,719,957.46
	Capital Outlay (except Object 6600 & Object 6910)	0.00	0.00	0.00	0.00	0.00	17,769.00		17,769.00
7130	State Special Schools	59,104.00	0.00	0.00	0.00	0.00	0.00		59,104.00
7430-7439	Debt Service	0.00	0.00	0.00	0.00	0.00	0.00		0.00
	Total Direct Costs	237,408.12	333,703.46	0.00	333,541.15	2,031,606.50	129,913,860.37	0.00	132,850,119.60
7310	Transfers of Indirect Costs	4,607,582.61	0.00	0.00	8,317.00	8,437.00	544,909.28		5,169,245.89
7350	Transfers of Indirect Costs - Interfund	0.00	0.00	0.00	0.00	0.00	0.00		0.00
PCRA	Program Cost Report Allocations	12,635,423.42							12,635,423.42
	Total Indirect Costs and PCR Allocations	17,243,006.03	0.00	0.00	8,317.00	8,437.00	544,909.28	0.00	17,804,669.31
	TOTAL COSTS	17,480,414.15	333,703.46	0.00	341,858.15	2,040,043.50	130,458,769.65	0.00	150,654,788.91
	XPENDITURES (Funds 01, 09, and 62; resources 3000-59								
	Certificated Salaries	0.00	12,859.16	0.00	6,000.00	159,762.38	1,121,135.22		1,299,756.76
	Classified Salaries	0.00	8,112.13	0.00	0.00	(5,943.41)	5,158,343.18		5,160,511.90
	Employee Benefits	0.00	2,603.99	0.00	751.09	121,995.77	3,434,954.04		3,560,304.89
	Books and Supplies	0.00	0.00	0.00	0.00	0.00	2,442.00		2,442.00
	Services and Other Operating Expenditures Capital Outlay (except Object 6600 & Object 6910)	17,058.00 0.00	0.00	0.00	0.00	0.00	1,639,013.79 0.00		1,656,071.79 0.00
7130	State Special Schools	0.00	0.00	0.00	0.00	0.00	0.00		0.00
	Debt Service	0.00	0.00	0.00	0.00	0.00	0.00		0.00
7400-7400	Total Direct Costs	17,058.00	23,575.28	0.00	6,751.09	275,814.74	11,355,888.23	0.00	11,679,087.34
7310	Transfers of Indirect Costs	719.00	0.00	0.00	0.00	8,437.00	338,536.22		347,692.22
7350	Transfers of Indirect Costs - Interfund	0.00	0.00	0.00	0.00	0.00	0.00		0.00
	Total Indirect Costs	719.00	0.00	0.00	0.00	8,437.00	338,536.22	0.00	347,692.22
	TOTAL BEFORE OBJECT 8980	17,777.00	23,575.28	0.00	6,751.09	284,251.74	11,694,424.45	0.00	12,026,779.56
8980	Less: Contributions from Unrestricted Revenues to Federal Resources (Resources 3310-3400, except 3385, all goals; resources 3000-3178 & 3410-5810, goals 5000-5999)								
	TOTAL COSTS								0.00 12,026,779.56
	TOTAL COSTS								12,020,779.56

Unaudited Actuals Special Education Maintenance of Effort 2021-22 Actual vs. Actual Comparison Year 2021-22 Expenditures by LEA (LE-CY)

			2021	-22 Expenditures by	CLA (LL-CT)				
Object Code	•	Special Education, Unspecified (Goal 5001)	Regionalized Services (Goal 5050)	Regionalized Program Specialist (Goal 5060)	Special Education, Infants (Goal 5710)	Special Education, Preschool Students (Goal 5730)	Spec. Education, Ages 5-22 (Goal 5760)	Adjustments*	Total
	LOCAL EXPENDITURES (Funds 01, 09, & 62; resources 0		,						
	Certificated Salaries	0.00	85,140.93	0.00	181,288.72	289,552.11	40,921,903.72		41,477,885.48
2000-2999	Classified Salaries	115,374.21	116,043.36	0.00	17,831.10	781,977.28	13,633,963.99		14,665,189.94
3000-3999	Employee Benefits	45,871.91	108,943.89	0.00	127,670.24	684,262.37	31,127,839.33		32,094,587.74
4000-4999	Books and Supplies	0.00	0.00	0.00	0.00	0.00	792,610.43		792,610.43
5000-5999	Services and Other Operating Expenditures	0.00	0.00	0.00	0.00	0.00	32,063,885.67		32,063,885.67
6000-6999	Capital Outlay (except Object 6600 & Object 6910)	0.00	0.00	0.00	0.00	0.00	17,769.00		17,769.00
7130	State Special Schools	59,104.00	0.00	0.00	0.00	0.00	0.00		59,104.00
7430-7439	Debt Service	0.00	0.00	0.00	0.00	0.00	0.00		0.00
	Total Direct Costs	220,350.12	310,128.18	0.00	326,790.06	1,755,791.76	118,557,972.14	0.00	121,171,032.26
7310	Transfers of Indirect Costs	4.606.863.61	0.00	0.00	8,317.00	0.00	206,373.06		4,821,553.67
7350	Transfers of Indirect Costs - Interfund	0.00	0.00	0.00	-,-	0.00	0.00		0.00
PCRA	Program Cost Report Allocations	12,635,423.42					5165		12,635,423.42
	Total Indirect Costs and PCR Allocations	17,242,287.03	0.00	0.00	8,317.00	0.00	206,373.06	0.00	17,456,977.09
	TOTAL BEFORE OBJECT 8980	17,462,637.15	310,128.18	0.00		1,755,791.76	118,764,345.20	0.00	138,628,009.35
8980	Contributions from Unrestricted Revenues to Federal Resources (from Federal Expenditures section) TOTAL COSTS								0.00
LOCAL EXP	ENDITURES (Funds 01, 09, & 62; resources 0000-1999 & 8	3000-9999)							100,020,000.00
	Certificated Salaries	0.00	0.00	0.00	0.00	0.00	1.838.189.02		1,838,189.02
		0.00	0.00	0.00		0.00	0.00		0.00
	Employee Benefits	0.00	0.00	0.00		0.00	865,275.32		865,275.32
	Books and Supplies	0.00	0.00	0.00		0.00	9,433.29		9,433.29
	Services and Other Operating Expenditures	0.00	0.00	0.00		0.00	92,500.00		92,500.00
	Capital Outlay (except Object 6600 & Object 6910)	0.00	0.00	0.00		0.00	0.00		0.00
7130	State Special Schools	59,104.00	0.00	0.00		0.00	0.00		59,104.00
	Debt Service	0.00	0.00	0.00		0.00	0.00		0.00
1 100 1 100	Total Direct Costs	59,104.00	0.00	0.00		0.00	2,805,397.63	0.00	2,864,501.63
7310	Transfers of Indirect Costs	0.00	0.00	0.00		0.00	0.00	0.00	0.00
7350	Transfers of Indirect Costs - Interfund	0.00	0.00	0.00		0.00	0.00		0.00
7550	Total Indirect Costs	0.00	0.00	0.00		0.00	0.00	0.00	0.00
	TOTAL BEFORE OBJECT 8980	59,104.00	0.00	0.00		0.00	2,805,397.63	0.00	2.864.501.63
8980	Contributions from Unrestricted Revenues to Federal Resources (from Federal Expenditures section)	33,73,730					_,,,		0.00
8980	Contributions from Unrestricted Revenues to State Resources (Resources 3385, 6500, 6510, & 7240, all goals; resources 2000-2999 & 6010-7810, except 6500, 6510, & 7240, goals 5000-5999)								82,970,620.68
	TOTAL COSTS								
	TOTAL COSTS								85,835,122.31

^{*} Attach an additional sheet with explanations of any amounts in the Adjustments column.

REPORT SEMB SPECIAL EDUCATION MAINTENANCE OF EFFORT—SELPA

Unaudited Actuals Special Education Maintenance of Effort 2022-23 Budget vs. Actual Comparison Year 2022-23 Budget by LEA (LB-B)

				2022-23 Budget	by LEA (LB-B)				
Object Code	Description	Special Education, Unspecified (Goal 5001)	Regionalized Services (Goal 5050)	Regionalized Program Specialist (Goal 5060)	Special Education, Infants (Goal 5710)	Special Education, Preschool Students (Goal 5730)	Spec. Education, Ages 5-22 (Goal 5760)	Adjustments*	Total
	UNDUPLICATED PUPIL COUNT								7,366
TOTAL BUDG	GET (Funds 01, 09, & 62; resources 0000-9999)								
1000-1999	Certificated Salaries	0.00	0.00	0.00	151,496.00	176,410.00	43,637,393.00		43,965,299.00
2000-2999	Classified Salaries	133,466.00	0.00	0.00	0.00	45,571.00	19,336,464.00		19,515,501.00
3000-3999	Employee Benefits	58,021.00	10,976.00	44,981.00	76,643.00	218,963.00	39,690,480.00		40,100,064.00
4000-4999	Books and Supplies	0.00	0.00	0.00	0.00	0.00	699,978.00		699,978.00
5000-5999	Services and Other Operating Expenditures	17,313.00	0.00	0.00	0.00	0.00	36,759,523.00		36,776,836.00
6000-6999	Capital Outlay (except Object 6600 & Object 6910)	0.00	0.00	0.00	0.00	0.00	20,000.00		20,000.00
7130	State Special Schools	0.00	0.00	0.00	0.00	0.00	0.00		0.00
7430-7439	Debt Service	0.00	0.00	0.00	0.00	0.00	0.00		0.00
	Total Direct Costs	208,800.00	10,976.00	44,981.00	228,139.00	440,944.00	140,143,838.00	0.00	141,077,678.00
7310	Transfers of Indirect Costs	3,132,669.00	0.00	0.00	5,361.00	6,386.00	472,344.00		3,616,760.00
7350	Transfers of Indirect Costs - Interfund	0.00	0.00	0.00	0.00	0.00	0.00		0.00
	Total Indirect Costs	3,132,669.00	0.00	0.00	5,361.00	6,386.00	472,344.00	0.00	3,616,760.00
	TOTAL COSTS	3,341,469.00	10,976.00	44,981.00	233,500.00	447,330.00	140,616,182.00	0.00	144,694,438.00
STATE AND	LOCAL BUDGET (Funds 01, 09, & 62; resources 000	0-2999, 3385, & 600	0-9999)						
1000-1999	Certificated Salaries	0.00	0.00	0.00	151,496.00	148,142.00	43,462,665.00		43,762,303.00
2000-2999	Classified Salaries	133,466.00	0.00	0.00	0.00	45,571.00	15,057,758.00		15,236,795.00
3000-3999	Employee Benefits	58,021.00	10,976.00	44,981.00	76,643.00	211,857.00	36,087,961.00		36,490,439.00
4000-4999	Books and Supplies	0.00	0.00	0.00	0.00	0.00	697,499.00		697,499.00
5000-5999	Services and Other Operating Expenditures	0.00	0.00	0.00	0.00	0.00	34,396,475.00		34,396,475.00
6000-6999	Capital Outlay (except Object 6600 & Object 6910)	0.00	0.00	0.00	0.00	0.00	20,000.00		20,000.00
7130	State Special Schools	0.00	0.00	0.00	0.00	0.00	0.00		0.00
7430-7439	Debt Service	0.00	0.00	0.00	0.00	0.00	0.00		0.00
	Total Direct Costs	191,487.00	10,976.00	44,981.00	228,139.00	405,570.00	129,722,358.00	0.00	130,603,511.00
7310	Transfers of Indirect Costs	3,132,205.00	0.00	0.00	5,361.00	0.00	166,394.00		3,303,960.00
7350	Transfers of Indirect Costs - Interfund	0.00	0.00	0.00	0.00	0.00	0.00		0.00
	Total Indirect Costs	3,132,205.00	0.00	0.00	5,361.00	0.00	166,394.00	0.00	3,303,960.00
	TOTAL BEFORE OBJECT 8980	3,323,692.00	10,976.00	44,981.00	233,500.00	405,570.00	129,888,752.00	0.00	133,907,471.00
8980	Contributions from Unrestricted Revenues to Federal Resources (Resources 3310-3400, except 3385, all goals; resources 3000-3178 & 3410-5810, goals 5000-5999)								0.00
	TOTAL COSTS								0.00
	TOTAL COSTS								133,907,471.00

Unaudited Actuals Special Education Maintenance of Effort 2022-23 Budget vs. Actual Comparison Year 2022-23 Budget by LEA (LB-B)

				2022-23 Budget	by EE/ (EB B)				
Object Code	Description	Special Education, Unspecified (Goal 5001)	Regionalized Services (Goal 5050)	Regionalized Program Specialist (Goal 5060)	Special Education, Infants (Goal 5710)	Special Education, Preschool Students (Goal 5730)	Spec. Education, Ages 5-22 (Goal 5760)	Adjustments*	Total
LOCAL BUD	GET (Funds 01, 09, & 62; resources 0000-1999 & 800	0-9999)							
1000-1999	Certificated Salaries	0.00	0.00	0.00	0.00	0.00	2,173,322.00		2,173,322.00
2000-2999	Classified Salaries	0.00	0.00	0.00	0.00	0.00	0.00		0.00
3000-3999	Employee Benefits	0.00	0.00	0.00	0.00	0.00	1,115,785.00		1,115,785.00
4000-4999	Books and Supplies	0.00	0.00	0.00	0.00	0.00	0.00		0.00
5000-5999	Services and Other Operating Expenditures	0.00	0.00	0.00	0.00	0.00	0.00		0.00
6000-6999	Capital Outlay (except Object 6600 & Object 6910)	0.00	0.00	0.00	0.00	0.00	0.00		0.00
7130	State Special Schools	0.00	0.00	0.00	0.00	0.00	0.00		0.00
7430-7439	Debt Service	0.00	0.00	0.00	0.00	0.00	0.00		0.00
	Total Direct Costs	0.00	0.00	0.00	0.00	0.00	3,289,107.00	0.00	3,289,107.00
7310	Transfers of Indirect Costs	0.00	0.00	0.00	0.00	0.00	0.00		0.00
7350	Transfers of Indirect Costs - Interfund	0.00	0.00	0.00	0.00	0.00	0.00		0.00
	Total Indirect Costs	0.00	0.00	0.00	0.00	0.00	0.00	0.00	0.00
	TOTAL BEFORE OBJECT 8980	0.00	0.00	0.00	0.00	0.00	3,289,107.00	0.00	3,289,107.00
8980	Contributions from Unrestricted Revenues to Federal Resources (from State and Local Budget section)								0.00
8980	Contributions from Unrestricted Revenues to State Resources (Resources 3385, 6500-6540, & 7240, all goals; resources 2000-2999 & 6010-7810, except 6500-6540, & 7240, goals 5000-5999)								
	TOTAL 000TO								87,442,877.00
	TOTAL COSTS								90,731,984.00

^{*} Attach an additional sheet with explanations of any amounts in the Adjustments column.

TECHNICAL REVIEW CHECKLIST WITH NO FATAL ERRORS

SACS2022ALL Financial Reporting Software - 2022.2.0 9/8/2022 11:15:50 PM

01-61259-0000000

Unaudited Actuals 2022-23 Budget Technical Review Checks

Oakland Unified Alameda County

Following is a chart of the various types of technical review checks and related requirements:

- F Fatal (Data must be corrected; an explanation is not allowed)
- Informational (If data are not correct, correct the data; if data are correct an explanation is optional, but encouraged)

IMPORT CHECKS

CHECKFUND - (F) - All FUND codes must be valid. PASSED

CHECKRESOURCE - (W) - All RESOURCE codes must be valid. PASSED

CHK-RS-LOCAL-DEFINED - (F) - All locally defined resource codes must roll up to a CDE defined resource code. PASSED

CHECKGOAL - (F) - All GOAL codes must be valid. PASSED

CHECKFUNCTION - (F) - All FUNCTION codes must be valid. PASSED

CHECKOBJECT - (F) - All OBJECT codes must be valid. PASSED

CHK-FUNDxOBJECT - (F) - All FUND and OBJECT account code combinations must be valid. PASSED

CHK-FDxRS7690x8590 - (F) - Funds 19, 57, 63, 66, 67, and 73 with Object 8590, All Other State Revenue, must be used in combination with Resource 7690, STRS-On Behalf Pension Contributions.

PASSED

CHK-FUNDxGOAL - (W) - All FUND and GOAL account code combinations should be valid.

PASSED

CHK-FUNDxFUNCTION-A - (W) - All FUND (funds 01 through 12, 19, 57, 62, and 73) and FUNCTION account code combinations should be valid.

PASSED

CHK-FUNDxFUNCTION-B - (F) - All FUND (all funds except for 01 through 12, 19, 57, 62, and 73) and FUNCTION account code combinations must be valid. PASSED

CHK-RESOURCExOBJECTA - (W) - All RESOURCE and OBJECT (objects 8000 through 9999, except for 9791, 9793, and 9795) account code combinations should be valid.

PASSED

CHK-RESOURCExOBJECTB - (0) - All RESOURCE and OBJECT (objects 9791, 9793, and 9795) account code combinations should be valid. PASSED

CHK-RES6500xOBJ8091 - (F) - There is no activity in Resource 6500 (Special Education) with Object 8091 (LCFF Transfers-Current Year) or 8099 (LCFF/Revenue Limit Transfers-Prior Years).

PASSED

CHK-FUNCTIONxOBJECT - (F) - All FUNCTION and OBJECT account code combinations must be valid. PASSED

CHK-GOALxFUNCTION-A - (F) - Goal and function account code combinations (all goals with expenditure objects 1000-7999 in functions 1000-1999 and 4000-5999) must be valid. NOTE: Functions not included in the GOALxFUNCTION table (0000, 2000-3999, 6000-6999, 7100-7199, 7210, 8000-8999) are not checked and will pass the TRC.

CHK-GOALxFUNCTION-B - (F) - General administration costs (functions 7200-7999, except 7210) must be direct-charged to an Undistributed, Nonagency, or County Services to Districts goal (Goal 0000, 7100-7199, or 8600-8699). PASSED

SPECIAL-ED-GOAL - (F) - Special Education revenue and expenditure transactions (resources 3300-3405, and 6500-6540, objects 1000-8999) must be coded to a Special Education 5000 goal or to Goal 7110, Nonagency-Educational. This technical review check excludes Early Intervening Services resources 3307, 3309, 3312, 3318, and 3332.

PASSED

GENERAL LEDGER CHECKS

INTERFD-DIR-COST - (F) - Transfers of Direct Costs - Interfund (Object 5750) must net to zero for all funds.

PASSED

INTERFD-INDIRECT - (F) - Transfers of Indirect Costs - Interfund (Object 7350)
must net to zero for all funds.
PASSED

INTERFD-INDIRECT-FN - (F) - Transfers of Indirect Costs - Interfund (Object 7350) must net to zero by function.

PASSED

 ${\tt LCFF-TRANSFER-(F)-LCFF\ Transfers\ (objects\ 8091\ and\ 8099)\ must\ net\ to\ zero,}$ individually. PASSED

INTRAFD-DIR-COST - (F) - Transfers of Direct Costs (Object 5710) must net to zero by fund. $\underline{\text{PASSED}}$

INTRAFD-INDIRECT - (F) - Transfers of Indirect Costs (Object 7310) must net to zero by fund. PASSED

INTRAFD-INDIRECT-FN - (F) - Transfers of Indirect Costs (Object 7310) must net to zero by function.

PASSED

CONTRIB-UNREST-REV - (F) - Contributions from Unrestricted Revenues (Object 8980) must net to zero by fund. PASSED

CONTRIB-RESTR-REV - (F) - Contributions from Restricted Revenues (Object 8990) must net to zero by fund.

PASSED

EPA-CONTRIB - (F) - There should be no contributions (objects 8980-8999) to the Education Protection Account (Resource 1400). PASSED

for year end.

LOTTERY-CONTRIB - (F) - There should be no contributions (objects 8980-8999) to the lottery (resources 1100 and 6300) or from the Lottery: Instructional Materials (Resource 6300).

PASSED

PASS-THRU-REV=EXP - (W) - Pass-through revenues from all sources (objects 8287, 8587, and 8697) should equal transfers of pass-through revenues to other agencies (objects 7211 through 7213, plus 7299 for Resource 3327), by resource.

PASSED

SE-PASS-THRU-REVENUE - (W) - Transfers of special education pass-through revenues are not reported in the general fund for the Administrative Unit of a Special Education Local Plan Area.

PASSED

EXCESS-ASSIGN-REU - (F) - Amounts reported in Other Assignments (Object 9780) and/or Reserve for Economic Uncertainties (REU) (Object 9789) should not create a negative amount in Unassigned/Unappropriated (Object 9790) by fund and resource (for all funds except funds 61 through 95).

PASSED

UNASSIGNED-NEGATIVE - (F) - Unassigned/Unappropriated balance (Object 9790) must be zero or negative, by resource, in all funds except the general fund and funds 61 through 95.

PASSED

UNR-NET-POSITION-NEG - (F) - Unrestricted Net Position (Object 9790), in restricted resources, must be zero or negative, by resource, in funds 61 through 95.

PASSED

RS-NET-POSITION-ZERO - (F) - Restricted Net Position (Object 9797), in unrestricted resources, must be zero, by resource, in funds 61 through 95.

PASSED

EFB-POSITIVE - (W) - Ending balance (Object 979Z) is negative for the following resources. Please explain the cause of the negative balances and your plan to resolve them.

EXCEPTION

FUND RESOURCE

01 7425 -705,335.24

Explanation: The District ensures all resources will result in positive balance

01 \$-505,366.00\$ Explanation:The District ensures all resources will result in positive balance for year end.

Total of negative resource balances for Fund 01 -1,210,701.24

7028 -826,909.00 Explanation: The District ensures all resources will result in positive balance for year end.

 $^{-289,128.00}$ Explanation: The District ensures all resources will result in positive balance for year end.

Total of negative resource balances for Fund 13 -1,116,037.00

OBJ-POSITIVE - (W) - The following objects have a negative balance by

resource, by fund:

EXCEPTION

FUND	RESOURCE	OBJECT	VALUE
01	7425	9790	-705,335.24

Explanation: The District ensures all resources will result in positive balance for year end.

01 7810 9790 -505,366.00

Explanation: The District ensures all resources will result in positive balance for year end.

Explanation: The District ensures all resources will result in positive balance for year end.

Explanation: The District ensures all resources will result in positive balance for year end.

REV-POSITIVE - (W) - Revenue amounts exclusive of contributions (objects 8000-8979) should be positive by resource, by fund.

PASSED

EXP-POSITIVE - (W) - The following expenditure functions have a negative balance by resource, by fund. (NOTE: Functions, including CDE-defined optional functions, are checked individually, except functions 7200-7600 are combined.)

EXCEPTION

 FUND
 RESOURCE
 FUNCTION
 VALUE

 01
 3155
 2150
 -115,116.00

Explanation: The district will update coding for year end.

CEFB-POSITIVE - (F) - Components of Ending Fund Balance/Net Position (objects 9700-9789, 9796, and 9797) must be positive individually by resource, by fund.

PASSED

SUPPLEMENTAL CHECKS

EXPORT CHECKS

FORM01-PROVIDE - (F) - Form 01 (Form 011) must be opened and saved. PASSE

ADA-PROVIDE - (F) - Average Daily Attendance data (Form A) must be provided.

PASSED

CHK-UNBALANCED-A - (W) - Unbalanced and/or incomplete data in any of the forms should be corrected before an official export is completed. PASSED

CHK-UNBALANCED-B - (F) - Unbalanced and/or incomplete data in any of the forms must be corrected before an official export can be completed. PASSED

CHK-DEPENDENCY - (F) - If data have changed that affect other forms, the affected forms must be opened and saved.

PASSED

Checks Completed.

TECHNICAL REVIEW CHECKS UNAUDITED ACTUALS

SACS2022ALL Financial Reporting Software - 2022.2.0 9/8/2022 11:16:24 PM

01-61259-0000000

Unaudited Actuals 2021-22 Unaudited Actuals Technical Review Checks

Oakland Unified Alameda County

Following is a chart of the various types of technical review checks and related requirements:

- F Fatal (Data must be corrected; an explanation is not allowed)
- Informational (If data are not correct, correct the data; if data are correct an explanation is optional, but encouraged)

IMPORT CHECKS

CHECKFUND - (F) - All FUND codes must be valid. PASSED

CHECKRESOURCE - (W) - All RESOURCE codes must be valid. PASSED

CHK-RS-LOCAL-DEFINED - (F) - All locally defined resource codes must roll up to a CDE defined resource code. PASSED

CHECKGOAL - (F) - All GOAL codes must be valid. PASSED

CHECKFUNCTION - (F) - All FUNCTION codes must be valid. PASSED

CHECKOBJECT - (F) - All OBJECT codes must be valid. PASSED

CHK-FUNDxOBJECT - (F) - All FUND and OBJECT account code combinations must be valid. PASSED

CHK-FDxRS7690x8590 - (F) - Funds 19, 57, 63, 66, 67, and 73 with Object 8590, All Other State Revenue, must be used in combination with Resource 7690, STRS-On Behalf Pension Contributions.

PASSED

CHK-FUNDxGOAL - (W) - All FUND and GOAL account code combinations should be valid.

PASSED

CHK-FUNDxFUNCTION-A - (W) - All FUND (funds 01 through 12, 19, 57, 62, and 73) and FUNCTION account code combinations should be valid.

PASSED

CHK-FUNDxFUNCTION-B - (F) - All FUND (all funds except for 01 through 12, 19, 57, 62, and 73) and FUNCTION account code combinations must be valid. PASSED

CHK-RESOURCExOBJECTA - (W) - All RESOURCE and OBJECT (objects 8000 through 9999, except for 9791, 9793, and 9795) account code combinations should be valid.

PASSED

CHK-RESOURCExOBJECTB - (0) - All RESOURCE and OBJECT (objects 9791, 9793, and 9795) account code combinations should be valid. PASSED

CHK-RES6500xOBJ8091 - (F) - There is no activity in Resource 6500 (Special Education) with Object 8091 (LCFF Transfers-Current Year) or 8099 (LCFF/Revenue Limit Transfers-Prior Years).

PASSED

CHK-FUNCTIONxOBJECT - (F) - All FUNCTION and OBJECT account code combinations must be valid. PASSED

CHK-GOALxFUNCTION-A - (F) - Goal and function account code combinations (all goals with expenditure objects 1000-7999 in functions 1000-1999 and 4000-5999) must be valid. NOTE: Functions not included in the GOALxFUNCTION table (0000, 2000-3999, 6000-6999, 7100-7199, 7210, 8000-8999) are not checked and will pass the TRC.

CHK-GOALxFUNCTION-B - (F) - General administration costs (functions 7200-7999, except 7210) must be direct-charged to an Undistributed, Nonagency, or County Services to Districts goal (Goal 0000, 7100-7199, or 8600-8699). PASSED

SPECIAL-ED-GOAL - (F) - Special Education revenue and expenditure transactions (resources 3300-3405, and 6500-6540, objects 1000-8999) must be coded to a Special Education 5000 goal or to Goal 7110, Nonagency-Educational. This technical review check excludes Early Intervening Services resources 3307, 3309, 3312, 3318, and 3332.

PASSED

BALANCE-FDxRS - (F) - Adjusted Beginning Fund Balance plus Revenues minus Expenditures minus Assets minus Deferred Outflows of Resources plus Liabilities plus Deferred Inflows of Resources, must total zero by fund and resource.

PASSED

PY-EFB=CY-BFB - (F) - Prior year ending fund balance (preloaded from last year's unaudited actuals submission) must equal current year beginning fund balance (Object 9791).

PASSED

PY-EFB=CY-BFB-RES - (F) - Prior year ending balance (preloaded from last year's unaudited actuals submission) must equal current year beginning balance (Object 9791), by fund and resource.

PASSED

GENERAL LEDGER CHECKS

INTERFD-DIR-COST - (F) - Transfers of Direct Costs - Interfund (Object 5750) must net to zero for all funds.

PASSED

INTERFD-INDIRECT - (F) - Transfers of Indirect Costs - Interfund (Object 7350) must net to zero for all funds.

PASSED

INTERFD-INDIRECT-FN - (F) - Transfers of Indirect Costs - Interfund (Object 7350) must net to zero by function.

PASSED

INTERFD-IN-OUT - (F) - Interfund Transfers In (objects 8910-8929) must equal Interfund Transfers Out (objects 7610-7629). PASSED

DUE-FROM=DUE-TO - (F) - Due from Other Funds (Object 9310) must equal Due to Other Funds (Object 9610). PASSED

LCFF-TRANSFER - (F) - LCFF Transfers (objects 8091 and 8099) must net to zero, individually. $\underline{\text{PASSED}}$

INTRAFD-DIR-COST - (F) - Transfers of Direct Costs (Object 5710) must net to

zero by fund. PASSED

INTRAFD-INDIRECT-FN - (F) - Transfers of Indirect Costs (Object 7310) must net to zero by function. PASSED

CONTRIB-UNREST-REV - (F) - Contributions from Unrestricted Revenues (Object 8980) must net to zero by fund. PASSED

CONTRIB-RESTR-REV - (F) - Contributions from Restricted Revenues (Object 8990) must net to zero by fund.

PASSED

EPA-CONTRIB - (F) - There should be no contributions (objects 8980-8999) to the Education Protection Account (Resource 1400).

PASSED

LOTTERY-CONTRIB - (F) - There should be no contributions (objects 8980-8999) to the lottery (resources 1100 and 6300) or from the Lottery: Instructional Materials (Resource 6300).

PASSED

PASS-THRU-REV=EXP - (W) - Pass-through revenues from all sources (objects 8287, 8587, and 8697) should equal transfers of pass-through revenues to other agencies (objects 7211 through 7213, plus 7299 for Resource 3327), by resource.

PASSED

SE-PASS-THRU-REVENUE - (W) - Transfers of special education pass-through revenues are not reported in the general fund for the Administrative Unit of a Special Education Local Plan Area.

PASSED

CEFB=FD-EQUITY - (F) - Components of Ending Fund Balance/Net Position (objects 9710-9790, 9796, and 9797) must agree with Fund Equity (Assets [objects 9100-9489] plus Deferred Outflows of Resources [objects 9490-9499] minus Liabilities [objects 9500-9689] minus Deferred Inflows of Resources [objects 9690-9699]).

PASSED

EXCESS-ASSIGN-REU - (F) - Amounts reported in Other Assignments (Object 9780) and/or Reserve for Economic Uncertainties (REU) (Object 9789) should not create a negative amount in Unassigned/Unappropriated (Object 9790) by fund and resource (for all funds except funds 61 through 95).

PASSED

UNASSIGNED-NEGATIVE - (F) - Unassigned/Unappropriated balance (Object 9790) must be zero or negative, by resource, in all funds except the general fund and funds 61 through 95.

PASSED

UNR-NET-POSITION-NEG - (F) - Unrestricted Net Position (Object 9790), in restricted resources, must be zero or negative, by resource, in funds 61 through 95.

PASSED

RS-NET-POSITION-ZERO - (F) - Restricted Net Position (Object 9797), in unrestricted resources, must be zero, by resource, in funds 61 through 95.

PASSED

OBJ-POSITIVE - (W) - The following objects have a negative balance by resource, by fund: EXCEPTION

FUND	RESOURCE	OBJECT	VALUE
35	9010	8699	-1,000.00

Explanation: Reissuance of stale warrants.

REV-POSITIVE - (W) - In the following resources, total revenues exclusive of contributions (objects 8000-8979) are negative, by fund: EXCEPTION

FUND	RESOURCE	VALUE
35	9010	-1,000.00

Explanation: Resissuance of stale warrants.

EXP-POSITIVE - (W) - Expenditure amounts (objects 1000-7999) should be positive by function, resource, and fund.

PASSED

AR-AP-POSITIVE - (F) - Accounts Receivable (Object 9200), Due from Other Funds (Object 9310), Accounts Payable (Object 9500), and Due to Other Funds (Object 9610) should have a positive balance by resource, by fund.

PASSED

CEFB-POSITIVE - (F) - Components of Ending Fund Balance/Net Position (objects 9700-9789, 9796, and 9797) must be positive individually by resource, by fund.

PASSED

CONSOLIDATED-ADM-BAL - (F) - Net expenditures and assets minus liabilities must equal zero for Resource 3155, ESEA (ESSA): Consolidated Administrative Funds.

PASSED

NET-INV-CAP-ASSETS - (W) - If capital asset amounts are imported/keyed, objects 9400-9489, (Capital Assets) in funds 61-95, then an amount should be recorded for Object 9796 (Net Investment in Capital Assets) within the same fund.

PASSED

SUPPLEMENTAL CHECKS

ESMOE-ADA - (F) - If Form ESMOE is completed, ADA must be reported in Section II, Line A. PASSED

ASSET-IMPORT - (F) - If capital asset amounts are imported/keyed (Function 8500, Facilities Acquisition and Construction, or objects 6XXX, Capital Outlay; or objects 9400-9489, Capital Assets, in funds 61-67), then capital asset supplemental data (Form ASSET) must be provided.

PASSED

DEBT-IMPORT - (F) - If long-term debt amounts are imported/keyed, the long-term debt supplemental data (Form DEBT) must be provided. PASSED

LOT-IMPORT - (F) - If lottery amounts are imported in resources 1100 and/or 6300, then the Lottery Report, Form L, must be completed and saved. PASSED

LOT-CONTRIB-IMPORT-A - (F) - If State Lottery revenue (Resource 1100) is contributed to other resources (Object 8980), supplemental data for those contributions must be entered in Form L.

PASSED

LOT-CONTRIB-IMPORT-B - (W) - If State Lottery revenue (Resource 1100) is contributed to other resources (Object 8980), supplemental expenditure data

for those contributions should be entered in Form L.

PASSED

CURRENT-CALC-EXP - (O) - The Percent of Current Cost of Education Expended for Classroom Compensation (Line 15 in Form CEA) must equal or exceed 60% for elementary, 55% for unified, and 50% for high school districts under EC Section 41372, unless the district is exempt pursuant to EC Section 41374.

PASSED

IC-ADMIN-PLANT-SVCS - (W) - Percentage of plant services costs attributable to general administration should not be zero or exceed 25%. PASSED

IC-PCT - (W) - The straight indirect cost percentage before the carry-forward adjustment (Form ICR, Part III, Line C) is between 2% and 9%. PASSED

IC-POSITIVE - (W) - The indirect cost rate after the carry-forward adjustment (Form ICR, Part III, Line D) should be positive. PASSED

IC-ADMIN-NOT-ZERO - (F) - Other General Administration costs (Part III, Line A1) in Form ICR should not be zero. PASSED

IC-BD-SUPT-NOT-ZERO - (W) - Board and Superintendent costs (Part III, Line B7)
in Form ICR should not be zero.
PASSED

IC-BD-SUPT-VS-ADMIN - (W) - In Form ICR, the ratio of Board and Superintendent costs (Part III, Line B7) to Other General Administration costs (Part III, Line A1) should not be less than 5%.

PASSED

IC-EXCEEDS-LEA-RATE - (W) - The indirect cost rate used in one or more programs (Form ICR, Exhibit A - Rate Used) should not exceed the LEA's approved indirect cost rate.

PASSED

PCRAF-UNDISTRIBUTED - (F) - Allocation factors must be entered in Form PCRAF for support functions with costs in undistributed goals (goals 0000 and 9000).

PASSED

PCR-ALLOC-NO-DIRECT - (W) - In forms PCR/PCRAF, costs should normally only be allocated to goals that have direct costs. PASSED

PCR-GF-EXPENDITURES - (F) - Total Costs by Program in Form PCR, Column 6 should agree with total expenditures (objects 1000-7999) in funds 01, 09, and 62.

PASSED

ASSET-PY-BAL - (F) - If capital asset ending balances were included in the prior year unaudited actuals, the Schedule of Capital Assets (Form ASSET) must be provided.

PASSED

DEBT-ACTIVITY - (0) - If long-term debt exists, there should be activity entered in the Schedule of Long-Term Liabilities (Form DEBT) for each type of debt.

PASSED

DEBT-POSITIVE - (F) - In Form DEBT, long-term liability ending balances must be positive. \underline{PASSED}

DEBT-PY-BAL - (F) - If long-term liability ending balances were included in the prior year unaudited actuals data, the Schedule of Long-Term Liabilities (Form DEBT) must be provided.

PASSED

EXPORT CHECKS

FORM01-PROVIDE - (F) - Form 01 (Form 011) must be opened and saved. PASSED

UNAUDIT-CERT-PROVIDE - (F) - Unaudited Actual Certification (Form CA) must be provided. PASSED

ADA-PROVIDE - (F) - Average Daily Attendance data (Form A) must be provided.

PASSED

CEA-PROVIDE - (F) - Current Expense Formula/Minimum Classroom Compensation data (Form CEA) must be provided. PASSED

GANN-PROVIDE - (F) - Appropriations Limit Calculations supplemental data (Form GANN) must be provided. PASSED

CHK-UNBALANCED-A - (W) - Unbalanced and/or incomplete data in any of the forms should be corrected before an official export is completed. PASSED

CHK-UNBALANCED-B - (F) - Unbalanced and/or incomplete data in any of the forms must be corrected before an official export can be completed. PASSED

CHK-DEPENDENCY - (F) - If data have changed that affect other forms, the affected forms must be opened and saved. PASSED

Checks Completed.

UNAUDITED ACTUALS 2021-2022 FISCAL YEAR

POWERPOINT PRESENTATION



2021-22 Unaudited Actuals Report



Presented by: Lisa Grant-Dawson, Chief Business Officer
DeCarlos Kaigler, Chief Financial Officer

Board of Education Meeting September 14, 2022

www.ousd.org









Unaudited Actuals Report











2021-22 Unaudited Actuals Outline

- I. Overview & Summary of Assumptions
- II. Unaudited Actuals Comparison to Third Interim Projections
 - A. Unrestricted General Fund Summary & Detail
 - B. Restricted General Fund Summary & Detail
 - C. General and Ancillary Fund Summary
- III. Cash Flow, Staffing, Revised 45 Day Projection
 - A. Cash Flow
 - B. Final Staffing Update
 - C. LCFF 45 Day Revision V2
- **IV. Next Steps**













I. Overview & Summary of Assumptions











Overview of District Financial Accountability

- California school districts are accountable to the State (through the County) for use of funds provided by the state and federal government.
- The process of accountability is prescribed by state law which includes district officials ensuring that the district is able to meet its financial commitments each year and into the future.

Budget Adoption - By July 1

Projected results for the following fiscal year (July 1 - June 30) | Ed Code §42127

Unaudited Actuals - By Sept 15th

Actual full year results for prior year (July 1 - June 30) | Ed Code §42100

First Interim - By December 15

Updated projections as of October 31st | *Ed Code* §42130 & §42131

Second Interim - By March 15

Updated projections as of January 31st | *Ed Code §42130* & *§42131*

Third Interim - By June 1

Updated projections as of April 30th | *Ed Code §42130 & §42131* [Required if 2nd Interim is qualified or negative]











Unaudited Actuals - Key Assumptions

'v								
OUSD 2021-25 Budget Assump	tions - /	Adopted Bu	dget Revised f	for 45-Day				
		2022-23 May	2022-23	2022-23 45 Day				
Year	2021-22	Revise	Adopted Budget	Adopted Budget	2023-24	2024-25		
Cost of Living Adjustment (COLA)	5.07%	6.56%	6.56%	6.56%	5.38%	4.02%		
Statutory COLA	1.70%							
Compounded COLA (Special Education and Community Colleges Only	4.05%		6.28%	6.28%				
Additional LCFF Investment ****						.		
			10.4% (K-3)/2.6%	10.4% (K-3)/2.6%				
Grade Span Adjustment Factors			(9-12)	(9-12)				
Enrollment	33,457	33,208	33,208	33,208	33,058	33,058		
Attendance Used for Funding (Highest Year or Average)	33,911			33,700	33,682	33,624		
Attendance (ADA)	33,911	30,225	30,225	30,225	29,753	29,753		
Enrollment to ADA % *	101%	91%	91%	91%	90%	90%		
Unduplicated Pupil Count	77.40%	78.53%	78.53%	78.53%	80.46%	81.43%		
Salary and Negotiated Increases Adjusted - OEA	2.5%	\$1000/Cell	\$1000/Cell	\$1000/Cell		.		
Salary and Negotiated Increases BCTC, UAOS, TEAMSTERS, MgtConf		6.00%	6.00%	6.00%				
Salary and Negotiated Increases - SEIU		6.00%	6.00%	6.00%	2.25%			
Step & Column 4*	1.30%	2.00%	2.00%	2.00%	2.0%	2.0%		
Health Benefit Assumptions **		11.00%	11.00%	11.00%	8.5%	3.0%		
Mandatories & Benefits - Certificated	5.63%	5.63%	5.63%	5.63%	5.03%	5.03%		
Mandatories & Benefits - Classified	11.83%	11.83%	11.83%	11.83%	11.23%	11.23%		
State Teachers Retirement System	16.92%	19.10%	19.10%	19.10%	19.10%	19.10%		
California Public Retirement System	22.91%	25.37%	25.37%	25.37%	25.20%	24.60%		
Total Mandatories & Benefits Certificated	22.55%	24.73%	24.73%	24.73%	24.13%	24.13%		
Total Mandatories & Benefits Classified	34.74%	37.20%	37.20%	37.20%	36.43%	35.83%		

* Note: 2021-22 The District is using the higher of its current or prior year ADA as provided by Education CDE 42238.05, which is currently 2019-20 at 33,911. In 2022-23, the Enrollment is projected as shown on the chart, but the actual ADA projection at 90% is 29.752. The District is using the higher ADA from 2021-22.

www.d

^{** 2022-23} Projected Increase for Kaiser which is the primary benefit selection for the majority of employees. 2023-24 Rate Adjusted at Third Interim *** Adjusted for 2022-23 and 2023-24 since Governor's January Proposal - At First Interim was 2.48% and 3.11%

^{4*} Rate adjusted to 2% due to higher trend and subsequent review.

^{****} Additional LCFF Investment, NOT statutory COLA EC 42238.02(d)(5)

Last Year we shared...An Overview & **Summary of Assumptions**

- 2020-21 Unaudited Actuals Review
 - Unrestricted projections and program/account management was significantly tighter – BIG WINS and KUDOS
 - 2019-20 Unaudited Actuals
 - \$4.6M **over** projections 16% Swing Variance
 - 2020-21 Unaudited Actuals
 - \$10.6M under projection 17.6% Swing Variance
 - Includes ~\$6.7M in planned, but unbudgeted vacation liability payout using Cost **Avoidance**
 - Absent this liability payment 4.6% Swing Variance
 - Form Debt Vacation liability reduced from \$13.2M to \$6.6M!









2021-22 Analysis of Year End Projections

- 2021-22 Unrestricted Unaudited Actuals Ending Fund Balance 20% positive swing variance From Third Interim
 - \$10.6M over projection Includes \$10M in AB1840 Revenue received, budgeted in 2022-23 as the resources had not been received by budget adoption.
 - \$5.7M Audit Adjustment
 - \$4.7M Debt Service (State Loan) Booked in 2020-21 for 2021-22
 - \$956K for Fair Value Adjustment
 - Absent this additional revenue and audit adjustment .02% Swing Variance
 - Within 5% is Excellent
 - Within 10% is Good
 - Form Debt Vacation liability is CURRENT and STABLE at \$6.7M!









Growth in the Base General Fund

 One of our key goals has been to re-establish the Base Unrestricted General Fund, identified as Resource 0000. Significant progress has been made to achieve this goal over the last three years.

Oakland Unified School District 2021-22 UnAudited Actuals Components of Ending Fund Balance						
Fund	01 General Fund					
Sum of Revised	Resource Type			Historical E	Base	Balances
Resource Code	▼ Unrestricted	Restricted	Grand Total	2019-20		2020-21
0000 General Purpose-unrestricted	\$47,668,251		\$47,668,251	\$ (5,990,407)	\$	10,242,484
0002 Unrestricted Supplemental	-\$1,842,492	2	-\$1,842,492			
0003 Unrestricted Concentration	-\$503,785	5	-\$503,785			
0004 Central Concentration	-\$12,784,348	}	-\$12,784,348			
0005 Central Supplemental	\$16,975,353	3	\$16,975,353			
0006 S&C Carryover	\$17,057,451		\$17,057,451			
0040 Unrest AB1840	\$8,709,363	}	\$8,709,363			
0060 Stale Dated Warrants	\$0)	\$0			
0070 Civic Center Rent	-\$62,967	,	-\$62,967			
0071 Facilitron Rent	\$368,852)	\$368,852			
0095 Charter School Admin Office	-\$122,247	,	-\$122,247			
0720 Unrestricted Transportation	\$200,000)	\$200,000			
1100 State Lottery	\$0)	\$0			













II. UnAudited **Actuals** Comparison to Third Interim **Projection**











Unaudited Actuals - Fund Balance Summary

2021-22 UnAudited Actuals Fund Balance Summary

Ν.	
I 🔨	
ムて	
- 0	

	Unrestricted	Restricte	d	Total Fund
A. Revenues				
5) Total Revenues	\$ 434,506,694	\$ 310,383,4	417 \$	744,890,110
B. Expenditures				
9) Total Expenditures	\$ 321,832,167	\$ 376,546,9	928 \$	698,379,095
C. Excess (Deficiency) of Revenues Over Expenditures	\$ 112,674,527	\$ (66,163,	511) \$	46,511,015
D. Other Financing Sources/Uses				
4) Total, Other Financing Sources/Uses	\$ (86,177,864)	\$ 80,757,	390 \$	(5,420,474)
E. Net Increase (Decrease) in Fund Balance (C+D4)	\$ 26,496,662	\$ 14,593,8	379 \$	41,090,541
F. Fund Balance, Reserves				
1) Beginning Fund Balance				
a) Adjusted Beginning Balance (F1c + F1d)	\$ 66,128,212	\$ 52,923,	122 \$	119,051,334
b) Restricted		\$	-	
2) Ending Balance, June 30 (E + F1e)	\$ 92,624,874	\$ 67,517,0	001 \$	160,141,876
Restricted Reserve		\$ 67,517,0	001	
Other Assignments	35,642,122			
Reserve for Economic Uncertainty	20,789,411			
Unassigned Unappropriated	\$ 36,193,341	\$	(0) \$	36,043,341











Unaudited Actuals - Net Changes since the last Third Interim ever for OUSD

2021-22 Unrestricted UnAudited Actuals Fund Balance Summary

			ı	UnAudited			Percent
	T	nird Interim		Actuals		Variance	Change
A. Revenues							
5) Total Revenues	\$	425,734,694	\$	434,506,694	\$	8,772,000	2.06%
B. Expenditures							
9) Total Expenditures	\$	314,646,003	\$	321,832,167	\$	7,186,164	2.28%
C. Excess (Deficiency) of Revenues Over Expenditures	\$	111,088,691	\$	112,674,527	\$	1,585,836	1.43%
D. Other Financing Sources/Uses							
4) Total, Other Financing Sources/Uses	\$	(94,580,038)	\$	(86,177,864)	\$	8,402,174	-8.88%
E. Net Increase (Decrease) in Fund Balance (C+D4)	\$	16,508,653	\$	26,496,662	\$	9,988,009	60.50%
F. Fund Balance, Reserves							
1) Beginning Fund Balance							
a) Adjusted Beginning Balance (F1c + F1d)	\$	60,443,969	\$	66,128,212	\$	5,684,243	
b) Restricted			\$	-			
2) Ending Balance, June 30 (E + F1e)	\$	76,952,622	\$	92,624,874	\$	15,672,252	20.37%
Restricted Reserve	ć		Ś				
	\$	-	Ş	-		46 400 044	
Other Assignments	\$	19,219,078		35,642,122	- 1	16,423,044	
Reserve for Economic Uncertainty	\$	23,351,202		,	Ş	(2,561,790)	
Unassigned Unappropriated	\$	34,382,342	\$	36,193,341	\$	1,810,999	5.27%

Unrestricted Fund Balance Designations

- The Unrestricted General Fund has several resources and balances that are designated and reserved along with the reserved for economic uncertainty.
- FORM 01 F.2.d

Γ			2021-22 Unaudited Actuals		
Description	Resource Codes	Object Codes	Unrestricted (A)	Restricted (B)	Total Fund col. A + B (C)
2) Ending Balance, June 30 (E + F1e)			92,624,874.38	67,517,001.42	160,141,875.80
Components of Ending Fund Balance a) Nonspendable Revolving Cash		9711	150.000.00	0.00	450,000,00
Revolving Cash		9/11	150,000.00	0.00	150,000.00
Stores		9712	0.00	0.00	0.00
Prepaid Items		9713	0.00	0.00	0.00
All Others		9719	0.00	0.00	0.00
b) Restricted		9740	0.00	67,517,001.42	67,517,001.42
c) Committed Stabilization Arrangements		9750	0.00	0.00	0.00
Other Commitments		9760	0.00	0.00	0.00
d) Assigned					
Other Assignments		9780	35,642,121.63	0.00	35,642,121.63
Resource 0040 Enrollment Stabilizat	0000	9780	3,000,000.00		3,000,000.00
Measure G1 2017-18 Contribution	0000	9780	4,994,715.00		4,994,715.00
Resource 0006 S & C Carryover	0000	9780	17,057,450.71		17,057,450.71
Resource 9960 Stale Dated Warrant:	0000	9780	581,955.92		581,955.92
Resource 0041 AB1840	0000	9780	10,008,000.00		10,008,000.00
Resource 0006 S & C Carryover	0000	9780			
Resource 0040 Enrollment Stabilizat	0000	9780			
Resource 0041 AB1840 Final Allocat	0000	9780			
Measure G 2017-18 Contribution	0000	9780			
e) Unassigned/Unappropriated					
Reserve for Economic Uncertainties		9789	20,789,411.25	0.00	20,789,411.25
Unassigned/Unappropriated Amount		9790	36,043,341.50	0.00	36,043,341.50







Summary of 2021-22 Unrestricted General Fund Unaudited Actuals (\$Millions)

The District's Unrestricted General Fund Final Fund Balance

	Unaudited Actuals
Beginning Fund Balance	60.4
Ending Fund Balance	86.9

The District's Unrestricted General Fund Actual Revenues and Expenses

	Unaudited Actuals
Revenues	425.7
Expenditures	321.8
Net Contributions/Transfers	- (86.2)
Net Increase (Decrease)	26.5

At Unaudited Actuals, we ended the year with an **increase** in the Unrestricted General Fund Balance of \$10M since Third Interim.









Material Changes in Unrestricted General Fund Projections since Third Interim

Revenues (Unrestricted)

- 1. \$2M Decrease 309 ADA loss of revenue due to Drop in teacher sick day and on 4/28 (Waiver not eligible) and infestation at Esperanza Elementary and K.D.A. school. Due to new legislation at Budget Adoption, the District expects this loss to be offset as ADA will remain at 33,911; though not reflected in actuals for revenue generated at 33,878. Expect adjustment at 2022-23 P-1
- 2. \$10M Increase District final AB1840 \$10M allocation posted in Other State Revenue. Timing Difference as it was budgeted as 2022-23 revenue.

Expenditures (Unrestricted)

- 1. \$3M Increase in actual cost of Certificated Teacher Salaries, Object 1105
- **\$3M Increase** in Classified Salaries due
 - → Object 2205 Custodial vacation hours payment from June 2021 deferred by AFSCME via MOU of \$1.6M
 - → Object 2225 Unbudgeted or increase in overtime
 - Office of equity \$87K Translation Services
 - Oakland Athletics League \$80K
 - Custodial \$420K
 - → Custodial Substitute Expense Increase of \$250K











Material Changes in Unrestricted General Fund Projections since Third Interim

- 1. \$1.5M Decrease in Books and Supplies
 - → Object 4310 School Office Supplies lower by \$200K
 - → Object 4318 Central Office Supplies lower by \$80K
- **2. \$.8M Increase** in Other Services and Operating Expenditures
 - → Final Utility Costs higher than budgeted \$3.2M
 - Object 5515 Disposal Services \$600K
 - PGE \$2.2M
 - Water \$500K
 - Telephone \$500K
 - → Utility Cost Increases offset by
 - Object 5825 Consultants lower by \$1M
 - Object 5826 Professional Services lower by \$500K
 - Object 5846 Licensing Agreements \$600K
 - Contra Accounts for Custodial Services \$400K











Material Changes in Unrestricted General Fund Projections since Third Interim

- **1. \$2.4M** Decrease in Transfers of Indirect Cost
 - → This occurs due to less expenditures to charge indirect cost to in restricted programs
- 2. \$8.7M Decrease in Contribution budget from Third Interim
 - → \$4M less in expenditures to Special Education
 - → \$4M more in revenue from Community Redevelopment Funds
 - **NOTE:** The Community Redevelopment funds totaled \$16M, where \$12M is budgeted. This means the District continues to "live" off of these resources and must make adjustments over time to sustain its expenses without this resource and allow this resource to be used for other purposes.
 - This same instance exists for the Measure G1 allocation of \$5M used to fund historical raises. Coupled with the COmmunity Redevelopment funds, \$21.1M in expenditures is offset by these resources. Measure G1 expires 2029

Analyzing Changes as of Unaudited Actuals supports review of the current and future budget year and the reasonableness of budget assumptions.











Summary of 2021-22 Restricted General Fund Projections at Unaudited Actuals (\$Millions)

How is the District's Restricted General Fund Financial Position Projected to Change?

	Unaudited Actuals		
Beginning Fund Balance	52.8		
Ending Fund Balance	67.5		

Why is District's Restricted General Fund Financial Position Projected to Change?

	Unaudited Actuals
Revenues	310.4
Expenditures	376.6
Net Contributions/Transfers	80.8
Net Increase (Decrease)	14.6

At Unaudited Actuals, ended the year with a decrease in the Restricted General Fund Balance of \$66M since Third Interim due to lower spending than budgeted.









Unaudited Actuals - Net Changes since Third Interim

2021-22 Restricted UnAudited Actuals Fund Balance Summary

	_			UnAudited			Percent
	Т	hird Interim		Actuals		Variance	Change
A. Revenues							
5) Total Revenues	\$	460,063,262	\$	310,383,417	\$	(149,679,845)	-32.53%
B. Expenditures							
9) Total Expenditures	\$	468,847,176	\$	376,546,928	\$	(92,300,248)	-19.69%
C. Excess (Deficiency) of Revenues Over Expenditures	\$	(8,783,914)	\$	(66,163,511)	\$	(57,379,597)	653.23%
D. Other Financing Sources/Uses							
4) Total, Other Financing Sources/Uses	\$	89,460,249	\$	80,757,390	\$	(8,702,859)	-9.73%
E. Net Increase (Decrease) in Fund Balance (C +D4)	\$	80,676,335	\$	14,593,879	\$	(66,082,456)	-81.91%
F. Fund Balance, Reserves							
1) Beginning Fund Balance							
a) Adjusted Beginning Balance (F1c + F1d)	\$	52,529,552	\$	52,923,122	\$	393,570	
b) Restricted			\$	-			
2) Ending Balance, June 30 (E + F1e)	\$	133,205,887	\$	67,517,001	\$	(65,688,886)	-49.31%
Restricted Reserve	\$	133,205,887	Ś	67,517,001			
Other Assignments	\$	-	*	0	Ś	_	
Reserve for Economic Uncertainty	\$	_		0	Ś	_	
Unassigned Unappropriated	\$	0	\$	_	\$	(0)	-100.00%









Material Changes in Restricted General Fund Projections since Third Interim

During Budget and Interim, Revenues and Expenditures are projected to be 100% Spent, but most restricted revenues are deferred revenues, meaning, at UnAudited, you report what you spent so revenues match expenditures. The remaining revenue available from the award is DEFERRED until the next year to spend.

Revenues (Restricted)

- 1. \$150M lower than Third Interim Budget
 - → Resource 3305 IDEA Part B \$1.9M Lower
 - → Resource 3212 ESSER II \$25M lower in revenue earned (Reimbursable program) due to reduced spending.
 - → Resource 3213 ESSER III \$74.6M lower in revenue earned (Reimbursable program) due to reduced spending.
 - → Resource 4124 21st Century \$1.3M lower
 - → Resource 3214 ESSER III Learning Loss \$25.6M unspent and deferred to 2022-23
 - → Resource 7425 Expanded Learning Opportunity Grant \$10M lower and deferred to 2022-23

Expenditures

- 1. \$92.3M higher than Second Interim Budget
 - → Certificated Teacher Salaries lower than \$21M
 - Object 1105 Teacher Salaries \$8M
 - Resource 3212 ESSER II \$8M
 - Resource 6500 Special Ed \$2.2M
 - Resource 9334 Measure G \$2.2M











Material Changes in Restricted General Fund Projections since Third Interim (Cont.)

Expenditures (Restricted)

- → Object 1119 Teacher On Special Assignment \$.6M
- → Object 1120 Teacher Salary Stipend \$11M Lower
 - Resource 3212 ESSER II \$700K
 - Resource 3213 ESSER III \$4.5M
 - Resource 7425 Expanded Learning Opportunity Grant \$5.3M
- → Object 1150 Teacher Substitutes
 - \$200K
- → Object 1205 Pupil Support Salaries
 - \$700Lower
- → Object 1320 Supv & Admin Salary Stipends
 - \$400K
- 1. Classified Salaries Lower by \$2.8M
 - → Object 2105 Instructional Aid Salaries Higher, Resource 3310 Special Ed IDEA \$.8M
 - → Object 2120 Instructional Aid Stipends Higher, Resource 6500 Special Ed \$.4M
 - → Object 2205 Classified Support Salaires lower by \$600K











Material Changes in Restricted General Fund Projections since Third Interim (Cont.)

Expenditures (Restricted)

- → Object 2225 Classified Support Overtime Lower, \$400K
- → Object 2320 Supervisor & Admin Salaries Lower, ESSER II \$400K
- → Object 2405 Clerical Salaries Lower, \$700K
- → Object 2928 Other Classified Hourly Lower, \$600K
- Benefits Lower \$7.8M
- Books & Supplies Lower by \$33.2M
 - → Object 4100 Textbooks \$800K
 - → Object 4300 Materials & Supplies higher \$450K
 - → Object 4310 School Office Supplies \$5M
 - → Object 4318 Central Office Supplies \$1.3M
 - → Object 4391 Prior Year Carryover \$14M
 - → Object 4399 Unallocated \$10M
 - → Object 4420 Computer \$800K











Material Changes in Restricted General Fund Projections since Third Interim (Cont.)

Expenditures (Restricted)

- Other Services and Operating Expenditures Lower by \$25.4K
 - → Object 5100 Subagreements for Services \$3M
 - → Object 5824 Non Public Agency Contracts \$4.3M
 - → Object 5825 Consultants \$15M
 - → Object 5826 Professional Contracted Services \$800K
 - → Object 5830 Contracted Services \$500K
 - → Object 5846 Licensing Agreements \$300K
 - → Object 5865 Payments to Parents in Lieu \$900K











General and Ancillary Fund Summary

2021-22 UnAudited Actuals S	Sum	mary of Revenue	e, E	xpenditures, a	nd I	Fund Balance		
					Beg	2021-22 ginning Fund Balance +	Uni	2021-22 Audited Actuals
Fund/SACS Form		Revenues	E	xpenditures	A	djustments	Ending Balance	
Fund 01 - General Fund - Unrestricted	\$	434,506,694	\$	408,010,031	\$	66,128,212	\$	92,624,874
Fund 01 - General Fund - Restricted	\$	391,305,891	\$	376,712,012	\$	52,923,122	\$	67,517,001
Fund 11 - Adult Education		2,914,564.69		3,198,485.45	\$	1,610,076	\$	1,326,155
Fund 12 - Child Development		17,411,005.36	1	16,241,617.92	\$	2,856,841	\$	4,026,228
Fund 13 - Student Nutrition		23,701,194.71	2	22,073,536.69	\$	27,652,133	\$	29,279,791
Fund 14 - Deferred Maintenance		5,039,005.66		912,733.14	\$	2,342,001	\$	6,468,274
Fund 21 - Building Fund		187,777,292.61	:	30,304,454.25	\$	74,982,193	\$	232,455,031
Fund 25 - Capital Facilities Fund		6,743,263.21		76,525.53	\$	10,819,592	\$	17,486,330
Fund 35 - County Schools Facility Fund		4,146,202.40		2,265,383.97	\$	10,093,876	\$	11,974,694
Fund 40 - Special Reserve Fund for Capital Outlay		55,845.87		43,644.43	\$	735,481	\$	747,682
Fund 51 - Bond Interest and Redemption Fund		255,660,566.48	23	39,055,678.93	\$	114,563,540	\$	131,168,428
Fund 67 - Self Insurance Fund		18,359,538.56	2	22,812,371.45	\$	24,356,772	\$	19,903,939
Total All Ancillary Funds	\$	1,347,621,064	\$1	1,121,706,475	\$	389,063,839	\$	614,978,428











III. Cash Flow, Staffing Updates, & **Revised 45 Day LCFF** Projection











Unaudited Actuals Cash Flow

General Fund Beginning Cash July 1, 2021

\$104,083,405

General Fund Ending Cash Projection June 30, 2022

- \$83,870,282 Second Interim
- \$176,202,423 Third Interim

General Fund Unaudited Actual Cash as of June 30, 2022

- \$132,904,241
 - It was expected that cash flow would be lower than projected due to reduced spending in restricted resources, which impacts the recognition of revenue for deferred programs



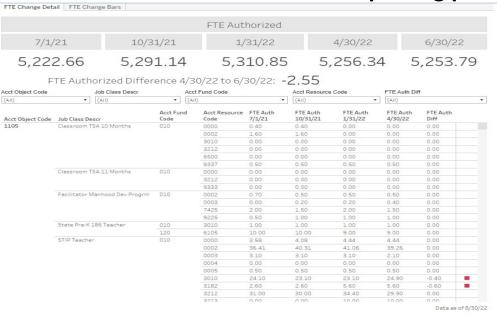




Unaudited Actuals Staffing Changes

As part of the Corrective Action for the District, a Dashboard has been developed to reflect the net changes in FTE between each financial reporting period.

Dashboard Link













LCFF Calculator Update

- The 45 Day Budget Revision Presentation was presented with a preliminary estimate of our change in LCFF Revenue as a result of the state budget.
- Our estimate has changed from the 45 Day Revision from \$454M to \$463M for the 2022-23 Fiscal Year.
 - ADA Projection Changes
 - TK Revenue (previously not modeled)
 - 2021-22 ADA is also projected to change due to the ADA relief provision in the Budget Trailer Bill
- The final proposed changes will be reflected at First Interim
- The LCFF Calculator is included in this report packet.









45 Day Budget - Revised LCFF Calculator

Oakland Unified (61259) - FY 2012-23 LCFF Revenue updated with Latest C	v.23.2				8/18/2022		CY
LOCAL CONTROL FUNDING FORMULA							2022-23
LCFF ENTITLEMENT CALCULATION							
	cc	& AJC		Base Grant	Undup	licated	
	Augm	<u>entati</u>	ion	<u>Proration</u>	Pupil Pe	rcentage	
Calculation Factors	12	2.84%		0.00%	77.49%	77.49%	
	ADA		Base	Grade Span	Supplemental	Concentration	Total
Grades TK-3	12,331.17	\$	9,132	\$ 950	\$ 1,563	\$ 1,474	\$ 161,764,549
Grades 4-6	7,967.19		9,270		1,437	1,355	96,098,649
Grades 7-8	4,462.12		9,544		1,479	1,395	55,412,029
Grades 9-12	8,939.70		11,061	288	1,759	1,659	132,011,848
Subtract Necessary Small School ADA and Funding	-		-	-			-
Total Base, Supplemental, and Concentration Grant		\$ 32	7,932,590	\$14,289,245	\$ 53,037,540	\$ 50,027,700	\$ 445,287,075
NSS Allowance			-				-
TOTAL BASE	33,700.18	\$ 32	7,932,590	\$14,289,245	\$ 53,037,540	\$ 50,027,700	\$ 445,287,075
ADD ONS:							
Targeted Instructional Improvement Block Grant							\$10,094,682
Home-to-School Transportation (COLA added commencing 2023-24)							5,724,962
Small School District Bus Replacement Program (COLA added commencing 2023-24)							-
Transitional Kindergarten (Commencing 2022-23)							1,898,775
ECONOMIC RECOVERY TARGET PAYMENT							_
LCFF ENTITLEMENT							\$ 463,005,494











NEXT STEPS

- Board Approval of the 2021-22 Unaudited Actuals
- Unaudited Actuals has been submitted to the Alameda County Office of Education (ACOE) by September 15, 2022
- Distribution of Unaudited Actuals to Auditors, Financial Advisors, Bond Reporting Agencies
- Post Mortem on 2021-22 UnAudited Actuals
- Continue work to complete on the 2021-22 Audit
- Prepare for the 2022-23 First Interim (December)
- Continue work on the District's Fiscal Sustainability Plan
- Continue Pre-Planning for Budget Development for the 2023-24 Year.









Questions/Comments















www.ousd.org









@OUSDnews

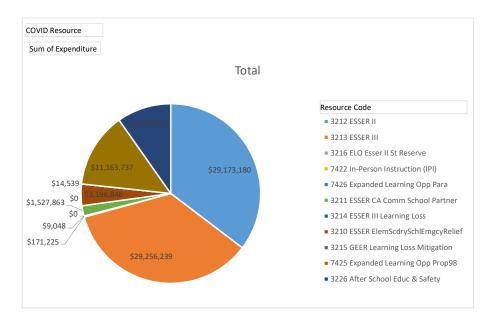
Contact us for additional information [optional contact area] Phone: 510.555.5555 | Email: info@ousd.org

UNAUDITED ACTUALS 2021 - 2022

GENERAL FUND EXPENDITURE SUMMARY WITH COVID REPORTING

OUSD COVID Budget Summary - 2021-22 Unaudited Actuals Spending Summary

COVID Resource	COVID
Sum of Expenditure	
Resource Code	Total
3212 ESSER II	\$29,173,180
3213 ESSER III	\$29,256,239
3216 ELO Esser II St Reserve	\$171,225
7422 In-Person Instruction (IPI)	\$9,048
7426 Expanded Learning Opp Para	\$0
3211 ESSER CA Comm School Partner	\$1,527,863
3214 ESSER III Learning Loss	\$0
3210 ESSER ElemScdrySchlEmgcyRelief	\$3,196,846
3215 GEER Learning Loss Mitigation	\$14,539
7425 Expanded Learning Opp Prop98	\$11,163,737
3226 After School Educ & Safety	\$8,060,700
Grand Total	\$82,573,376



OUSD COVID Budget Summary - 2021-22 Unaudited Actuals Data by Resource & Program Code

COVID Resource COVID
Classification (Multiple Items)

um of Expenditure esource Code	Program Code	Total
	0020 One-Time Community Positions	\$47,236
	0030 One-Time Targeted Tutoring	\$1,389,098
	0035 One-Time TK-2 Reading Tutors	\$574,746
	0040 One-Time Reading Acceleration	\$3,690,652
	0050 One-Time Attendance Case Mgmt	\$34,773
	0060 One-Time Professional Learning	\$113,074
	0066 One-Time PubHlth&Safety	\$9,768,131
	•	
	0068 1X MgmtPrep&Response	\$1,770,993
	0070 1X Education Technology	\$1,663,804
	0071 1X Distance Learning Suppt	\$577,570
	0072 1X Technology Support Staff	\$0
	0077 1x Nutrition Svcs Bridge	\$826,460
	2236 Blueprint Transition cohort 2	\$821,290
	4132 AP Bridge Plan	\$1,244,127
	4133 Teacher Restoration Bridge	\$2,854,75
	5000 Special Education	\$1,050,200
	6250 SPRING 2020-2021 MOU's	\$239,697
	6350 Learning Loss Mitigation 1.0	\$(
	6352 One Time COVID Funding YR 2	\$48,408
	7210 Indirect Cost	\$1,181,259
	9000 Oth Programs / Local Goals	\$485,400
	9502 Board Of Education	\$64,193
	1110 General Education, K-12	\$239,75
	1211 Integrated Support	\$325,749
	9795 Negotiations & Labor Relations	\$68,57
	0069 1X Facility Repair&Improvement	\$(
	0084 Covid Testing	\$43
	0085 Covid Contact Tracing	\$32,93
	0073 1X Foster Youth Case Mangement	
		\$59,87
40 E20ED II T. ()	9999 TempForCBO Only	\$1
12 ESSER II Total		\$29,173,18
	0020 One-Time Community Positions	\$43,48
	0040 One-Time Reading Acceleration	\$(
	0060 One-Time Professional Learning	\$433,02
	0065 OneTime Enrollment Stable	\$47,91
	0066 One-Time PubHlth&Safety	\$4,839,71
	0068 1X MgmtPrep&Response	\$364,57
	0078 1x Credit Recovery	\$
	0080 Black Reparations	\$146,84
	0081 Accessfor StudentWDisabilities	\$47,25
	1000 Instruction (general)	\$3,344,74
	1910 Certificated Substitutes	\$32,70
	5000 Special Education	\$1
	7210 Indirect Cost	\$1,183,71
	0067 1X AirQuality Imprv Non-CapExp	\$386,22
	0083 Covid Vaccines	\$
	0084 Covid Testing	\$468,57
	0085 Covid Contact Tracing	\$
	6251 One-time TA 2021-22	\$17,870,00
	0086 Social Distant Custodial	\$44,90
	0088 PPE	\$1
	9999 TempForCBO Only	\$2,56
12 ESSED III Total	3333 Tempi Orobo Offiy	
13 ESSER III Total	7040 Indinant Ct	\$29,256,23
	7210 Indirect Cost	\$(
	1146 Summer Prog-district	\$171,22
16 ELO Esser II St Reserve Total		\$171,22
	6250 SPRING 2020-2021 MOU's	\$8,682
	7210 Indirect Cost	\$36
	72 TO Mancet Oost	\$9,04
7422 In-Person Instruction (IPI)	72 To Indirect Cost	33,04
7422 In-Person Instruction (IPI) 22 In-Person Instruction (IPI) Total		
7422 In-Person Instruction (IPI) 22 In-Person Instruction (IPI) Total	0020 One-Time Community Positions	\$18,46
7422 In-Person Instruction (IPI)	0020 One-Time Community Positions 1528 Community Schools Partnerships	\$18,46 \$1,447,53
7422 In-Person Instruction (IPI)	0020 One-Time Community Positions 1528 Community Schools Partnerships 7210 Indirect Cost	\$18,46 \$1,447,53 \$61,86
7422 In-Person Instruction (IPI) 3211 ESSER CA Comm School Partner	0020 One-Time Community Positions 1528 Community Schools Partnerships	\$18,46 \$1,447,533 \$61,865
7422 In-Person Instruction (IPI) 322 In-Person Instruction (IPI) Total 3211 ESSER CA Comm School Partner	0020 One-Time Community Positions 1528 Community Schools Partnerships 7210 Indirect Cost 9000 Oth Programs / Local Goals	\$18,46° \$1,447,53° \$61,865° \$0 \$1,527,86°
7422 In-Person Instruction (IPI)	0020 One-Time Community Positions 1528 Community Schools Partnerships 7210 Indirect Cost	\$18,46 \$1,447,533 \$61,865
7422 In-Person Instruction (IPI) 22 In-Person Instruction (IPI) Total 3211 ESSER CA Comm School Partner	0020 One-Time Community Positions 1528 Community Schools Partnerships 7210 Indirect Cost 9000 Oth Programs / Local Goals 0025 One-Time Mental Health	\$18,46 \$1,447,53 \$61,865 \$1,527,865 \$151,51
7422 In-Person Instruction (IPI) 322 In-Person Instruction (IPI) Total 3211 ESSER CA Comm School Partner	0020 One-Time Community Positions 1528 Community Schools Partnerships 7210 Indirect Cost 9000 Oth Programs / Local Goals	\$18,46 \$1,447,53 \$61,86 \$1,527,86

OUSD COVID Budget Summary - 2021-22 Unaudited Actuals Data by Resource & Program Code

COVID Resource	COVID
Classification	(Multiple Items)

Jiassincation	(Multiple items)	
Sum of Expenditure	December On the	T-4-1
Resource Code	Program Code	Total
	0072 1X Technology Support Staff	\$443,78
	0074 1X Family Engagement	\$148,32
	0077 1x Nutrition Svcs Bridge	\$27,0
	4851 Educ Deprived Nonpub Schls	\$8
	6350 Learning Loss Mitigation 1.0	\$51,18
	7210 Indirect Cost	\$129,44
	9000 Oth Programs / Local Goals	\$32,83
	1140 Summer Intervention	\$67
	1011 Covid Tech Repair	\$92,23
3210 ESSER ElemScdrySchlEmgcyRelief Tota		\$3,196,84
	4851 Educ Deprived Nonpub Schls	\$19
	6350 Learning Loss Mitigation 1.0	\$13,0
	6352 One Time COVID Funding YR 2	\$7
	7210 Indirect Cost	\$5
215 GEER Learning Loss Mitigation Total		\$14,5
7425 Expanded Learning Opp Prop98	0020 One-Time Community Positions	\$3,471,7
	0025 One-Time Mental Health	\$882,3
	0030 One-Time Targeted Tutoring	\$58,2
	0035 One-Time TK-2 Reading Tutors	\$703,6
	0040 One-Time Reading Acceleration	\$451,1
	0045 One-Time Restorative Justice	\$1,138,3
	0050 One-Time Attendance Case Mgmt	\$805,3
	0055 One-Time Parent/TCHR HomeVisit	\$1,026,0
	0060 One-Time Professional Learning	\$1,520,6
	0065 OneTime Enrollment Stable	
	0066 One-Time PubHlth&Safety	\$73,0
	0068 1X MgmtPrep&Response	\$11,1
	0071 1X Distance Learning Suppt	
	0074 1X Family Engagement	\$20,0
	0078 1x Credit Recovery	\$588,5
	1110 General Education, K-12	
	1140 Summer Intervention	\$76,2
	1146 Summer Prog-district	\$301,3
	0076 1X Translation	\$2,9
	9999 TempForCBO Only	\$32,9
425 Expanded Learning Opp Prop98 Total		\$11,163,7
	1553 P49ases After Sch.educ&safety	\$8,060,7
	7210 Indirect Cost	:
3226 After School Educ & Safety Total		\$8,060,70

ite Type	Site Code	Resource Code	Program Code	Classification	Data Sum of Expenditure	Sum of Account	
Elementary School	101 Allendale	3212 ESSER II	0040 One-Time Reading Acceleration	1 - Certificated Salaries	\$ 70.184	Balance -\$17,302	
	101 Alleridale	3212 E33EK II	0040 Offe-Time Reading Acceleration	3 - Benefits		-\$17,302	
			0040 One Time Beading Assolutation To	_		-\$20,214	
			0040 One-Time Reading Acceleration To	1 - Certificated Salaries	7,	-\$20,214 \$299	
			4133 Teacher Restoration Bridge	3 - Benefits		\$298 \$67	
			4400 Tarakan Bastanatian Buldus Tatal	3 - Deficitis			
			4133 Teacher Restoration Bridge Total	4. Outlife state of Outlands	+,	\$366	
			6250 SPRING 2020-2021 MOU's	1 - Certificated Salaries		\$0	
				2 - Classified Salaries		\$0	
				3 - Benefits		\$0	
			6250 SPRING 2020-2021 MOU's Total		T -,	\$0	
		3212 ESSER II Total				-\$19,848	
		3213 ESSER III	6251 One-time TA 2021-22	1 - Certificated Salaries	\$ 62,072	-\$3,652	
				2 - Classified Salaries	\$ 26,749	-\$2,267	
			3	3 - Benefits	\$ 8,458	-\$481	
			6251 One-time TA 2021-22 Total		\$ 97,279	-\$6,400	
		3213 ESSER III Total				-\$6,400	
		7425 Expanded Learning Opp Prop9	0020 One-Time Community Positions	1 - Certificated Salaries		\$0	
			,	3 - Benefits		\$0	
			0020 One-Time Community Positions To	_		\$0	
			0050 One-Time Attendance Case Mgmt 2 - Classified Sala		+,	\$0	
		ooo one miletine	0000 One-Time Attendance Gase Wgmt	3 - Benefits	7,	\$0	
		0050 One-Time Attendance Case Mgmt Total					
		7405 Evended Learning One Branco		T,	\$0		
		7425 Expanded Learning Opp Prop98 Total	uc & Safety 1553 P49ases After Sch.educ&safety 1 - Certificated Salarie 3 - Benefits	4. Outlier to 1 Outlier			
		3226 After School Educ & Safety				\$345	
						\$82	
				5 - Other Services and Operating Expenditures		\$2,442	
			1553 P49ases After Sch.educ&safety To	tal	+,	\$2,869	
		3226 After School Educ & Safety Total				\$2,869	
	101 Allendale Total				\$ 502,563	-\$23,378	
	102 Bella Vista	3212 ESSER II	0040 One-Time Reading Acceleration	1 - Certificated Salaries	\$ 40,793	\$0	
				2 - Classified Salaries	\$ 6,740	\$0	
				3 - Benefits	\$ 20.564	\$0	
			0040 One-Time Reading Acceleration To			\$0	
			6250 SPRING 2020-2021 MOU's	1 - Certificated Salaries		\$0	
			0200 01 111110 2020 2021 11100 0	2 - Classified Salaries		\$0	
				3 - Benefits		\$0	
			6250 SPRING 2020-2021 MOU's Total	o - Belielle		\$0	
		3212 ESSER II Total	0250 3FKING 2020-2021 WIOO'S TOTAL		T -,=	\$0	
		3213 ESSER III	6251 One-time TA 2021-22	1 - Certificated Salaries	,	ەر \$1,524-	
		3213 E33EK III	6251 One-time TA 2021-22		,		
				2 - Classified Salaries		-\$2,813	
			6251 One-time TA 2021-22 Total	3 - Benefits	.,	\$195	
			+,	-\$4,143			
		3213 ESSER III Total			, .	-\$4,143	
		3226 After School Educ & Safety	1553 P49ases After Sch.educ&safety	1 - Certificated Salaries		\$2,038	
				3 - Benefits		\$460	
			5 - Other Services and Operating Expenditure		\$ 107,227	\$29,418	
			1553 P49ases After Sch.educ&safety To	tal	\$ 107,794	\$31,917	
		3226 After School Educ & Safety Total				\$31,917	
	102 Bella Vista Total				\$ 291,675	\$27,774	
	103 Brookfield	3212 ESSER II	0040 One-Time Reading Acceleration	1 - Certificated Salaries	\$ 38,641	\$0	

Site Type	Site Code	Resource Code	Program Code	Classification	Data Sum of Expenditure	Sum of Account Balance
Elementary School	103 Brookfield	3212 ESSER II	0040 One-Time Reading Acceleration	3 - Benefits	\$ 12,619	\$0
		103 Brookfield 3212 ESSER	Ī	\$ 51,260	\$0	
			6250 SPRING 2020-2021 MOU's	2 - Classified Salaries	\$ 600	\$0
				3 - Benefits	\$ 31	\$0
			6250 SPRING 2020-2021 MOU's Total		\$ 631	\$0
		3212 ESSER II Total			\$ 51,890	\$0
			6251 One-time TA 2021-22	1 - Certificated Salaries	\$ 38,366	-\$1,524
				2 - Classified Salaries	\$ 24,707	-\$1,783
					\$ 6,924	\$1,443
			6251 One-time TA 2021-22 Total	o Benenie	\$ 69,997	-\$1,86
		3213 ESSER III Total	OZOT ONO UMO TA ZOZT ZZ TOWN		\$ 69,997	-\$1,865
			1553 P49ases After Sch educ&safety	1 - Certificated Salaries	\$ -	\$2,500
		3220 Aiter School Educ & Salety	1000 1 40a3c3 Alter Oon.educusalety		\$ -	\$565
					\$ -	\$11,204
					\$ 93,060	\$35,608
			1552 D49acas After Seh adus 8 safety Total		\$ 93,060	\$49,877
		2226 After Cahaal Edua & Cafaty Total	-		\$ 93,060	\$49,877
	102 Prockfield Total	3220 Aitel School Educ & Salety Total			\$ 214,947	\$48,012
		2242 ESSED II	0020 One Time Torgeted Tutoring	F. Other Convices and Operating Evpanditures	\$ 25,000	\$40,012
	105 Burckhalter	3212 ESSER II		5 - Other Services and Operating Expenditures		
				O Classified Calarias	,	\$0
			0035 One-Time TK-2 Reading Tutors		\$ 21,414	\$0
				-	\$ 12,175	\$0
			4133 Teacher Restoration Bridge		\$ 33,589	\$0
					\$ 52,955	-\$224
				3 - Benefits	\$ 21,219	-\$50
			4133 Teacher Restoration Bridge Total		\$ 74,174	-\$274
					\$ 132,763	-\$274
		3213 ESSER III			\$ 38,115	-\$1,487
				\$ 13,949	-\$872	
				3 - Benefits	\$ 6,255	\$2,557
			6251 One-time TA 2021-22 Total		\$ 58,319	\$197
					\$ 58,319	\$197
		7425 Expanded Learning Opp Prop9	0050 One-Time Attendance Case Mgmt	2 - Classified Salaries	\$ 12,695	\$887
					\$ 3,701	\$8,184
				5 - Other Services and Operating Expenditures	\$ 50,000	\$0
				tal	\$ 66,396	\$9,071
			Total		\$ 66,396	\$9,071
		3226 After School Educ & Safety	1553 P49ases After Sch.educ&safety	1 - Certificated Salaries	\$ 2,464	\$36
				2 - Classified Salaries	\$ -	\$9,800
				3 - Benefits	\$ 543	\$3,425
				4 - Books & Supplies	\$ -	\$77
				5 - Other Services and Operating Expenditures	\$ 79,596	\$2,038
			1553 P49ases After Sch.educ&safety Total		\$ 82,604	\$15,375
		3226 After School Educ & Safetv Total	\$ 82,604	\$15,375		
	105 Burckhalter Total				\$ 340,081	\$24,370
	106 Chabot	3212 ESSER II	0030 One-Time Targeted Tutoring	5 - Other Services and Operating Expenditures	\$ 31,369	\$631
	100 011111111		0030 One-Time Targeted Tutoring Total		\$ 31,369	\$631
			0035 One-Time TK-2 Reading Tutors	1 - Certificated Salaries	\$ 49,059	\$0
			5555 5116-11116 111-2 Iteauning Tutors	3 - Benefits	\$ 11,396	\$7,917
			0035 One-Time TK-2 Reading Tutors Total	O BOHOHO	\$ 60,455	\$7,917

Site Type	Site Code	Resource Code	Program Code	Classification	Data Sum of Expenditure	Sum of Account
Elementary School	106 Chabot	3212 ESSER II	0040 One-Time Reading Acceleration	1 - Certificated Salaries	\$ 64,400	Balance -\$6,498
	106 Chabot Total 107 East Oakland Pride			3 - Benefits	\$ 12.600	-\$225
			0040 One-Time Reading Acceleration Tot	al	\$ 77,001	-\$6,723
			6250 SPRING 2020-2021 MOU's	1 - Certificated Salaries	\$ 2,000	\$0
				3 - Benefits	\$ 103	\$0
			6250 SPRING 2020-2021 MOU's Total		\$ 2.103	\$0
		3212 ESSER II Total	0200 01 111110 2020 2021 111100 0 101111		\$ 170,927	\$1,826
		3213 ESSER III	6251 One-time TA 2021-22	1 - Certificated Salaries	\$ 76,444	-\$3,524
		SZ TO ESSETY III		2 - Classified Salaries	\$ 43,179	-\$2,561
				3 - Benefits	\$ 13,465	\$1,672
			6251 One-time TA 2021-22 Total	0 - Belients	\$ 133,088	-\$4,413
		3213 ESSER III Total	0231 Offe-time TA 2021-22 Total		\$ 133,088	-\$4,413
			0020 One-Time Community Positions	1 - Certificated Salaries	\$ 1,425	-φ4,413 \$412
		7423 Expanded Learning Opp Frops	0020 One-Time Community Positions	3 - Benefits	\$ 322	\$664
			0020 One-Time Community Positions Tot		\$ 1,747	
		7405 Evended Learning One Preside		ai	+ .,	\$1,076 \$1,076
	40C Chahat Tatal	7425 Expanded Learning Opp Prop98	Total		Ŧ .,	
		2040 E00ED II	0040 One The Bestine Asset with	4. Outlier to declarity		-\$1,512
	107 East Oakland Pride	3212 ESSER II	0040 One-Time Reading Acceleration	1 - Certificated Salaries	\$ 9,083	\$0
				3 - Benefits	\$ 466	\$0
			0040 One-Time Reading Acceleration Tot		\$ 9,549	\$0
			6250 SPRING 2020-2021 MOU's	1 - Certificated Salaries	\$ 1,053	\$0
				3 - Benefits	\$ 95	\$0
			6250 SPRING 2020-2021 MOU's Total		\$ 1,148	\$0
		3212 ESSER II Total			\$ 10,698	\$0
		3213 ESSER III	6251 One-time TA 2021-22	1 - Certificated Salaries	\$ 50,366	-\$1,524
				2 - Classified Salaries	\$ 33,146	-\$2,881
				3 - Benefits	\$ 8,483	\$2,365
			6251 One-time TA 2021-22 Total		\$ 91,995	-\$2,041
		3213 ESSER III Total			\$ 91,995	-\$2,041
		7425 Expanded Learning Opp Prop9	0025 One-Time Mental Health	5 - Other Services and Operating Expenditures	\$ 34,000	\$11,000
			0025 One-Time Mental Health Total		\$ 34,000	\$11,000
			0050 One-Time Attendance Case Mgmt	2 - Classified Salaries	\$ 10,835	\$0
				3 - Benefits	\$ 4,622	\$380
			0050 One-Time Attendance Case Mgmt T	otal	\$ 15,457	\$380
		7425 Expanded Learning Opp Prop98			\$ 49,457	\$11,380
		3226 After School Educ & Safety	1553 P49ases After Sch.educ&safety	5 - Other Services and Operating Expenditures	\$ 102,130	\$5,940
		,	1553 P49ases After Sch.educ&safety Total		\$ 102,130	\$5,940
		3226 After School Educ & Safety Total		-	\$ 102,130	\$5.940
	107 East Oakland Pride Tota				\$ 254,279	\$15,279
	108 Cleveland	3212 ESSER II	0030 One-Time Targeted Tutoring	1 - Certificated Salaries	\$ 43,086	\$2,512
	100 Cloveland	02 12 E00E1(II	occo one rime raigeted ratering	3 - Benefits	\$ 17,985	\$554
			0030 One-Time Targeted Tutoring Total	_ o Bollonia	\$ 61,071	\$3,065
			0040 One-Time Reading Acceleration	1 - Certificated Salaries	\$ 47,719	\$0,000
			55-15 Sho-Time Reading Acceleration	3 - Benefits	\$ 18,420	\$0
			0040 One-Time Reading Acceleration Tot		\$ 66,139	\$0 \$0
				1 - Certificated Salaries	+,	\$0 \$0
			6250 SPRING 2020-2021 MOU's			
			COTO OPPINIO COCO COCA MOLII T. C.	3 - Benefits	\$ 627	\$0
		2010 F00FD II T : :	6250 SPRING 2020-2021 MOU's Total		\$ 3,896	\$0
		3212 ESSER II Total	2054 0 # TA 2004 00	1.0 % 1.01	\$ 131,107	\$3,065
		3213 ESSER III	6251 One-time TA 2021-22	1 - Certificated Salaries	\$ 59,115	-\$3,487

Site Type	Site Code	Resource Code	Program Code	Classification	Data Sum of Expenditure	Sum of Account
	100.01	2010 50050 #	0054.0			Balance
	108 Cleveland	3213 ESSER III	6251 One-time TA 2021-22	2 - Classified Salaries	\$ 14,464	-\$1,020
				3 - Benefits	\$ 7,576	\$1,680
		2010 50055 111 7 1 1	6251 One-time TA 2021-22 Total		\$ 81,155	-\$2,828
		3213 ESSER III Total	OL COOR OF The Comments Builting	5 Other Committee of Committee	\$ 81,155	-\$2,828
		7425 Expanded Learning Opp Prop		5 - Other Services and Operating Expenditures	\$ -	\$26,835
		7405.5	0020 One-Time Community Positions Total	al	\$ -	\$26,835
		7425 Expanded Learning Opp Prop9		4 5 4 6 6 1	\$ -	\$26,835
		3226 After School Educ & Safety	1553 P49ases After Sch.educ&safety	4 - Books & Supplies	\$ - \$ 103.761	\$644
			455555	5 - Other Services and Operating Expenditures		\$8,554
		0000 After Oak at Edward Oafete Tak	1553 P49ases After Sch.educ&safety Tota	al .	\$ 103,761	\$9,197
	400 01 1 1 7 4 1	3226 After School Educ & Safety Tot	al		\$ 103,761	\$9,197
	108 Cleveland Total	0040 50050 !!	0000 O T' O '' D '''	5 01 0 1 10 11 5 11	\$ 316,022	\$36,270
	111 Crocker Highlands	3212 ESSER II	0020 One-Time Community Positions	5 - Other Services and Operating Expenditures	\$ -	\$800
			0020 One-Time Community Positions Total		\$ -	\$800
			0030 One-Time Targeted Tutoring	1 - Certificated Salaries	\$ 10,384	\$0
				3 - Benefits	\$ 7,729	\$0
				5 - Other Services and Operating Expenditures	\$ -	\$19,200
			0030 One-Time Targeted Tutoring Total		\$ 18,113	\$19,200
			0040 One-Time Reading Acceleration	1 - Certificated Salaries	\$ 33,161	\$9,362
				3 - Benefits	\$ 7,528	\$7,349
			0040 One-Time Reading Acceleration Total		\$ 40,690	\$16,711
			6250 SPRING 2020-2021 MOU's	1 - Certificated Salaries	\$ 1,126	\$0
				3 - Benefits	\$ 246	\$0
		2010 50055 !! 7 !	6250 SPRING 2020-2021 MOU's Total		\$ 1,372	\$0
		3212 ESSER II Total			\$ 60,175	\$36,711
		3213 ESSER III	6251 One-time TA 2021-22	1 - Certificated Salaries	\$ 57,115	-\$2,487
				2 - Classified Salaries	\$ 25,590	-\$1,857
				_3 - Benefits	\$ 8,052	\$2,019
		2010 50055 # 7	6251 One-time TA 2021-22 Total		\$ 90,757	-\$2,325
		3213 ESSER III Total			\$ 90,757	-\$2,325
		7425 Expanded Learning Opp Prop	99 0020 One-Time Community Positions	5 - Other Services and Operating Expenditures	\$ -	\$2,500
			0020 One-Time Community Positions Total	al	\$ -	\$2,500
		7425 Expanded Learning Opp Prop9	8 Total		\$ -	\$2,500
	111 Crocker Highlands Total	2010 50050 !!	0000 0 7: 7 : 17:	4 0 115 4 10 1 1	\$ 150,931	\$36,887
	112 Greenleaf Elementary	3212 ESSER II	0030 One-Time Targeted Tutoring	1 - Certificated Salaries	\$ 48,078	-\$2,314
				3 - Benefits	\$ 30,507	-\$505
			0030 One-Time Targeted Tutoring Total	0.01.10.1.1	\$ 78,585	-\$2,819
			0040 One-Time Reading Acceleration	2 - Classified Salaries	\$ 9,022	\$0
				_3 - Benefits	\$ 3,089	\$0
			0040 One-Time Reading Acceleration Total		\$ 12,111	\$0
			6250 SPRING 2020-2021 MOU's	1 - Certificated Salaries	\$ 1,850	\$0
				3 - Benefits	\$ 135	\$0
		2010 50050 # 7	6250 SPRING 2020-2021 MOU's Total		\$ 1,985	\$0
		3212 ESSER II Total	2054.0 " 74.0004.00	4 0 00 4 10 1 1	\$ 92,681	-\$2,819
		3213 ESSER III	6251 One-time TA 2021-22	1 - Certificated Salaries	\$ 82,525	-\$1,254
				2 - Classified Salaries	\$ 33,682	-\$1,204
				_3 - Benefits	\$ 11,069	\$2,016
			6251 One-time TA 2021-22 Total		\$ 127,275	-\$441
		3213 ESSER III Total			\$ 127,275	-\$441
		7425 Expanded Learning Opp Prog	9 0025 One-Time Mental Health	5 - Other Services and Operating Expenditures	\$ -	\$50,000

Site Type	Site Code	Resource Code	Program Code	Classification	Data Sum of Expenditure	Sum of
one type	one code	Nessource Code	Trogram code	Olassination	Guill of Experiencie	Account Balance
Elementary School	112 Greenleaf Elementary	7425 Expanded Learning Opp Prop98	0025 One-Time Mental Health Total		\$ -	\$50,00
	1.12 G. German Ziemanian,	1 120 Expanded Esaming Opp 1 10pos	0066 One-Time PubHlth&Safety	2 - Classified Salaries	\$ -	\$15,68
			,	3 - Benefits	\$ -	\$9,94
			0066 One-Time PubHlth&Safety Total	o Bonomo	\$ -	\$25,63
		7425 Expanded Learning Opp Prop98			\$ -	\$75,63
		3226 After School Educ & Safety	1553 P49ases After Sch.educ&safety	1 - Certificated Salaries	\$ 1,790	\$7
		ozzo / inci odnoci zado d odnotij	1000 1 100000 7 mon Commoducations	3 - Benefits	\$ 395	\$2
				5 - Other Services and Operating Expenditures	\$ 116,241	\$15.1
			1553 P49ases After Sch.educ&safety Tota		\$ 118,426	\$16,0
		3226 After School Educ & Safety Total	-		\$ 118,426	\$16,0
	112 Greenleaf Elementary Tot				\$ 338,382	\$88,4
	114 Global Family School	3212 ESSER II	0040 One-Time Reading Acceleration	4 - Books & Supplies	\$ 40,332	\$19,6
	114 Clobal Lathing Collect	0212 E00E1(11	0040 One-Time Reading Acceleration Total		\$ 40,332	\$19,6
			6250 SPRING 2020-2021 MOU's	1 - Certificated Salaries	\$ 3,544	Ψ10,0
			0200 01 14110 2020 2021 MIGG 0	3 - Benefits	\$ 452	
			6250 SPRING 2020-2021 MOU's Total	_ Bollollo	\$ 3.997	
		3212 ESSER II Total	0250 OF INITO 2020-2021 INIOO 3 TOTAL		\$ 44,328	\$19.6
		3213 ESSER III	6251 One-time TA 2021-22	1 - Certificated Salaries	\$ 73,400	-\$5,3
		32 13 EGGERT III	0201 One-time TA 2021-22	2 - Classified Salaries	\$ 17,367	-\$1,8
				3 - Benefits	\$ 8,695	\$3,0
			6251 One-time TA 2021-22 Total	3 - Deliellis	\$ 99,462	-\$4,1
		3213 ESSER III Total	0251 Offe-time TA 2021-22 Total		\$ 99.462	-\$4,1
		7425 Expanded Learning Opp Prop9	0025 One Time Mental Health	5 - Other Services and Operating Expenditures	\$ 50,000	-φ-+, ι
		7425 Expanded Learning Opp 1 Tops	0025 One-Time Mental Health Total	_ 5 - Other Services and Operating Expericitures	\$ 50,000	
		7425 Expanded Learning Opp Prop98			\$ 50,000	
		3226 After School Educ & Safety	1553 P49ases After Sch.educ&safety	1 - Certificated Salaries	\$ 1,194	\$1,30
		3220 Alter School Educ & Salety	1999 F49ases Alter Schleducksalety	3 - Benefits	\$ 263	\$3°
				5 - Other Services and Operating Expenditures	\$ 119,403	\$17,3°
			4552 D40agas After Cab adual actaty Tata		\$ 120,859	\$17,3 \$19,0
		2226 After Cahool Edua & Cafety Total	1553 P49ases After Sch.educ&safety Tota		\$ 120,859	. ,
	444 Clabel Family Sabard Tet	3226 After School Educ & Safety Total			, .,	\$19,0
	114 Global Family School Tota 116 Franklin	3212 ESSER II	0020 One Time Township I traine	1 - Certificated Salaries	T,	\$34,54
	116 Franklin	3212 ESSER II	0030 One-Time Targeted Tutoring		\$ 19,299 \$ 606	\$86
				2 - Classified Salaries		\$10,40
				3 - Benefits	\$ 4,271	\$4,55
			0030 One-Time Targeted Tutoring Total	4. Cardifficated Calculat	\$ 24,176	\$15,82
			0040 One-Time Reading Acceleration	1 - Certificated Salaries	\$ 15,979	
				2 - Classified Salaries	\$ 4,862	044
				3 - Benefits	\$ 10,886	\$13
				4 - Books & Supplies	\$ 13,986	\$1,0
			0040 One-Time Reading Acceleration Total		\$ 45,713	\$1,14
			4133 Teacher Restoration Bridge	1 - Certificated Salaries	\$ 62,062	9
				3 - Benefits	\$ 26,179	9
			4133 Teacher Restoration Bridge Total		\$ 88,241	\$
			6250 SPRING 2020-2021 MOU's	1 - Certificated Salaries	\$ 1,600	9
				3 - Benefits	\$ 353	
			6250 SPRING 2020-2021 MOU's Total		\$ 1,953	
		3212 ESSER II Total			\$ 160,083	\$16,96
		3213 ESSER III	6251 One-time TA 2021-22	1 - Certificated Salaries	\$ 85,389	-\$3,72
				2 - Classified Salaries	\$ 31,132	-\$1,58
				3 - Benefits	\$ 12,887	\$4,33

Туре	Site Code	Resource Code	Program Code	Classification	Data Sum of Expenditure	Sum of Account Balance
nentary School	116 Franklin	3213 ESSER III	6251 One-time TA 2021-22 Total		\$ 129,409	-\$974
		3213 ESSER III Total			\$ 129,409	-\$974
		7425 Expanded Learning O	pp Prop9i 0020 One-Time Community Position	ons 5 - Other Services and Operating Expenditures	\$ 33,561	\$1,439
			0020 One-Time Community Position		\$ 33,561	\$1,439
			0050 One-Time Attendance Case		\$ 29,289	-\$779
				3 - Benefits	\$ 12,674	\$2,051
			0050 One-Time Attendance Case M	Mamt Total	\$ 41,963	\$1,272
		7425 Expanded Learning Opp			\$ 75,524	\$2,711
		3226 After School Educ & S		ety 1 - Certificated Salaries	\$ 1,867	\$633
			•	3 - Benefits	\$ 417	\$196
				4 - Books & Supplies	\$ -	\$5,275
				5 - Other Services and Operating Expenditures	\$ 156,713	\$28,173
			1553 P49ases After Sch.educ&safe		\$ 158,998	\$34,278
		3226 After School Educ & Saf			\$ 158,998	\$34,278
	116 Franklin Total	,, ,			\$ 524,014	\$52,984
	117 Fruitvale	3212 ESSER II	0030 One-Time Targeted Tutoring	2 - Classified Salaries	\$ 4,747	\$50,319
				3 - Benefits	\$ 538	\$19,396
			0030 One-Time Targeted Tutoring		\$ 5,285	\$69,715
			0040 One-Time Reading Accelera		\$ 193,464	-\$30
			oc to one time reduing reserve	3 - Benefits	\$ 65,465	-\$10
			0040 One-Time Reading Accelerat		\$ 258,929	-\$40
			4133 Teacher Restoration Bridge	1 - Certificated Salaries	\$ 8,930	\$0
			1100 Toddio Ttoddiad Dilago	3 - Benefits	\$ 1,012	\$0
			4133 Teacher Restoration Bridge		\$ 9.942	\$0
			6250 SPRING 2020-2021 MOU's	1 - Certificated Salaries	\$ 1,126	\$0
			0200 01 141110 2020 2021 11100 0	2 - Classified Salaries	\$ 1,144	\$0
				3 - Benefits	\$ 375	\$0
			6250 SPRING 2020-2021 MOU's To		\$ 2,646	\$0
		3212 ESSER II Total	0200 01 141110 2020 2021 11100 0 10		\$ 276,801	\$69,675
		3213 ESSER III	6251 One-time TA 2021-22	1 - Certificated Salaries	\$ 50,400	-\$2,382
		0210200211111	0201 0110 11110 171 2021 22	2 - Classified Salaries	\$ 29.458	-\$2,646
				3 - Benefits	\$ 8,684	\$4,549
			6251 One-time TA 2021-22 Total	o Belleine	\$ 88,542	-\$479
		3213 ESSER III Total	0201 0110 01110 171 2021 22 1000		\$ 88,542	-\$479
		7425 Expanded Learning O	pp Prop98 0050 One-Time Attendance Case	Mamt 2 - Classified Salaries	\$ 13,674	-\$264
		. 120 Expanded Eddining o	pp. repor	3 - Benefits	\$ 14,858	-\$6,506
			0050 One-Time Attendance Case M		\$ 28,532	-\$6,770
		7425 Expanded Learning Opp			\$ 28,532	-\$6,770
		3226 After School Educ & S		etv 1 - Certificated Salaries	\$ -	\$2,500
		02207 iiidi 03ii00i 2440 & 0	1000 1 10000 7 1101 0011104000041	3 - Benefits	\$ -	\$613
				5 - Other Services and Operating Expenditures	\$ 125,622	\$2,234
			1553 P49ases After Sch.educ&safe		\$ 125,622	\$5,347
		3226 After School Educ & Saf		.,	\$ 125,622	\$5,347
117	117 Fruitvale Total	SEED , III.S. GOIDON EUGO & GUI	·y ·		\$ 519,496	\$67,772
	118 Garfield	3212 ESSER II	0035 One-Time TK-2 Reading Tuti	ors 2 - Classified Salaries	\$ 13,503	\$52,576
	110 Garilloid	OZ IZ LOOLIK II	0000 One-Time TN-2 Neading Tub	3 - Benefits	\$ 1,678	\$22,263
			0035 One-Time TK-2 Reading Tuto		\$ 15,182	\$74,839
			0040 One-Time Reading Accelera		\$ 38,362	\$14,039
			0040 One-Time Reading Accelera	3 - Benefits	\$ 13,086	\$0
			0040 One-Time Reading Accelerat		\$ 51,447	\$0

NA T	Cita Cada	December Code	Description Code	Classification	Data	Curr of
Site Type	Site Code	Resource Code	Program Code	Classification	Sum of Expenditure	Sum of Account Balance
Elementary School	118 Garfield	3212 ESSER II	4133 Teacher Restoration Bridge	1 - Certificated Salaries	\$ 54,592	\$(
				3 - Benefits	\$ 21,549	-\$5
			4133 Teacher Restoration Bridge Total	_	\$ 76,141	-\$9
			6250 SPRING 2020-2021 MOU's	1 - Certificated Salaries	\$ 1,600	\$
				3 - Benefits	\$ 353	\$(
			6250 SPRING 2020-2021 MOU's Total		\$ 1.953	\$
		3212 ESSER II Total			\$ 144,722	\$74,83
		3213 ESSER III	6251 One-time TA 2021-22	1 - Certificated Salaries	\$ 92,370	-\$3,55
		02.10.2002.11.11	0201 0110 11110 171 2021 22	2 - Classified Salaries	\$ 33,795	-\$2,63
				3 - Benefits	\$ 12,110	\$1,97
			6251 One-time TA 2021-22 Total	o - Belielle	\$ 138,275	-\$4,21
		3213 ESSER III Total	0231 One-time IA 2021-22 Total		\$ 138,275	-\$4,21
		7425 Expanded Learning Opp Prop	99 0020 One-Time Community Positions	2 - Classified Salaries	\$ 75,761	\$36
		7423 Expanded Learning Opp From	0020 Offe-Time Continuinty Positions	3 - Benefits	\$ 45,220	\$12 ₄
			2022 One Time Community Besitions To	_		
			0020 One-Time Community Positions To		+ .=-,	\$48
			0045 One-Time Restorative Justice	2 - Classified Salaries	\$ 46,724	\$0
				3 - Benefits	\$ 19,763	\$1
			0045 One-Time Restorative Justice Total		\$ 66,487	\$
			0066 One-Time PubHlth&Safety	2 - Classified Salaries	\$ 7,574	\$16,86
				3 - Benefits	\$ 1,532	\$10,57
			0066 One-Time PubHlth&Safety Total		\$ 9,106	\$27,439
		7425 Expanded Learning Opp Prop9			\$ 196,574	\$27,925
		3226 After School Educ & Safety	1553 P49ases After Sch.educ&safety	1 - Certificated Salaries	\$ 822	\$1,642
				3 - Benefits	\$ 181	\$333
				5 - Other Services and Operating Expenditures	\$ 201,841	\$21,734
			1553 P49ases After Sch.educ&safety Tot	al	\$ 202,844	\$23,708
		3226 After School Educ & Safety Tot	al		\$ 202,844	\$23,708
	118 Garfield Total				\$ 682,415	\$122,254
	119 Glenview	3212 ESSER II	0030 One-Time Targeted Tutoring	1 - Certificated Salaries	\$ 50,957	\$9,141
			ů ů	3 - Benefits	\$ 11,323	\$2,063
			0030 One-Time Targeted Tutoring Total	-	\$ 62,280	\$11,205
			0035 One-Time TK-2 Reading Tutors	2 - Classified Salaries	\$ 9,785	\$12,241
			5000 one mile main and a rate of	3 - Benefits	\$ 1,072	\$6,902
			0035 One-Time TK-2 Reading Tutors Total	<u> </u>	\$ 10,857	\$19,143
			0040 One-Time Reading Acceleration	1 - Certificated Salaries	\$ 31,255	\$13,140
			0040 One-Time Reading Acceleration	3 - Benefits	\$ 12,179	-\$23,754
			0040 One-Time Reading Acceleration To		\$ 43.434	-\$23,754
		3212 ESSER II Total	0040 One-Time Reading Acceleration To	lai	\$ 116,570	\$6,593
			COE4 One time TA 2004 20	4. Continued Colonian	.,	-\$2,487
		3213 ESSER III	6251 One-time TA 2021-22	1 - Certificated Salaries	\$ 61,271	
				2 - Classified Salaries	\$ 16,454	-\$1,165
			00F4 O TA 0004 00 T	3 - Benefits	\$ 8,041	\$874
		2040 E00ED III T 4 4	6251 One-time TA 2021-22 Total		\$ 85,767	-\$2,778
		3213 ESSER III Total			\$ 85,767	-\$2,778
		3226 After School Educ & Safety	1553 P49ases After Sch.educ&safety	1 - Certificated Salaries	\$ 2,349	\$4,079
				3 - Benefits	\$ 518	\$952
				5 - Other Services and Operating Expenditures	\$ 119,252	\$592
			1553 P49ases After Sch.educ&safety Tot	al	\$ 122,119	\$5,623
		3226 After School Educ & Safety Tot	al		\$ 122,119	\$5,623
	119 Glenview Total				\$ 324,456	\$9,438
	121 La Escuelita	3212 ESSER II	0030 One-Time Targeted Tutoring	1 - Certificated Salaries	\$ -	-\$8,257

tito Typo	Site Code	Resource Code	Brogram Codo	Classification	Data Sum of Expenditure	Sum of
ite Type	Site Code	Resource Code	Program Code	Classification	Sum of Expenditure	Account Balance
Elementary School	121 La Escuelita	3212 ESSER II	0030 One-Time Targeted Tutoring	2 - Classified Salaries	\$ 14,105	\$2,829
				3 - Benefits	\$ 1,571	\$1,924
			0030 One-Time Targeted Tutoring Total		\$ 15,676	-\$3,504
			0040 One-Time Reading Acceleration	1 - Certificated Salaries	\$ 39,076	\$25,00
				3 - Benefits	\$ 12,790	\$11,59
			0040 One-Time Reading Acceleration Total	al	\$ 51,865	\$36,602
			6250 SPRING 2020-2021 MOU's	1 - Certificated Salaries	\$ 1,175	\$
				3 - Benefits	\$ 103	\$1
			6250 SPRING 2020-2021 MOU's Total	_	\$ 1,278	\$
		3212 ESSER II Total	0200 01 14110 2020 2021 11100 0 10441		\$ 68,819	\$33,09
		3213 ESSER III	6251 One-time TA 2021-22	1 - Certificated Salaries	\$ 63,366	-\$2,52
		32 TO LOOLIV III	0201 One-time 174 2021-22	2 - Classified Salaries	\$ 27,438	-\$1,32
				3 - Benefits	\$ 8,676	\$2,042
			6251 One-time TA 2021-22 Total	3 - Dellellis	\$ 99,480	-\$1,80
		3213 ESSER III Total	6251 Offe-time TA 2021-22 Total			
			O. 0050 O. T. Att. J. O. M.	O. Olassificat Oalssia	\$ 99,480 \$ 37.048	-\$1,80
		7425 Expanded Learning Opp Prop	0050 One-Time Attendance Case Mgmt	2 - Classified Salaries	7,	\$(
				3 - Benefits	\$ 19,237	\$0
			0050 One-Time Attendance Case Mgmt To	otal	\$ 56,286	\$(
		7425 Expanded Learning Opp Prop9			\$ 56,286	\$0
		3226 After School Educ & Safety	1553 P49ases After Sch.educ&safety	1 - Certificated Salaries	\$ -	\$2,50
				3 - Benefits	\$ -	\$613
				5 - Other Services and Operating Expenditures	\$ 129,106	\$3,80
			1553 P49ases After Sch.educ&safety Total	al	\$ 129,106	\$6,91
		3226 After School Educ & Safety Tot	al		\$ 129,106	\$6,915
	121 La Escuelita Total				\$ 353,691	\$38,208
	122 Grass Valley	3212 ESSER II	0030 One-Time Targeted Tutoring	5 - Other Services and Operating Expenditures	\$ -	\$25,000
			0030 One-Time Targeted Tutoring Total		\$ -	\$25,000
			0040 One-Time Reading Acceleration	1 - Certificated Salaries	\$ 29,329	-\$3,885
			0040 One Time Reading According	3 - Benefits	\$ 10,753	-\$856
			0040 One-Time Reading Acceleration Total	_	\$ 40,083	-\$4,74
			0050 One-Time Attendance Case Mgmt	1 - Certificated Salaries	\$ 25,115	\$(
			0000 One-Time Attendance Case Mgmt	3 - Benefits	\$ 9,658	\$(
			2050 One Time Attendance Core Manut To	<u> </u>	.,	
			0050 One-Time Attendance Case Mgmt To		7,	\$0
			4133 Teacher Restoration Bridge	1 - Certificated Salaries	\$ 42,401	\$0
				_3 - Benefits	\$ 21,464	\$0
			4133 Teacher Restoration Bridge Total		\$ 63,865	\$(
			6250 SPRING 2020-2021 MOU's	1 - Certificated Salaries	\$ 1,071	\$0
				3 - Benefits	\$ 234	\$0
			6250 SPRING 2020-2021 MOU's Total		\$ 1,305	\$0
		3212 ESSER II Total			\$ 140,025	\$20,259
		3213 ESSER III	6251 One-time TA 2021-22	1 - Certificated Salaries	\$ 39,173	-\$1,349
				2 - Classified Salaries	\$ 24,973	-\$1,459
				3 - Benefits	\$ 5,680	\$3,588
			6251 One-time TA 2021-22 Total		\$ 69,826	\$780
		3213 ESSER III Total			\$ 69,826	\$78
		3226 After School Educ & Safety	1553 P49ases After Sch.educ&safety	4 - Books & Supplies	\$ 10,562	\$2,62
		3220 / 11.0. 25.135. 23.33 a Galoty		5 - Other Services and Operating Expenditures	\$ 103,377	\$43,942
				Suita Scrittoca and Operating Expenditures	Ψ 100,011	Ψ-τυ, 3-4.
			1553 DAGagos After Sch aduct cafety Total	i	\$ 113,020	\$46 EG
		3226 After School Educ & Safety Tot	1553 P49ases After Sch.educ&safety Tota	al	\$ 113,939 \$ 113,939	\$46,564 \$46,564

Site Type	Site Code	Resource Code	Program Code	Classification	Data Sum of Expenditure	Sum of
						Account Balance
Elementary School	125 New Highland Academy	3212 ESSER II	4133 Teacher Restoration Bridge	1 - Certificated Salaries	\$ 54,340	\$
				3 - Benefits	\$ 18,811	\$
			4133 Teacher Restoration Bridge Total		\$ 73,152	\$
		3212 ESSER II Total			\$ 73,152	5
		3213 ESSER III	6251 One-time TA 2021-22	1 - Certificated Salaries	\$ 58,753	-\$4,58
				2 - Classified Salaries	\$ 26,772	-\$1,92
				3 - Benefits	\$ 8,288	\$3,14
			6251 One-time TA 2021-22 Total		\$ 93,813	-\$3,3
		3213 ESSER III Total			\$ 93,813	-\$3,3
		3226 After School Educ & Safety	1553 P49ases After Sch.educ&safety	1 - Certificated Salaries	\$ -	\$2,50
				3 - Benefits	\$ -	\$56
				5 - Other Services and Operating Expenditures	\$ 62,808	\$111,19
			1553 P49ases After Sch.educ&safety Total	ı .	\$ 62,808	\$114,25
		3226 After School Educ & Safety Total			\$ 62,808	\$114,25
	125 New Highland Academy To				\$ 229,773	\$110,90
	127 Hillcrest	3212 ESSER II	0030 One-Time Targeted Tutoring	1 - Certificated Salaries	\$ 86,732	,
			3	3 - Benefits	\$ 32,843	9
			0030 One-Time Targeted Tutoring Total		\$ 119,575	9
			0035 One-Time TK-2 Reading Tutors	1 - Certificated Salaries	\$ 15,089	-\$15,08
				3 - Benefits	\$ 5,068	-\$5,06
			0035 One-Time TK-2 Reading Tutors Total		\$ 20,157	-\$20,15
			0040 One-Time Reading Acceleration	1 - Certificated Salaries	\$ 41.881	\$15,91
				3 - Benefits	\$ 20,119	-\$33
			0040 One-Time Reading Acceleration Total	al	\$ 62,000	\$15,57
		3212 ESSER II Total			\$ 201,732	-\$4,58
		3213 ESSER III	6251 One-time TA 2021-22	1 - Certificated Salaries	\$ 57,107	-\$3,63
				2 - Classified Salaries	\$ 14.065	-\$1.19
				3 - Benefits	\$ 7,215	\$2,48
			6251 One-time TA 2021-22 Total		\$ 78,387	-\$2,33
		3213 ESSER III Total	0201 0110 11110 171 2021 22 10101		\$ 78,387	-\$2,33
			98 0020 One-Time Community Positions	2 - Classified Salaries	\$ -	\$1,83
		7-120 Expanded Eddining Opp 1 10p	0020 One Time Community I contone	3 - Benefits	\$ -	\$66
			0020 One-Time Community Positions Total		\$ -	\$2,50
		7425 Expanded Learning Opp Prop9		A1	\$ -	\$2,50
	127 Hillcrest Total		o rotal		\$ 280,119	-\$4,42
	133 Lincoln	3212 ESSER II	0035 One-Time TK-2 Reading Tutors	2 - Classified Salaries	\$ 1,538	\$12,94
	TOO EITOOIT	52.2 LOGER !!	5555 5110 Timo Tit 2 Hodding Tutors	3 - Benefits	\$ 174	\$5,34
				4 - Books & Supplies	\$ 24,754	\$24
			0035 One-Time TK-2 Reading Tutors Total		\$ 26,466	\$18,53
			0040 One-Time Reading Acceleration	2 - Classified Salaries	\$ 5,930	\$16,09
			0040 One-Time Reading Acceleration	3 - Benefits	\$ 5,930	\$7,30
			0040 One-Time Reading Acceleration Total		\$ 6,602	\$23,39
			6250 SPRING 2020-2021 MOU's	1 - Certificated Salaries	\$ 2,601	⊅∠ 3,38
			0200 OF INING 2020-2021 WOUS	3 - Benefits	\$ 2,001	\$
			6250 SPRING 2020-2021 MOU's Total	0 - Dellelle	\$ 2,932	\$
		3212 ESSER II Total	0230 SPRING 2020-2021 WICO'S TOTAL		\$ 2,932 \$ 36,001	\$41,93
			6251 One time TA 2021 22	1 - Certificated Salaries		. ,
		3213 ESSER III	6251 One-time TA 2021-22			-\$10,82
				2 - Classified Salaries	\$ 29,240	-\$1,19
			0054 O TA 0004 00 T	3 - Benefits	\$ 14,401	\$84
			6251 One-time TA 2021-22 Total		\$ 150,853	-\$11,17

e	Site Code	Resource Code	Program Code	Classification	Data Sum of Expenditure	Sum of
						Account Balance
ary School	133 Lincoln	3213 ESSER III Total			\$ 150,853	-\$11,179
		7425 Expanded Learning Opp Prop9	0020 One-Time Community Positions	2 - Classified Salaries	\$ 4,286	\$3,056
				3 - Benefits	\$ 1,110	\$1,552
			0020 One-Time Community Positions Total	il	\$ 5,396	\$4,60
			0025 One-Time Mental Health	5 - Other Services and Operating Expenditures	\$ 25,714	\$4,286
		0025 One-Time Mental Health Total		\$ 25,714	\$4,286	
			0045 One-Time Restorative Justice	1 - Certificated Salaries	\$ 47,050	\$0
				3 - Benefits	\$ 10,565	\$0
			0045 One-Time Restorative Justice Total		\$ 57,615	\$(
			0066 One-Time PubHlth&Safety	2 - Classified Salaries	\$ 19,730	\$27,310
				3 - Benefits	\$ 4,092	\$11,73
			0066 One-Time PubHlth&Safety Total		\$ 23,822	\$39,049
		7425 Expanded Learning Opp Prop98	Total		\$ 112,547	\$47,943
		3226 After School Educ & Safety	1553 P49ases After Sch.educ&safety	1 - Certificated Salaries	\$ 2,002	\$498
				3 - Benefits	\$ 444	\$169
				4 - Books & Supplies	\$ 20,919	\$104
				5 - Other Services and Operating Expenditures	\$ 184,495	\$41,930
			1553 P49ases After Sch.educ&safety Total	l	\$ 207,860	\$42,701
		3226 After School Educ & Safety Total			\$ 207,860	\$42,701
	133 Lincoln Total				\$ 507,261	\$121,397
	136 Horace Mann	3212 ESSER II	0030 One-Time Targeted Tutoring	1 - Certificated Salaries	\$ 5,871	\$15,929
				3 - Benefits	\$ 1,313	-\$1,313
				5 - Other Services and Operating Expenditures	\$ 2,900	\$10,300
			0030 One-Time Targeted Tutoring Total		\$ 10,084	\$24,916
			0040 One-Time Reading Acceleration	1 - Certificated Salaries	\$ 93,487	\$26,736
				3 - Benefits	\$ 31,622	\$9,647
			0040 One-Time Reading Acceleration Total		\$ 125,109	\$36,383
			4133 Teacher Restoration Bridge	1 - Certificated Salaries	\$ 40,945	\$0
				3 - Benefits	\$ 18,943	\$0
			4133 Teacher Restoration Bridge Total		\$ 59,888	\$0
			6250 SPRING 2020-2021 MOU's	2 - Classified Salaries	\$ 2,465	\$0
				3 - Benefits	\$ 279	\$0
			6250 SPRING 2020-2021 MOU's Total		\$ 2,744	\$0
		3212 ESSER II Total			\$ 197,825	\$61,299
		3213 ESSER III	6251 One-time TA 2021-22	1 - Certificated Salaries	\$ 38,271	-\$1,487
				2 - Classified Salaries	\$ 19,303	-\$1,080
				3 - Benefits	\$ 6,084	\$2,944
			6251 One-time TA 2021-22 Total		\$ 63,657	\$376
		3213 ESSER III Total			\$ 63,657	\$376
		7425 Expanded Learning Opp Prop9	0025 One-Time Mental Health	2 - Classified Salaries	\$ 26,170	\$0
				3 - Benefits	\$ 28,201	\$0
			0025 One-Time Mental Health Total		\$ 54,371	\$0
		7425 Expanded Learning Opp Prop98			\$ 54,371	\$0
		3226 After School Educ & Safety	1553 P49ases After Sch.educ&safety	5 - Other Services and Operating Expenditures	\$ 95,892	\$6,129
			1553 P49ases After Sch.educ&safety Tota		\$ 95,892	\$6,129
		3226 After School Educ & Safety Total			\$ 95,892	\$6,129
	136 Horace Mann Total				\$ 411,746	\$67,804
	138 Markham	3212 ESSER II	4133 Teacher Restoration Bridge	1 - Certificated Salaries	\$ 51,905	\$0
				3 - Benefits	\$ 26,485	\$0
			4133 Teacher Restoration Bridge Total		\$ 78,390	\$0

					Data	
ite Type	Site Code	Resource Code	Program Code	Classification	Sum of Expenditure	Sum of Account Balance
Elementary School	138 Markham	3212 ESSER II	6250 SPRING 2020-2021 MOU's	1 - Certificated Salaries	\$ 2,100	\$
				3 - Benefits	\$ 157	\$
			6250 SPRING 2020-2021 MOU's Total		\$ 2,257	
		3212 ESSER II Total			\$ 80,648	;
		3213 ESSER III	6251 One-time TA 2021-22	1 - Certificated Salaries	\$ 48,400	-\$2,3
				2 - Classified Salaries	\$ 39,596	-\$3,0
				3 - Benefits	\$ 9,041	\$4
			6251 One-time TA 2021-22 Total		\$ 97,036	-\$4,9
		3213 ESSER III Total			\$ 97,036	-\$4,9
		7425 Expanded Learning Opp Prop9	0020 One-Time Community Positions	2 - Classified Salaries	\$ 25,107	-\$2,5
		20 Expanded Edanning Opp 1 10po	COLO CHE THIS COMMINENT, FORMOND	3 - Benefits	\$ 8,487	-\$2
			0020 One-Time Community Positions To		\$ 33,594	-\$2,82
			0025 One-Time Mental Health	2 - Classified Salaries	\$ 21,490	-\$72
			0020 One-Time Wentar Fleatin	3 - Benefits	\$ 3,117	-\$ξ
			0025 One-Time Mental Health Total	0 - Beliella	\$ 24,607	-\$81
		7425 Expanded Learning Opp Prop98			\$ 58,201	-\$3,64
		3226 After School Educ & Safety	1553 P49ases After Sch.educ&safety	1 - Certificated Salaries	\$ 2,464	-φ3,04 \$3
		3220 After School Educ & Salety	1555 F49ases Allei Schleducksalety	3 - Benefits	\$ 543	\$2
					\$ 108,633	\$19,17
			1552 D40acaa After Sab advas acfaty Tat	5 - Other Services and Operating Expenditures		
		2006 After Cabaal Edua & Cafaty Total	1553 P49ases After Sch.educ&safety Tot	ai	\$ 111,641 \$ 111,641	\$19,2 : \$19,2:
	420 Markham Tatal	3226 After School Educ & Safety Total			, , , , , , , , , , , , , , , , , , , ,	
138 Markham Total		2242 ESSER II	0005 One Time TK 0 Bending Tetans	2 - Classified Salaries	T,	\$10,6
	142 Joaquin Miller	3212 ESSER II	0035 One-Time TK-2 Reading Tutors		\$ 11,921	-\$3,3
				3 - Benefits	\$ 1,798	\$42
			0035 One-Time TK-2 Reading Tutors Total		\$ 13,719	-\$2,88
			0040 One-Time Reading Acceleration	1 - Certificated Salaries	\$ 57,751	-\$3
				3 - Benefits	\$ 10,040	-\$63
			0040 One-Time Reading Acceleration Tot		\$ 67,791	-\$67
			6250 SPRING 2020-2021 MOU's	1 - Certificated Salaries	\$ 2,800	
				3 - Benefits	\$ 279	5
			6250 SPRING 2020-2021 MOU's Total		\$ 3,079	•
		3212 ESSER II Total			\$ 84,588	-\$3,56
		3213 ESSER III	6251 One-time TA 2021-22	1 - Certificated Salaries	\$ 60,193	-\$4,48
				2 - Classified Salaries	\$ 42,514	-\$2,82
				3 - Benefits	\$ 11,250	-\$79
			6251 One-time TA 2021-22 Total		\$ 113,957	-\$8,10
		3213 ESSER III Total			\$ 113,957	-\$8,10
		7425 Expanded Learning Opp Prop9	0045 One-Time Restorative Justice	5 - Other Services and Operating Expenditures	\$ 50,665	\$
			0045 One-Time Restorative Justice Total		\$ 50,665	\$
		7425 Expanded Learning Opp Prop98	Total		\$ 50,665	9
	142 Joaquin Miller Total				\$ 249,210	-\$11,66
	143 Montclair	3212 ESSER II	0035 One-Time TK-2 Reading Tutors	2 - Classified Salaries	\$ 25,102	
			-	3 - Benefits	\$ 7,500	9
			0035 One-Time TK-2 Reading Tutors Total	al	\$ 32,602	
			0040 One-Time Reading Acceleration	1 - Certificated Salaries	\$ 111,127	:
			J	3 - Benefits	\$ 47,877	
			0040 One-Time Reading Acceleration Tot		\$ 159,003	
					+,	
			6250 SPRING 2020-2021 MOU's	1 - Certificated Salaries	\$ 1.892	9
			6250 SPRING 2020-2021 MOU's	1 - Certificated Salaries 3 - Benefits	\$ 1,892 \$ 415	\$ \$

Site Type	Site Code	Resource Code	Program Code	Classification	Data Sum of Expenditure	Sum of
						Account Balance
Elementary School	143 Montclair	3212 ESSER II Total			\$ 193,912	\$(
		3213 ESSER III	6251 One-time TA 2021-22	1 - Certificated Salaries	\$ 77,400	-\$3,38
				2 - Classified Salaries	\$ 28,192	-\$1,16
				3 - Benefits	\$ 11,996	-\$11
			6251 One-time TA 2021-22 Total	o Bonomo	\$ 117,588	-\$4,67
		3213 ESSER III Total			\$ 117,588	-\$4,67
			98 0020 One-Time Community Positions	2 - Classified Salaries	\$ -	\$1,83
		1 120 Expanded Esaming Opp 1 10p	or objective time community i comons	3 - Benefits	\$ -	\$66
			0020 One-Time Community Positions Tot		\$ -	\$2,50
			0066 One-Time PubHlth&Safety	2 - Classified Salaries	\$ 7,269	\$
			0000 One-Time I ubrilling Salety	3 - Benefits	\$ 2,923	-\$10
			0066 One-Time PubHlth&Safety Total	3 - Deliellis	\$ 10,192	-\$10 - \$10
		7425 Expanded Learning Opp Prop98			\$ 10,192	\$2,39
	143 Montclair Total	7423 Expanded Learning Opp F10p90	Total		\$ 321,692	-\$2,29
	143 Montciair Total 144 Parker	3212 ESSER II	0025 One Time TV 2 Bending Tutore	2 - Classified Salaries	\$ 23,878	
	144 Parker	3212 E33ER II	0035 One-Time TK-2 Reading Tutors	3 - Benefits	\$ 23,676	\$ \$
			0025 One Time TK 2 Bending Tutous Teta	-	\$ 29.523	φ \$
			0035 One-Time TK-2 Reading Tutors Total		+,	
			0040 One-Time Reading Acceleration	1 - Certificated Salaries	\$ 141,430	\$
				3 - Benefits	\$ 74,399	\$
			0040 One-Time Reading Acceleration Tot		\$ 215,829	\$
			6250 SPRING 2020-2021 MOU's	1 - Certificated Salaries	\$ 205	\$
				3 - Benefits	\$ 44	\$
			6250 SPRING 2020-2021 MOU's Total		\$ 248	\$
		3212 ESSER II Total			\$ 245,600	\$
		3213 ESSER III	6251 One-time TA 2021-22	1 - Certificated Salaries	\$ 46,307	-\$2,83
				2 - Classified Salaries	\$ 31,889	-\$1,46
				3 - Benefits	\$ 7,215	\$1,66
			6251 One-time TA 2021-22 Total		\$ 85,411	-\$2,63
		3213 ESSER III Total			\$ 85,411	-\$2,63
		7425 Expanded Learning Opp Prop	9020 One-Time Community Positions	2 - Classified Salaries	\$ 44,245	\$
				3 - Benefits	\$ 11,973	\$1
			0020 One-Time Community Positions Tot	al	\$ 56,218	\$(
			0025 One-Time Mental Health	1 - Certificated Salaries	\$ 4,667	-\$4,66
				2 - Classified Salaries	\$ 24,543	\$
				3 - Benefits	\$ 9,433	-\$1,02
			0025 One-Time Mental Health Total		\$ 38,643	-\$5,69
			0045 One-Time Restorative Justice	5 - Other Services and Operating Expenditures	\$ 35,000	\$
			0045 One-Time Restorative Justice Total		\$ 35,000	\$
		7425 Expanded Learning Opp Prop98	3 Total		\$ 129,861	-\$5,69
		3226 After School Educ & Safety	1553 P49ases After Sch.educ&safety	1 - Certificated Salaries	\$ 972	\$1,52
		2. 2 2 2.,	,	3 - Benefits	\$ 214	\$36
				5 - Other Services and Operating Expenditures	\$ 113,277	\$3,92
			1553 P49ases After Sch.educ&safety Total		\$ 114,463	\$5,81
		3226 After School Educ & Safety Tota			\$ 114,463	\$5.81
	144 Parker Total				\$ 575,335	-\$2,51
	145 Peralta	3212 ESSER II	0030 One-Time Targeted Tutoring	1 - Certificated Salaries	\$ 43,473	\$45
	1-10 T Granta	OZ IZ ZOOZIVII	2000 One Time Targeted Tatoring	3 - Benefits	\$ 17,088	\$10
			0030 One-Time Targeted Tutoring Total	0 - Dollello	\$ 60,561	\$10 \$55
			0035 One-Time Targeted Tutoring Total	1 - Certificated Salaries	\$ 60,561	\$14,52

Site Type	Site Code	Resource Code	Program Code	Classification	Data Sum of Expenditure	Sum of
Site Type	Site Code	Resource Code	Program Code	Classification	Sum of Expenditure	Account Balance
Elementary School	145 Peralta	3212 ESSER II	0035 One-Time TK-2 Reading Tutors 0035 One-Time TK-2 Reading Tutors Total	5 - Other Services and Operating Expenditures	\$ 23,314 \$ 23,314	\$0 \$14,911
			6250 SPRING 2020-2021 MOU's	1 - Certificated Salaries	\$ 1,600	\$0
				3 - Benefits	\$ 217	\$0
			6250 SPRING 2020-2021 MOU's Total		\$ 1,817	\$0
		3212 ESSER II Total			\$ 85,692	\$15,462
		3213 ESSER III	6251 One-time TA 2021-22	1 - Certificated Salaries	\$ 48,566	-\$3,724
				2 - Classified Salaries	\$ 14,841	-\$1,053
				3 - Benefits	\$ 5,847	-\$462
			6251 One-time TA 2021-22 Total		\$ 69,254	-\$5,240
		3213 ESSER III Total	22. 2.00 0.00 0.00 0.00 0.00 0.00 0.00		\$ 69,254	-\$5,240
			0020 One-Time Community Positions	2 - Classified Salaries	\$ -	\$1,836
		1 120 Expanded Eduning Opp 1 10po	COZO CITO TIMO COMMINANTY FORMATIO	3 - Benefits	\$ -	\$664
			0020 One-Time Community Positions Total		\$ -	\$2,500
			0050 One-Time Attendance Case Mgmt	5 - Other Services and Operating Expenditures	\$ 30,000	\$0
			0050 One-Time Attendance Case Mgmt To		\$ 30,000	\$0
		7425 Expanded Learning Opp Prop98		tai	\$ 30,000	\$2.500
		3226 After School Educ & Safety	1553 P49ases After Sch.educ&safety	5 - Other Services and Operating Expenditures	\$ 92,441	\$41,866
		OZZO / Ittol Oshoo! Zado d Odloty	1553 P49ases After Sch.educ&safety Tota		\$ 92,441	\$41,866
		3226 After School Educ & Safety Total			\$ 92,441	\$41,866
	145 Peralta Total	0220 Aiter Ochool Edde & Calcty Total	\$ 277,387	\$54,588		
	146 Piedmont Avenue	3212 ESSER II	0030 One-Time Targeted Tutoring	1 - Certificated Salaries	\$ 64,936	\$04,360
	140 Fleditionit Avenue	3212 E33EK II	0030 One-Time Targeted Tutoring	2 - Classified Salaries	\$ 04,930	\$33.040
				3 - Benefits	\$ 20,423	\$11,960
			0020 One Time Torgeted Tutoring Total	3 - Deliellis	\$ 85,360	\$45,000
			0030 One-Time Targeted Tutoring Total 0040 One-Time Reading Acceleration	1 - Certificated Salaries	\$ 65,360 \$ 41,915	\$45,000 \$0
			0040 One-Time Reading Acceleration	3 - Benefits	\$ 4.858	\$0 \$0
			2040 One Time Bending Assolution Tate	-	, , , , , , , , , , , , , , , , , , , ,	
			0040 One-Time Reading Acceleration Total		T,	\$0
			4133 Teacher Restoration Bridge	1 - Certificated Salaries	\$ 55,586 \$ 18.431	\$0 \$0
			4400 To a bound of Delates Total	3 - Benefits		
			4133 Teacher Restoration Bridge Total 6250 SPRING 2020-2021 MOU's	1 - Certificated Salaries	\$ 74,016	\$0
			6250 SPRING 2020-2021 MOU'S		\$ 2,636 \$ 309	\$0
				3 - Benefits		\$0
		2010 50055 !! 7	6250 SPRING 2020-2021 MOU's Total		\$ 2,945	\$0
		3212 ESSER II Total	2054.0 11 TA 2004.00		\$ 209,094	\$45,000
		3213 ESSER III	6251 One-time TA 2021-22	1 - Certificated Salaries	\$ 53,271	-\$2,487
				2 - Classified Salaries	\$ 17,392	-\$170
				3 - Benefits	\$ 6,982	\$578
			6251 One-time TA 2021-22 Total		\$ 77,645	-\$2,079
		3213 ESSER III Total			\$ 77,645	-\$2,079
		7425 Expanded Learning Opp Prop9		5 - Other Services and Operating Expenditures	\$ -	\$15,000
			0020 One-Time Community Positions Total		\$ -	\$15,000
			0045 One-Time Restorative Justice	2 - Classified Salaries	\$ 57,600	\$1,377
				3 - Benefits	\$ 24,079	\$544
			0045 One-Time Restorative Justice Total		\$ 81,679	\$1,921
		7425 Expanded Learning Opp Prop98			\$ 81,679	\$16,921
		3226 After School Educ & Safety	1553 P49ases After Sch.educ&safety	1 - Certificated Salaries	\$ 2,464	\$36
				3 - Benefits	\$ 543	\$31
				4 - Books & Supplies	\$ 10,888	\$115
				5 - Other Services and Operating Expenditures	\$ 101,560	\$18,451

Site Type	Site Code	Resource Code	Program Code	Classification	Data Sum of Expenditure	Sum of	
						Account Balance	
Elementary School	146 Piedmont Avenue	3226 After School Educ & Safety 3226 After School Educ & Safety Total	1553 P49ases After Sch.educ&safety To	tal	\$ 115,455 \$ 115,455	\$18,632 \$18,632	
	146 Piedmont Avenue Total	,			\$ 483,873	\$78,475	
	148 Redwood Heights	3212 ESSER II	0040 One-Time Reading Acceleration	1 - Certificated Salaries	\$ 79,488	\$(
	. To realize a rieignic	02 12 2002 K II	co to one time reading receivation	3 - Benefits	\$ 15,560	-\$1	
			0040 One-Time Reading Acceleration To		\$ 95.048	-\$*	
		3212 ESSER II Total	to to one time reading record allow		\$ 95,048	-\$·	
		3213 ESSER III	6251 One-time TA 2021-22	1 - Certificated Salaries	\$ 55,115	-\$1,487	
		02.10 2002.11.	020 1 0110 11110 171 202 1 22	2 - Classified Salaries	\$ 29,686	-\$2,62	
				3 - Benefits	\$ 9,568	\$1,30°	
			6251 One-time TA 2021-22 Total	o Bollonia	\$ 94,369	-\$2,81 ⁴	
		3213 ESSER III Total	OZOT ONO UMO TA ZOZT ZZ TOWN		\$ 94,369	-\$2,811	
			0020 One-Time Community Positions	2 - Classified Salaries	\$ 79.141	-φ2,011	
		7425 Expanded Ecanning Opp 1 10p5	0020 One-time Community Feditions	3 - Benefits	\$ 32,548	\$(
			0020 One-Time Community Positions To		\$ 111,689	\$0	
			0030 One-Time Community Positions 10	1 - Certificated Salaries	\$ 6.641	\$1,519	
			0030 One-Time Targeted Tutoring	3 - Benefits	\$ 1,464	\$376	
			0030 One-Time Targeted Tutoring Total	3 - Derients	\$ 8,106	\$1,894	
		7425 Evended Learning One Brance			\$ 119,795	\$1,89 ²	
	440 Dadward Haimbta Tatal	7425 Expanded Learning Opp Prop98 Total					
	148 Redwood Heights Total	149 Community United Elementa 7425 Expanded Learning Opp Prop9l 0020 One-Time Community Positions 3 - Benefits					
	149 Community United Elementa	7425 Expanded Learning Opp Prop9			\$ 4,284	\$0	
		7405 5	0020 One-Time Community Positions To	otai	\$ 4,284 \$ 4,284	\$0 \$0	
	440.0	7425 Expanded Learning Opp Prop98 Total					
	149 Community United Elementa		0000 0 Time Town to 1 To 1	4. Outlier to declaring	\$ 4,284	\$0	
	151 Sequoia	3212 ESSER II	0030 One-Time Targeted Tutoring	1 - Certificated Salaries	\$ 53,483	\$0	
				3 - Benefits	\$ 21,978	\$0	
			0030 One-Time Targeted Tutoring Total		\$ 75,460	\$0	
			0040 One-Time Reading Acceleration	1 - Certificated Salaries	\$ 10,716	\$10,716	
				3 - Benefits	\$ 3,636	\$2,622	
			0040 One-Time Reading Acceleration To	otal	\$ 14,352	\$13,338	
		3212 ESSER II Total			\$ 89,812	\$13,338	
		3213 ESSER III	6251 One-time TA 2021-22	1 - Certificated Salaries	\$ 64,366	-\$1,524	
				2 - Classified Salaries	\$ 11,146	-\$735	
				3 - Benefits	\$ 8,839	\$175	
			6251 One-time TA 2021-22 Total		\$ 84,351	-\$2,084	
		3213 ESSER III Total			\$ 84,351	-\$2,084	
		7425 Expanded Learning Opp Prop9	0025 One-Time Mental Health	1 - Certificated Salaries	\$ 55,094	\$5,734	
				3 - Benefits	\$ 12,362	-\$2,705	
			0025 One-Time Mental Health Total		\$ 67,457	\$3,029	
			0045 One-Time Restorative Justice	2 - Classified Salaries	\$ 4,908	\$15,092	
				3 - Benefits	\$ 1,181	-\$1,181	
			0045 One-Time Restorative Justice Total	ı	\$ 6,089	\$13,911	
		7425 Expanded Learning Opp Prop98	Total		\$ 73,546	\$16,940	
		3226 After School Educ & Safety	1553 P49ases After Sch.educ&safety	4 - Books & Supplies	\$ -	\$464	
				5 - Other Services and Operating Expenditures	\$ 110,674	\$3,860	
			1553 P49ases After Sch.educ&safety To		\$ 110,674	\$4,324	
		3226 After School Educ & Safety Total			\$ 110,674	\$4,324	
	151 Sequoia Total	SEES . II.OF CONOCI Eddo & Carcty Total			\$ 358,383	\$32,518	
	154 Madison Lower	3212 ESSER II	0030 One-Time Targeted Tutoring	1 - Certificated Salaries	\$ 144	\$32,516	

Site Type	Site Code	Resource Code	Program Code	Classification	Data Sum of Expenditure	Sum of Account
						Balance
	154 Madison Lower	3212 ESSER II	0030 One-Time Targeted Tutoring Total		\$ 161	\$0
			0035 One-Time TK-2 Reading Tutors	2 - Classified Salaries	\$ 16,243	\$0
				3 - Benefits	\$ 9,794	\$1
			0035 One-Time TK-2 Reading Tutors Total		\$ 26,037	\$
			0040 One-Time Reading Acceleration	1 - Certificated Salaries	\$ 14,014	\$10,466
				3 - Benefits	\$ 3,090	\$2,430
			0040 One-Time Reading Acceleration Tota	İ	\$ 17,104	\$12,896
			6250 SPRING 2020-2021 MOU's	1 - Certificated Salaries	\$ 800	\$0
				3 - Benefits	\$ 176	\$0
			6250 SPRING 2020-2021 MOU's Total		\$ 976	\$0
		3212 ESSER II Total			\$ 44,278	\$12,896
		3213 ESSER III	6251 One-time TA 2021-22	1 - Certificated Salaries	\$ 35,125	-\$2,366
				2 - Classified Salaries	\$ 23,479	-\$2.039
				3 - Benefits	\$ 5,028	\$2,452
			6251 One-time TA 2021-22 Total		\$ 63,633	-\$1,953
		3213 ESSER III Total			\$ 63,633	-\$1,953
			0020 One-Time Community Positions	5 - Other Services and Operating Expenditures	\$ -	\$20,000
		1 120 Expanded Eddining Opp 1 10po	0020 One-Time Community Positions Tota		\$ -	\$20,000
		7425 Expanded Learning Opp Prop98			\$ -	\$20,000
		3226 After School Educ & Safety	1553 P49ases After Sch.educ&safety	1 - Certificated Salaries	\$ 799	\$1,78
		3220 Aiter Corloor Edde & Calety	1000 1 40a3c3 Alter Oon.educusalety	3 - Benefits	\$ 176	\$389
				4 - Books & Supplies	\$ 1,802	\$476
				5 - Other Services and Operating Expenditures	\$ 107,379	\$30,083
			1553 P49ases After Sch.educ&safety Total		\$ 110,156	\$32,728
		3226 After School Educ & Safety Total			\$ 110,156	\$32,728
	154 Madison Lower Total		\$ 218,067	\$63,671		
	157 Thornhill	3212 ESSER II	0030 One-Time Targeted Tutoring	1 - Certificated Salaries	\$ 42.975	\$63,671
	137 111011111111	3212 E33EK II	0030 Offe-Time Targeted Tutoring	3 - Benefits	\$ 10,895	\$0
			0020 One Time Torgeted Tutoring Total	3 - Dellellis	\$ 53,870	\$C
			0030 One-Time Targeted Tutoring Total	1 - Certificated Salaries	7,	
			0040 One-Time Reading Acceleration		\$ 56,143	\$39
			2040 One Time Decilion Acceleration Take	3 - Benefits	\$ 25,050 \$ 81,194	-\$1,591
		2010 50050 11 7 1 1	0040 One-Time Reading Acceleration Total		¥ 0.,.v.	-\$1,553
		3212 ESSER II Total	2054.0 11 TA 2004.00		\$ 135,063	-\$1,553
		3213 ESSER III	6251 One-time TA 2021-22	1 - Certificated Salaries	\$ 59,358	-\$3,659
				2 - Classified Salaries	\$ 7,850	-\$161
				3 - Benefits	\$ 7,024	\$1,445
			6251 One-time TA 2021-22 Total		\$ 74,232	-\$2,375
		3213 ESSER III Total			\$ 74,232	-\$2,375
		7422 In-Person Instruction (IPI)	6250 SPRING 2020-2021 MOU's	2 - Classified Salaries	\$ 339	\$0
				3 - Benefits	\$ 41	\$0
			6250 SPRING 2020-2021 MOU's Total		\$ 380	\$0
		7422 In-Person Instruction (IPI) Total			\$ 380	\$0
		7425 Expanded Learning Opp Prop9	0020 One-Time Community Positions	2 - Classified Salaries	\$ -	\$1,836
				3 - Benefits	\$ -	\$664
			0020 One-Time Community Positions Total	I	\$ -	\$2,500
			0050 One-Time Attendance Case Mgmt	2 - Classified Salaries	\$ 8,125	\$0
			ŭ	3 - Benefits	\$ 3,179	\$0
			0050 One-Time Attendance Case Mgmt To	•	\$ 11,304	\$0
		7425 Expanded Learning Opp Prop98	Total		\$ 11,304	\$2,500

Site Type	Site Code	Resource Code	Program Code	Classification	Data Sum of Expenditure	Sum of Account
						Balance
Elementary School	160 Lockwood Steam Academy	3212 ESSER II	0035 One-Time TK-2 Reading Tutors	2 - Classified Salaries	\$ 44,447	\$63
				3 - Benefits	\$ 14,127	\$
			0035 One-Time TK-2 Reading Tutors Total		\$ 58,575	\$7 ⁻
			0040 One-Time Reading Acceleration	1 - Certificated Salaries	\$ 44,371	\$
				3 - Benefits	\$ 17,107	\$1
			0040 One-Time Reading Acceleration Tota	Ī	\$ 61,478	\$
			4133 Teacher Restoration Bridge	1 - Certificated Salaries	\$ 181,015	\$
				3 - Benefits	\$ 72,161	-\$
			4133 Teacher Restoration Bridge Total		\$ 253,176	-\$
			6250 SPRING 2020-2021 MOU's	1 - Certificated Salaries	\$ 800	\$
				3 - Benefits	\$ 176	\$
			6250 SPRING 2020-2021 MOU's Total	•	\$ 976	\$
		3212 ESSER II Total			\$ 374,205	\$70
		3213 ESSER III	6251 One-time TA 2021-22	1 - Certificated Salaries	\$ 108,928	-\$7,00
				2 - Classified Salaries	\$ 44,444	-\$2,83
				3 - Benefits	\$ 13,788	\$4,46
			6251 One-time TA 2021-22 Total	o Benenie	\$ 167,159	-\$5,36
		3213 ESSER III Total	OZOT ONO UMO TA ZOZT ZZ TOUT		\$ 167,159	-\$5,36
			0020 One-Time Community Positions	2 - Classified Salaries	\$ 63,772	-\$4,320
		1420 Expanded Eddining Opp 1 Topo	0020 One Time Community I contone	3 - Benefits	\$ 46,832	-\$46
			0020 One-Time Community Positions Tota		\$ 110,605	-\$4,78
		7425 Expanded Learning Opp Prop98			\$ 110,605	-\$4,786
		3226 After School Educ & Safety	1553 P49ases After Sch.educ&safety	1 - Certificated Salaries	\$ -	\$2,500
		5220 Aiter Conoci Edde & Calety	1000 1 40ages After Conteducesdicty	3 - Benefits	\$ -	Ψ <u>2,</u> 500
				5 - Other Services and Operating Expenditures	\$ 122,668	\$63,40
			1553 P49ases After Sch.educ&safety Total		\$ 122,668	\$66,51
		3226 After School Educ & Safety Total	1999 F49ases After Schleducasalety Total		\$ 122,668	\$66,516
	160 Lockwood Steam Academy				\$ 774,637	\$56,433
	165 Acorn Woodland K-5	3212 ESSER II	0030 One-Time Targeted Tutoring	1 - Certificated Salaries	\$ 2,079	\$12,113
	165 ACOITI WOOdiand K-5	3212 E33ER II	0030 One-Time Targeted Tutoring	2 - Classified Salaries	\$ 6,246	\$3,754
			0020 One Time Townsted Tutoning Total	3 - Benefits	, , , , , , , , , , , , , , , , , , , ,	\$4,349
			0030 One-Time Targeted Tutoring Total	4. Contificated Colonias	,	\$20,217
			0040 One-Time Reading Acceleration	1 - Certificated Salaries		\$48
			0040 One Time Bending Associated	3 - Benefits	\$ 15,177	\$106
		2040 ECCED II T-6-1	0040 One-Time Reading Acceleration Tota		\$ 55,249	\$587
		3212 ESSER II Total	2054.0 11 TA 2004.00		\$ 65,433	\$20,804
		3213 ESSER III	6251 One-time TA 2021-22	1 - Certificated Salaries	\$ 47,936	-\$2,48
				2 - Classified Salaries	\$ 17,985	-\$97
				3 - Benefits	\$ 6,422	\$2,17
			6251 One-time TA 2021-22 Total		\$ 72,343	-\$1,279
		3213 ESSER III Total			\$ 72,343	-\$1,27
		7425 Expanded Learning Opp Prop9	0020 One-Time Community Positions	5 - Other Services and Operating Expenditures	\$ 105,000	\$1
			0020 One-Time Community Positions Total		\$ 105,000	\$1
			0045 One-Time Restorative Justice	5 - Other Services and Operating Expenditures	\$ 30,000	\$
			0045 One-Time Restorative Justice Total		\$ 30,000	\$
			0066 One-Time PubHlth&Safety	2 - Classified Salaries	\$ 9,350	-\$21
				3 - Benefits	\$ 2,286	-\$2
			0066 One-Time PubHlth&Safety Total		\$ 11,636	-\$23
		7425 Expanded Learning Opp Prop98	Total		\$ 146,636	-\$238
		3226 After School Educ & Safety	1553 P49ases After Sch.educ&safety	1 - Certificated Salaries	\$ 1,018	\$1,482

ite Type	Site Code	Resource Code	Program Code	Classification	Data Sum of Expenditure	Sum of Account
						Balance
	165 Acorn Woodland K-5	3226 After School Educ & Safety	1553 P49ases After Sch.educ&safety	3 - Benefits	\$ 225	\$340
				5 - Other Services and Operating Expenditures	\$ 90,068	\$2,825
			1553 P49ases After Sch.educ&safety Total		\$ 91,311	\$4,647
		3226 After School Educ & Safety Tota	al		\$ 91,311	\$4,64
	165 Acorn Woodland K-5 Total				\$ 375,724	\$23,934
	166 Howard	3212 ESSER II	4133 Teacher Restoration Bridge	1 - Certificated Salaries	\$ -	\$0
				3 - Benefits	\$ -	\$0
			4133 Teacher Restoration Bridge Total		\$ -	\$(
		3212 ESSER II Total			\$ -	\$0
		3213 ESSER III	6251 One-time TA 2021-22	1 - Certificated Salaries	\$ 18,000	\$0
				2 - Classified Salaries	\$ 8,468	-\$338
				3 - Benefits	\$ 2,163	\$887
			6251 One-time TA 2021-22 Total		\$ 28,631	\$549
		3213 ESSER III Total			\$ 28,631	\$549
	166 Howard Total				\$ 28,631	\$549
	170 Hoover	3212 ESSER II	0040 One-Time Reading Acceleration	1 - Certificated Salaries	\$ 90,620	\$0
				3 - Benefits	\$ 46,663	\$0
			0040 One-Time Reading Acceleration Tota	Ī	\$ 137,283	\$0
			4133 Teacher Restoration Bridge	1 - Certificated Salaries	\$ 55,586	\$0
				3 - Benefits	\$ 30,662	\$(
			4133 Teacher Restoration Bridge Total		\$ 86,247	\$(
			6250 SPRING 2020-2021 MOU's	2 - Classified Salaries	\$ 939	\$0
				3 - Benefits	\$ 98	\$0
			6250 SPRING 2020-2021 MOU's Total		\$ 1,037	\$0
		3212 ESSER II Total			\$ 224,568	\$0
		3213 ESSER III 6251 One-time TA 2021-22	1 - Certificated Salaries	\$ 47,315	-\$2.687	
				2 - Classified Salaries	\$ 30,110	-\$1.638
				3 - Benefits	\$ 6,852	\$2,607
			6251 One-time TA 2021-22 Total	O Bollonia	\$ 84,276	-\$1,719
		3213 ESSER III Total	ozor one time in zozr zz rotar		\$ 84,276	-\$1,719
			99 0020 One-Time Community Positions	1 - Certificated Salaries	\$ 2,657	\$1,424
		7425 Expanded Ecanning Opp 1 10p	0020 One-Time Community 1 Controls	2 - Classified Salaries	\$ 79,117	\$1,068
				3 - Benefits	\$ 26,429	\$2,994
				4 - Books & Supplies	\$ 2,998	\$2,554
			0020 One-Time Community Positions Tota		\$ 111,200	\$5,487
			0050 One-Time Attendance Case Mgmt	5 - Other Services and Operating Expenditures	\$ 111,200	\$25,000
			0050 One-Time Attendance Case Mgmt To		\$ -	\$25,000 \$25,000
		7425 Eveneded Learning One Branch		lai	\$ 111,200	\$30,487
		7425 Expanded Learning Opp Prop98 3226 After School Educ & Safety	1553 P49ases After Sch.educ&safety	5 - Other Services and Operating Expenditures	\$ 111,200	\$30,487
		3220 After School Educ & Salety				
		2226 After School Educ 9 Sefet: Tet	1553 P49ases After Sch.educ&safety Total		,	\$2,403
	470 Haavar Tatal	3226 After School Educ & Safety Tota	al		, , , , , , , , , , , , , , , , , , , ,	\$2,403
	170 Hoover Total	. 2042 ECCED II	0020 One Time Townshed Tutorium	5 Other Comitees and Oneseting From 1th 1	\$ 532,147	\$31,171
	172 Fred T Korematsu Discovery	3212 ESSER II	0030 One-Time Targeted Tutoring	5 - Other Services and Operating Expenditures	\$ -	\$40,000
			0030 One-Time Targeted Tutoring Total	O. Obsasification to the design	\$ -	\$40,000
			0035 One-Time TK-2 Reading Tutors	2 - Classified Salaries	\$ 15,693	\$0
				3 - Benefits	\$ 5,378	-\$5
			0035 One-Time TK-2 Reading Tutors Total		\$ 21,071	-\$8
			0040 One-Time Reading Acceleration	1 - Certificated Salaries	\$ 30,697	\$0
				3 - Benefits	\$ 14,758	-\$743
			0040 One-Time Reading Acceleration Total	1	\$ 45,455	-\$743

Site Type	Site Code	Resource Code	Program Code	Classification	Data Sum of Expenditure	Sum of
						Account Balance
Elementary School	172 Fred T Korematsu Discovery	3212 ESSER II	6250 SPRING 2020-2021 MOU's	1 - Certificated Salaries	\$ 1,600	\$
				3 - Benefits	\$ 217	\$
			6250 SPRING 2020-2021 MOU's Total		\$ 1,817	\$
		3212 ESSER II Total			\$ 68,343	\$39,25
		3213 ESSER III	6251 One-time TA 2021-22	1 - Certificated Salaries	\$ 40,115	-\$3,48
				2 - Classified Salaries	\$ 24,346	-\$2,10
				3 - Benefits	\$ 6,322	-\$67
			6251 One-time TA 2021-22 Total		\$ 70,783	-\$6,26
		3213 ESSER III Total			\$ 70,783	-\$6,26
		7425 Expanded Learning Opp Prop9	0025 One-Time Mental Health	1 - Certificated Salaries	\$ 30,741	\$
				3 - Benefits	\$ 10,162	\$
			0025 One-Time Mental Health Total		\$ 40,902	\$
		7425 Expanded Learning Opp Prop98	Total		\$ 40,902	\$1
		3226 After School Educ & Safety	1553 P49ases After Sch.educ&safety	1 - Certificated Salaries	\$ 2,118	\$379
		,	,	2 - Classified Salaries	\$ 861	\$3,592
				3 - Benefits	\$ 570	\$1,53
				5 - Other Services and Operating Expenditures	\$ 113,641	\$2.186
			1553 P49ases After Sch.educ&safety Total		\$ 117,189	\$7,69
		3226 After School Educ & Safety Total	Tool Tours of Monday Tour	-	\$ 117,189	\$7,69
	172 Fred T Korematsu Discovery				\$ 297,218	\$40,68
	175 Manzanita Seed	3212 ESSER II	0030 One-Time Targeted Tutoring	1 - Certificated Salaries	\$ 43,701	\$(
	170 Marizarita occu	OZ IZ EGGER II	0000 One-Time rangeled ratoring	3 - Benefits	\$ 9.636	\$(
			0030 One-Time Targeted Tutoring Total	0 - Beliellis	\$ 53,337	\$(
			6250 SPRING 2020-2021 MOU's	1 - Certificated Salaries	\$ 1,836	\$(
			0230 31 KING 2020-2021 WOO'S	2 - Classified Salaries	\$ 1,400	\$(
				3 - Benefits	\$ 377	\$(
			6250 SPRING 2020-2021 MOU's Total	3 - Deliellis	\$ 3,613	\$(
		3212 ESSER II Total				\$(
		3213 ESSER III Total	6251 One-time TA 2021-22	1 - Certificated Salaries	\$ 56,950 \$ 60,285	-\$9,75
		3213 ESSEK III	6251 Offe-time TA 2021-22	2 - Classified Salaries	, , , , , , ,	
					. ,	-\$2,312
			0054 O	3 - Benefits	\$ 8,500	\$3,990
		2010 50055 !!! 7	6251 One-time TA 2021-22 Total		\$ 100,307	-\$8,079
		3213 ESSER III Total	0000 0 Ti 0 'i D 'ii	0 B 6	\$ 100,307	-\$8,079
		7425 Expanded Learning Opp Prop9		3 - Benefits	\$ -	\$243
			0020 One-Time Community Positions Tot		\$ -	\$243
			0025 One-Time Mental Health	5 - Other Services and Operating Expenditures	\$ 36,352	\$0
			0025 One-Time Mental Health Total		\$ 36,352	\$(
			0045 One-Time Restorative Justice	2 - Classified Salaries	\$ 37,933	-\$904
				_3 - Benefits	\$ 23,095	-\$494
			0045 One-Time Restorative Justice Total		\$ 61,028	-\$1,398
		7425 Expanded Learning Opp Prop98			\$ 97,380	-\$1,15
		3226 After School Educ & Safety	1553 P49ases After Sch.educ&safety	1 - Certificated Salaries	\$ -	\$2,500
				3 - Benefits	\$ -	\$565
				5 - Other Services and Operating Expenditures	\$ 114,716	\$11,106
			1553 P49ases After Sch.educ&safety Total	al	\$ 114,716	\$14,17°
		3226 After School Educ & Safety Total				\$14,17
	175 Manzanita Seed Total				\$ 369,353	\$4,937
	177 Esperanza Academy	3212 ESSER II	0040 One-Time Reading Acceleration	1 - Certificated Salaries	\$ 34,239	\$26,768
			•	3 - Benefits	\$ 12,677	\$9,104
				5 - Other Services and Operating Expenditures	\$ 3,000	\$(

Туре	Site Code	Resource Code	Program Code	Classification	Data Sum of Expenditure	Sum of
						Account Balance
entary School	177 Esperanza Academy	3212 ESSER II	0040 One-Time Reading Acceleration Total	_ al	\$ 49,916	\$35,872
	177 Esporanza / todadomy	OZ IZ EGGEIVII	6250 SPRING 2020-2021 MOU's	1 - Certificated Salaries	\$ 320	\$(
			0200 01 1 11110 2020 2021 11100 0	3 - Benefits	\$ 71	\$1
			6250 SPRING 2020-2021 MOU's Total	o Denome	\$ 391	\$
		3212 ESSER II Total			\$ 50,307	\$35,87
		3213 ESSER III	6251 One-time TA 2021-22	1 - Certificated Salaries	\$ 60,373	-\$4,54
				2 - Classified Salaries	\$ 26,687	-\$7,89
				3 - Benefits	\$ 8,698	-\$1,33
			6251 One-time TA 2021-22 Total	_	\$ 95,758	-\$13,78
		3213 ESSER III Total			\$ 95,758	-\$13,78
		7425 Expanded Learning Opp Prop	9 0020 One-Time Community Positions	2 - Classified Salaries	\$ 83,116	\$(
		r izo zapanaou zoaninig opp i ropi	3020 3110 11110 301111111111, 1 301110110	3 - Benefits	\$ 42,530	\$(
			0020 One-Time Community Positions Tot	_	\$ 125,646	\$(
			0025 One-Time Mental Health	2 - Classified Salaries	\$ 8.684	\$0
			COZO CITO TIMIO MONICI FIGURALI	3 - Benefits	\$ 8,161	\$(
				5 - Other Services and Operating Expenditures	\$ 29,501	\$15,499
			0025 One-Time Mental Health Total	_ Callot Col vioco and Operating Experialitates	\$ 46.346	\$15,499
		7425 Expanded Learning Opp Prop98			\$ 171,992	\$15,499
		3226 After School Educ & Safety	1553 P49ases After Sch.educ&safety	1 - Certificated Salaries	\$ -	\$2,500
		3220 Aiter Ochool Educ & Galety	1000 1 40a3c3 Alter Coll.educusalety	2 - Classified Salaries	\$ -	\$4,45
				3 - Benefits	\$ -	\$2,160
				5 - Other Services and Operating Expenditures	\$ 123,063	\$1,25
			1553 P49ases After Sch.educ&safety Tota		\$ 123,063	\$10,36
		3226 After School Educ & Safety Tota		21	\$ 123,063	\$10,367
	177 Esperanza Academy Total	0220 Anter Ochoor Edde & Galety Tota			\$ 441,120	\$47,956
	178 Bridges Academy @ Melros	3212 ESSER II	0030 One-Time Targeted Tutoring	5 - Other Services and Operating Expenditures	\$ 35,000	\$(
	170 Bridges Academy @ Weiros	SZ IZ EGGEIT II	0030 One-Time Targeted Tutoring Total	0 - Other Oct vices and Operating Expericitares	\$ 35,000	\$(
			0040 One-Time Reading Acceleration	1 - Certificated Salaries	\$ 96,929	\$(
			0040 One-Time Reading Acceleration	3 - Benefits	\$ 22,422	\$342
			0040 One-Time Reading Acceleration Total	_	\$ 119,351	\$342
			4133 Teacher Restoration Bridge	1 - Certificated Salaries	\$ 44,307	\$7,523
			4133 Teacher Residiation Bridge	3 - Benefits	\$ 10,971	\$16,73
			4133 Teacher Restoration Bridge Total	3 - Delicitis	\$ 55,278	\$10,75 \$24,254
			6250 SPRING 2020-2021 MOU's	1 - Certificated Salaries	\$ 3,526	\$24,25
			0230 31 KING 2020-2021 MICO S	2 - Classified Salaries	\$ 600	\$(
				3 - Benefits	\$ 708	\$0
			6250 SPRING 2020-2021 MOU's Total	3 - Dellellis	\$ 4,834	\$(
		3212 ESSER II Total	6250 SPRING 2020-2021 MOU \$ 10tal		\$ 214,463	\$24,59
		3213 ESSER III	6251 One-time TA 2021-22	1 - Certificated Salaries	\$ 69,271	-\$3,487
		3213 E33EK III	0231 Offe-time TA 2021-22	2 - Classified Salaries	\$ 17,565	-\$3,467 -\$1,63
				3 - Benefits	\$ 8,464	\$1,709
			6251 One-time TA 2021-22 Total	3 - Delients	\$ 95,300	
		2212 ESSER III Total	6251 Offe-time TA 2021-22 Total		7,	-\$3,410
		3213 ESSER III Total	1552 Dillogge After Cab adualf-t-	1 Cartificated Calarias	\$ 95,300 \$ -	-\$3,410
		3226 After School Educ & Safety	1553 P49ases After Sch.educ&safety	1 - Certificated Salaries 3 - Benefits	\$ - \$ -	\$2,500
						\$613
			AFFO DAGGER Afford Call and a control of the	5 - Other Services and Operating Expenditures	\$ 91,012	\$2,226
		2000 After Celeral Edition 2 October 7 :	1553 P49ases After Sch.educ&safety Tota	31	\$ 91,012	\$5,339
	470 Pulders Assets and City	3226 After School Educ & Safety Tota	II		\$ 91,012	\$5,339
	178 Bridges Academy @ Melros	e iotai			\$ 400,776	\$26,525

Site Type	Site Code	Resource Code	Program Code	Classification	Data Sum of Expenditure	Sum of
one type	Cho Codo	110000100 0000	Trogram codo	Oldosinodion	Cam of Exponditure	Account Balance
Elementary School	179 Manzanita Community School	3212 ESSER II	0030 One-Time Targeted Tutoring Total		\$ -	\$55,000
			0035 One-Time TK-2 Reading Tutors	2 - Classified Salaries	\$ 20,069	\$(
			3	3 - Benefits	\$ 6.765	\$1
			0035 One-Time TK-2 Reading Tutors Total		\$ 26,834	\$
			6250 SPRING 2020-2021 MOU's	1 - Certificated Salaries	\$ 3,787	\$
				3 - Benefits	\$ 380	\$
			6250 SPRING 2020-2021 MOU's Total		\$ 4,167	\$
		3212 ESSER II Total	0200 01 14110 2020 2021 11100 0 10441		\$ 31,000	\$55,00
		3213 ESSER III	6251 One-time TA 2021-22	1 - Certificated Salaries	\$ 70,438	-\$4,56
		02.10 2002.11.III	0201 0110 11110 111 2021 22	2 - Classified Salaries	\$ 39,349	-\$2,58
				3 - Benefits	\$ 11,448	\$2,91
			6251 One-time TA 2021-22 Total	o - Benefits	\$ 121,236	-\$4,23
		3213 ESSER III Total	0231 One-time IA 2021-22 Iotal		\$ 121,236	-\$4,23
			0020 One-Time Community Positions	2 - Classified Salaries	\$ 84,341	\$36
		7423 Expanded Learning Opp 1 10p3	0020 One-Time Community Fositions	3 - Benefits	\$ 26,243	\$8
			0020 One-Time Community Positions Total		\$ 20,243 \$ 110,584	\$444
		7425 Expanded Learning Opp Prop98		1	\$ 110,584	\$444
		3226 After School Educ & Safety	1553 P49ases After Sch.educ&safety	1 - Certificated Salaries	\$ 110,364	\$2,50
		3226 Alter School Educ & Salety	1555 P49ases Aller Schleducasalety		\$ -	
				3 - Benefits	•	\$56
			AFFO DAO Afford Only a design of the Total	5 - Other Services and Operating Expenditures	\$ 113,289	\$2,82
		0000 After Oak and Edward Oafste Tatal	1553 P49ases After Sch.educ&safety Tota		\$ 113,289	\$5,89
	170.11	3226 After School Educ & Safety Total			\$ 113,289	\$5,89
	179 Manzanita Community Scho				\$ 376,109	\$57,099
182 Martin Luther King	182 Martin Luther King Jr. K-3	3212 ESSER II	0030 One-Time Targeted Tutoring	1 - Certificated Salaries	\$ 7,739	\$8,390
				3 - Benefits	\$ 1,225	\$2,64
			0030 One-Time Targeted Tutoring Total		\$ 8,963	\$11,037
			0035 One-Time TK-2 Reading Tutors	2 - Classified Salaries	\$ 9,579	\$108,040
				3 - Benefits	\$ 2,171	\$76,16
			0035 One-Time TK-2 Reading Tutors Total		\$ 11,750	\$184,202
			0040 One-Time Reading Acceleration	1 - Certificated Salaries	\$ -	\$55,586
				3 - Benefits	\$ -	\$23,911
			0040 One-Time Reading Acceleration Total		\$ -	\$79,497
			4133 Teacher Restoration Bridge	1 - Certificated Salaries	\$ 62,541	\$0
				3 - Benefits	\$ 14,103	\$1
			4133 Teacher Restoration Bridge Total		\$ 76,644	\$1
		3212 ESSER II Total			\$ 97,356	\$274,737
		3213 ESSER III	6251 One-time TA 2021-22	1 - Certificated Salaries	\$ 64,271	-\$3,487
				2 - Classified Salaries	\$ 30,169	-\$1,434
				3 - Benefits	\$ 9,424	\$1,357
			6251 One-time TA 2021-22 Total		\$ 103,864	-\$3,565
		3213 ESSER III Total			\$ 103,864	-\$3,56
		7425 Expanded Learning Opp Prop9	0050 One-Time Attendance Case Mgmt	2 - Classified Salaries	\$ 28,305	\$0
				3 - Benefits	\$ 15,369	\$0
			0050 One-Time Attendance Case Mgmt To	tal	\$ 43,674	\$(
		7425 Expanded Learning Opp Prop98			\$ 43,674	\$1
		3226 After School Educ & Safety	1553 P49ases After Sch.educ&safety	1 - Certificated Salaries	\$ 9,028	\$3,55
			2	3 - Benefits	\$ 1,991	\$1,027
				5 - Other Services and Operating Expenditures	\$ 96,718	\$8,10
			1553 P49ases After Sch.educ&safety Tota		\$ 107,737	\$12,687
		3226 After School Educ & Safety Total	1000 1 400000 Arter Conteducada City Tota		\$ 107,737	\$12,687

Site Type	Site Code	Resource Code	Program Code	Classification	Data Sum of Expenditure	Sum of Account
Elementary School	182 Martin Luther King	n.lr. K-3 Total			\$ 352.631	Balance \$283,858
	183 Prescott	3212 ESSER II	0035 One-Time TK-2 Reading Tutors	2 - Classified Salaries	\$ 10,316	\$126
	100 1 10000	02.12.2302.11.11	cooc one time the producing rates	3 - Benefits	\$ 1,737	\$14
			0035 One-Time TK-2 Reading Tutors Tota	-	\$ 12,053	\$14 ⁻
		3212 ESSER II Total		•	\$ 12,053	\$14
		3213 ESSER III	6251 One-time TA 2021-22	1 - Certificated Salaries	\$ 24,115	-\$1.487
		0210 200211111	020 1 0110 11110 171 202 1 22	2 - Classified Salaries	\$ 16,885	-\$1,60
				3 - Benefits	\$ 4,785	\$1,16
			6251 One-time TA 2021-22 Total		\$ 45,784	-\$1,92
		3213 ESSER III Total	ozor one unio iA zozi zz rotai		\$ 45,784	-\$1,926
		7425 Expanded Learning Opp Pro	p9l 0020 One-Time Community Positions	2 - Classified Salaries	\$ 73,708	-\$2,89
		1420 Expanded Estanning Opp 110	por cozo ene rimo community i conteno	3 - Benefits	\$ 44,391	-\$339
			0020 One-Time Community Positions Total		\$ 118,099	-\$3,230
			0025 One-Time Mental Health	4 - Books & Supplies	\$ -	\$5.000
			0020 One-Time Wental Fleatin	5 - Other Services and Operating Expenditures	\$ 60,000	\$0,000
			0025 One-Time Mental Health Total	0 - Other Services and Operating Expericitures	\$ 60,000	\$5,000
		7425 Expanded Learning Opp Prop9			\$ 178,099	\$1,770
		3226 After School Educ & Safety	1553 P49ases After Sch.educ&safety	1 - Certificated Salaries	\$ 1,925	\$575
		3220 Aiter School Educ & Salety	1000 1 40a3c3 Alter Contedudadatety	3 - Benefits	\$ 424	\$150
				4 - Books & Supplies	\$ -	\$11.106
				5 - Other Services and Operating Expenditures	\$ 86,861	\$45,039
			1553 P49ases After Sch.educ&safety Tota		\$ 89,211	\$56,869
		3226 After School Educ & Safety Tot		II .	\$ 89,211	\$56,869
	183 Prescott Total	3220 Aitel School Educ & Salety Tot	lai		\$ 325,147	\$56,854
		nmunity Sch 3212 ESSER II	0030 One-Time Targeted Tutoring	2 - Classified Salaries	\$ 6,267	\$18,733
	100 International Con	Illumity 301 3212 E33EK II	0030 Offe-Time Targeted Tutoring	3 - Benefits	\$ 1,682	-\$1,682
			0030 One-Time Targeted Tutoring Total	3 - Deficitis	\$ 7,949	-φ1,002 \$17,051
				2. Classified Calarias	\$ 26,269	. ,
			0040 One-Time Reading Acceleration	2 - Classified Salaries 3 - Benefits	,	-\$6,692
				5 - Other Services and Operating Expenditures	\$ 6,059 \$ -	-\$648 \$15,000
			2040 One Time Deading Assolution Tel		•	
			0040 One-Time Reading Acceleration Total		\$ 32,328	\$7,660
			4133 Teacher Restoration Bridge	1 - Certificated Salaries 3 - Benefits	\$ 144,863 \$ 50.116	\$727
			4400 Tarakan Bartandian Baldan Tatak	3 - Benefits		\$167
			4133 Teacher Restoration Bridge Total	1 - Certificated Salaries	\$ 194,979 \$ 145	\$89 4
			6250 SPRING 2020-2021 MOU's			\$C
			6250 SPRING 2020-2021 MOU's Total	3 - Benefits	\$ 31 \$ 176	\$C
		2242 ESSER II T-4-I	6250 SPRING 2020-2021 MOU S TOTAL		7	
		3212 ESSER II Total 3213 ESSER III	6251 One-time TA 2021-22	1 - Certificated Salaries	\$ 235,432 \$ 46,115	\$25,605 -\$1,487
		3213 ESSER III	6251 One-time 1A 2021-22			
				2 - Classified Salaries	\$ 31,473	-\$3,238
			COE4 One time TA COO4 CO T-4-1	3 - Benefits	\$ 8,954	\$2,049
		2042 FOCED III T. (-)	6251 One-time TA 2021-22 Total		\$ 86,541	-\$2,676
		3213 ESSER III Total	4550 D40 A5 O-b b C C	O. Olaveificat Outseiler	\$ 86,541	-\$2,676
		3226 After School Educ & Safety	1553 P49ases After Sch.educ&safety	2 - Classified Salaries	\$ 5,576	-\$1,123
				3 - Benefits	\$ 1,134	\$413
				4 - Books & Supplies	\$ -	\$3,065
				5 - Other Services and Operating Expenditures	\$ 71,121	\$28,496
			1553 P49ases After Sch.educ&safety Tota	1	\$ 77,832	\$30,851
		3226 After School Educ & Safety Tot	tal		\$ 77,832	\$30,851
	186 International Com	munity School Total			\$ 399,805	\$53,779

Site Type	Site Code	Resource Code	Program Code	Classification	Data Sum of Expenditure	Sum of
nic Type	Cite Code	Nessure Code	r rogiam code	Ciassincation	Cum of Experientare	Account Balance
Elementary School	190 Think College Now	3212 ESSER II	0035 One-Time TK-2 Reading Tutors	2 - Classified Salaries	\$ 10,233	\$0
			<u> </u>	3 - Benefits	\$ 3,547	\$2
			0035 One-Time TK-2 Reading Tutors Total		\$ 13,780	\$2
			0040 One-Time Reading Acceleration	1 - Certificated Salaries	\$ 18,101	\$7,05
				3 - Benefits	\$ 5,405	-\$10
			0040 One-Time Reading Acceleration Total	ı	\$ 23,506	\$6,95
		3212 ESSER II Total			\$ 37,287	\$6,95
		3213 ESSER III	6251 One-time TA 2021-22	1 - Certificated Salaries	\$ 43,115	-\$2,48
				2 - Classified Salaries	\$ 26,290	-\$1,96
				3 - Benefits	\$ 7,010	\$43
			6251 One-time TA 2021-22 Total	•	\$ 76,415	-\$4,00
		3213 ESSER III Total			\$ 76,415	-\$4,009
		7425 Expanded Learning Opp Prop	99 0025 One-Time Mental Health	1 - Certificated Salaries	\$ 62,985	\$(
		. 120 Expanded Leanning Opp 1 10p	SOZO ONO TIMO MONIAL FISALLI	3 - Benefits	\$ 16,386	\$(
			0025 One-Time Mental Health Total	o Bononto	\$ 79,371	\$(
		7425 Expanded Learning Opp Prop98			\$ 79,371	\$(
		3226 After School Educ & Safety	1553 P49ases After Sch.educ&safety	1 - Certificated Salaries	\$ 655	\$1.846
		3220 Aitel Collool Educ & Calety	1000 1 40d3c3 Aller Coll.cadod3alety	2 - Classified Salaries	\$ -	\$4,453
				3 - Benefits	\$ 144	\$1,96
				5 - Other Services and Operating Expenditures	\$ 70,666	\$53,92
			1553 P49ases After Sch.educ&safety Tota		\$ 70,000 \$ 71,465	\$62,19
		3226 After School Educ & Safety Total			\$ 71,465 \$ 71,465	\$62,194
3	400 Think Callege New Total	3226 After School Educ & Salety Tota	ai			, .
	190 Think College Now Total 192 Rise	2042 ECCED II	0020 One Time Terreted Transing	Cother Complete and Operation Franchistan	\$ 264,538 \$ 35,000	\$65,143 \$90,000
	192 Rise	3212 ESSER II	0030 One-Time Targeted Tutoring	5 - Other Services and Operating Expenditures		
		2040 FCCED II T-4-1	0030 One-Time Targeted Tutoring Total		\$ 35,000	\$90,000
		3212 ESSER II Total 3213 ESSER III 6251 One-time TA 2021-22	1 - Certificated Salaries	\$ 35,000	\$90,000	
		3213 ESSER III	6251 One-time 1A 2021-22		\$ 32,115 \$ 4.256	-\$1,487
				2 - Classified Salaries	,	-\$339
				3 - Benefits	\$ 3,808	\$675
			6251 One-time TA 2021-22 Total		\$ 40,179	-\$1,152
		3213 ESSER III Total			\$ 40,179	-\$1,152
		7425 Expanded Learning Opp Prop		5 - Other Services and Operating Expenditures	\$ -	\$75,000
			0025 One-Time Mental Health Total		-	\$75,000
		7425 Expanded Learning Opp Prop98			\$ -	\$75,000
		3226 After School Educ & Safety	1553 P49ases After Sch.educ&safety	1 - Certificated Salaries	\$ 963	\$1,538
				3 - Benefits	\$ 212	\$353
				5 - Other Services and Operating Expenditures	\$ 52,850	\$112,485
			1553 P49ases After Sch.educ&safety Tota		\$ 54,025	\$114,37
		3226 After School Educ & Safety Tota	al		\$ 54,025	\$114,37
	192 Rise Total				\$ 129,204	\$278,223
	193 Reach Academy	3212 ESSER II	6250 SPRING 2020-2021 MOU's	1 - Certificated Salaries	\$ 2,796	\$0
				3 - Benefits	\$ 207	\$0
			6250 SPRING 2020-2021 MOU's Total		\$ 3,003	\$0
		3212 ESSER II Total			\$ 3,003	\$0
		3213 ESSER III	0065 OneTime Enrollment Stable	1 - Certificated Salaries	\$ 35,486	\$514
				3 - Benefits	\$ 12,428	\$253
			0065 OneTime Enrollment Stable Total		\$ 47,914	\$768
			6251 One-time TA 2021-22	1 - Certificated Salaries	\$ 55,366	-\$2,52
				2 - Classified Salaries	\$ 35,527	-\$2,12
				3 - Benefits	\$ 8,699	\$666

уре	Site Code	Resource Code	Program Code	Classification	Data Sum of Expenditure	Sum of
,,,,	Cito Codo	Troccuind Coup	Trogram Codo	Classification	Culti of Expolation	Account Balance
ntary School	193 Reach Academy	3213 ESSER III	6251 One-time TA 2021-22 Total		\$ 99,592	-\$3,98
		3213 ESSER III Total			\$ 147,506	-\$3,21
		7425 Expanded Learning Opp Prop9	0020 One-Time Community Positions	2 - Classified Salaries	\$ 24,976	\$1
				3 - Benefits	\$ 14,528	\$
				5 - Other Services and Operating Expenditures	\$ 23,000	\$
			0020 One-Time Community Positions Tota		\$ 62,504	\$
				1 - Certificated Salaries	\$ 81,694	\$
				3 - Benefits	\$ 35,361	\$47
			0025 One-Time Mental Health Total		\$ 117,055	\$47
				2 - Classified Salaries	\$ 73,908	\$
				3 - Benefits	\$ 20,226	\$
			0045 One-Time Restorative Justice Total	20.10.110	\$ 94,134	\$
		7425 Expanded Learning Opp Prop98			\$ 273,693	\$47
		3226 After School Educ & Safety	1553 P49ases After Sch.educ&safety	1 - Certificated Salaries	\$ 2,464	\$34
		ozzo / ittol collegi zade a calety		2 - Classified Salaries	\$ 8,459	\$2,54
				3 - Benefits	\$ 2.378	\$2,000
				4 - Books & Supplies	\$ 8,349	\$2,000
				5 - Other Services and Operating Expenditures	\$ 47,480	\$67,47
193 Reach Academy 194 Sankofa United			1553 P49ases After Sch.educ&safety Total		\$ 69,130	\$72,05
		2226 After Cohool Edua & Cofety Total			\$ 69,130	\$72,05 \$72,05
	402 Decel Academy Total	3226 After School Educ & Safety Total			\$ 493.332	
		3212 ESSER II	0000 One Time Toward I transfer	F. Other Consises and Oncorting Funcionity		\$69,312
	194 Sankola United Elem	3212 ESSER II		5 - Other Services and Operating Expenditures	\$ -	\$24,075
			0030 One-Time Targeted Tutoring Total	4 October 10 decision	\$ -	\$24,075
			<u>U</u>	1 - Certificated Salaries	\$ 3,619	\$8,47
				3 - Benefits	\$ 806	\$1,492
				5 - Other Services and Operating Expenditures	\$ 51,925	\$3,000
			0040 One-Time Reading Acceleration Tota		\$ 56,349	\$12,969
				1 - Certificated Salaries	\$ 26,950	\$146
				3 - Benefits	\$ 15,103	\$33
			2236 Blueprint Transition cohort 2 Total		\$ 42,053	\$179
			3	1 - Certificated Salaries	\$ 134,595	\$398
				3 - Benefits	\$ 57,756	\$89
			4133 Teacher Restoration Bridge Total		\$ 192,351	\$484
				1 - Certificated Salaries	\$ 1,013	\$0
				3 - Benefits	\$ 88	\$0
			6250 SPRING 2020-2021 MOU's Total		\$ 1,102	\$0
		3212 ESSER II Total			\$ 291,855	\$37,707
		3213 ESSER III	6251 One-time TA 2021-22	1 - Certificated Salaries	\$ 47,115	-\$2,48
				2 - Classified Salaries	\$ 22,706	-\$2,50
				3 - Benefits	\$ 7,440	\$3,289
			6251 One-time TA 2021-22 Total		\$ 77,262	-\$1,70
		3213 ESSER III Total			\$ 77,262	-\$1,70
		3226 After School Educ & Safety	1553 P49ases After Sch.educ&safety	5 - Other Services and Operating Expenditures	\$ 115,045	\$20,64
			1553 P49ases After Sch.educ&safety Total		\$ 115,045	\$20,64
		3226 After School Educ & Safety Total			\$ 115,045	\$20,64
	194 Sankofa United Elem Total	,			\$ 484,162	\$56,64
	169 Oakland Academy of Knowle	3212 ESSER II	0030 One-Time Targeted Tutoring	1 - Certificated Salaries	\$ 38,709	\$(
	,			3 - Benefits	\$ 19,476	\$(
			0030 One-Time Targeted Tutoring Total		\$ 58,184	\$(
				2 - Classified Salaries	\$ 18,914	\$0

Site Type	Site Code	Resource Code	Program Code	Classification	Data Sum of Expenditure	Sum of Account
		2010 70077 !!				Balance
	169 Oakland Academy of Knowle	€ 3212 ESSER II	0035 One-Time TK-2 Reading Tutors	3 - Benefits	\$ 9,382	\$
			0035 One-Time TK-2 Reading Tutors Total		\$ 28,297	\$
			4133 Teacher Restoration Bridge	1 - Certificated Salaries	\$ 146,913	\$
				3 - Benefits	\$ 48,787	\$
			4133 Teacher Restoration Bridge Total		\$ 195,700	\$
			6250 SPRING 2020-2021 MOU's	1 - Certificated Salaries	\$ 1,036	9
				3 - Benefits	\$ 91	9
			6250 SPRING 2020-2021 MOU's Total		\$ 1,128	
		3212 ESSER II Total			\$ 283,308	
		3213 ESSER III	6251 One-time TA 2021-22	1 - Certificated Salaries	\$ 24,627	-\$1,4
				2 - Classified Salaries	\$ 53,955	-\$3,96
				3 - Benefits	\$ 8,740	-\$6
			6251 One-time TA 2021-22 Total		\$ 87,323	-\$6,1
		3213 ESSER III Total			\$ 87,323	-\$6,1
		7425 Expanded Learning Opp Prop9	0020 One-Time Community Positions	2 - Classified Salaries	\$ 89,172	-\$85
				3 - Benefits	\$ 38,968	-\$10
			0020 One-Time Community Positions Total		\$ 128,140	-\$9
			0045 One-Time Restorative Justice	2 - Classified Salaries	\$ 72,873	\$67
				3 - Benefits	\$ 24,952	\$23
			0045 One-Time Restorative Justice Total		\$ 97,824	\$9
		7425 Expanded Learning Opp Prop98	Total		\$ 225,965	-\$5
		3226 After School Educ & Safety	1553 P49ases After Sch.educ&safety	1 - Certificated Salaries	\$ 2,464	\$3
				3 - Benefits	\$ 543	\$3
				4 - Books & Supplies	\$ -	\$10,02
				5 - Other Services and Operating Expenditures	\$ 101,716	\$67
			1553 P49ases After Sch.educ&safety Total		\$ 104,724	\$10,76
		3226 After School Educ & Safety Total			\$ 104,724	\$10,76
	169 Oakland Academy of Knowle	edge Total			\$ 701,319	\$4,60
	131 Laurel Elementary	3212 ESSER II	0030 One-Time Targeted Tutoring	1 - Certificated Salaries	\$ 43,535	9
				2 - Classified Salaries	\$ 15,696	\$15,31
				3 - Benefits	\$ 11,747	\$8,67
				5 - Other Services and Operating Expenditures	\$ 5,000	\$
			0030 One-Time Targeted Tutoring Total		\$ 75,979	\$23.99
			0040 One-Time Reading Acceleration	5 - Other Services and Operating Expenditures	\$ 24,850	\$15
			0040 One-Time Reading Acceleration Tota		\$ 24,850	\$15
			4133 Teacher Restoration Bridge	1 - Certificated Salaries	\$ 59,560	9.5
				3 - Benefits	\$ 22,710	9
			4133 Teacher Restoration Bridge Total	,	\$ 82,270	9
			6250 SPRING 2020-2021 MOU's	1 - Certificated Salaries	\$ 800	9
			0200 01 1 11110 2020 2021 11100 0	3 - Benefits	\$ 176	9
			6250 SPRING 2020-2021 MOU's Total	O Benonia	\$ 976	•
		3212 ESSER II Total	CLOU OF THIS EVEN-LUL I MIGO 3 TOTAL		\$ 184,075	\$24,14
		3213 ESSER III	6251 One-time TA 2021-22	1 - Certificated Salaries	\$ 61,722	-\$4,72
		32 10 200211 III	5251 Ono amo 171 2021-22	2 - Classified Salaries	\$ 24,031	-\$2,39
				3 - Benefits	\$ 8,288	-φ2,38 \$14
			6251 One-time TA 2021-22 Total	o - Delicino	\$ 94,040	-\$6,97
		3213 ESSER III Total	0231 Offe-time IA 2021-22 Total		+,	. ,
			0045 One Time Posterative Justice	5 Other Services and Operating Expanditures		-\$6,97
		1425 Expanded Learning Opp Props	0045 One-Time Restorative Justice 0045 One-Time Restorative Justice Total	5 - Other Services and Operating Expenditures	\$ 73,350 \$ 73,350	\$1,65 \$1,6 5
	74					

					Data	
Site Type	Site Code	Resource Code	Program Code	Classification	Sum of Expenditure	Sum of Account Balance
Elementary School	131 Laurel Elementary	3226 After School Educ & Safety	1553 P49ases After Sch.educ&safety	1 - Certificated Salaries	\$ 2,464	\$36
				3 - Benefits	\$ 553	\$60
				5 - Other Services and Operating Expenditures	\$ 85,165	\$25,951
			1553 P49ases After Sch.educ&safety Total	al	\$ 88,183	\$26,047
		3226 After School Educ & Safety Total			\$ 88,183	\$26,047
	131 Laurel Elementary Total				\$ 439,648	\$44,858
	115 Emerson Elementary	3212 ESSER II	0030 One-Time Targeted Tutoring	5 - Other Services and Operating Expenditures	\$ 15,000	\$15,000
			0030 One-Time Targeted Tutoring Total		\$ 15,000	\$15,000
			6250 SPRING 2020-2021 MOU's	2 - Classified Salaries	\$ 748	\$0
				3 - Benefits	\$ 85	\$0
			6250 SPRING 2020-2021 MOU's Total		\$ 833	\$0
		3212 ESSER II Total			\$ 15,833	\$15,000
		3213 ESSER III	6251 One-time TA 2021-22	1 - Certificated Salaries	\$ 57,115	-\$2,487
				2 - Classified Salaries	\$ 69,936	-\$4,975
				3 - Benefits	\$ 12,983	\$1,632
			6251 One-time TA 2021-22 Total		\$ 140,034	-\$5,831
		3213 ESSER III Total			\$ 140,034	-\$5,831
		7425 Expanded Learning Opp Prop9	0020 One-Time Community Positions	2 - Classified Salaries	\$ 32,205	\$0
				3 - Benefits	\$ 14,647	\$1
			0020 One-Time Community Positions Tot	al	\$ 46,853	\$1
			0025 One-Time Mental Health	5 - Other Services and Operating Expenditures	\$ -	\$15,000
			0025 One-Time Mental Health Total		\$ -	\$15,000
		7425 Expanded Learning Opp Prop98	Total		\$ 46,853	\$15,001
		3226 After School Educ & Safety		1 - Certificated Salaries	\$ 2,416	\$80
			3 - Benefits	\$ 533	\$28	
				5 - Other Services and Operating Expenditures	\$ 112,273	\$28,148
			1553 P49ases After Sch.educ&safety Total	al · · · · · · ·	\$ 115,221	\$28,256
		3226 After School Educ & Safety Total			\$ 115,221	\$28,256
	115 Emerson Elementary Total	_			\$ 317,941	\$52,426
	168 Carl B. Munck Elementary	3212 ESSER II	0035 One-Time TK-2 Reading Tutors	2 - Classified Salaries	\$ 45,192	\$97
			· ·	3 - Benefits	\$ 26,655	\$34
			0035 One-Time TK-2 Reading Tutors Total	Ī	\$ 71,847	\$131
		3212 ESSER II Total			\$ 71,847	\$131
		3213 ESSER III	6251 One-time TA 2021-22	1 - Certificated Salaries	\$ 38,271	-\$1,487
				2 - Classified Salaries	\$ 30,839	-\$2,273
				3 - Benefits	\$ 7,075	\$2,353
			6251 One-time TA 2021-22 Total		\$ 76,185	-\$1,408
		3213 ESSER III Total			\$ 76,185	-\$1,408
			0020 One-Time Community Positions	2 - Classified Salaries	\$ 70,860	-\$3,304
		3 111 11	,	3 - Benefits	\$ 40,230	\$358
			0020 One-Time Community Positions Tot	_	\$ 111.089	-\$2.945
		7425 Expanded Learning Opp Prop98		***	\$ 111,089	-\$2,945
		3226 After School Educ & Safety	1553 P49ases After Sch.educ&safety	1 - Certificated Salaries	\$ -	\$2,500
				2 - Classified Salaries	\$ 46,757	-\$10,007
				3 - Benefits	\$ 23,426	-\$593
				4 - Books & Supplies	\$ -	\$95
				5 - Other Services and Operating Expenditures	\$ 59,227	\$4.723
			1553 P49ases After Sch.educ&safety Total		\$ 129,410	-\$3,283
		3226 After School Educ & Safety Total		4	\$ 129,410	-\$3,283
		otal			\$ 388,531	-\$7,506

Site Tune	Sita Cada	Bassuras Cada	Dragram Code	Classification	Data Sum of Expenditure	Sum of
ite Type	Site Code	Resource Code	Program Code	Classification	Sum of Expenditure	Account Balance
Elementary School	181 Encompass Academy	3212 ESSER II	0030 One-Time Targeted Tutoring	1 - Certificated Salaries	\$ 1,964	\$1.03
			3 3	2 - Classified Salaries	\$ 3,847	\$65
				3 - Benefits	\$ 1,312	-\$28
				5 - Other Services and Operating Expenditures	\$ 45,830	\$1
			0030 One-Time Targeted Tutoring Total		\$ 52,952	\$1,42
			0035 One-Time TK-2 Reading Tutors	2 - Classified Salaries	\$ 25,922	
			J	3 - Benefits	\$ 12,718	9
			0035 One-Time TK-2 Reading Tutors Total	al	\$ 38,640	9
			0040 One-Time Reading Acceleration	1 - Certificated Salaries	\$ 44,817	9
			3	3 - Benefits	\$ 16,940	9
			0040 One-Time Reading Acceleration Tot		\$ 61,757	9
			6250 SPRING 2020-2021 MOU's	1 - Certificated Salaries	\$ 800	\$
				3 - Benefits	\$ 182	\$
			6250 SPRING 2020-2021 MOU's Total		\$ 982	\$
		3212 ESSER II Total	5255 51 Kinto 2525 2521 iii 55 5 15kii		\$ 154,331	\$1,42
		3213 ESSER III	6251 One-time TA 2021-22	1 - Certificated Salaries	\$ 55,193	-\$2,48
		0210 200211111	020 1 0110 11110 171 202 1 22	2 - Classified Salaries	\$ 29,679	-\$1,82
				3 - Benefits	\$ 8,695	\$1,39
			6251 One-time TA 2021-22 Total	_ o Bollonio	\$ 93,566	-\$2,91
		3213 ESSER III Total	0201 One-time TA 2021-22 Total		\$ 93,566	-\$2,91
		7425 Expanded Learning Opp Prop	9 0025 One-Time Mental Health	5 - Other Services and Operating Expenditures	\$ 25,000	-ψ2,51
		7420 Expanded Ecanning Opp 1 10p	0025 One-Time Mental Health Total	5 - Other dervices and operating Expericitares	\$ 25,000	\$
		7425 Expanded Learning Opp Prop98			\$ 25,000	\$
		3226 After School Educ & Safety	1553 P49ases After Sch.educ&safety	2 - Classified Salaries	\$ 2,636	-\$13
			1000 1 49ases Alter Ochleducksalety	3 - Benefits	\$ 921	-\$30
				5 - Other Services and Operating Expenditures	\$ 101,804	\$11,89
			1553 P49ases After Sch.educ&safety Total		\$ 105,361	\$11,45
		3226 After School Educ & Safety Tota	\$ 105,361	\$11, 45 \$11,45		
	181 Encompass Academy Tot					\$9,95
ementary School Total	101 Encompass Academy 100	.ai			\$ 378,259 \$ 18.822.230	
Middle School	201 Claremont Middle	3212 ESSER II	0040 One Time Reading Acceleration	1 - Certificated Salaries	\$ 50,092	\$6,92
vildule School	201 Claremont Middle	3212 E33EK II	0040 One-Time Reading Acceleration	3 - Benefits	\$ 22,969	\$2,68
			2040 One Time Bending Assoluteian Tea	_	\$ 22,969 \$ 73.061	\$2,00 \$9.60
			0040 One-Time Reading Acceleration Tot 6250 SPRING 2020-2021 MOU's	1 - Certificated Salaries	\$ 2,000	\$9,00 \$
			6250 SPRING 2020-2021 WOO'S	2 - Classified Salaries	\$ 2,000	\$ \$
				2 - Classified Salaries 3 - Benefits	\$ 509	\$
			COTO ODDINO COCO COCO MOLII- Tatal	3 - Benefits		
		0040 F00FD II T. A. I	6250 SPRING 2020-2021 MOU's Total		T -,	\$
		3212 ESSER II Total	0054 O Harry TA 0004 00	4. 0 . 4 6 4 . 1 0 . 1	\$ 76,170 \$ 79,309	\$9,60
		3213 ESSER III	6251 One-time TA 2021-22	1 - Certificated Salaries	, .,	-\$4,13
				2 - Classified Salaries	\$ 48,602	-\$3,43
				3 - Benefits	\$ 12,007 \$ 139,917	\$5,43
			6251 One-time TA 2021-22 Total			-\$2,13
		3213 ESSER III Total	O. 0050 O. T. Av	0.01.15.10.1.1	\$ 139,917	-\$2,13
		7425 Expanded Learning Opp Prop	9050 One-Time Attendance Case Mgmt	2 - Classified Salaries	\$ 48,227	-\$1,50
		3 - Benefits			\$ 13,308 \$ 61,535	-\$8
		0050 One-Time Attendance Case Mgmt Total				-\$1,58
		7425 Expanded Learning Opp Prop98			\$ 61,535	-\$1,58
		3226 After School Educ & Safety	1553 P49ases After Sch.educ&safety	2 - Classified Salaries	\$ 5,195	\$80
			3 - Benefits	\$ 992	\$1,09	
				5 - Other Services and Operating Expenditures	\$ 83,366	\$3,99

е Туре	Site Code	Resource Code	Program Code	Classification	Data Sum of Expenditure	Sum of
						Account Balance
	201 Claremont Middle	3226 After School Educ & Safety 3226 After School Educ & Safety Total	1553 P49ases After Sch.educ&safety Tota		\$ 89,553 \$ 89,553	\$5,890 \$5,890
	201 Claremont Middle Total	,			\$ 367,175	\$11,774
	204 West Oakland Middle	3212 ESSER II	0040 One-Time Reading Acceleration	1 - Certificated Salaries	\$ 14,091	\$7,037
				2 - Classified Salaries	\$ -	\$47,703
				3 - Benefits	\$ 3,165	\$27,501
			0040 One-Time Reading Acceleration Total		\$ 17.256	\$82,241
			4132 AP Bridge Plan	1 - Certificated Salaries	\$ 75,785	\$0
			11027ti Briago Fian	3 - Benefits	\$ 35,233	\$1
			4132 AP Bridge Plan Total	o Bononto	\$ 111,018	\$1
			4133 Teacher Restoration Bridge	1 - Certificated Salaries	\$ 5,359	\$1
			4100 reacher restoration bridge	3 - Benefits	\$ 2,136	\$1
			4133 Teacher Restoration Bridge Total	3 - Delielits	\$ 7,495	\$1
		3212 ESSER II Total	4100 Teacher Restoration Bridge Total		\$ 135,768	\$82,243
		3213 ESSER III	6251 One-time TA 2021-22	1 - Certificated Salaries	\$ 52,211	-\$3,825
		3213 E33EK III	0231 Offe-tiffle TA 2021-22	2 - Classified Salaries	\$ 45,693	-\$2,599
				3 - Benefits	\$ 9,777	-ψ2,399 \$170
			6251 One-time TA 2021-22 Total	3 - Delients	\$ 107,681	-\$6,254
		3213 ESSER III Total	6251 Offe-time TA 2021-22 Total		\$ 107,681	-\$6,254
		7425 Expanded Learning Opp Prop9	0045 One-Time Restorative Justice	2 - Classified Salaries	\$ 68,139	-\$6,254 \$0
		7425 Expanded Learning Opp Props	0045 One-Time Restorative Justice	3 - Benefits	\$ 29,471	\$47
			0045 One-Time Restorative Justice Total	3 - Derients		\$47 \$47
				2 - Classified Salaries	.,	•
			0050 One-Time Attendance Case Mgmt		\$ 21,751	\$0
				3 - Benefits	\$ 11,015	-\$1,289
			0050 One-Time Attendance Case Mgmt To		\$ 32,767	-\$1,289
			0066 One-Time PubHlth&Safety	2 - Classified Salaries	\$ 6,489	\$0
				3 - Benefits	\$ 576	\$0
		7405 5 4 44 3 6 5 60	0066 One-Time PubHlth&Safety Total		\$ 7,066	\$0
		7425 Expanded Learning Opp Prop98			\$ 137,442	-\$1,242
		3226 After School Educ & Safety	1553 P49ases After Sch.educ&safety	1 - Certificated Salaries	\$ 1,309	\$963
				2 - Classified Salaries	\$ 8,404	\$0
				3 - Benefits	\$ 1,828	\$336
				5 - Other Services and Operating Expenditures	\$ 99,833	\$6,938
			1553 P49ases After Sch.educ&safety Tota		\$ 111,375	\$8,236
		3226 After School Educ & Safety Total			\$ 111,375	\$8,236
	204 West Oakland Middle Total				\$ 492,267	\$82,983
	206 Bret Harte Middle	3212 ESSER II	0030 One-Time Targeted Tutoring	2 - Classified Salaries	\$ -	\$27,166
				3 - Benefits	\$ -	\$9,834
			0030 One-Time Targeted Tutoring Total		\$ -	\$37,000
			4132 AP Bridge Plan	1 - Certificated Salaries	\$ 62,918	\$0
				3 - Benefits	\$ 32,667	\$0
			4132 AP Bridge Plan Total		\$ 95,585	\$0
			4133 Teacher Restoration Bridge	1 - Certificated Salaries	\$ 143,699	\$439
				3 - Benefits	\$ 51,064	\$101
			4133 Teacher Restoration Bridge Total		\$ 194,763	\$540
			6250 SPRING 2020-2021 MOU's	1 - Certificated Salaries	\$ 4,586	\$0
				2 - Classified Salaries	\$ 2,400	\$0
				3 - Benefits	\$ 1,033	\$0
			6250 SPRING 2020-2021 MOU's Total		\$ 8,018	\$0
		3212 ESSER II Total			\$ 298,366	\$37,540

Site Type	Site Code	Resource Code	Program Code	Classification	Data Sum of Expenditure	Sum of
,,,,,,,,,,,,,,,,,,,,,,,,,,,,,,,,,,,,,,	Cho Codo	Trosouroe Couo	r rogram codo	Cideomodilon	Curr of Exponential	Account Balance
Middle School	206 Bret Harte Middle	3213 ESSER III	6251 One-time TA 2021-22	1 - Certificated Salaries	\$ 117,593	-\$4,05
				2 - Classified Salaries	\$ 48,121	-\$3,669
				3 - Benefits	\$ 17,303	\$2,83
			6251 One-time TA 2021-22 Total		\$ 183,016	-\$4,89
		3213 ESSER III Total			\$ 183,016	-\$4,89
		7425 Expanded Learning Opp Props	0020 One-Time Community Positions	2 - Classified Salaries	\$ 40,654	-\$2,70
			•	3 - Benefits	\$ 13,532	-\$53
			0020 One-Time Community Positions To	tal	\$ 54,186	-\$3,24
			0025 One-Time Mental Health	1 - Certificated Salaries	\$ 47,517	\$23,95
				3 - Benefits	\$ 34,533	\$14,16
			0025 One-Time Mental Health Total	C Belleme	\$ 82,050	\$38,11
			0050 One-Time Attendance Case Mgmt	3 - Benefits	\$ -	\$29,57
			0050 One-Time Attendance Case Mgmt T		\$ -	\$29,57
		7425 Expanded Learning Opp Prop98		otui	\$ 136,236	\$64,445
		3226 After School Educ & Safety	1553 P49ases After Sch.educ&safety	1 - Certificated Salaries	\$ -	\$2,500
		3220 Aiter Corloor Educ & Carety	1000 1 40d3c3 Alter Collectionsducty	2 - Classified Salaries	\$ 6.605	\$2,449
				3 - Benefits	\$ 1,032	\$2,443
				5 - Other Services and Operating Expenditures	\$ 97,584	\$82,482
			1553 P49ases After Sch.educ&safety Tot		\$ 105,221	\$90,108
		3226 After School Educ & Safety Tota		ai	\$ 105,221	\$90,108
	206 Bret Harte Middle Total	3226 After School Educ & Salety Tota	I		\$ 722,839	\$90,100 \$187,201
	210 Edna Brewer Middle	3212 ESSER II	0040 One Time Deading Assolutation	1 - Certificated Salaries	\$ 109,696	
	210 Edna Brewer Middle	3212 ESSER II	0040 One-Time Reading Acceleration	3 - Benefits	7,	\$9
			2040 One Time Beatley Assets at the Te			\$9,516
			0040 One-Time Reading Acceleration To		\$ 146,651	\$9,525
			4132 AP Bridge Plan	1 - Certificated Salaries	\$ 76,345	\$0
			//00 AB B LL BL E / L	3 - Benefits	\$ 30,276	\$2
			4132 AP Bridge Plan Total		\$ 106,621	\$2
			6250 SPRING 2020-2021 MOU's	1 - Certificated Salaries	\$ 1,036	\$0
				3 - Benefits	\$ 141	\$0
			6250 SPRING 2020-2021 MOU's Total		\$ 1,177	\$0
		3212 ESSER II Total			\$ 254,449	\$9,527
		3213 ESSER III	6251 One-time TA 2021-22	1 - Certificated Salaries	\$ 123,172	-\$6,646
				2 - Classified Salaries	\$ 61,299	-\$4,732
				3 - Benefits	\$ 18,716	\$843
			6251 One-time TA 2021-22 Total		\$ 203,187	-\$10,536
		3213 ESSER III Total			\$ 203,187	-\$10,536
		7425 Expanded Learning Opp Prop		2 - Classified Salaries	\$ -	\$80,778
			0025 One-Time Mental Health Total		\$ -	\$80,778
		7425 Expanded Learning Opp Prop98	Total		\$ -	\$80,778
		3226 After School Educ & Safety	1553 P49ases After Sch.educ&safety	1 - Certificated Salaries	\$ 2,060	\$440
				3 - Benefits	\$ 454	\$159
				4 - Books & Supplies	\$ -	\$302
				5 - Other Services and Operating Expenditures	\$ 126,479	\$35,810
			1553 P49ases After Sch.educ&safety Tot		\$ 128,993	\$36,712
		3226 After School Educ & Safety Tota			\$ 128,993	\$36,712
	210 Edna Brewer Middle Total				\$ 586,628	\$116,481
	211 Montera Middle	3212 ESSER II	0040 One-Time Reading Acceleration	1 - Certificated Salaries	\$ 100,400	\$1,026
	Z11 Montora Middle	52.2 E00E(())	55.5 Sho Timo Rodding / toosioration	3 - Benefits	\$ 43,703	\$224
				5 - Other Services and Operating Expenditures	\$ 70,000	\$0

te Type	Site Code	Resource Code	Program Code	Classification	Data Sum of Expenditure	Sum of Account
Middle Oaksal	Odd Mantana Middle	0040 F00FD II	AAOO AD Drider Dlee	A Contificated Colorina	ф 75.705	Balance
	211 Montera Middle	3212 ESSER II	4132 AP Bridge Plan	1 - Certificated Salaries	\$ 75,785	\$0
			//00 AB B LL BL T A L	3 - Benefits	\$ 23,674	-\$1
			4132 AP Bridge Plan Total		\$ 99,459	-\$1
			6250 SPRING 2020-2021 MOU's	1 - Certificated Salaries	\$ 4,619	\$0
				2 - Classified Salaries	\$ 1,200	\$0
				3 - Benefits	\$ 545	\$0
			6250 SPRING 2020-2021 MOU's Total		\$ 6,363	\$0
		3212 ESSER II Total			\$ 319,925	\$1,249
		3213 ESSER III	6251 One-time TA 2021-22	1 - Certificated Salaries	\$ 113,964	-\$5,407
				2 - Classified Salaries	\$ 55,072	-\$4,278
				3 - Benefits	\$ 17,052	\$4,004
			6251 One-time TA 2021-22 Total		\$ 186,088	-\$5,681
		3213 ESSER III Total			\$ 186,088	-\$5,681
	211 Montera Middle Total				\$ 506,012	-\$4,432
	212 Roosevelt Middle	3212 ESSER II	0030 One-Time Targeted Tutoring	1 - Certificated Salaries	\$ -	\$82,554
			3 3	3 - Benefits	\$ -	\$19,821
			0030 One-Time Targeted Tutoring Total		\$ -	\$102,375
			4133 Teacher Restoration Bridge	1 - Certificated Salaries	\$ 21,441	\$0
			Troo Todonor Restoration Bridge	3 - Benefits	\$ 10,273	\$1
			4133 Teacher Restoration Bridge Total	3 - Deliellis	\$ 31,714	\$1
			6250 SPRING 2020-2021 MOU's	1 - Certificated Salaries	\$ 3,443	\$(
			0230 3FKING 2020-2021 WOO'S			\$(
				2 - Classified Salaries		
			COSO ORRINO COCO COCO MOUIL- Tatal	3 - Benefits	\$ 487 \$ 5,130	\$0
		2040 50050 !! T	6250 SPRING 2020-2021 MOU's Total			\$0
		3212 ESSER II Total			\$ 36,844	\$102,376
		3213 ESSER III 6251 One-time TA 202	6251 One-time TA 2021-22	1 - Certificated Salaries	\$ 105,211	-\$2,825
				2 - Classified Salaries	\$ 28,645	-\$1,810
				3 - Benefits	\$ 11,789	\$2,193
			6251 One-time TA 2021-22 Total		\$ 145,645	-\$2,442
		3213 ESSER III Total			\$ 145,645	-\$2,442
		7422 In-Person Instruction (IPI)	6250 SPRING 2020-2021 MOU's	2 - Classified Salaries	\$ 2,000	\$0
				3 - Benefits	\$ 241	\$0
			6250 SPRING 2020-2021 MOU's Total		\$ 2,241	\$0
		7422 In-Person Instruction (IPI) Total			\$ 2,241	\$0
		7425 Expanded Learning Opp Prop	9020 One-Time Community Positions	2 - Classified Salaries	\$ 31,719	\$0
		3 11	,	3 - Benefits	\$ 10,860	\$0
			0020 One-Time Community Positions Total		\$ 42,579	\$0
		7425 Expanded Learning Opp Prop98			\$ 42,579	\$0
		3226 After School Educ & Safety	1553 P49ases After Sch.educ&safety	1 - Certificated Salaries	\$ -	\$2,500
		OZZO 7 III.OF CONICOT Educ & Carcty	1000 1 400000 7 their control dubusculoty	3 - Benefits	\$ -	\$613
				5 - Other Services and Operating Expenditures	\$ 184,595	\$116,675
			1553 P49ases After Sch.educ&safety Tota	, , ,		\$119,788
		2226 After Cahool Edua & C-f-t: T-t-			7,	
	040 Danasan (6 Mild 11 - 7 4 1	3226 After School Educ & Safety Tota	U		\$ 184,595	\$119,788
	212 Roosevelt Middle Total	0040 F00FD "	0040 O. Time B	4. Overfit at all Out orders	\$ 411,905	\$219,722
	213 Westlake Middle	3212 ESSER II	0040 One-Time Reading Acceleration	1 - Certificated Salaries	\$ 44,978	\$0
				3 - Benefits	\$ 14,177	\$0
			0040 One-Time Reading Acceleration Total		\$ 59,155	\$0
			4132 AP Bridge Plan	1 - Certificated Salaries	\$ 76,205	\$0
				3 - Benefits	\$ 29,070	\$3,715
			4132 AP Bridge Plan Total		\$ 105,275	\$3,715

	0.4	5	D	Observition	Data	0
ite Type	Site Code	Resource Code	Program Code	Classification	Sum of Expenditure	Sum of Account Balance
Middle School	213 Westlake Middle	3212 ESSER II	6250 SPRING 2020-2021 MOU's	1 - Certificated Salaries	\$ 2,148	Dalarice
				2 - Classified Salaries	\$ 3,023	
				3 - Benefits	\$ 677	
			6250 SPRING 2020-2021 MOU's Total		\$ 5,848	
		3212 ESSER II Total			\$ 170,277	\$3,7
		3213 ESSER III	6251 One-time TA 2021-22	1 - Certificated Salaries	\$ 71,211	-\$2,
				2 - Classified Salaries	\$ 45,185	-\$2,
				3 - Benefits	\$ 11,893	\$1.
			6251 One-time TA 2021-22 Total	o Bonomo	\$ 128,289	-\$3
		3213 ESSER III Total	0201 One-time TA 2021-22 Total		\$ 128,289	-\$3
		7425 Expanded Learning Opp Prop9	0020 One-Time Community Positions	5 - Other Services and Operating Expenditures	\$ -	\$25,
		7423 Expanded Ecanning Opp 1 10p3	0020 One-Time Community Positions Tot		\$ -	\$25,
			0045 One-Time Restorative Justice	2 - Classified Salaries	\$ 56,242	\$11
			0045 One-Time Restorative Justice	3 - Benefits	\$ 19.257	\$4
			0045 One-Time Restorative Justice Total	3 - Derients	\$ 75,499	
				2 - Classified Salaries	•,	\$15
			0050 One-Time Attendance Case Mgmt		7,	
				3 - Benefits		
			0050 One-Time Attendance Case Mgmt T	otal	\$ 70,291	
		7425 Expanded Learning Opp Prop98			\$ 145,790	\$40
		3226 After School Educ & Safety	1553 P49ases After Sch.educ&safety	1 - Certificated Salaries	\$ 501	\$2
				3 - Benefits	\$ 113	
				5 - Other Services and Operating Expenditures	\$ 154,074	\$17
			1553 P49ases After Sch.educ&safety Total	al	\$ 154,688	\$19
		3226 After School Educ & Safety Total			\$ 154,688	\$19
	213 Westlake Middle Total	13 Westlake Middle Total				\$60
	215 Madison Park Academy Upp	3212 ESSER II	0030 One-Time Targeted Tutoring	1 - Certificated Salaries	\$ -	\$16
				3 - Benefits	\$ -	\$3
			0030 One-Time Targeted Tutoring Total		\$ -	\$20
			0040 One-Time Reading Acceleration	5 - Other Services and Operating Expenditures	\$ -	\$80
			0040 One-Time Reading Acceleration Tot	-	\$ -	\$80
			6250 SPRING 2020-2021 MOU's	1 - Certificated Salaries	\$ 3,600	,
				2 - Classified Salaries	\$ 1,222	
				3 - Benefits	\$ 497	
			6250 SPRING 2020-2021 MOU's Total	_ o Bonome	\$ 5,319	
		3212 ESSER II Total	0200 01 1(1140 2020-2021 11100 3 10tal		\$ 5,319	\$100
		3213 ESSER III	6251 One-time TA 2021-22	1 - Certificated Salaries	\$ 128,468	-\$5
		02 TO LOOLIV III	OZOT OHE-WITE TA ZUZT-ZZ	2 - Classified Salaries	\$ 59,602	-\$3 -\$2
				3 - Benefits	\$ 16,349	-52 \$4
			6251 One-time TA 2021-22 Total	0 - Delicins	\$ 204,419	
		3213 ESSER III Total	0231 One-time TA 2021-22 Total		-	- \$4 ,
			6250 CDDING 2020 2021 MOL!!-	1 - Certificated Salaries		-\$4
		7422 In-Person Instruction (IPI)	6250 SPRING 2020-2021 MOU's		\$ 187 \$ 41	
			ACCO ORDING COOK MOUL TO A	3 - Benefits	T	
			6250 SPRING 2020-2021 MOU's Total		\$ 229	
		7422 In-Person Instruction (IPI) Total			\$ 229	
		7425 Expanded Learning Opp Prop9		4 - Books & Supplies	\$ -	\$5
			0025 One-Time Mental Health Total		\$ -	\$5
			0045 One-Time Restorative Justice	1 - Certificated Salaries	\$ 26,956	\$37
				3 - Benefits	\$ 5,944	\$23,
			0045 One-Time Restorative Justice Total		\$ 32,900	\$60,
			0050 One-Time Attendance Case Mgmt	2 - Classified Salaries	\$ 78,854	\$18,

					Data	
Site Type	Site Code	Resource Code	Program Code	Classification	Sum of Expenditure	Sum of Account Balance
Middle School	215 Madison Park Academy Upp	7425 Expanded Learning Opp Prop9	0050 One-Time Attendance Case Mgmt	3 - Benefits	\$ 33,796	\$30,125
			0050 One-Time Attendance Case Mgmt To	tal	\$ 112,650	\$48,904
		7425 Expanded Learning Opp Prop98	Total		\$ 145,550	\$114,169
		3226 After School Educ & Safety	1553 P49ases After Sch.educ&safety	1 - Certificated Salaries	\$ 11,184	\$9,642
				2 - Classified Salaries	\$ -	\$7,793
				3 - Benefits	\$ 2,468	\$5,448
				5 - Other Services and Operating Expenditures	\$ 128,118	\$5,895
			1553 P49ases After Sch.educ&safety Total	i · · · · · · · · · · · · · · · · · · ·	\$ 141,770	\$28,778
		3226 After School Educ & Safety Total	_		\$ 141,770	\$28,778
	215 Madison Park Academy Upp	215 Madison Park Academy Upper Total				
	219 Frick United Academy of La		0030 One-Time Targeted Tutoring	5 - Other Services and Operating Expenditures	\$ -	\$25,000
			0030 One-Time Targeted Tutoring Total		\$ -	\$25,000
			0040 One-Time Reading Acceleration	1 - Certificated Salaries	\$ 18.076	\$342
				3 - Benefits	\$ 9,889	\$75
			0040 One-Time Reading Acceleration Total	-	\$ 27.965	\$418
			2236 Blueprint Transition cohort 2	1 - Certificated Salaries	\$ 26.965	\$0
			2200 Blacking Handidon conort 2	3 - Benefits	\$ 8,746	\$0
			2236 Blueprint Transition cohort 2 Total	o - Beliella	\$ 35,711	\$0
			4132 AP Bridge Plan	1 - Certificated Salaries	\$ 179,720	\$0
			4132 Al Blidge Hall	3 - Benefits	\$ 64,705	\$0
			4132 AP Bridge Plan Total	3 - Delielits	\$ 244,425	\$0
			4133 Teacher Restoration Bridge	1 - Certificated Salaries	\$ 244,425 \$ 44,230	\$18,322
			4133 Teacher Restoration Bridge	3 - Benefits	\$ 10,251	\$6,519
			4133 Teacher Restoration Bridge Total	3 - Delielits	\$ 54,481	\$24,842
			6250 SPRING 2020-2021 MOU's	1 - Certificated Salaries	\$ 2,000	\$24,042
			0230 3FRING 2020-2021 WOO'S	3 - Benefits	\$ 2,000	\$0
			6250 SPRING 2020-2021 MOU's Total	3 - Benefits	\$ 2,452	\$0 \$0
		3212 ESSER II Total			\$ 365,034	
		3213 ESSER II Total	6251 One-time TA 2021-22	1 - Certificated Salaries	,	\$50,259
		3213 ESSER III	6251 One-time 1A 2021-22		+,	-\$2,825
				2 - Classified Salaries	\$ 40,136	-\$3,829
				3 - Benefits	\$ 9,406	\$3,347
			6251 One-time TA 2021-22 Total		\$ 114,946	-\$3,307
		3213 ESSER III Total	0050 ODDING 0000 0004 NOU.	0.01.15.10.1.1	\$ 114,946	-\$3,307
		7422 In-Person Instruction (IPI)	6250 SPRING 2020-2021 MOU's	2 - Classified Salaries	\$ 488	\$0
				3 - Benefits	\$ 59	\$0
			6250 SPRING 2020-2021 MOU's Total		\$ 547	\$0
		7422 In-Person Instruction (IPI) Total			\$ 547	\$0
		7425 Expanded Learning Opp Prop9		5 - Other Services and Operating Expenditures	\$ -	\$25,000
			0025 One-Time Mental Health Total		\$ -	\$25,000
		7425 Expanded Learning Opp Prop98	Total		\$ -	\$25,000
		3226 After School Educ & Safety	1553 P49ases After Sch.educ&safety	1 - Certificated Salaries	\$ 2,464	\$4,036
				3 - Benefits	\$ 545	\$933
				5 - Other Services and Operating Expenditures	\$ 133,345	\$45,897
		1553 P49ases After Sch.educ&safety Total			\$ 136,354	\$50,866
		3226 After School Educ & Safety Total			\$ 136,354	\$50,866
	219 Frick United Academy of La	ng Total			\$ 616,883	\$122,818
	228 United For Success Academ		6250 SPRING 2020-2021 MOU's	1 - Certificated Salaries	\$ 800	\$0
				3 - Benefits	\$ 41	\$0
			6250 SPRING 2020-2021 MOU's Total		\$ 841	\$0
		3212 ESSER II Total			\$ 841	\$0

ite Type	Site Code	Resource Code	Program Code	Classification	Data Sum of Expenditure	Sum of
						Account Balance
Middle School	228 United For Success Academ	3213 ESSER III	6251 One-time TA 2021-22	1 - Certificated Salaries	\$ 73,718	-\$3,75
				2 - Classified Salaries	\$ 32,730	-\$2,00
				3 - Benefits	\$ 11,500	\$61
			6251 One-time TA 2021-22 Total		\$ 117,948	-\$5,14
		3213 ESSER III Total			\$ 117,948	-\$5,14
		7425 Expanded Learning Opp Prop9	0025 One-Time Mental Health	5 - Other Services and Operating Expenditures	\$ -	\$104,00
			0025 One-Time Mental Health Total	<u> </u>	\$ -	\$104.00
			0050 One-Time Attendance Case Mgmt	2 - Classified Salaries	\$ 52,124	, , , ,
				3 - Benefits	\$ 17,406	
			0050 One-Time Attendance Case Mgmt T	-	\$ 69,530	
		7425 Expanded Learning Opp Prop98			\$ 69,530	\$104,00
		3226 After School Educ & Safety	1553 P49ases After Sch.educ&safety	1 - Certificated Salaries	\$ -	\$2,50
		OZZO / IIIO OGNOGI Zado a Galety	1000 1 40000 7 Hor Com. Suddousdriety	3 - Benefits	\$ -	\$61
				5 - Other Services and Operating Expenditures	\$ 118,623	\$31,10
			1553 P49ases After Sch.educ&safety Tot		\$ 118,623	\$34,22
		3226 After School Educ & Safety Tota		21	\$ 118,623	\$34,22
	228 United For Success Academ				\$ 306.943	\$133,07
	229 Elmhurst United	3212 ESSER II	0030 One-Time Targeted Tutoring	1 - Certificated Salaries	\$ 11,868	\$8,29
	229 Emiliarst Officea	3212 E33EK II	0030 One-Time Targeted Tutoring	3 - Benefits	\$ 2,127	φο,28 \$81
			0020 One Time Torrected Tutoring Total	3 - Derients	\$ 13,995	
			0030 One-Time Targeted Tutoring Total 0040 One-Time Reading Acceleration	2 - Classified Salaries	\$ 23,850	\$9,10 \$12
			0040 One-Time Reading Acceleration	3 - Benefits	\$ 23,030	
			0040 One The Beatle Academatica Tel	<u> </u>		\$4
			0040 One-Time Reading Acceleration Tot		\$ 34,561	\$16
			6250 SPRING 2020-2021 MOU's	1 - Certificated Salaries	\$ 1,850	\$
				2 - Classified Salaries	\$ 1,858	\$
				3 - Benefits	\$ 481	\$
		6250 SPRING 2020-2021 MOU'S Total			\$ 4,189	\$
		3212 ESSER II Total			\$ 52,745	\$9,27
		3213 ESSER III	6251 One-time TA 2021-22	1 - Certificated Salaries	\$ 137,652	-\$6,01
				2 - Classified Salaries	\$ 74,981	-\$2,54
				3 - Benefits	\$ 20,825	-\$48
			6251 One-time TA 2021-22 Total		\$ 233,458	-\$9,05
		3213 ESSER III Total			\$ 233,458	-\$9,05
		7425 Expanded Learning Opp Prop9	0045 One-Time Restorative Justice	2 - Classified Salaries	\$ 56,057	-\$84
				3 - Benefits	\$ 25,938	-\$28
			0045 One-Time Restorative Justice Total		\$ 81,995	-\$1,13
			0050 One-Time Attendance Case Mgmt	2 - Classified Salaries	\$ 50,314	-\$1,03
				3 - Benefits	\$ 16,168	-\$12
			0050 One-Time Attendance Case Mgmt T	otal	\$ 66,482	-\$1,15
		7425 Expanded Learning Opp Prop98	Total		\$ 148,477	-\$2,29
		3226 After School Educ & Safety	1553 P49ases After Sch.educ&safety	1 - Certificated Salaries	\$ -	\$2,49
				2 - Classified Salaries	\$ 10,264	-\$1,21
				3 - Benefits	\$ 1,985	\$1,13
				5 - Other Services and Operating Expenditures	\$ 138,132	\$22,47
			1553 P49ases After Sch.educ&safety Total		\$ 150,381	\$24,88
		3226 After School Educ & Safety Total			\$ 150,381	\$24,88
	229 Elmhurst United Total	,			\$ 585,061	\$22,81
	232 Coliseum College Prep Acad	3212 ESSER II	0040 One-Time Reading Acceleration	1 - Certificated Salaries	\$ 101,497	\$
	202 0000 00033110071001		22.12 2.10 1.1110 1.00aning / toostoration	2 - Classified Salaries	\$ 46,475	-\$1,12
				3 - Benefits	\$ 67,132	-\$1,12

Site Type	Site Code	Resource Code	Program Code	Classification	Data Sum of Expenditure	Sum of
						Account Balance
	232 Coliseum College Prep Acad	ei 3212 ESSER II	0040 One-Time Reading Acceleration Total	al	\$ 215,103	-\$1,211
			2236 Blueprint Transition cohort 2	1 - Certificated Salaries	\$ 245,598	\$0
			·	2 - Classified Salaries	\$ 37,201	\$0
				3 - Benefits	\$ 120,238	\$0
			2236 Blueprint Transition cohort 2 Total		\$ 403,037	\$0
			6250 SPRING 2020-2021 MOU's	1 - Certificated Salaries	\$ 3,600	\$0
				2 - Classified Salaries	\$ 2,993	\$0
				3 - Benefits	\$ 709	\$0
			6250 SPRING 2020-2021 MOU's Total	_	\$ 7,302	\$0
		3212 ESSER II Total	0200 01 141110 2020 2021 11100 0 10441		\$ 625,442	-\$1,211
		3213 ESSER III	6251 One-time TA 2021-22	1 - Certificated Salaries	\$ 129,243	-\$5,436
		0210 200211 III	0201 0110 11110 171 2021 22	2 - Classified Salaries	\$ 86,105	-\$6,147
				3 - Benefits	\$ 21,051	-\$1,397
			6251 One-time TA 2021-22 Total	_ O Bononio	\$ 236,399	-\$12,980
		3213 ESSER III Total	0231 Olie-tillie IA 2021-22 Iotal		\$ 236,399	-\$12,980
		7425 Expanded Learning Opp Prop9	0020 One-Time Community Positions	2 - Classified Salaries	\$ 98,018	\$0
		7425 Expanded Learning Opp 1 10p9	0020 One-Time Community Fositions	3 - Benefits	\$ 38,725	\$0
			0020 One-Time Community Positions Tot		\$ 136,744	\$0 \$0
			0045 One-Time Restorative Justice	1 - Certificated Salaries	\$ 9,972	\$29
			0045 One-Time Restorative Justice	3 - Benefits	\$ 2,199	-\$2,199
			0045 One-Time Restorative Justice Total	3 - Dellellis	, ,	
		7405 Francisco One Branco			7,	-\$2,170 -\$2,170
		7425 Expanded Learning Opp Prop98 3226 After School Educ & Safety		1 - Certificated Salaries	\$ 148,914 \$ 2,464	
		3220 Aitel Scribbi Educ & Salety	1553 P49ases After Sch.educ&safety		\$ 2,464	\$32
				2 - Classified Salaries		-\$557
				3 - Benefits	\$ 2,528	\$1,177
				4 - Books & Supplies	\$ -	\$41
			1553 P49ases After Sch.educ&safety Tota	5 - Other Services and Operating Expenditures	\$ 149,397	\$14,153
			\$ 164,001 \$ 164,001	\$14,846 \$14,846		
		3226 After School Educ & Safety Total				
	232 Coliseum College Prep Aca				\$ 1,174,756	-\$1,515
	235 Melrose Leadership Acad	3212 ESSER II	0040 One-Time Reading Acceleration	1 - Certificated Salaries	\$ 85,410	\$0
				_3 - Benefits	\$ 53,521	\$0
			0040 One-Time Reading Acceleration Total		\$ 138,931	\$0
			6250 SPRING 2020-2021 MOU's	1 - Certificated Salaries	\$ 2,200	\$0
				2 - Classified Salaries	\$ 600	\$0
				3 - Benefits	\$ 181	\$0
			6250 SPRING 2020-2021 MOU's Total		\$ 2,981	\$0
		3212 ESSER II Total			\$ 141,912	\$0
		3213 ESSER III	6251 One-time TA 2021-22	1 - Certificated Salaries	\$ 94,924	-\$2,736
				2 - Classified Salaries	\$ 25,695	-\$1,877
				3 - Benefits	\$ 11,531	\$2,590
			6251 One-time TA 2021-22 Total		\$ 132,150	-\$2,023
		3213 ESSER III Total			\$ 132,150	-\$2,023
		7425 Expanded Learning Opp Prop9	0020 One-Time Community Positions	2 - Classified Salaries	\$ 75,719	\$0
		, , , , , , , , , , , , , , , , , , , ,	*	3 - Benefits	\$ 43,240	\$0
			0020 One-Time Community Positions Tot	al	\$ 118,959	\$0
			0025 One-Time Mental Health	5 - Other Services and Operating Expenditures	\$ 35.640	\$0
			0025 One-Time Mental Health Total		\$ 35,640	\$0
			0066 One-Time PubHlth&Safety	2 - Classified Salaries	\$ 5,150	\$10,532

Pito Tuno	Site Code	Resource Code	Program Code	Classification	Data Sum of Expenditure	Sum of
Site Type	Sile Code	Resource Code	Program Code	Classification	Sum of Expenditure	Account Balance
liddle School	235 Melrose Leadership Acad	7425 Expanded Learning Opp Prop98	0066 One-Time PubHlth&Safety Total		\$ 5,607	\$20.02
		7425 Expanded Learning Opp Prop98			\$ 160,207	\$20,02
		3226 After School Educ & Safety	1553 P49ases After Sch.educ&safety	1 - Certificated Salaries	\$ -	\$2,50
		•	•	2 - Classified Salaries	\$ 4,993	\$2,9
				3 - Benefits	\$ 968	\$2,6
				5 - Other Services and Operating Expenditures	\$ 94,160	\$3,2
			1553 P49ases After Sch.educ&safety Tot	al	\$ 100,121	\$11,3
		3226 After School Educ & Safety Total			\$ 100,121	\$11,3
	235 Melrose Leadership Acad 1				\$ 534,389	\$29,3
	236 Urban Promise Academy	3212 ESSER II	0030 One-Time Targeted Tutoring	1 - Certificated Salaries	\$ 13,429	\$2,1
				2 - Classified Salaries	\$ 21,312	\$20,3
				3 - Benefits	\$ 5,100	\$28,7
				4 - Books & Supplies	\$ 39,887	\$1
			0030 One-Time Targeted Tutoring Total		\$ 79,728	\$51,3
			4133 Teacher Restoration Bridge	1 - Certificated Salaries	\$ 9,074	,
			J	3 - Benefits	\$ 3,160	
			4133 Teacher Restoration Bridge Total		\$ 12,233	
			6250 SPRING 2020-2021 MOU's	1 - Certificated Salaries	\$ 800	
				3 - Benefits	\$ 41	
			6250 SPRING 2020-2021 MOU's Total		\$ 841	
		3212 ESSER II Total	0200 01 14110 2020 2021 11100 0 10441		\$ 92,802	\$51,3
		3213 ESSER III	6251 One-time TA 2021-22	1 - Certificated Salaries	\$ 72,489	-\$4,0
		0210200211111	0201 0110 11110 171 2021 22	2 - Classified Salaries	\$ 42,147	-\$2,2
				3 - Benefits	\$ 11,444	\$9
			6251 One-time TA 2021-22 Total	_ C Belleme	\$ 126,081	-\$5,2
		3213 ESSER III Total	OZOT ONO UMO TA ZOZT ZZ TOLUT		\$ 126,081	-\$5,2
		7425 Expanded Learning Opp Prop9	0020 One-Time Community Positions	2 - Classified Salaries	\$ 45,712	ψ0,2
		7420 Expanded Eddining Opp 1 10pc	0020 One Time Community I Contone	3 - Benefits	\$ 14,223	
			0020 One-Time Community Positions To		\$ 59,936	
			0050 One-Time Attendance Case Mgmt	2 - Classified Salaries	\$ 51,554	-\$2
			0000 One-Time Attendance Gase Wight	3 - Benefits	\$ 22,645	-φ2 -\$
			0050 One-Time Attendance Case Mgmt T		\$ 74,199	-\$3
		7425 Expanded Learning Opp Prop98		Otal	\$ 134,134	- \$3
		3226 After School Educ & Safety	1553 P49ases After Sch.educ&safety	5 - Other Services and Operating Expenditures	\$ 153,878	\$8,6
		3220 Aiter School Educ & Salety	1553 P49ases After Sch.educ&safety Tot		\$ 153,878	\$8,6
		3226 After School Educ & Safety Total		ai	\$ 153,878	\$8.6
	OOC Habon Duomino Academy T				\$ 506,895	, .
ddle School Total	236 Urban Promise Academy T	otai			\$ 7,908,082	\$54,3
	204 Cootlement High Cohool	3212 ESSER II	4422 Tarahan Dantaurtian Bridge	1 - Certificated Salaries		\$1,274,3
	301 Castlemont High School	3212 E33EK II	4133 Teacher Restoration Bridge		. ,	
			4422 Tanahan Bastanatian Buidan Tatal	3 - Benefits		
			4133 Teacher Restoration Bridge Total	4. O settle set of O short se	,	
			6250 SPRING 2020-2021 MOU's	1 - Certificated Salaries	\$ 5,658	
				2 - Classified Salaries	\$ 2,387	
			COTO OPPINIO COCO COCA MOLII T	3 - Benefits	\$ 1,452	
		0040 F00FD II T. : . !	6250 SPRING 2020-2021 MOU's Total		\$ 9,497	
		3212 ESSER II Total			\$ 280,355	
		3213 ESSER III	6251 One-time TA 2021-22	1 - Certificated Salaries	\$ 142,802	-\$5,9
				2 - Classified Salaries	\$ 86,801	-\$2,0
				3 - Benefits	\$ 23,178	\$3,8
			6251 One-time TA 2021-22 Total		\$ 252,781	-\$4,1

Site Type	Site Code	Resource Code	Program Code	Classification	Data Sum of Expenditure	Sum of Account
Llab Cabaal	301 Castlemont High School	3213 ESSER III Total			\$ 252,781	Balance -\$4,101
	301 Castlemont High School	7425 Expanded Learning Opp Prop9	0020 One-Time Community Positions	2 - Classified Salaries	\$ 86.432	\$11,201
		7425 Expanded Learning Opp 1 10ps	0020 One-Time Community Fositions	3 - Benefits	\$ 34,336	\$15,722
			0020 One-Time Community Positions Total		\$ 120,768	\$15,722 \$26,923
			0055 One-Time Parent/TCHR HomeVisit		\$ 18,587	\$47,413
			0000 One-Time Parent/TOTA Homevisit	3 - Benefits	\$ 15,277	\$9,471
			0055 One-Time Parent/TCHR HomeVisit T	<u> </u>	\$ 33,864	\$56,884
		7425 Expanded Learning Opp Prop98		Otal	\$ 154,632	\$83,807
	204 Castlement High Cabast Ta		Total			\$79,708
	301 Castlemont High School To	3212 ESSER II	0040 One Time Deading Assolutation	1 - Certificated Salaries	\$ 687,768 \$ 7,007	
	302 Fremont High School	3212 ESSER II	0040 One-Time Reading Acceleration	3 - Benefits		\$9,313
			0040 O Time B I'm A	<u> </u>	\$ 1,574 \$ 8.581	\$2,106
			0040 One-Time Reading Acceleration Total		4 0,00.	\$11,419
			6250 SPRING 2020-2021 MOU's	1 - Certificated Salaries	\$ 2,595	\$0
				2 - Classified Salaries	\$ 1,261	\$0
				_3 - Benefits	\$ 468	\$0
			6250 SPRING 2020-2021 MOU's Total		\$ 4,324	\$0
		3212 ESSER II Total			\$ 12,905	\$11,419
		3213 ESSER III	6251 One-time TA 2021-22	1 - Certificated Salaries	\$ 179,790	-\$9,263
				2 - Classified Salaries	\$ 49,006	-\$792
				3 - Benefits	\$ 22,818	\$638
			6251 One-time TA 2021-22 Total		\$ 251,614	-\$9,417
		3213 ESSER III Total			\$ 251,614	-\$9,417
		7425 Expanded Learning Opp Prop9	0020 One-Time Community Positions	2 - Classified Salaries	\$ 95,000	\$2,633
				3 - Benefits	\$ 58,989	\$8,482
			0020 One-Time Community Positions Total	al	\$ 153,989 \$ 153,989	\$11,115
		7425 Expanded Learning Opp Prop98 Total				\$11,115
	302 Fremont High School Total				\$ 418,508	\$13,116
	303 McClymonds High School	3212 ESSER II	0030 One-Time Targeted Tutoring	5 - Other Services and Operating Expenditures	\$ 35,000	\$0
			0030 One-Time Targeted Tutoring Total		\$ 35,000	\$0
			0040 One-Time Reading Acceleration	1 - Certificated Salaries	\$ 100,445	-\$1
			•	3 - Benefits	\$ 19,131	\$8
			0040 One-Time Reading Acceleration Total	al	\$ 119,575	\$7
			4133 Teacher Restoration Bridge	1 - Certificated Salaries	\$ 146,843	-\$91
			3	3 - Benefits	\$ 58,291	-\$14
			4133 Teacher Restoration Bridge Total	_	\$ 205,134	-\$104
			6250 SPRING 2020-2021 MOU's	1 - Certificated Salaries	\$ 800	\$0
			0200 0. 110 2020 202100 0	2 - Classified Salaries	\$ 600	\$0
				3 - Benefits	\$ 244	\$0
			6250 SPRING 2020-2021 MOU's Total	0 - Delicitio	\$ 1,644	\$0
		3212 ESSER II Total	0200 Of RiffO 2020-2021 MICO 3 Fotol		\$ 361,353	-\$98
		3213 ESSER III	6251 One-time TA 2021-22	1 - Certificated Salaries	\$ 80,871	-\$5.523
		32 13 E33E1(III	0231 Offe-tille TA 2021-22	2 - Classified Salaries	\$ 70,575	-\$3,714
				3 - Benefits	\$ 16,022	\$2,364
			6251 One-time TA 2021-22 Total	0 - Delients	\$ 167,468	-\$6,872
		3213 ESSER III Total	0231 One-time IA 2021-22 Total		\$ 167,468 \$ 167,468	-\$6,872
			0020 One Time Community Besitions	2 - Classified Salaries		
		7425 Expanded Learning Opp Prop9	0020 One-Time Community Positions			\$492
			0000 O Time O	3 - Benefits	\$ 45,657	-\$85
			0020 One-Time Community Positions Total		\$ 180,410	\$407
			0045 One-Time Restorative Justice	2 - Classified Salaries	\$ 54,470	\$0
				3 - Benefits	\$ 24,244	\$0

Site Type	Site Code	Resource Code	Program Code	Classification	Data Sum of Expenditure	Sum of Account	
High School	303 McClymonds High School	7425 Expanded Learning Opp Prop98	0045 One-Time Restorative Justice Total		\$ 78,714	Balance \$0	
I light ochool	300 McOrymonas riigir ochool	7425 Expanded Learning Opp Prop98			\$ 259,124	\$407	
	303 McClymonds High School T		i otai		\$ 787.945	-\$6.563	
	304 Oakland High School	3212 ESSER II	0030 One-Time Targeted Tutoring	2 - Classified Salaries	\$ -	\$135,283	
	004 Califaria Flight Ochool	OZ IZ EGGERTII	0000 One-time rangeled ruloning	3 - Benefits	\$ -	\$48,973	
			0030 One-Time Targeted Tutoring Total	_ 0 - Belielle	\$ -	\$184,256	
			4132 AP Bridge Plan	1 - Certificated Salaries	\$ 98,789	\$13,565	
			4132 Al Blidge Hall	3 - Benefits	\$ 30,841	\$3,749	
			4422 AD Bridge Blon Total	3 - Dellellis	\$ 129,630	\$17,314	
			4132 AP Bridge Plan Total 6250 SPRING 2020-2021 MOU's	1 - Certificated Salaries	\$ 129,630 \$ 1,831		
			6250 SPRING 2020-2021 MOUS	2 - Classified Salaries		\$0	
						\$0	
			COES OPPING COOS COOS MOUIL Takel	3 - Benefits	•	\$0	
		2040 E00ED II T. A. I	6250 SPRING 2020-2021 MOU's Total		\$ 3,325	\$0	
		3212 ESSER II Total	2054.0 " TA 2004.00		\$ 132,955	\$201,570	
		3213 ESSER III	6251 One-time TA 2021-22	1 - Certificated Salaries	\$ 251,202	-\$20,895	
				2 - Classified Salaries	\$ 98,530	-\$2,723	
				3 - Benefits	\$ 32,730	\$6,456	
			6251 One-time TA 2021-22 Total		\$ 382,462	-\$17,163	
		3213 ESSER III Total			\$ 382,462	-\$17,163	
		7425 Expanded Learning Opp Prop9	0020 One-Time Community Positions	2 - Classified Salaries	\$ 58,608	\$39,025	
				3 - Benefits	\$ 49,375	\$16,679	
			0020 One-Time Community Positions Tot	tal	\$ 107,984	\$55,704	
		7425 Expanded Learning Opp Prop98	Total		\$ 107,984 \$ 623,401	\$55,704 \$240,112	
	304 Oakland High School Total						
	305 Oakland Tech High School	3212 ESSER II	0030 One-Time Targeted Tutoring	1 - Certificated Salaries	\$ 40,799	\$0	
				3 - Benefits	\$ 17,539	\$0	
			0030 One-Time Targeted Tutoring Total		\$ 58,337	\$0	
			6250 SPRING 2020-2021 MOU's	1 - Certificated Salaries	\$ 1,548	\$0	
				3 - Benefits	\$ 318	\$0	
			6250 SPRING 2020-2021 MOU's Total		\$ 1,866	\$0	
		3212 ESSER II Total			\$ 60,204	\$0	
		3213 ESSER III	6251 One-time TA 2021-22	1 - Certificated Salaries	\$ 285,685	-\$12,591	
				2 - Classified Salaries	\$ 110,392	-\$7,217	
				3 - Benefits	\$ 40,322	\$9,578	
			6251 One-time TA 2021-22 Total	_	\$ 436,399	-\$10,230	
		3213 ESSER III Total			\$ 436,399	-\$10,230	
		7425 Expanded Learning Opp Prop9	0030 One-Time Targeted Tutoring	1 - Certificated Salaries	\$ 31,447	\$4.886	
		1 120 Expanded Esaming Spp 1 1sps	toos one rangeted ratering	3 - Benefits	\$ 10,417	\$4,456	
			0030 One-Time Targeted Tutoring Total		\$ 41.865	\$9,342	
			0050 One-Time Attendance Case Mgmt	1 - Certificated Salaries	\$ -	\$19,353	
			Time / Mondance Gase Might	3 - Benefits	\$ -	\$4,647	
			0050 One-Time Attendance Case Mgmt T		\$ -	\$24,000	
		7425 Expanded Learning Opp Prop98 Total			\$ 41,865	\$33,342	
	305 Oakland Tech High School		i otal		\$ 538,467	\$23,112	
	306 Skyline High School	3212 ESSER II	4132 AP Bridge Plan	1 - Certificated Salaries	\$ 70,604	\$23,112	
	300 Skyllile Flight School	JZ IZ EJJEN II	4102 AL BIIUge Flail	3 - Benefits	\$ 70,804	\$0 \$0	
			4422 AD Bridge Blog Total	O - Deliciiro	,,		
			4132 AP Bridge Plan Total 6250 SPRING 2020-2021 MOU's	1 Cartificated Calarias	*,	\$0	
			0200 SPRING 2020-2021 MOU'S	1 - Certificated Salaries	\$ 2,587	\$0	
				2 - Classified Salaries	\$ 5,234	\$0	
				3 - Benefits	\$ 1,143	\$0	

Site Type	Site Code	Resource Code	Program Code	Classification	Data Sum of Expenditure	Sum of
				_		Account Balance
	306 Skyline High School	3212 ESSER II	6250 SPRING 2020-2021 MOU's Total		\$ 8,965	\$0
		3212 ESSER II Total			\$ 113,556	\$0
		3213 ESSER III	6251 One-time TA 2021-22	1 - Certificated Salaries	\$ 259,139	-\$11,87
				2 - Classified Salaries	\$ 131,015	-\$6,55
				3 - Benefits	\$ 40,273	\$3,23
			6251 One-time TA 2021-22 Total		\$ 430,427	-\$15,19
		3213 ESSER III Total			\$ 430,427	-\$15,19
		7425 Expanded Learning Opp Pro	0020 One-Time Community Positions	2 - Classified Salaries	\$ 167,778	\$
		3 -11	,	3 - Benefits	\$ 95,778	\$
			0020 One-Time Community Positions To		\$ 263,556	\$(
			0025 One-Time Mental Health	5 - Other Services and Operating Expenditures	\$ -	\$50,00
			0025 One-Time Mental Health Total	O Other Corvides and Operating Experiences	\$ -	\$50,000
		7425 Expanded Learning Opp Prop9			\$ 263,556	\$50,000
	306 Skyline High School Total	7423 Expanded Learning Opp 1 Tops	o Total		\$ 807,539	\$34,80
		3212 ESSER II	4132 AP Bridge Plan	1 - Certificated Salaries	\$ 112,354	\$34,00
	310 Dewey High School	3212 ESSER II	4132 AP Bridge Plan			
			***************************************	3 - Benefits	7,	\$0
			4132 AP Bridge Plan Total	4 0 00 4 10 1	\$ 160,733	\$(
			4133 Teacher Restoration Bridge	1 - Certificated Salaries	\$ 102,772	\$0
				3 - Benefits	\$ 41,335	\$0
			4133 Teacher Restoration Bridge Total		\$ 144,107	\$(
			6250 SPRING 2020-2021 MOU's	1 - Certificated Salaries	\$ 343	\$0
				3 - Benefits	\$ 73	\$0
			6250 SPRING 2020-2021 MOU's Total		\$ 416	\$0
		3212 ESSER II Total			\$ 305,255	\$0
		3213 ESSER III	6251 One-time TA 2021-22	1 - Certificated Salaries	\$ 48,381	-\$2,974
				2 - Classified Salaries	\$ 26,908	-\$1,35
				3 - Benefits	\$ 8,064	\$3,107
			6251 One-time TA 2021-22 Total		\$ 83,353	-\$1,225
		3213 ESSER III Total	2201 0110 111110 171 2021 22 1010		\$ 83,353	-\$1,22
			0020 One-Time Community Positions	2 - Classified Salaries	\$ 51,907	\$3,948
		7 420 Expanded Eddining Opp 1 10	500 0020 One Time Community F Controlle	3 - Benefits	\$ 36.049	\$1,355
			0020 One-Time Community Positions To		\$ 87,956	\$5,303
		7425 Expanded Learning Opp Prop9		Jiai	\$ 87,956	\$5,303
	240 Dawey High Cahaal Tatal	7425 Expanded Learning Opp Flops	o rotal			
	310 Dewey High School Total	3212 ESSER II	0030 One-Time Targeted Tutoring	2 - Classified Salaries	\$ 476,564 \$ -	\$4,079 \$27,981
	313 Street Academy	3212 ESSER II	0030 One-Time Targeted Tutoring		7	
				3 - Benefits	\$ -	\$9,721
		2010 50055 !! 7 !	0030 One-Time Targeted Tutoring Total		\$ -	\$37,702
		3212 ESSER II Total			\$ -	\$37,702
	313 Street Academy Total				\$ -	\$37,702
	330 Independent Study 9-12	3213 ESSER III	1000 Instruction (general)	1 - Certificated Salaries	\$ 2,468,096	-\$3,492
				3 - Benefits	\$ 876,644	-\$11,215
			1000 Instruction (general) Total		\$ 3,344,740	-\$14,707
			6251 One-time TA 2021-22	1 - Certificated Salaries	\$ 91,200	-\$7,200
				2 - Classified Salaries	\$ 15,907	-\$1,26
				3 - Benefits	\$ 9,593	\$2,38
			6251 One-time TA 2021-22 Total		\$ 116,700	-\$6,08
		3213 ESSER III Total			\$ 3,461,441	-\$20,78
	330 Independent Study 9-12 To				\$ 3,461,441	-\$20,787
	333 Community Day School	3212 ESSER II	6250 SPRING 2020-2021 MOU's	1 - Certificated Salaries	\$ 800	\$(
	ooo ooniinaniiy bay oonoo	32.2.2.002.(1)	5255 51 14110 2020 2021 11100 3	2 - Classified Salaries	\$ 593	\$0
				2 - Classilled Salaties	ψ 593	

					Data	
Site Type	Site Code	Resource Code	Program Code	Classification	Sum of Expenditure	Sum of Account Balance
	333 Community Day School	3212 ESSER II	6250 SPRING 2020-2021 MOU's	3 - Benefits	\$ 207	\$1
			6250 SPRING 2020-2021 MOU's Total		\$ 1,600	\$
		3212 ESSER II Total			\$ 1,600	\$
		3213 ESSER III	6251 One-time TA 2021-22	1 - Certificated Salaries	\$ 18,984	-\$1,59
				2 - Classified Salaries	\$ 12,624	-\$51
				3 - Benefits	\$ 3,216	\$1,04
			6251 One-time TA 2021-22 Total		\$ 34,823	-\$1,06
		3213 ESSER III Total			\$ 34,823	-\$1,06
	333 Community Day School Tota	1			\$ 36,423	-\$1,06
	335 LIFE Academy	3212 ESSER II	0030 One-Time Targeted Tutoring	1 - Certificated Salaries	\$ 18,370	\$1,79
	***		3 3	3 - Benefits	\$ 3.698	\$1,14
			0030 One-Time Targeted Tutoring Total	-	\$ 22,069	\$2,93
			0040 One-Time Reading Acceleration	1 - Certificated Salaries	\$ 71,806	\$34
				3 - Benefits	\$ 24,004	\$7
			0040 One-Time Reading Acceleration Total		\$ 95,810	\$42
			4132 AP Bridge Plan	1 - Certificated Salaries	\$ 57,603	\$
			.	3 - Benefits	\$ 29,187	\$
			4132 AP Bridge Plan Total	_ C Donone	\$ 86,791	\$
			6250 SPRING 2020-2021 MOU's	1 - Certificated Salaries	\$ 1,786	\$
			0200 OF THING 2020-2021 WIGO 3	2 - Classified Salaries	\$ 1,714	9
				3 - Benefits	\$ 365	9
			6250 SPRING 2020-2021 MOU's Total	_ Bononia	\$ 3,865	\$
		3212 ESSER II Total	0250 01 KING 2020-2021 MIGG 3 Total		\$ 208,535	\$3,35
		3213 ESSER III	6251 One-time TA 2021-22	1 - Certificated Salaries	\$ 91,504	-\$4.34
		3213 ESSER III	0231 Offe-tille TA 2021-22	2 - Classified Salaries	\$ 42,631	-\$2,02
				3 - Benefits	\$ 13,171	\$4.04
			6251 One-time TA 2021-22 Total	3 - Deliellis	\$ 147,307	-\$2,32
		3213 ESSER III Total	0231 Offe-time TA 2021-22 Total		\$ 147,307	-\$2,32
		3226 After School Educ & Safety	lue 9 Cofety 1552 D40cocc After Cob educe cofety	1 - Certificated Salaries	\$ 14,322	\$6,65
		3220 Alter School Educ & Salety	1553 P49ases After Sch.educ&safety	3 - Benefits	\$ 3,051	\$1,64
				4 - Books & Supplies	\$ 14,450	\$2,75
				5 - Other Services and Operating Expenditures	\$ 98,185	\$2,75 \$66,94
			AFF2 D40 After Cab adves a sefety Tate		, ,	
		2020 After Cabani Edua 8 Cafata Tata	1553 P49ases After Sch.educ&safety Total	11	·,	\$77,99
	005 LIFE A d T-4-L	3226 After School Educ & Safety Tota			\$ 130,009	\$77,99
	335 LIFE Academy Total	2040 ECCED II	0020 One Time Terreted Teterine	1 Cartificated Calarian	\$ 485,850	\$79,02
	353 Oakland International High S	3212 ESSER II	0030 One-Time Targeted Tutoring	1 - Certificated Salaries	\$ 30,454	\$1,80
			0000 0 Time Townsted Total Total	3 - Benefits	\$ 6,038	\$1,70
			0030 One-Time Targeted Tutoring Total	O. Oleveiffert Outseter	\$ 36,492	\$3,50
			6250 SPRING 2020-2021 MOU's	2 - Classified Salaries	\$ 622	\$
				3 - Benefits	\$ 137	\$
		2010 50050 !! 7	6250 SPRING 2020-2021 MOU's Total		\$ 760	\$
		3212 ESSER II Total	0054.0 TA 0004.00	4 0 15 1 10 1 1	\$ 37,251	\$3,50
		3213 ESSER III	6251 One-time TA 2021-22	1 - Certificated Salaries	\$ 76,558	-\$2,72
				2 - Classified Salaries	\$ 63,217	-\$4,40
				_3 - Benefits	\$ 15,051	-\$
			6251 One-time TA 2021-22 Total		\$ 154,826	-\$7,14
		3213 ESSER III Total			\$ 154,826	-\$7,14
		7425 Expanded Learning Opp Props	0020 One-Time Community Positions	2 - Classified Salaries	\$ 37,756	-\$2,14
				3 - Benefits	\$ 10,394	-\$11
				5 - Other Services and Operating Expenditures	\$ 55,000	\$1

O'1. T	674 6 4	D	D	01	Data	0
Site Type	Site Code	Resource Code	Program Code	Classification	Sum of Expenditure	Sum of Account Balance
High School	353 Oakland International High S	cł 7425 Expanded Learning Opp Prop98	0020 One-Time Community Positions To	tal	\$ 103,150	-\$2,26
	3	7425 Expanded Learning Opp Prop98			\$ 103,150	-\$2,26
	353 Oakland International High				\$ 295,227	-\$5,89
	309 Ralph J. Bunche Academy	3212 ESSER II	0030 One-Time Targeted Tutoring	1 - Certificated Salaries	\$ 45,385	\$68
	, ,		Ü	3 - Benefits	\$ 18,920	\$15
			0030 One-Time Targeted Tutoring Total		\$ 64,304	\$83
			4133 Teacher Restoration Bridge	1 - Certificated Salaries	\$ 82,799	\$64
			_	3 - Benefits	\$ 33,368	\$14
			4133 Teacher Restoration Bridge Total		\$ 116,167	\$79
		3212 ESSER II Total			\$ 180,471	\$1,62
		3213 ESSER III	6251 One-time TA 2021-22	1 - Certificated Salaries	\$ 30,828	-\$1,59
				2 - Classified Salaries	\$ 28,600	-\$91
				3 - Benefits	\$ 6,130	\$1,66
			6251 One-time TA 2021-22 Total		\$ 65.558	-\$84
		3213 ESSER III Total	ozor one time in zozr zz rotar		\$ 65,558	-\$84
			0020 One-Time Community Positions	2 - Classified Salaries	\$ 50,843	\$63
		. 120 Expanded Eddining Opp 1 10pc	oozo one riine community r comone	3 - Benefits	\$ 23,369	-\$5,74
			0020 One-Time Community Positions To		\$ 74,212	-\$5,11
			0045 One-Time Restorative Justice	2 - Classified Salaries	\$ 70,486	\$(
			0040 One-Time Restorative dustice	3 - Benefits	\$ 35,112	-\$38
			0045 One-Time Restorative Justice Total		\$ 105,598	-\$38
		7425 Expanded Learning Opp Prop98			\$ 179,810	-\$5.49
	309 Ralph J. Bunche Academy		Total		\$ 425,839	-\$4,71°
	338 MetWest High	3212 ESSER II	0030 One-Time Targeted Tutoring	2 - Classified Salaries	\$ 423,039	\$109,90
	550 Metwest High	3212 ESSEIVII	0000 One-Time Targeted Tutoring	3 - Benefits	\$ -	\$38,18
			0030 One-Time Targeted Tutoring Total	3 - Deliellis	φ - \$ -	\$148,08
			0040 One-Time Reading Acceleration	1 - Certificated Salaries	\$ 8,337	\$ 140,00
			0040 One-Time Reading Acceleration	3 - Benefits	\$ 1,838	\$
			0040 One-Time Reading Acceleration Tot		\$ 10,175	\$
				1 - Certificated Salaries	\$ 168,502	\$
			2236 Blueprint Transition cohort 2		. ,	
				2 - Classified Salaries	, , , , , , , , , , , , , , , , , , , ,	\$1
			2026 Bluessist Transition ashest 2 Total	3 - Benefits		\$(
			2236 Blueprint Transition cohort 2 Total 6250 SPRING 2020-2021 MOU's	2 - Classified Salaries	\$ 340,489 \$ 622	\$(\$(
			6250 SPRING 2020-2021 MOUS		\$ 622	\$1
			COEO CRRINO 2020 2024 MOLUS Total	3 - Benefits	,	
		2040 FCCFD II T-4-I	6250 SPRING 2020-2021 MOU's Total		,	\$140.00
		3212 ESSER II Total	COE4 One time TA 2004 20	4 Contificated Colonias	\$ 351,357	\$148,086
		3213 ESSER III	6251 One-time TA 2021-22	1 - Certificated Salaries	\$ 77,850	-\$13,05
				2 - Classified Salaries	\$ 28,878	-\$1,38
			0054 O TA . 0004 00 T	3 - Benefits	\$ 8,986	-\$87
		2040 E00ED III T : :	6251 One-time TA 2021-22 Total		\$ 115,714	-\$14,52
	000 M - 444 - 111 - 1 7 - 1	3213 ESSER III Total			\$ 115,714	-\$14,52
	338 MetWest High Total				\$ 467,071	\$133,56
High School Total	004.011.5.501.5	2010 50055 !!	0000 0 71 0 111111 0 2 1	1.0.15.1.101.1	\$ 9,512,044	\$606,20
Central Office	901 Chief of Staff	3212 ESSER II	0066 One-Time PubHlth&Safety	1 - Certificated Salaries	\$ 17,020	\$32,98
				2 - Classified Salaries	\$ 135,287	-\$5,79
				3 - Benefits	\$ 40,304	-\$734
				4 - Books & Supplies	\$ 3,870,046	\$279,704
				5 - Other Services and Operating Expenditures	\$ 2,287,866	\$452,134
			0066 One-Time PubHlth&Safety Total		\$ 6,350,522	\$758,291

Туре	Site Code	Resource Code	Program Code	Classification	Data Sum of Expenditure	Sum of
туре	Oile Code	resource code	Trogram Code	Ciassilloation	Sull of Experialitie	Account Balance
entral Office	901 Chief of Staff	3212 ESSER II	0068 1X MgmtPrep&Response	2 - Classified Salaries	\$ 1,666	\$190,667
			g	3 - Benefits	\$ 510	\$90.960
				4 - Books & Supplies	\$ 221	\$29
			0068 1X MgmtPrep&Response Total	. Booke & Supplies	\$ 2,397	\$281,65
			1110 General Education, K-12	4 - Books & Supplies	\$ -	\$(
			TTTO Contorui Eugoation, TT 12	5 - Other Services and Operating Expenditures	\$ 51,164	\$253.076
			1110 General Education, K-12 Total	o outer convices and operating Experiances	\$ 51,164	\$253.07
			0085 Covid Contact Tracing	2 - Classified Salaries	\$ 29,252	\$7,85
			0000 Covid Contact Tracing	3 - Benefits	\$ 3,680	\$9,21
			0005 Cavid Cantact Tracing Total	3 - Delients		
			0085 Covid Contact Tracing Total	4. Danka 9 Complian	7,	\$17,06
			9999 TempForCBO Only	4 - Books & Supplies	\$ -	\$1
		2010 50050 11 7 1 1	9999 TempForCBO Only Total		\$ -	\$(
		3212 ESSER II Total			\$ 6,437,016	\$1,310,09
		3213 ESSER III	0066 One-Time PubHlth&Safety	2 - Classified Salaries	\$ 192,384	\$2,519
				3 - Benefits	\$ 104,778	\$0
				4 - Books & Supplies	\$ 3,485	\$518
				5 - Other Services and Operating Expenditures	\$ 3,330,928	\$3,475,29
			0066 One-Time PubHlth&Safety Total		\$ 3,631,574	\$3,478,328
			0068 1X MgmtPrep&Response	5 - Other Services and Operating Expenditures	\$ -	\$223,69
			0068 1X MgmtPrep&Response Total		\$ -	\$223,69
			0080 Black Reparations	5 - Other Services and Operating Expenditures	\$ 146,849	\$303,15
			0080 Black Reparations Total	'	\$ 146.849	\$303.15
			0083 Covid Vaccines	5 - Other Services and Operating Expenditures	\$ -	\$62,000
			0083 Covid Vaccines Total	o outer correct and operating Experianting	\$ -	\$62,000
			0084 Covid Testing	5 - Other Services and Operating Expenditures	\$ 468,578	\$2,531,42
			0084 Covid Testing Total	0 - Other Oct vices and Operating Experiantics	\$ 468.578	
			0085 Covid Contact Tracing	5 - Other Services and Operating Expenditures		\$2,300,000
			<u> </u>	5 - Other Services and Operating Experiorities		
			0085 Covid Contact Tracing Total	O Olaveifie d O desire		. , ,
			6251 One-time TA 2021-22	2 - Classified Salaries	\$ 86,324	-\$11,777
				3 - Benefits	\$ 10,122	\$4,288
			6251 One-time TA 2021-22 Total		\$ 96,445	-\$7,489
		3213 ESSER III Total			\$ 4,343,446	\$8,891,110
		3210 ESSER ElemScdrySchlEmgcyF	0068 1X MgmtPrep&Response	2 - Classified Salaries	\$ 197,032	-\$46,559
				3 - Benefits	\$ 68,546	-\$11,088
			0068 1X MgmtPrep&Response Total		\$ 265,578	-\$57,647
		3210 ESSER ElemScdrySchlEmgcyRe	lief Total		\$ 265,578	-\$57,647
	901 Chief of Staff Total				\$ 11,046,040	\$10,143,553
	903 Office Of Chief Academic Of	3212 ESSER II	0020 One-Time Community Positions	2 - Classified Salaries	\$ 46,254	\$34,225
			,	3 - Benefits	\$ 982	\$8,539
			0020 One-Time Community Positions Tota	I	\$ 47,236	\$42,764
			0060 One-Time Professional Learning	1 - Certificated Salaries	\$ 2,772	\$(
			occo one time i releccional Ecarting	3 - Benefits	\$ 611	\$0
				5 - Other Services and Operating Expenditures	\$ -	\$10,500
			0060 One-Time Professional Learning Total		\$ 3,383	\$10,500
					,	
			0066 One-Time PubHlth&Safety	2 - Classified Salaries	\$ 8,771	\$(
				3 - Benefits	\$ 2,632	\$0
			0066 One-Time PubHlth&Safety Total		\$ 11,403	\$0
			2236 Blueprint Transition cohort 2	1 - Certificated Salaries	\$ -	\$506,036
				3 - Benefits	\$ -	\$217,110
			2236 Blueprint Transition cohort 2 Total		\$ -	\$723,146

Site Type	Site Code	Resource Code	Program Code	Classification	Data Sum of Expenditure	Sum of Account Balance
Central Office	903 Office Of Chief Academic Of	f 3212 ESSER II	5000 Special Education	5 - Other Services and Operating Expenditures	\$ 1,050,200	\$375,800
			5000 Special Education Total		\$ 1,050,200	\$375,800
			6350 Learning Loss Mitigation 1.0	1 - Certificated Salaries	\$ -	\$0
				3 - Benefits	\$ -	\$0
			6350 Learning Loss Mitigation 1.0 Total		\$ -	\$0
			9999 TempForCBO Only	4 - Books & Supplies	\$ -	\$0
			9999 TempForCBO Only Total		\$ -	\$0
		3212 ESSER II Total			\$ 1,112,222	\$1,152,210
		3213 ESSER III	0040 One-Time Reading Acceleration	1 - Certificated Salaries	\$ -	\$1,141,808
			· ·	3 - Benefits	\$ -	\$257,477
				5 - Other Services and Operating Expenditures	\$ -	\$40,000
			0040 One-Time Reading Acceleration Total		\$ -	\$1,439,285
			0060 One-Time Professional Learning	1 - Certificated Salaries	\$ 356,971	. , ,
			g	3 - Benefits	\$ 76,054	\$539,291
			0060 One-Time Professional Learning Tot			\$2,739,479
			0078 1x Credit Recovery	1 - Certificated Salaries	\$ -	
			oor or ix creat receivery	3 - Benefits	\$ -	\$257.479
			0078 1x Credit Recovery Total	o Bollonia	\$ -	
			5000 Special Education	5 - Other Services and Operating Expenditures	\$ -	\$200,000
			5000 Special Education Total	0 - Other dervices and operating Experiantics	\$ -	\$200,000
			6251 One-time TA 2021-22	1 - Certificated Salaries	\$ 22,063	-\$3,245
			0231 Offe-tille TA 2021-22	2 - Classified Salaries	\$ 22,003	-\$1.481
				3 - Benefits	\$ 10,407	\$1,393
			6251 One-time TA 2021-22 Total	3 - Deliellis	\$ 43,314	-\$3,333
				4 - Books & Supplies	\$ 43,314	- ə ə,əsə
			9999 TempForCBO Only	5 - Other Services and Operating Expenditures	\$ 2,560	\$0
			9999 TempForCBO Only Total	5 - Other Services and Operating Expenditures	\$ 2,560	\$0 \$0
			0000 Oth December (1 and Confe	4. Cantificated Calarias	\$ 478,899	\$5,774,718
		3210 ESSER ElemScdrySchlEmgcyF	9000 Oth Programs / Local Goals	1 - Certificated Salaries	\$ 223	-\$223
				2 - Classified Salaries	\$ 657	-\$657
				3 - Benefits	\$ 209	-\$209
				5 - Other Services and Operating Expenditures	\$ 454	-\$454
			9000 Oth Programs / Local Goals Total		\$ 1,543	-\$1,543
		3210 ESSER ElemScdrySchlEmgcyRe			\$ 1,543	-\$1,543
		7425 Expanded Learning Opp Prop9	0030 One-Time Targeted Tutoring	1 - Certificated Salaries	\$ 6,795	\$2,186,932
				3 - Benefits	\$ 1,441	\$499,558
			0030 One-Time Targeted Tutoring Total		\$ 8,236	\$2,686,490
			0040 One-Time Reading Acceleration	1 - Certificated Salaries	\$ -	. , ,
				3 - Benefits	\$ -	\$502,850
			0040 One-Time Reading Acceleration Total			\$2,212,737
			0055 One-Time Parent/TCHR HomeVisit	1 - Certificated Salaries	\$ 14,231	\$15,149
				3 - Benefits	\$ 3,117	-\$2,151
				5 - Other Services and Operating Expenditures	\$ 974,789	\$0
			0055 One-Time Parent/TCHR HomeVisit To	otal	\$ 992,137	\$12,998
			0060 One-Time Professional Learning	1 - Certificated Salaries	\$ 26,378	\$881,387
			9	2 - Classified Salaries	\$ 9,509	-\$4,507
				3 - Benefits	\$ 8,226	\$498,276
				5 - Other Services and Operating Expenditures	\$ 1,465,099	\$405,046
			0060 One-Time Professional Learning Tot		\$ 1,509,212	\$1,780,203
			0065 OneTime Enrollment Stable	5 - Other Services and Operating Expenditures	\$ -	\$11,185

Site Type	Site Code	Resource Code	Program Code	Classification	Data Sum of Expenditure	Sum of Account Balance
Central Office	903 Office Of Chief Academic Offi	c 7425 Expanded Learning Opp Prop98	0065 OneTime Enrollment Stable Total		\$ -	\$11,185
			0066 One-Time PubHlth&Safety	4 - Books & Supplies	\$ 5,616	\$180
			0066 One-Time PubHlth&Safety Total		\$ 5,616	\$180
			0068 1X MgmtPrep&Response	2 - Classified Salaries	\$ 10,000	\$0
			J 12	3 - Benefits	\$ 1,133	\$0
			0068 1X MgmtPrep&Response Total	-	\$ 11,133	\$0
			0071 1X Distance Learning Suppt	4 - Books & Supplies	\$ -	\$5,000
			0071 1X Distance Learning Suppt Total		\$ -	\$5,000
			0074 1X Family Engagement	5 - Other Services and Operating Expenditures	\$ 20,000	\$0
			0074 1X Family Engagement Total	_ c circi corrisco ana operaning Experiantares	\$ 20,000	\$0
			0078 1x Credit Recovery	1 - Certificated Salaries	\$ 8,540	\$386,810
			our of the Ground Recovery	3 - Benefits	\$ 1,405	-\$1,405
				4 - Books & Supplies	\$ 7,679	\$6.321
				5 - Other Services and Operating Expenditures	\$ 56,476	\$33,174
				6 - Capital Outlay	\$ 30,470	\$1,000
			0070 Av Credit Decement Total	0 - Capital Outlay	•	\$425.900
			0078 1x Credit Recovery Total	C. Other Commisses and Operation Franchistance		
			0076 1X Translation 0076 1X Translation Total	5 - Other Services and Operating Expenditures	\$ 2,988 \$ 2,988	\$12 \$12
				4. Bude 9. Complian	, , , , , , , , , , , , , , , , , , , ,	•
			9999 TempForCBO Only	4 - Books & Supplies	\$ 715	\$10,285
				5 - Other Services and Operating Expenditures	\$ 32,185	\$389,900
			9999 TempForCBO Only Total		\$ 32,900	\$400,185
		7425 Expanded Learning Opp Prop98	lotal		\$ 2,656,323	\$7,534,888
	903 Office Of Chief Academic Of					\$14,460,273
	905 Office Of Sr. Business Office	e 3212 ESSER II	6250 SPRING 2020-2021 MOU's	2 - Classified Salaries	\$ 26,459	\$0
				3 - Benefits	\$ 2,830	\$0
			6250 SPRING 2020-2021 MOU's Total		\$ 29,288	\$0
			9999 TempForCBO Only	4 - Books & Supplies	\$ -	\$117,815
			9999 TempForCBO Only Total		\$ -	\$117,815
		3212 ESSER II Total			\$ 29,288	\$117,815
		3213 ESSER III	6251 One-time TA 2021-22	2 - Classified Salaries	\$ 279,039	-\$36,064
				3 - Benefits	\$ 30,612	\$32,532
			6251 One-time TA 2021-22 Total		\$ 309,651	-\$3,532
		3213 ESSER III Total			\$ 309,651	-\$3,532
	905 Office Of Sr. Business Offic	er Total			\$ 338,939	\$114,283
	906 Ombudsman	3213 ESSER III	6251 One-time TA 2021-22	2 - Classified Salaries	\$ 17,622	-\$2,582
				3 - Benefits	\$ 1,927	\$3,223
			6251 One-time TA 2021-22 Total		\$ 19,549	\$641
		3213 ESSER III Total			\$ 19.549	\$641
	906 Ombudsman Total				\$ 19,549	\$641
	907 Student Assignment	3213 ESSER III	6251 One-time TA 2021-22	2 - Classified Salaries	\$ 103,304	-\$5,608
	oo. otaasii, issigiiiloit		121. 1.10 1.110 1.11 202. 22	3 - Benefits	\$ 11.883	\$10.729
			6251 One-time TA 2021-22 Total		\$ 115,187	\$5,121
		3213 ESSER III Total	0201 0110 tillio 12 2021 22 10tal		\$ 115,187	\$5,121
	907 Student Assignment Total	SE . S ESSEIVIII TOTAL			\$ 115,187	\$5,121
	910 Early Childhood Developme	er 3212 ESSER II	6250 SPRING 2020-2021 MOU's	1 - Certificated Salaries	\$ 2,042	\$0,121
	310 Larry Crinicillod Developine	JE IZ LOOLIN II	0200 OF THING 2020-2021 WIOUS	2 - Classified Salaries	\$ 1,800	\$0
				3 - Benefits	\$ 1,800	\$0
			6250 SPRING 2020-2021 MOU's Total	3 - Delielits		\$0 \$0
		2212 ESSER II Total	0200 SPRING 2020-2021 MICO S TOTAL		\$ 4,237 \$ 4,237	
		3212 ESSER II Total	COE4 On a time a TA 2004 20	4 Continue de Colonias		\$0
		3213 ESSER III	6251 One-time TA 2021-22	1 - Certificated Salaries	\$ 38,025	-\$10,474

					Data			
Site Type	Site Code	Resource Code	Program Code	Classification	Sum of Expenditure	Sum of Account Balance		
Central Office	910 Early Childhood Developme	er 3213 ESSER III	6251 One-time TA 2021-22	2 - Classified Salaries	\$ 127,813	-\$7,615		
				3 - Benefits	\$ 19,228	\$6,580		
			6251 One-time TA 2021-22 Total		\$ 185,065	-\$11,510		
		3213 ESSER III Total			\$ 185,065	-\$11,510		
		7425 Expanded Learning Opp Prop9	0020 One-Time Community Positions	2 - Classified Salaries	\$ 145,131	\$254,898		
			•	3 - Benefits	\$ 73,903	\$126,068		
			0020 One-Time Community Positions Tot	al	\$ 219,034	\$380,966		
			0040 One-Time Reading Acceleration	1 - Certificated Salaries	\$ -	\$71,908		
			3	3 - Benefits	\$ -	\$28,093		
			0040 One-Time Reading Acceleration Tot	_ · al	\$ -	\$100,001		
		7425 Expanded Learning Opp Prop98			\$ 219,034	\$480,967		
	910 Farly Childhood Developme	910 Early Childhood Development Total						
	912 Linked Learning	3213 ESSER III	6251 One-time TA 2021-22	1 - Certificated Salaries	\$ 408,336 \$ 40,736	\$469,458 -\$4,866		
	012 Ellinou Esaltining	OZ TO EGGETT III	0201 0110 11110 177 2021 22	2 - Classified Salaries	\$ 228,850	-\$27,016		
				3 - Benefits	\$ 32,066	\$11,200		
			6251 One-time TA 2021-22 Total	3 - Deliellis	\$ 301,652	-\$20,681		
		3213 ESSER III Total	6251 Offe-time TA 2021-22 Total		\$ 301,652	-\$20,681		
	912 Linked Learning Total	3213 ESSEK III TOLAI			\$ 301,652	-\$20,681		
	913 Chief Of Operations	3212 ESSER II	0066 One-Time PubHlth&Safety	1 - Certificated Salaries	\$ 148,200	\$316,800		
	913 Chief Of Operations	3212 ESSER II	0000 One-Time Publith&Salety	2 - Classified Salaries	\$ 288,602			
					,	\$85,615		
				3 - Benefits		\$128,041		
				4 - Books & Supplies	\$ 2,464,434	\$208,280		
				5 - Other Services and Operating Expenditures	\$ 10,596	\$10,609		
				6 - Capital Outlay	\$ -	\$22,000		
			0066 One-Time PubHlth&Safety Total		\$ 2,965,381	\$771,345		
			0068 1X MgmtPrep&Response	1 - Certificated Salaries	\$ 64,227	\$5,773		
				2 - Classified Salaries	\$ 150,104	\$13,897		
				3 - Benefits	\$ 33,830	-\$13,984		
			0068 1X MgmtPrep&Response Total		\$ 248,160	\$5,685		
			0071 1X Distance Learning Suppt	1 - Certificated Salaries	\$ 502,402	\$293,591		
				3 - Benefits	\$ 75,168	\$110,377		
			0071 1X Distance Learning Suppt Total		\$ 577,570	\$403,968		
			0069 1X Facility Repair&Improvement	5 - Other Services and Operating Expenditures	\$ -	\$1,000		
			0069 1X Facility Repair&Improvement To	tal	\$ -	\$1,000		
			0084 Covid Testing	5 - Other Services and Operating Expenditures	\$ 434	\$1		
			0084 Covid Testing Total		\$ 434	\$1		
		3212 ESSER II Total			\$ 3,791,545	\$1,181,999		
		3213 ESSER III	0066 One-Time PubHlth&Safety	1 - Certificated Salaries	\$ -	\$648,523		
				3 - Benefits	\$ -	\$147,205		
				4 - Books & Supplies	\$ 1,208,139	\$109,861		
			0066 One-Time PubHlth&Safety Total		\$ 1,208,139	\$905,589		
			6251 One-time TA 2021-22	2 - Classified Salaries	\$ 38,744	\$0		
				3 - Benefits	\$ 4,731	\$0		
			6251 One-time TA 2021-22 Total		\$ 43,475	\$0		
			0086 Social Distant Custodial	4 - Books & Supplies	\$ 44,905	\$655.095		
			0086 Social Distant Custodial Total		\$ 44,905	\$655,095		
			0088 PPE	4 - Books & Supplies	\$ -	\$2,942,000		
			0088 PPE Total	- Dooks & Supplies	\$ -	\$2,942,000		
		3213 ESSER III Total	OUD I I L TOTAL		\$ 1,296,519	\$4,502,684		
		3210 ESSER ElemScdrySchlEmgcyl	1011 Covid Tech Penair	1 - Certificated Salaries	\$ 1,290,319	\$7,762		
		JE TO ESSEN EIGHISCUTYSCHIEHIGCY	1011 Covid Tech Nepali	i - Oci illioateu Salaries	ψ 55,000	φι,ι02		

Site Type	Site Code	Resource Code	Program Code	Classification	Data Sum of Expenditure	Sum of Account
0 1 -0 (5	040 01: 40 00 00 00	2040 F00FD Fl O la. O. la Farance	1011 Ossid Took Bonsin	O. Obsasified October	\$ 21.957	Balance
Central Office	913 Chief Of Operations	3210 ESSER ElemScdrySchlEmgcyF	- 1011 Covid Tech Repair	2 - Classified Salaries	, , , , , , , , , , , , , , , , , , , ,	\$12,004
			4044 Cavid Task Banair Tatal	3 - Benefits	\$ 13,869	\$5,208
			1011 Covid Tech Repair Total	2. Classified Calarias	\$ 90,827	\$24,974
			1140 Summer Intervention	2 - Classified Salaries 3 - Benefits	\$ 1,286 \$ 450	\$(\$(
			1140 Summer Intervention Total	3 - Derients		\$(
				2 - Classified Salaries	\$ 1,735 \$ -	\$(
			6350 Learning Loss Mitigation 1.0	3 - Benefits	\$ -	\$(
			6250 Learning Leas Mitigation 4 0 Total	3 - Deficitis	φ - ¢	
			6350 Learning Loss Mitigation 1.0 Total	2 - Classified Salaries	\$ 29,324	\$(\$(
			9000 Oth Programs / Local Goals	3 - Benefits	\$ 29,324	\$(
			0000 Oth Brograms / Local Cools Total	4 - Books & Supplies	. ,	\$0
		3210 ESSER ElemScdrySchlEmgcyRe	9000 Oth Programs / Local Goals Total		\$ 31,288 \$ 123,851	\$0 \$24.974
	913 Chief Of Operations Total	32 TO ESSER ElemiscarySchieringcyRe	ilei iolai		\$ 5,211,915	\$5,709,657
	918 Facilities Planning	3213 ESSER III	6251 One-time TA 2021-22	2 - Classified Salaries	\$ 5,211,915 \$ 114,868	-\$42,597
	9 to Facilities Flaming	3213 E33EK III	6251 Offe-tiffle TA 2021-22	3 - Benefits	\$ 114,000	-542,597 \$7.851
			6251 One-time TA 2021-22 Total	3 - Deficitis	\$ 130,525	ه۱ مهر مور -\$34,747
		3213 ESSER III Total	6251 Offe-time TA 2021-22 Total		\$ 130,525 \$ 130,525	-\$34,747 -\$34,747
	049 Facilities Blanning Total	3213 ESSER III TOTAL			\$ 130,525	-\$34,747 - \$34,747
	918 Facilities Planning Total	2242 FREED II	0066 One-Time PubHlth&Safety	2 - Classified Salaries	\$ 58,305	-\$3 4,747 -\$1,069
	922 Comm. Schools & Student S	3212 E33EK II	0000 One-Time Publith&Salety		\$ 25,302	-\$1,068 -\$366
			OOCC One Time Bull like 8 Cefety Tetal	3 - Benefits		
			0066 One-Time PubHlth&Safety Total	1 - Certificated Salaries	\$ 83,607 \$ 110,389	-\$1,435 \$111,048
			1211 Integrated Support	2 - Classified Salaries	\$ 117,520	\$111,048
				3 - Benefits	\$ 97,840	\$1
					\$ 97,040	\$263,356
			4244 Integrated Support Total	4 - Books & Supplies		
			1211 Integrated Support Total 6250 SPRING 2020-2021 MOU's	2 - Classified Salaries	+,	\$374,405
			6250 SPRING 2020-2021 WIOUS	3 - Benefits	\$ 1,560 \$ 177	\$0
			6250 SPRING 2020-2021 MOU's Total	3 - Derients		\$0 \$0
			0073 1X Foster Youth Case Mangement	2 - Classified Salaries	\$ 1,737 \$ 41,335	\$5,862
			0073 TX FOSIEL TOULT Case Mangement	3 - Benefits	\$ 18.543	-\$4.152
			0073 1X Foster Youth Case Mangement To		\$ 59,878	-\$4,152 \$1.710
		3212 ESSER II Total	0073 TX POSTER TOUTH Case Mangement 10	otai	\$ 470,971	\$374,680
		3213 ESSER III	0020 One-Time Community Positions	5 - Other Services and Operating Expenditures	\$ 43.486	\$206,514
		JZ IJ LOJEK III	0020 One-Time Community Positions Total		\$ 43,486	\$206,514 \$206,514
			6251 One-time TA 2021-22	1 - Certificated Salaries	\$ 40,942	-\$4,245
			0201 One-unie IA 2021-22	2 - Classified Salaries	\$ 672,159	-\$42.593
				3 - Benefits	\$ 79,466	\$57,006
			6251 One-time TA 2021-22 Total	0 - Dononto	\$ 792,567	\$10,168
		3213 ESSER III Total	OZOT OHE-LINE IA 2021-22 IULAI		\$ 836,053	\$216,682
		7422 In-Person Instruction (IPI)	6250 SPRING 2020-2021 MOU's	2 - Classified Salaries	\$ 2,000	\$210,002
		1722 III-I 613011 III311 UCIIOI1 (IFI)	0200 01 1(IIVO 2020-2021 WOO S	3 - Benefits	\$ 2,000	\$0
			6250 SPRING 2020-2021 MOU's Total	0 - Dononto	\$ 2,241	\$0
		7422 In-Person Instruction (IPI) Total	OZOU OF RING ZUZU-ZUZ I MICO S TUICI		\$ 2,241	\$0
		3211 ESSER CA Comm School Part	0020 One-Time Community Positions	5 - Other Services and Operating Expenditures	\$ 18,461	\$850
		OZ 11 EGGER OA COMMI GCIOOI PARI	0020 One-Time Community Positions Total		\$ 18,461	\$850
			1528 Community Schools Partnerships	1 - Certificated Salaries	\$ 18,461 \$ 11,850	\$18,385
			1320 COMMUNIC SCHOOLS FAILURISHDS	- Oci	Ψ 11,000	φ10,300

					Data		
Site Type	Site Code	Resource Code	Program Code	Classification	Sum of Expenditure	Sum of Account Balance	
Central Office	922 Comm. Schools & Student S	3211 ESSER CA Comm School Part	1528 Community Schools Partnerships	3 - Benefits	\$ 265,236	-\$8,983	
			•	4 - Books & Supplies	\$ 76,905	\$6,133	
				5 - Other Services and Operating Expenditures	\$ 530,299	\$153,882	
			1528 Community Schools Partnerships To		\$ 1,447,537	\$129,822	
			7210 Indirect Cost	7 - Other Outgo	\$ 61,865	\$1,786	
			7210 Indirect Cost Total		\$ 61,865	\$1,786	
			9000 Oth Programs / Local Goals	3 - Benefits	\$ -	\$(
			9000 Oth Programs / Local Goals Total		\$ -	\$0	
		3211 ESSER CA Comm School Partne			\$ 1,527,863	\$132,458	
		7425 Expanded Learning Opp Prop9	0020 One-Time Community Positions	2 - Classified Salaries	\$ 97,812	\$11,444	
			, · · · · · · · · · · · · · · · · ·	3 - Benefits	\$ 60,331	\$(
			0020 One-Time Community Positions Total		\$ 158,144	\$11,444	
			0025 One-Time Mental Health	2 - Classified Salaries	\$ 48,323	\$14,745	
			0020 One Time Merical Floatian	3 - Benefits	\$ 16,537	\$5,057	
			0025 One-Time Mental Health Total	o Benome	\$ 64,860	\$19,802	
		7425 Expanded Learning Opp Prop98			\$ 223.004	\$31,247	
		3226 After School Educ & Safety	1553 P49ases After Sch.educ&safety	1 - Certificated Salaries	\$ -	\$1.900	
		3220 Aitel School Educ & Salety	1555 I 49ases Alter Schleducksalety	2 - Classified Salaries	\$ 386,615	\$3,745	
				3 - Benefits	\$ 161,228	\$24,010	
				4 - Books & Supplies	\$ 375,787	\$37,757	
				5 - Other Services and Operating Expenditures	\$ 429,868	\$45,442	
				7 - Other Outgo	\$ 113,782	\$717	
			4552 D40aaaa Aftau Cab adua 9 aafatu Tata	_			
			1553 P49ases After Sch.educ&safety Tota		\$ 1,467,280 \$ -	\$113,572	
			7210 Indirect Cost	7 - Other Outgo		\$71,308	
		2000 After Ceheel Educ & Cefety Tetal	7210 Indirect Cost Total		\$ - \$ 1,467,280	\$71,308 \$184,880	
	200 Camer Cabaala 8 Children C	3226 After School Educ & Safety Total 922 Comm. Schools & Student Servic Total					
			0054 O TA . 0004 00	4. Outlier to 1 Outlier	\$ 4,527,412	\$939,947	
	923 Elementary Network 4	3213 ESSER III	6251 One-time TA 2021-22	1 - Certificated Salaries	\$ 14,239	-\$2,094	
				2 - Classified Salaries	\$ 21,336	-\$3,144	
				3 - Benefits	\$ 4,564	-\$690	
			6251 One-time TA 2021-22 Total		\$ 40,139 \$ 40,139	-\$5,928	
		3213 ESSER III Total				-\$5,928	
	923 Elementary Network 4 Total				\$ 40,139	-\$5,928	
	928 Opsr Counseling	3212 ESSER II	6250 SPRING 2020-2021 MOU's	1 - Certificated Salaries	\$ 5,200	\$0	
				3 - Benefits	\$ 490	\$0	
			6250 SPRING 2020-2021 MOU's Total		\$ 5,690	\$0	
		3212 ESSER II Total			\$ 5,690	\$0	
		3213 ESSER III	6251 One-time TA 2021-22	1 - Certificated Salaries	\$ 88,219	-\$2,962	
				2 - Classified Salaries	\$ 29,001	-\$4,123	
				3 - Benefits	\$ 11,437	\$992	
			6251 One-time TA 2021-22 Total		\$ 128,657	-\$6,093	
		3213 ESSER III Total			\$ 128,657	-\$6,093	
		7425 Expanded Learning Opp Prop9	0060 One-Time Professional Learning	1 - Certificated Salaries	\$ 8,091	-\$5,779	
				3 - Benefits	\$ 3,347	-\$2,391	
			0060 One-Time Professional Learning Tot	al	\$ 11,438	-\$8,170	
			0078 1x Credit Recovery	1 - Certificated Salaries	\$ 193,663	\$61,013	
			,	2 - Classified Salaries	\$ 96,217	\$77,489	
				3 - Benefits	\$ 97,746	\$88,800	
			0078 1x Credit Recovery Total		\$ 387,625	\$227,302	
		7425 Expanded Learning Opp Prop98			\$ 399,063	\$219,132	

Site Type	Site Code	Resource Code	Program Code	Classification	Data Sum of Expenditure	Sum of Account Balance
Central Office	928 Opsr Counseling Total				\$ 533,410	\$213,039
	929 Office Of Equity	3212 ESSER II	0060 One-Time Professional Learning	2 - Classified Salaries	\$ 74.698	\$0
			3	3 - Benefits	\$ 34,992	\$0
			0060 One-Time Professional Learning To		\$ 109,690	\$0
			6250 SPRING 2020-2021 MOU's	1 - Certificated Salaries	\$ 800	\$0
				2 - Classified Salaries	\$ 639	\$0
				3 - Benefits	\$ 163	\$0
			6250 SPRING 2020-2021 MOU's Total		\$ 1,602	\$0
			6350 Learning Loss Mitigation 1.0	2 - Classified Salaries	\$ -	\$0
			3 3	3 - Benefits	\$ -	\$0
			6350 Learning Loss Mitigation 1.0 Total		\$ -	\$0
		3212 ESSER II Total			\$ 111,292	\$0
		3213 ESSER III	6251 One-time TA 2021-22	1 - Certificated Salaries	\$ 25,618	-\$1,580
				2 - Classified Salaries	\$ 215,088	-\$7,607
				3 - Benefits	\$ 26,511	\$16,122
			6251 One-time TA 2021-22 Total	_ 0 201101110	\$ 267,218	\$6,935
		3213 ESSER III Total	OZOT ONO UMO TA ZOZT ZZ TOWN		\$ 267,218	\$6,935
		3210 ESSER ElemScdrySchlEmgcyl	0025 One-Time Mental Health	2 - Classified Salaries	\$ 107,015	-\$6,713
		oz to zoozit ziemosaryosinzingsy	COLO CITO TIMO MEMALITADAN	3 - Benefits	\$ 44,502	-\$147
			0025 One-Time Mental Health Total	O Bononio	\$ 151,517	-\$6,860
			0060 One-Time Professional Learning	2 - Classified Salaries	\$ 149,615	-\$58,630
			cooc che inne i rerescienta zeaning	3 - Benefits	\$ 60,076	-\$11,140
			0060 One-Time Professional Learning To		\$ 209,691	-\$69,770
			0074 1X Family Engagement	2 - Classified Salaries	\$ 93,238	\$6,295
			2074 17CF arminy Engagement	3 - Benefits	\$ 55,087	\$5,592
			0074 1X Family Engagement Total	_ 0 201101110	\$ 148,325	\$11,887
			6350 Learning Loss Mitigation 1.0	2 - Classified Salaries	\$ 619	-\$619
			2000 Eddining Eddo Wildgallon 1.0	3 - Benefits	\$ 2,539	-\$2.539
			6350 Learning Loss Mitigation 1.0 Total	o - Benefits	\$ 3,157	-\$3,1 5 7
		3210 ESSER ElemScdrySchlEmgcyRe			\$ 512,690	-\$67,900
	929 Office Of Equity Total	32 TO EGGETT Elemodary Gerilemgoy Te	Silet Total		\$ 891,200	-\$60,965
	933 Oakland Athletic League (oa 3213 ESSER III	6251 One-time TA 2021-22	2 - Classified Salaries	\$ 25,181	-\$3,311
	300 Canana Atmetic League (02 10 E00E1(III	0231 One-time 174 2021-22	3 - Benefits	\$ 3,034	\$907
			6251 One-time TA 2021-22 Total	J - Delicitis	\$ 28,215	-\$2,403
		3213 ESSER III Total	0251 Offe-time TA 2021-22 Total		\$ 28,215	-\$2,403
	933 Oakland Athletic League (d				\$ 28,215	-\$2,403
	937 Summer Programs	3216 ELO Esser II St Reserve	1146 Summer Prog-district	1 - Certificated Salaries	\$ 20,215	\$258,646
	307 Guilliller Flograms	32 TO LEO ESSEI II SUNESEIVE	1170 Summer Frog-district	3 - Benefits	\$ -	\$71.855
				5 - Other Services and Operating Expenditures	\$ 171,225	\$123,565
			1146 Summer Prog-district Total	3 - Other Gervices and Operating Experiatures	\$ 171,225	\$454,066
			7210 Indirect Cost	7 - Other Outgo	\$ 171,225	\$26,387
			7210 Indirect Cost	- 7 - Other Odigo	\$ -	\$26,387
		3216 ELO Esser II St Reserve Total	72 TO MUNICIC COST TOTAL		\$ 171,225	\$480,453
		3210 ESSER ElemScdrySchlEmgcyl	11/0 Summer Intervention	1 - Certificated Salaries	\$ (847)	\$847
		32 TO ESSEN EIGHISCUTYSCHIEMIGCY	1140 Summer intervention	3 - Benefits	\$ (047)	\$217
			1140 Summer Intervention Total	0 - Deliging		
		2210 FEEED Flow Code (Cob) France (De			+ (-,,	\$1,064
		3210 ESSER ElemScdrySchlEmgcyRe		1 - Certificated Salaries	\$ (1,064) \$ 12,558	\$1,064
		3215 GEER Learning Loss Mitigation	6550 Learning Loss Miligation 1.0		\$ 12,558 \$ 492	-\$12,558
			COSO Lacroine Laca Militariae 4 C Tabel	3 - Benefits		-\$492
			6350 Learning Loss Mitigation 1.0 Total		\$ 13,050	-\$13,050

Cito Turo				<u> </u>	Data		
Site Type	Site Code	Resource Code	Program Code	Classification	Sum of Expenditure	Sum of Account Balance	
Central Office	937 Summer Programs	3215 GEER Learning Loss Mitigation	Total		\$ 13,050	-\$13,050	
	3	7425 Expanded Learning Opp Prop9		1 - Certificated Salaries	\$ 50,656	\$126,249	
				2 - Classified Salaries	\$ 10,801	\$0	
				3 - Benefits	\$ 14,248	\$29,248	
				4 - Books & Supplies	\$ 594	\$0	
			1140 Summer Intervention Total		\$ 76,299	\$155,497	
			1146 Summer Prog-district	1 - Certificated Salaries	\$ 193,034	\$0	
			ű	2 - Classified Salaries	\$ 53,928	\$2,557	
				3 - Benefits	\$ 54,413	\$364	
			1146 Summer Prog-district Total	_	\$ 301,375	\$2,920	
		7425 Expanded Learning Opp Prop98			\$ 377,674	\$158,417	
	937 Summer Programs Total						
	940 Board Of Education	3212 ESSER II	2236 Blueprint Transition cohort 2	1 - Certificated Salaries	\$ 560,885 \$ -	\$626,884 \$0	
	0.10 Dound O. Eddoulo.	021220021111	2200 Blaspilla Hallottoni sellett 2	2 - Classified Salaries	\$ -	\$0	
				3 - Benefits	\$ -	\$0	
			2236 Blueprint Transition cohort 2 Total		\$ -	φ 0	
			9999 TempForCBO Only	4 - Books & Supplies	\$ -	\$0	
			9999 TempForCBO Only Total	4 - Books & Guppiles	š -	φ 0	
		3212 ESSER II Total	3333 Tempi Grobo Omy Total		\$ -	\$0	
		3213 ESSER III	6251 One-time TA 2021-22	2 - Classified Salaries	\$ 28,209	-\$4,139	
		3213 E33EK III	0231 Offe-time TA 2021-22	3 - Benefits	\$ 26,209	\$3,629	
			6251 One-time TA 2021-22 Total	3 - Dellellis	\$ 31,328	-\$510	
		3213 ESSER III Total	6251 Offe-time TA 2021-22 Total		\$ 31,326 \$ 31,328	-\$510 -\$510	
	940 Board Of Education Total	3213 ESSER III Total					
		n 3213 ESSER III	6251 One-time TA 2021-22	2 - Classified Salaries	¥ -1,-=-	-\$510 -\$5,476	
	941 Office Of The Superintender	1 3213 E33EK III	6251 Offe-time 1A 2021-22		T	. ,	
			6251 One-time TA 2021-22 Total	3 - Benefits		\$1,741	
		0040 F00FD III T-1-1	6251 One-time 1A 2021-22 Total		¥ ::,	-\$3,735	
		3213 ESSER III Total	0050 O Time OOVID From the VD O	0. 01	, , , , , , , , , , , , , , , , , , , ,	-\$3,735	
		3215 GEER Learning Loss Mitigation	n 6352 One Time COVID Funding YR 2	2 - Classified Salaries	\$ 615	-\$615	
				3 - Benefits	\$ 96	-\$96	
		2015 05501	6352 One Time COVID Funding YR 2 To	tai	\$ 711 \$ 711	-\$711	
		_	SEER Learning Loss Mitigation Total			-\$711	
	941 Office Of The Superintender				\$ 42,692	-\$4,446	
	942 Labor Relations	3212 ESSER II	0068 1X MgmtPrep&Response	2 - Classified Salaries	\$ 46,945	-\$46,945	
				3 - Benefits	\$ 14,902	-\$14,902	
			0068 1X MgmtPrep&Response Total		\$ 61,847	-\$61,847	
			9795 Negotiations & Labor Relations	2 - Classified Salaries	\$ 54,882	\$154,803	
				3 - Benefits	\$ 13,689	\$110,405	
			9795 Negotiations & Labor Relations To	otal	\$ 68,571	\$265,208	
		3212 ESSER II Total			\$ 130,418	\$203,361	
		3213 ESSER III	6251 One-time TA 2021-22	1 - Certificated Salaries	\$ 8,000	\$0	
				2 - Classified Salaries	\$ 35,538	-\$5,254	
				3 - Benefits	\$ 5,202	-\$654	
			6251 One-time TA 2021-22 Total		\$ 48,740	-\$5,909	
		3213 ESSER III Total			\$ 48,740	-\$5,909	
		3210 ESSER ElemScdrySchlEmgcy	F 0068 1X MgmtPrep&Response	2 - Classified Salaries	\$ 100,754	-\$26,779	
		, ,	•	3 - Benefits	\$ 57,941	-\$15,162	
			0068 1X MgmtPrep&Response Total		\$ 158,695	-\$41,941	
		3210 ESSER ElemScdrySchlEmgcyRe			\$ 158,695	-\$41,941	

	Site Code	Resource Code	Program Code	Classification	Data Sum of Expenditure	Sum of	
е	Site Code	Resource Code	Program Code	Classification	Sum of Expenditure	Account Balance	
l Office	944 Human Resources Services.	3212 ESSER II	0068 1X MgmtPrep&Response	2 - Classified Salaries	\$ 495,292	-\$58.270	
			g	3 - Benefits	\$ 253,229	-\$45,467	
				5 - Other Services and Operating Expenditures	\$ 61,163	\$14.086	
			0068 1X MgmtPrep&Response Total		\$ 809,683	-\$89.65	
			6352 One Time COVID Funding YR 2	4 - Books & Supplies	\$ -	\$(
			6352 One Time COVID Funding YR 2 Total		\$ -	\$(
		3212 ESSER II Total			\$ 809,683	-\$89,65	
		3213 ESSER III	0068 1X MgmtPrep&Response	1 - Certificated Salaries	\$ 124,963	\$77,304	
			3 12 1	2 - Classified Salaries	\$ 125,894	-\$4,64	
				3 - Benefits	\$ 113,249	\$70,32	
			0068 1X MgmtPrep&Response Total	•	\$ 364,106	\$142,983	
			6251 One-time TA 2021-22	1 - Certificated Salaries	\$ 82,906	-\$6,941	
			0201 0110 11110 171 2021 22	2 - Classified Salaries	\$ 358,909	-\$50,296	
				3 - Benefits	\$ 50.044	\$19,47	
			6251 One-time TA 2021-22 Total		\$ 491,859	-\$37,766	
		3213 ESSER III Total	22. 2.10 (17. 202. 22 10.0		\$ 855.964	\$105,217	
		3210 ESSER ElemScdrySchlEmgcyF	0068 1X MamtPren&Response	2 - Classified Salaries	\$ -	\$172.493	
		02 To Local Controllingoy	ooo ii iigiila reparteepenee	3 - Benefits	\$ 3,352	\$72,959	
				5 - Other Services and Operating Expenditures	\$ -	\$6.500	
			0068 1X MgmtPrep&Response Total	0 - Other oct vices and operating Experiantics	\$ 3.352	\$251.952	
			6350 Learning Loss Mitigation 1.0	2 - Classified Salaries	\$ -	\$(
			0000 Ecarring 2003 Willigation 1.0	3 - Benefits	\$ (3,352)	\$3,352	
			6350 Learning Loss Mitigation 1.0 Total	3 - Deliellus	\$ (3,352)	\$3,352	
		3210 ESSER ElemScdrySchlEmgcyRe			\$ (3,332)	\$255,304	
	944 Human Posources Services	944 Human Resources Services, Supp Total					
	946 Legal Counsel	3212 ESSER II	6352 One Time COVID Funding YR 2	2 - Classified Salaries	\$ 1,665,648 \$ 1,800	\$270,870	
	940 Legal Couriser	3212 E33EK II	0332 One Time COVID Funding TK 2	3 - Benefits	\$ 204	\$0	
			6352 One Time COVID Funding YR 2 Total		\$ 2,004	\$0	
			9000 Oth Programs / Local Goals	5 - Other Services and Operating Expenditures	\$ 474,915	\$25,085	
				5 - Other Services and Operating Expenditures			
			9000 Oth Programs / Local Goals Total 9502 Board Of Education	Cother Comittee and One anting Franchistance	T,	\$25,085	
				5 - Other Services and Operating Expenditures	\$ 64,193	-\$64,193	
		3212 ESSER II Total	9502 Board Of Education Total		\$ 64,193 \$ 541.111	-\$64,193 -\$39,107	
			6054 One time TA 2004 20	2 - Classified Salaries			
		3213 ESSER III	6251 One-time TA 2021-22		7,	-\$12,953	
			0054 O TA . 0004 00 Tatal	3 - Benefits	\$ 10,688 \$ 102,933	\$1,942	
		2040 F00FD III T 4 4	6251 One-time TA 2021-22 Total		+,	-\$11,010	
		3213 ESSER III Total	00501 : 1 140	0.01.15.10.1.1	\$ 102,933	-\$11,010	
		3210 ESSER ElemScdrySchlEmgcyF	6350 Learning Loss Mitigation 1.0	2 - Classified Salaries	\$ -	\$0	
				3 - Benefits	\$ -	\$0	
			6350 Learning Loss Mitigation 1.0 Total		\$ -	\$0	
		3210 ESSER ElemScdrySchlEmgcyRe	liet i otal		\$ -	\$0	
	946 Legal Counsel Total				\$ 644,044	-\$50,118	
	947 Charter Schools Office (adm	3213 ESSER III	6251 One-time TA 2021-22	2 - Classified Salaries	\$ 41,128	-\$9,225	
				3 - Benefits	\$ 4,229	\$924	
			6251 One-time TA 2021-22 Total		\$ 45,358	-\$8,301	
		3213 ESSER III Total			\$ 45,358	-\$8,301	
	947 Charter Schools Office (adm				\$ 45,358	-\$8,301	
	948 Research Assessment & Da	3213 ESSER III	6251 One-time TA 2021-22	2 - Classified Salaries	\$ 100,139	-\$4,771	
				3 - Benefits	\$ 11,154	\$15,953	
			6251 One-time TA 2021-22 Total		\$ 111,293	\$11,182	

уре	Site Code	Resource Code	Program Code	Classification	Data Sum of Expenditure	Sum of	
,,,,	Cito Codo	Troccured Gode	Trogram Godo	Oldosindatori	Cam of Experiancia	Account Balance	
al Office	948 Research Assessment & Data	3213 ESSER III Total			\$ 111,293	\$11.182	
		3210 ESSER ElemScdrySchlEmgcyF	0068 1X MgmtPrep&Response	2 - Classified Salaries	\$ 57,166	-\$4,237	
		, ,	3 1	3 - Benefits	\$ 30,407	\$1,578	
			0068 1X MgmtPrep&Response Total		\$ 87,573	-\$2,659	
			9000 Oth Programs / Local Goals	2 - Classified Salaries	\$ -	\$0	
			•	3 - Benefits	\$ -	\$0	
			9000 Oth Programs / Local Goals Total		\$ -	\$0	
		3210 ESSER ElemScdrySchlEmgcyRe			\$ 87,573	-\$2,659	
	948 Research Assessment & Dat	948 Research Assessment & Data Total					
	950 Strategic Resource Planning		1110 General Education, K-12	2 - Classified Salaries	\$ 198,867 \$ 128,611	\$8,523 -\$5,859	
		,		3 - Benefits	\$ 59,978	-\$688	
			1110 General Education, K-12 Total		\$ 188,589	-\$6,547	
		3212 ESSER II Total			\$ 188.589	-\$6,547	
		3213 ESSER III	0068 1X MgmtPrep&Response	5 - Other Services and Operating Expenditures	\$ 468	\$533	
		02.10.2002.11.11	0068 1X MgmtPrep&Response Total	o care correct and operating Experience	\$ 468	\$533	
			6251 One-time TA 2021-22	1 - Certificated Salaries	\$ 1,000	\$0	
			0201 One-time 174 2021-22	2 - Classified Salaries	\$ 123,849	-\$9.524	
				3 - Benefits	\$ 13,999	\$2,242	
			6251 One-time TA 2021-22 Total	o - Benefits	\$ 138,848	-\$7,282	
		3213 ESSER III Total	6251 Offe-tille TA 2021-22 Total		\$ 139,315	-\$6,749	
		3210 ESSER ElemScdrySchlEmgcyF	0068 1X MamtPren&Response	2 - Classified Salaries	\$ 106,609	-\$40,980	
		32 TO ESSEN Elemocaryschieringcyr	0000 1X Wighter Tepartesponse	3 - Benefits	\$ 53.276	-\$40,960	
			COCO AV ManutDuan 9 Dannana Tatal	3 - Dellellis		,	
			0068 1X MgmtPrep&Response Total	2 - Classified Salaries	\$ 159,885 \$ -	-\$77,289 \$0	
			6350 Learning Loss Mitigation 1.0	2 - Classified Salaries 3 - Benefits	\$ -	\$0 \$0	
			6350 Learning Loss Mitigation 1.0 Total	3 - Dellellis	\$ - \$ -		
					Y	\$0 -\$77.289	
	OSO Otracta alla Danascara Diagnalia	3210 ESSER ElemScdrySchlEmgcyRelief Total					
	950 Strategic Resource Planning		0050 ODDING 0000 0004 MOUII	O. Observice d Oxforder	\$ 487,789	-\$90,585	
	954 Eng Lang Lrnr/multilingual A	3212 ESSER II	6250 SPRING 2020-2021 MOU's	2 - Classified Salaries	\$ 1,186	\$0	
				3 - Benefits	\$ 134	\$0	
			6250 SPRING 2020-2021 MOU's Total		\$ 1,320	\$0	
		3212 ESSER II Total			\$ 1,320	\$0	
		3213 ESSER III	6251 One-time TA 2021-22	1 - Certificated Salaries	\$ 40,725	-\$3,471	
				2 - Classified Salaries	\$ 41,851	-\$4,029	
				3 - Benefits	\$ 9,761	\$815	
			6251 One-time TA 2021-22 Total		\$ 92,337	-\$6,685	
		3213 ESSER III Total			\$ 92,337	-\$6,685	
		7425 Expanded Learning Opp Prop9	0040 One-Time Reading Acceleration	1 - Certificated Salaries	\$ 66,600	\$0	
				3 - Benefits	\$ 5,914	\$0	
			0040 One-Time Reading Acceleration To	tal	\$ 72,514	\$0	
		7425 Expanded Learning Opp Prop98	Total		\$ 72,514	\$0	
	954 Eng Lang Lrnr/multilingual A	Ach Total			\$ 166,172	-\$6,685	
	956 Continuous School Improver	1 3213 ESSER III	6251 One-time TA 2021-22	2 - Classified Salaries	\$ 25,131	-\$3,696	
				3 - Benefits	\$ 3,378	-\$510	
			6251 One-time TA 2021-22 Total		\$ 28,509	-\$4,205	
		3213 ESSER III Total			\$ 28,509	-\$4,205	
	956 Continuous School Improve	ment Total			\$ 28,509	-\$4,205	
	958 Communications	3213 ESSER III	6251 One-time TA 2021-22	2 - Classified Salaries	\$ 37,983	-\$4,191	
				3 - Benefits	\$ 4,258	\$2,120	
			6251 One-time TA 2021-22 Total		\$ 42,242	-\$2,071	

					Data	
Site Type	Site Code	Resource Code	Program Code	Classification	Sum of Expenditure	Sum of Account Balance
Central Office	958 Communications	3213 ESSER III Total			\$ 42,242	-\$2,07
	958 Communications Total				\$ 42,242	-\$2,07°
	962 Pre-k-5 Network 2	3213 ESSER III	6251 One-time TA 2021-22	1 - Certificated Salaries	\$ 13,824	-\$2,03
				2 - Classified Salaries	\$ 17,798	-\$2,60
				3 - Benefits	\$ 4,075	\$77
			6251 One-time TA 2021-22 Total		\$ 35,698	-\$3,85
		3213 ESSER III Total			\$ 35,698	-\$3,85
	962 Pre-k-5 Network 2 Total				\$ 35,698	-\$3,85
	963 Pre-k-5 Network 3	3213 ESSER III	6251 One-time TA 2021-22	1 - Certificated Salaries	\$ 12,859	-\$1,89
				3 - Benefits	\$ 667	-\$10
			6251 One-time TA 2021-22 Total		\$ 13,527	-\$1,99
		3213 ESSER III Total			\$ 13,527	-\$1,99
	963 Pre-k-5 Network 3 Total				\$ 13,527	-\$1,996
	964 High School Network	3212 ESSER II	6250 SPRING 2020-2021 MOU's	1 - Certificated Salaries	\$ 800	\$0
				3 - Benefits	\$ 176	\$0
			6250 SPRING 2020-2021 MOU's Total		\$ 976	\$(
		3212 ESSER II Total			\$ 976	\$0
		3213 ESSER III	6251 One-time TA 2021-22	1 - Certificated Salaries	\$ 70,183	-\$7,086
				2 - Classified Salaries	\$ 5,816	-\$1,049
				3 - Benefits	\$ 9,918	-\$1,10
			6251 One-time TA 2021-22 Total		\$ 85,917	-\$9,23
		3213 ESSER III Total			\$ 85,917	-\$9,23
	964 High School Network Tota	<u> </u>			\$ 86,893	-\$9,23
	965 Middle School Network	3213 ESSER III	6251 One-time TA 2021-22	1 - Certificated Salaries	\$ 13,421	-\$1,974
				2 - Classified Salaries	\$ 7,998	-\$1,179
				3 - Benefits	\$ 2,715	-\$41
			6251 One-time TA 2021-22 Total		\$ 24,134	-\$3,563
		3213 ESSER III Total			\$ 24,134	-\$3,563
	965 Middle School Network To	tal			\$ 24,134	-\$3,563
	975 Special Education	3212 ESSER II	6250 SPRING 2020-2021 MOU's	1 - Certificated Salaries	\$ 7,310	\$0
				2 - Classified Salaries	\$ 9,690	\$0
				3 - Benefits	\$ 1,889	\$0
			6250 SPRING 2020-2021 MOU's Total		\$ 18,889	\$0
		3212 ESSER II Total			\$ 18,889	\$0
		3213 ESSER III	0081 Accessfor StudentWDisabilities	4 - Books & Supplies	\$ -	\$20,000
				5 - Other Services and Operating Expenditures	\$ 47,254	\$932,746
			0081 Accessfor StudentWDisabilities To	tal	\$ 47,254	\$952,746
			6251 One-time TA 2021-22	1 - Certificated Salaries	\$ 482,853	-\$14,10
				2 - Classified Salaries	\$ 283,446	-\$24,717
				3 - Benefits	\$ 79,741	\$27,412
			6251 One-time TA 2021-22 Total		\$ 846,040	-\$11,408
		3213 ESSER III Total			\$ 893,294	\$941,338
	975 Special Education Total				\$ 912,183	\$941,33
	986 Technology Services	3212 ESSER II	0068 1X MgmtPrep&Response	5 - Other Services and Operating Expenditures	\$ 531,649	\$1
			0068 1X MgmtPrep&Response Total		\$ 531,649	\$1
			0070 1X Education Technology	4 - Books & Supplies	\$ 1,609,261	\$279,957
			0070 1X Education Technology Total		\$ 1,609,261	\$279,957
			0072 1X Technology Support Staff	4 - Books & Supplies	\$ -	\$0
			0072 1X Technology Support Staff Total		\$ -	\$0
			9000 Oth Programs / Local Goals	4 - Books & Supplies	\$ -	\$0

е Туре	Site Code	Resource Code	Program Code	Classification	Data Sum of Expenditure	Sum of
e Type	Site Code	resource Code	i rogram Gode	Giassilication	ourn or Experientare	Account Balance
ntral Office	986 Technology Services	3212 ESSER II	9000 Oth Programs / Local Goals Total		\$ -	\$0
	coo realising, connect	3212 ESSER II Total	occo our rogramo, zoou oculo roun		\$ 2,140,910	\$279,958
		3213 ESSER III	6251 One-time TA 2021-22	2 - Classified Salaries	\$ 233,593	-\$22.253
		0210 E00E1(III	0201 0110 11110 171 2021 22	3 - Benefits	\$ 25,595	\$26,988
			6251 One-time TA 2021-22 Total		\$ 259,188	\$4,735
		3213 ESSER III Total	OZOT ONO UMO TA ZOZT ZZ TOWN		\$ 259,188	\$4,735
		3210 ESSER ElemScdrySch	nlEmgcyF 0070 1X Education Technology	4 - Books & Supplies	\$ 1,062,439	\$369.362
		02.0 2002.1 2.0000.1,00.	0070 1X Education Technology Total	Books a cappinos	\$ 1,062,439	\$369,362
			0072 1X Technology Support Staff	2 - Classified Salaries	\$ 185,922	\$31,730
			2072 17 Toolinology Support Stain	3 - Benefits	\$ 106,035	\$17,324
			0072 1X Technology Support Staff Total	o - Benefits	\$ 291,957	\$49,054
			1011 Covid Tech Repair	1 - Certificated Salaries	\$ 1,155	φ -13,03 -
			1011 Covid TechTitepail	3 - Benefits	\$ 255	\$0
				4 - Books & Supplies	\$ -	\$2,781
			1011 Covid Tech Repair Total	4 - Books & Supplies	\$ 1,410	\$2,783
			6350 Learning Loss Mitigation 1.0	2 - Classified Salaries	\$ 36.685	-\$36.685
			6550 Learning Loss Willgation 1.0	2 - Classified Salaries 3 - Benefits	\$ 14,693	-\$30,000 -\$14.693
			COTO I coming I and Militarian 4.0 Total	3 - Benefits		, ,
			6350 Learning Loss Mitigation 1.0 Total	A. Berlin & Complian	+,	-\$51,378
			9000 Oth Programs / Local Goals	4 - Books & Supplies	\$ -	\$(
		0040 F00FD FI 0 . I 0 . I I	9000 Oth Programs / Local Goals Total		\$ -	\$0
		3210 ESSER ElemScdrySchlE	EmgcyReller Lotal		\$ 1,407,184	\$369,821
	986 Technology Services Total	0040 F00FD III	2054 0 " 74 2004 00	0 01 '5 10 1 '	\$ 3,807,282	\$654,513
	987 Risk Management	3213 ESSER III	6251 One-time TA 2021-22	2 - Classified Salaries	\$ 69,537	-\$10,235
				3 - Benefits	\$ 6,906	\$10,452
			6251 One-time TA 2021-22 Total		\$ 76,443	\$217
		_ 3213 ESSER III Total			\$ 76,443	\$217
	987 Risk Management Total				\$ 76,443	\$217
	988 Buildings & Grounds	3212 ESSER II	6250 SPRING 2020-2021 MOU's	2 - Classified Salaries	\$ 2,045	\$0
				3 - Benefits	\$ 232	\$0
			6250 SPRING 2020-2021 MOU's Total		\$ 2,277	\$0
		3212 ESSER II Total			\$ 2,277	\$0
		3213 ESSER III	0067 1X AirQuality Imprv Non-CapExp	5 - Other Services and Operating Expenditures	\$ 386,220	\$13,780
			0067 1X AirQuality Imprv Non-CapExp To		\$ 386,220	\$13,780
			6251 One-time TA 2021-22	2 - Classified Salaries	\$ 561,070	-\$1,135
				3 - Benefits	\$ 61,383	\$77,982
			6251 One-time TA 2021-22 Total		\$ 622,453	\$76,847
		3213 ESSER III Total			\$ 1,008,672	\$90,627
	988 Buildings & Grounds Total				\$ 1,010,949	\$90,627
	989 Custodial Services	3212 ESSER II	0066 One-Time PubHlth&Safety	2 - Classified Salaries	\$ 119,139	-\$1,676
				3 - Benefits	\$ 64,586	-\$197
				4 - Books & Supplies	\$ 96,983	\$30,801
				5 - Other Services and Operating Expenditures	\$ 76,510	\$706
			0066 One-Time PubHlth&Safety Total		\$ 357,218	\$29,635
			0068 1X MgmtPrep&Response	2 - Classified Salaries	\$ 65,256	-\$5,532
				3 - Benefits	\$ 52,001	-\$638
				4 - Books & Supplies	\$ -	\$0
			0068 1X MgmtPrep&Response Total		\$ 117,256	-\$6,170
		3212 ESSER II Total	Total III I I I I I I I I I I I I I I I I I		\$ 474,474	\$23,464
		3213 ESSER III	6251 One-time TA 2021-22	2 - Classified Salaries	\$ 76,407	-\$10,107

	Site Code	Resource Code	Program Code	Classification	Data Sum of Expenditure	Sum of
						Account Balance
ice	989 Custodial Services	3213 ESSER III	6251 One-time TA 2021-22 Total		\$ 84,771	\$3,171
		3213 ESSER III Total			\$ 84,771	\$3,17
	989 Custodial Services Total				\$ 559,245	\$26,630
	990 Procurement & Distribution	3212 ESSER II	6250 SPRING 2020-2021 MOU's	2 - Classified Salaries	\$ 929	\$0
				3 - Benefits	\$ 105	\$0
			6250 SPRING 2020-2021 MOU's Total		\$ 1,034	\$0
		3212 ESSER II Total			\$ 1,034	\$0
		3213 ESSER III	6251 One-time TA 2021-22	2 - Classified Salaries	\$ 37,179	-\$2,838
				3 - Benefits	\$ 4,069	\$6,443
			6251 One-time TA 2021-22 Total		\$ 41,249	\$3,60
		3213 ESSER III Total			\$ 41,249	\$3,60
	990 Procurement & Distribution				\$ 42,283	\$3,605
	991 Food Services	3212 ESSER II	0068 1X MgmtPrep&Response	4 - Books & Supplies	-	\$0
			0068 1X MgmtPrep&Response Total		\$ -	\$0
			0077 1x Nutrition Svcs Bridge	2 - Classified Salaries	\$ 505,774	-\$22,153
				3 - Benefits	\$ 320,686	\$5,003
		2010 50050 !! 7 !	0077 1x Nutrition Svcs Bridge Total		\$ 826,460	-\$17,150
		3212 ESSER II Total	0054 O K TA 0004 00	0. 01	\$ 826,460	-\$17,150
		3213 ESSER III	6251 One-time TA 2021-22	2 - Classified Salaries	\$ 107,977	-\$18,096
			0054 Over the TA 0004 00 Tetal	3 - Benefits	\$ 13,019	\$5,905
		3213 ESSER III Total	6251 One-time TA 2021-22 Total		\$ 120,996	-\$12,191
		7422 In-Person Instruction (IPI)	6250 SPRING 2020-2021 MOU's	2 - Classified Salaries	\$ 120,996 \$ (67)	-\$12,191 \$0
		7422 III-Ferson Instruction (IFT)	0230 3FKING 2020-2021 MOO'S	3 - Benefits	\$ (67) \$ (7)	\$0
			6250 SPRING 2020-2021 MOU's Total	3 - Delients	\$ (74)	\$0 \$0
		7422 In-Person Instruction (IPI) Total	6250 SPRING 2020-2021 WIOU'S TOTAL		\$ (74)	\$0
		3210 ESSER ElemScdrySchlEmgcyl	0077 1x Nutrition Svcs Bridge	2 - Classified Salaries	\$ 17,443	\$211,540
		32 TO ESSER Elemocally Schieringcyl	0077 1X Nutrition Sves Bridge	3 - Benefits	\$ 9,573	\$63,639
			0077 1x Nutrition Svcs Bridge Total	3 - Delients	\$ 27,016	\$275,179
			6350 Learning Loss Mitigation 1.0	2 - Classified Salaries	\$ -	\$0
			0000 Ecaning E000 Willigation 1.0	3 - Benefits	\$ -	\$0
			6350 Learning Loss Mitigation 1.0 Total		Ψ - • -	φ0 \$0
		3210 ESSER ElemScdrySchlEmgcyRe			\$ 27.016	\$275.179
	991 Food Services Total	_ 02 10 20021 t 2.000a. y 002goy. to			\$ 974,397	\$245,838
	992 Warehouse Distribution	3212 ESSER II	0070 1X Education Technology	2 - Classified Salaries	\$ 36,975	-\$1,201
				3 - Benefits	\$ 17,568	-\$136
			0070 1X Education Technology Total		\$ 54,544	-\$1,336
			9000 Oth Programs / Local Goals	2 - Classified Salaries	\$ 8,354	\$0
			-	3 - Benefits	\$ 2,131	\$0
			9000 Oth Programs / Local Goals Total		\$ 10,485	\$0
		3212 ESSER II Total			\$ 65,029	-\$1,336
		3213 ESSER III	6251 One-time TA 2021-22	2 - Classified Salaries	\$ 350,922	\$0
				3 - Benefits	\$ 33,769	\$34,928
			6251 One-time TA 2021-22 Total		\$ 384,691	\$34,928
		3213 ESSER III Total			\$ 384,691	\$34,928
	992 Warehouse Distribution Tot				\$ 449,720	\$33,592
	995 Transportation	3213 ESSER III	6251 One-time TA 2021-22	2 - Classified Salaries	\$ 32,606	-\$3,967
				3 - Benefits	\$ 3,172	-\$384
			6251 One-time TA 2021-22 Total		\$ 35,778	-\$4,351
		3213 ESSER III Total			\$ 35,778	-\$4,351

Site Type	Site Code	Resource Code	Program Code	Classification	Data Sum of Expenditure	Sum of
						Account Balance
Central Office	995 Transportation Total				\$ 35,778	-\$4,351
	996 Budget Plug for Interims	3212 ESSER II	1110 General Education, K-12	1 - Certificated Salaries		\$7,326,934
	gg			3 - Benefits	*	\$3,141,416
			1110 General Education, K-12 Total	_ c	·	\$10,468,35
		3212 ESSER II Total	The Contract Landauton, it is rotal		Ŧ	\$10,468,350
	996 Budget Plug for Interims To	-				\$10,468,350
	998 School Contingency Funds	3212 ESSER II	6352 One Time COVID Funding YR 2	1 - Certificated Salaries	\$ 41,240	\$(
				3 - Benefits	\$ 5,164	\$0
			6352 One Time COVID Funding YR 2 Total	<u> </u>	\$ 46,405	\$
		3212 ESSER II Total	Total Time Covid Funding Tit 2 Total	•	\$ 46,405	\$(
		3213 ESSER III	1910 Certificated Substitutes	1 - Certificated Salaries	\$ 27,627	\$13,173
		0210 200211 III	1010 Columbator Capolitatos	3 - Benefits	\$ 5,080	\$4,120
			1910 Certificated Substitutes Total	_ 0 - Belielles	\$ 32,707	\$17,293
			6251 One-time TA 2021-22	1 - Certificated Salaries	\$ 616,130	-\$543,614
			0201 0110-unito 174 2021-22	2 - Classified Salaries	\$ 18,949	-\$343,614
				3 - Benefits	\$ 117,327	-\$107,676
			6251 One-time TA 2021-22 Total	_ 3 - Delients	\$ 752,406	-\$652.841
		3213 ESSER III Total	0251 Offe-time TA 2021-22 Total		\$ 785,113	-\$635,548
			6250 SPRING 2020-2021 MOU's	1 - Certificated Salaries	\$ 765,113	-\$035,546 \$0
		7422 In-Person Instruction (IPI)	0250 SPRING 2020-2021 MOUS	3 - Benefits	\$ 2,000	\$0
			COEO CODINO 2020 2024 MOLUE Tetal	3 - Derients		\$0 \$0
		7400 In Dansen Instruction (IDI) Tetal	6250 SPRING 2020-2021 MOU's Total		¥ -,	\$0 \$0
	000 0 - h 1 0 1 1	7422 In-Person Instruction (IPI) Total				
	998 School Contingency Funds		COE4 One time TA 2004 20	1 - Certificated Salaries	\$ 834,635 \$ 203,661	-\$635,548
	909 Academics and Instruction	3213 ESSER III	6251 One-time TA 2021-22			-\$27,094
				2 - Classified Salaries	, , , , , , , , , , , , , , , , , , , ,	-\$5,840
			0054 Over the TA 0004 00 Tetal	3 - Benefits	, , , , , , , , , , , , , , , , , , , ,	-\$851
		0040 F00FD III T. t. I	6251 One-time TA 2021-22 Total		¥ :==,==:	-\$33,785
		3213 ESSER III Total	0000 0 Time Burfacei and Line	0. 01	\$ 462,854	-\$33,785
		3210 ESSER ElemScarySchlemgcyl	0060 One-Time Professional Learning	2 - Classified Salaries	\$ 51,279	\$0
				3 - Benefits	\$ 17,729	\$329
			0060 One-Time Professional Learning To		\$ 69,008	\$329
			0068 1X MgmtPrep&Response	2 - Classified Salaries	\$ 77,930	-\$38,831
				3 - Benefits	\$ 24,828	-\$17,706
			0068 1X MgmtPrep&Response Total	0 0 7 10 1	\$ 102,759	-\$56,538
			0072 1X Technology Support Staff	2 - Classified Salaries	\$ 105,236	-\$3,461
				3 - Benefits	\$ 46,595	-\$4,499
			0072 1X Technology Support Staff Total		\$ 151,831	-\$7,960
			6350 Learning Loss Mitigation 1.0	2 - Classified Salaries	\$ -	\$0
				3 - Benefits	\$ -	\$0
			6350 Learning Loss Mitigation 1.0 Total		\$ -	\$0
		3210 ESSER ElemScdrySchlEmgcyRe			\$ 323,598	-\$64,169
		7425 Expanded Learning Opp Prop9	0035 One-Time TK-2 Reading Tutors	2 - Classified Salaries	\$ 449,295	-\$1,903
				3 - Benefits	\$ 254,365	\$4,039
			0035 One-Time TK-2 Reading Tutors Total		\$ 703,660	\$2,136
			0040 One-Time Reading Acceleration	1 - Certificated Salaries	\$ 277,873	\$0
				3 - Benefits	\$ 100,788	\$1
			0040 One-Time Reading Acceleration Tot	al	\$ 378,661	\$1
			0078 1x Credit Recovery	1 - Certificated Salaries	\$ 96,546	\$0
				3 - Benefits	\$ 30,253	\$3
			0078 1x Credit Recovery Total		\$ 126,799	\$3

Site Type	Site Code	Resource Code	Program Code	Classification	Data Sum of Expenditure	Sum of Account Balance
Central Office	909 Academics and Instruction	7425 Expanded Learning Opp Prop9	1110 General Education, K-12	3 - Benefits	\$ -	\$0
			1110 General Education, K-12 Total		\$ -	\$0
		7425 Expanded Learning Opp Prop98	Total		\$ 1,209,120	\$2,140
	909 Academics and Instruction T	Total			\$ 1,995,572	-\$95,814
	976 Special Ed Local Plan Area	3213 ESSER III	6251 One-time TA 2021-22	2 - Classified Salaries	\$ 6,172	-\$513
				3 - Benefits	\$ 669	\$1,269
			6251 One-time TA 2021-22 Total		\$ 6,841	\$756
		3213 ESSER III Total			\$ 6,841	\$756
	976 Special Ed Local Plan Area 1	Total			\$ 6,841	\$756
	999 Districtwide Expenses	3212 ESSER II	7210 Indirect Cost	7 - Other Outgo	\$ 1,181,259	\$1,015,946
			7210 Indirect Cost Total		\$ 1,181,259	\$1,015,946
			9000 Oth Programs / Local Goals	4 - Books & Supplies	\$ -	\$0
			9000 Oth Programs / Local Goals Total	Books a cappinos	\$ -	\$0
		3212 ESSER II Total	occo can regramo, zoca coale rotal		\$ 1,181,259	
		3213 ESSER III	7210 Indirect Cost	7 - Other Outgo		-\$1,055,486
		02 10 EOOEIX III	7210 Indirect Cost Total	7 - Other Odigo		-\$1,055,486
		3213 ESSER III Total	7210 munect Cost Total		\$ 1,183,713	
		7422 In-Person Instruction (IPI)	7210 Indirect Cost	7 - Other Outgo	\$ 366	\$702
		7422 III-I EISON IIISUUCUON (II I)	7210 Indirect Cost	7 - Other Outgo	\$ 366	\$702
		7422 In-Person Instruction (IPI) Total	7210 munect Cost Total		\$ 366	\$70 2 \$702
		3210 ESSER ElemScdrySchlEmgcyF	7210 Indirect Cost	7 - Other Outgo	\$ 129,444	\$41.526
		32 TO ESSEN Elemocally Schlienigcy	7210 Indirect Cost	7 - Other Odigo	\$ 129,444	\$41,526
			9000 Oth Programs / Local Goals	7 - Other Outgo	\$ 129,444 \$ -	\$41,526 \$0
				7 - Other Outgo	<u>.</u>	
		2240 FCCFD FlameCadmiCablEmanaiDa	9000 Oth Programs / Local Goals Total		\$ - 129,444	\$0
		3210 ESSER ElemScdrySchlEmgcyRe		7 Other Outer	\$ 129,444	\$41,526
		3215 GEER Learning Loss Mitigation	7210 Indirect Cost 7210 Indirect Cost Total	7 - Other Outgo		-\$589
					*	-\$589
	000 Bistolet da Francisco Tetal	3215 GEER Learning Loss Mitigation T	otal			-\$589
	999 Districtwide Expenses Total				\$ 2,495,372	\$2,099
Central Office Total						\$44,539,325
	352 Rudsdale Continuation	3212 ESSER II	6250 SPRING 2020-2021 MOU's	2 - Classified Salaries	\$ 538	\$0
				3 - Benefits	\$ 61	\$0
			6250 SPRING 2020-2021 MOU's Total		\$ 599	\$0
		3212 ESSER II Total			\$ 599	\$0
		3213 ESSER III	6251 One-time TA 2021-22	1 - Certificated Salaries	\$ 73,196	-\$6,197
				2 - Classified Salaries	\$ 23,719	-\$7,053
				3 - Benefits	\$ 11,211	-\$652
			6251 One-time TA 2021-22 Total		\$ 108,126	-\$13,903
		3213 ESSER III Total			\$ 108,126	-\$13,903
		7425 Expanded Learning Opp Prop9	0020 One-Time Community Positions	2 - Classified Salaries	\$ 71,771	\$0
				3 - Benefits	\$ 24,575 \$ 96,346	\$0
			0020 One-Time Community Positions Total			\$0
		7425 Expanded Learning Opp Prop98	Total		\$ 96,346	\$0
	352 Rudsdale Continuation Total				\$ 205,071	-\$13,903
Alternative Ed Total					\$ 205,071	-\$13,903
Parochial	705 Bishop O'dowd High School	3210 ESSER ElemScdrySchlEmgcyF	4851 Educ Deprived Nonpub Schls	4 - Books & Supplies	\$ -	\$4,368
			4851 Educ Deprived Nonpub Schls Tota	1	\$ -	\$4,368
		3210 ESSER ElemScdrySchlEmgcyRe	elief Total		\$ -	\$4,368
			4851 Educ Deprived Nonpub Schls	4 - Books & Supplies	\$ -	\$791
			4851 Educ Deprived Nonpub Schls Tota		\$ -	\$791

					Data	
ype	Site Code	Resource Code	Program Code	Classification	Sum of Expendi	ture Sum of Account Balance
nial	705 Bishop O'dowd High School		tigation Total		\$	- \$79
	705 Bishop O'dowd High Scho				\$	- \$5,159
	709 Cristo Rey DeLaSalle Eas	tB: 3210 ESSER ElemScdrySch	hlEmgcyF 4851 Educ Deprived Nonpub Schls	4 - Books & Supplies	\$	- \$182
			4851 Educ Deprived Nonpub Schls Total		\$	- \$182
		3210 ESSER ElemScdrySchlE			\$	- \$18
		3215 GEER Learning Loss N	Mitigation 4851 Educ Deprived Nonpub Schls	4 - Books & Supplies	\$	- \$5
		2245 OFFD I I Mit	4851 Educ Deprived Nonpub Schls Total		\$ \$	- \$5 :
	709 Cristo Rey DeLaSalle East	3215 GEER Learning Loss Mit	ligation rotal		Φ	- \$55 - \$23
	719 Northern Light		hIEmgcyF 4851 Educ Deprived Nonpub Schls	4 - Books & Supplies	\$ \$	- \$7,39
	7 19 Northern Light	32 TO ESSEN EleMScurySci	4851 Educ Deprived Nonpub Schis Total		Ψ \$	- \$7,39
		3210 ESSER ElemScdrySchlE			\$	- \$7.39
			Mitigation 4851 Educ Deprived Nonpub Schls	4 - Books & Supplies	\$	- \$1,33
		OZ TO OZZIN Zodriling Zodo i	4851 Educ Deprived Nonpub Schis Total		\$	- \$1,33
		3215 GEER Learning Loss Mit			\$	- \$1,33
	719 Northern Light Total		-g		\$	- \$8.73
	720 Oakland Hebrew	3210 ESSER ElemScdrySch	hIEmgcyF 4851 Educ Deprived Nonpub Schls	4 - Books & Supplies	\$	852 \$492
			4851 Educ Deprived Nonpub Schls Total		\$	852 \$492
		3210 ESSER ElemScdrySchlE	EmgcyRelief Total		\$	852 \$49
		3215 GEER Learning Loss N	Mitigation 4851 Educ Deprived Nonpub Schls	4 - Books & Supplies	\$	190 \$5
			4851 Educ Deprived Nonpub Schls Total		•	190 \$54
		3215 GEER Learning Loss Mit	tigation Total			190 \$54
	720 Oakland Hebrew Total				, ,	042 \$540
	728 St. Anthony	3210 ESSER ElemScdrySch	hlEmgcyF 4851 Educ Deprived Nonpub Schls	4 - Books & Supplies	\$	- \$2
			4851 Educ Deprived Nonpub Schls Total		\$	- \$2:
		3210 ESSER ElemScdrySchlE			\$	- \$2:
		3215 GEER Learning Loss N	Mitigation 4851 Educ Deprived Nonpub Schls	4 - Books & Supplies	\$	- \$1
		0045 OFFD I	4851 Educ Deprived Nonpub Schls Total		\$	- \$1
	700 Ot Authory Total	3215 GEER Learning Loss Mit	tigation lotal		\$ \$	- \$1
	728 St. Anthony Total 731 St. Elizabeth Elementary	2210 FCCFD FlomCodesCok	hlEmgcyF 4851 Educ Deprived Nonpub Schls	4 - Books & Supplies	\$ \$	- \$34 - \$22
	731 St. Elizabeth Elementary	32 TO ESSER EleMSCuryScr	4851 Educ Deprived Nonpub Schis Total		\$ \$	- \$2.
		3210 ESSER ElemScdrySchlE			\$ \$	- \$22
			Mitigation 4851 Educ Deprived Nonpub Schls	4 - Books & Supplies	\$ \$	- \$3
		02 TO GEEN Learning 2003 II	4851 Educ Deprived Nonpub Schis Total		\$ \$	- \$3
		3215 GEER Learning Loss Mit			\$	- \$3
	731 St. Elizabeth Elementary T		-9		\$	- \$54
	735 St. Leo The Great		hIEmgcyF 4851 Educ Deprived Nonpub Schls	4 - Books & Supplies	\$	- \$17,80
		,	4851 Educ Deprived Nonpub Schls Total		\$	- \$17,80
		3210 ESSER ElemScdrySchlE	EmgcyRelief Total		\$	- \$17,80
		3215 GEER Learning Loss N	Mitigation 4851 Educ Deprived Nonpub Schls	4 - Books & Supplies	\$	- \$3,22
			4851 Educ Deprived Nonpub Schls Total		\$	- \$3,22
		3215 GEER Learning Loss Mit	tigation Total		\$	- \$3,22
	735 St. Leo The Great Total				\$	- \$21,03
	802 Arroyo Viejo	3213 ESSER III	6251 One-time TA 2021-22	1 - Certificated Salaries	\$ 4,0	000 \$0
				2 - Classified Salaries	\$ 17,9	
				3 - Benefits	• • • • • • • • • • • • • • • • • • • •	501 \$1,31
			6251 One-time TA 2021-22 Total		\$ 24,4	
		3213 ESSER III Total			\$ 24,4	. , .
	802 Arroyo Viejo Total				\$ 24,4	479 \$1,310

Туре	Site Code	Resource Code	Program Code	Classification	Data Sum of	f Expenditure	Sum of
туре	Site Code	Nesource Code	i rogram code	Giassilication	Sulli oi	Lxperiditure	Account Balance
ochial Total					\$	25,521	\$37.109
nild Development	803 Burbank State Preschool Co	3212 ESSER II	6250 SPRING 2020-2021 MOU's	1 - Certificated Salaries	\$	800	\$(
				3 - Benefits	\$	41	\$0
			6250 SPRING 2020-2021 MOU's Total		\$	841	\$0
		3212 ESSER II Total			\$	841	\$0
		3213 ESSER III	6251 One-time TA 2021-22	1 - Certificated Salaries	\$	41,805	-\$1,442
				2 - Classified Salaries	\$	22,444	-\$1,773
				3 - Benefits	\$	6,605	\$1,93
			6251 One-time TA 2021-22 Total		\$	70,853	-\$1,28
		3213 ESSER III Total			\$	70,853	-\$1,28
	803 Burbank State Preschool Co				\$	71,694	-\$1,28
	805 Bella Vista Cdc	3213 ESSER III	6251 One-time TA 2021-22	1 - Certificated Salaries	\$	8,000	\$0
				2 - Classified Salaries	\$	17,807	\$0
				3 - Benefits	\$	2,919	\$3,798
			6251 One-time TA 2021-22 Total		\$	28,726	\$3,798
		_3213 ESSER III Total			\$	28,726	\$3,798
	805 Bella Vista Cdc Total				\$	28,726	\$3,798
	806 Brookfield Cdc	3213 ESSER III	6251 One-time TA 2021-22	1 - Certificated Salaries	\$	2,000	\$0
				2 - Classified Salaries	\$	3,608	\$0
				3 - Benefits	\$	676	\$0
			6251 One-time TA 2021-22 Total		\$	6,285	\$0
		3213 ESSER III Total			\$	6,285	\$0
	806 Brookfield Cdc Total				\$	6,285	\$0
	809 International Cdc	3213 ESSER III	6251 One-time TA 2021-22	1 - Certificated Salaries	\$	8,000	\$0
				2 - Classified Salaries	\$	21,370	\$0
				3 - Benefits	\$	3,247	\$1,706
			6251 One-time TA 2021-22 Total		\$	32,616	\$1,706
		3213 ESSER III Total			\$	32,616	\$1,706
	809 International Cdc Total				\$	32,616	\$1,706
	811 Emerson Cdc	3213 ESSER III	6251 One-time TA 2021-22	1 - Certificated Salaries	\$	4,000	\$0
				2 - Classified Salaries	\$	17,393	-\$322
				3 - Benefits	\$	2,220	\$3,966
			6251 One-time TA 2021-22 Total		\$	23,613	\$3,644
		3213 ESSER III Total			\$	23,613	\$3,644
	811 Emerson Cdc Total				\$	23,613	\$3,644
	815 Highland Cdc	3213 ESSER III	6251 One-time TA 2021-22	1 - Certificated Salaries	\$	8,499	-\$1,200
				2 - Classified Salaries	\$	17,083	\$0
				3 - Benefits	\$	2,324	\$2,247
			6251 One-time TA 2021-22 Total		\$	27,906	\$1,047
		3213 ESSER III Total			\$	27,906	\$1,047
	815 Highland Cdc Total				\$	27,906	\$1,047
	817 Jefferson Cdc	3213 ESSER III	6251 One-time TA 2021-22	1 - Certificated Salaries	\$	6,000	\$0
				2 - Classified Salaries	\$	6,897	\$0
				3 - Benefits	\$	1,348	\$1,319
			6251 One-time TA 2021-22 Total		\$	14,245	\$1,319
		3213 ESSER III Total			\$	14,245	\$1,319
	817 Jefferson Cdc Total				\$	14,245	\$1,319
	819 Centro Infantil De La Raza	3213 ESSER III	6251 One-time TA 2021-22	1 - Certificated Salaries	\$	8,000	\$0
				2 - Classified Salaries	\$	14,349	\$0
				3 - Benefits	\$	2,372	\$3,364

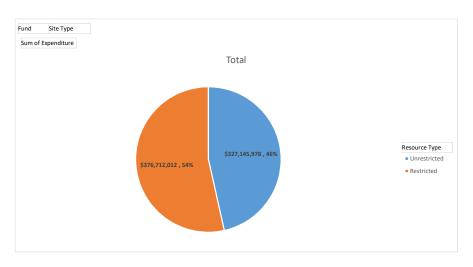
te Type	Site Code	Resource Code	Program Code	Classification	Data Sum of Expenditure	Sum of Account
						Balance
nild Development	819 Centro Infantil De La Raza	3213 ESSER III	6251 One-time TA 2021-22 Total	_	\$ 24,722	\$3,364
		3213 ESSER III Total			\$ 24,722	\$3,364
	819 Centro Infantil De La Raza	Total			\$ 24,722	\$3,364
	820 Laurel Cdc	3212 ESSER II	6250 SPRING 2020-2021 MOU's	1 - Certificated Salaries	\$ 800	\$0
				3 - Benefits	\$ 176	\$0
			6250 SPRING 2020-2021 MOU's Total		\$ 976	\$
		3212 ESSER II Total			\$ 976	\$1
		3213 ESSER III	6251 One-time TA 2021-22	1 - Certificated Salaries	\$ 7,200	-\$1,20
				2 - Classified Salaries	\$ 18,178	\$
				3 - Benefits	\$ 2,684	\$3,81
		2242 50050 111 7 4 1	6251 One-time TA 2021-22 Total		\$ 28,062	\$2,61
	020 Leurel Cde Tetal	3213 ESSER III Total			\$ 28,062	\$2,61
	820 Laurel Cdc Total 823 Lockwood Cdc	3212 ESSER II	6350 SPRING 2020 2021 MOLUS	2 - Classified Salaries	\$ 29,038 \$ 800	\$2,61 0
	823 LOCKWOOD CCC	3212 ESSER II	6250 SPRING 2020-2021 MOU's	3 - Benefits	\$ 800 \$ 91	\$1
			6250 SPRING 2020-2021 MOU's Total	3 - Deficits	\$ 891	φ \$
		3212 ESSER II Total	6250 SPRING 2020-2021 MOUS TOTAL		\$ 891	\$1
		3213 ESSER III	6251 One-time TA 2021-22	1 - Certificated Salaries	\$ 6,000	\$
		3213 E33EK III	0231 Offe-time 1A 2021-22	2 - Classified Salaries	\$ 14,350	\$1
				3 - Benefits	\$ 2,158	\$3,36
			6251 One-time TA 2021-22 Total	o Benente	\$ 22,508	\$3,36
		3213 ESSER III Total	OZOT ONO UMO TA ZOZT ZZ TOUT		\$ 22,508	\$3,36
	823 Lockwood Cdc Total	32 10 2002 1 1 11 10 tal			\$ 23,398	\$3,36
	824 Yuk Yau Cdc	3212 ESSER II	6250 SPRING 2020-2021 MOU's	1 - Certificated Salaries	\$ 800	\$(
				3 - Benefits	\$ 91	\$(
			6250 SPRING 2020-2021 MOU's Total		\$ 891	\$(
		3212 ESSER II Total			\$ 891	\$1
		3213 ESSER III	6251 One-time TA 2021-22	1 - Certificated Salaries	\$ 8,000	\$0
				2 - Classified Salaries	\$ 25,232	-\$21
				3 - Benefits	\$ 3,433	\$5,46
			6251 One-time TA 2021-22 Total		\$ 36,665	\$5,24
		3213 ESSER III Total			\$ 36,665	\$5,243
	824 Yuk Yau Cdc Total				\$ 37,556	\$5,24
	825 Harriet Tubman Cdc	3213 ESSER III	6251 One-time TA 2021-22	1 - Certificated Salaries	\$ 6,000	\$0
				2 - Classified Salaries	\$ 14,091	\$(
				3 - Benefits	\$ 1,911	\$2,95
			6251 One-time TA 2021-22 Total		\$ 22,001	\$2,95
		3213 ESSER III Total			\$ 22,001	\$2,95
	825 Harriet Tubman Cdc Total	2010 50055 !!!	0054.0 # 74.0004.55		\$ 22,001	\$2,95
	827 Lockwood Pre-k	3213 ESSER III	6251 One-time TA 2021-22	1 - Certificated Salaries	\$ 2,000	\$(
				2 - Classified Salaries	\$ 3,634 \$ 608	\$(
			COSA One time TA 2004 20 Tetal	3 - Benefits		\$1,32
		2212 ESSED III Total	6251 One-time TA 2021-22 Total		Ŧ -,- ·-	\$1,32
	827 Lockwood Pre-k Total	3213 ESSER III Total			\$ 6,242 \$ 6,242	\$1,32 \$1,32
	829 Manzanita Cdc	3213 ESSER III	6251 One-time TA 2021-22	1 - Certificated Salaries	\$ 6,242 \$ 10,000	\$1,32 \$
	023 IVIANZANIIA CUC	JZ IJ LOOLK III	0201 One-unite IA 2021-22	2 - Classified Salaries	\$ 10,000	\$(
				2 - Classified Salaries 3 - Benefits	\$ 14,285	\$3,528
			6251 One-time TA 2021-22 Total	O - Delicitio	\$ 2,003 \$ 26,968	\$3,528
		3213 ESSER III Total	OZOT OTIC-CITIC TA ZUZT-ZZ TUCAL		\$ 26,968	\$3,528

Туре	Site Code	Resource Code	Program Code	Classification	Data Sum of Expenditure	Sum of
						Account Balance
d Development	829 Manzanita Cdc Total			_	\$ 26.968	\$3,5
	830 Place @ Prescott St Presch	3213 ESSER III	6251 One-time TA 2021-22	1 - Certificated Salaries	\$ 2,000	φ3,3
	000 Flace (g) Flescott St Flesci	1 3213 E33E1(III	0231 One-time TA 2021-22	2 - Classified Salaries	\$ 3,427	
				3 - Benefits	\$ 586	\$1,2
			6251 One-time TA 2021-22 Total	3 - Deliellis	\$ 6,013	\$1,2
		3213 ESSER III Total	0251 Offe-time TA 2021-22 Total		\$ 6,013	\$1, 2 \$1,2
	830 Place @ Prescott St Presch	_			\$ 6,013	\$1,2
	831 United Nations Early Childh		6251 One-time TA 2021-22	1 - Certificated Salaries	\$ 12,000	Ψ1,2
	001 Office Nations Early Office	OZ 10 LOCEIX III	0201 One-time 174 2021-22	2 - Classified Salaries	\$ 54,147	
				3 - Benefits	\$ 7,337	\$4,6
			6251 One-time TA 2021-22 Total	3 - Delients	\$ 73,484	\$4,6
		3213 ESSER III Total	0201 One-time 1A 2021-22 Total		\$ 73,484	\$4,6
	831 United Nations Early Childh				\$ 73,484	\$4,6
	838 Stonehurst Cdc	3212 ESSER II	6250 SPRING 2020-2021 MOU's	1 - Certificated Salaries	\$ 1.114	ΨΨ,
		3212 EGGERTII	0230 SI 11110 2020-2021 WOO3	3 - Benefits	\$ 108	
			6250 SPRING 2020-2021 MOU's Total	0 - Belielles	\$ 1.222	
		3212 ESSER II Total	0230 3F KING 2020-2021 MOO'S TOTAL		\$ 1,222	
		3213 ESSER III	6251 One-time TA 2021-22	1 - Certificated Salaries	\$ 6,000	
		32 10 EGGETT III	0201 One-time 174 2021-22	2 - Classified Salaries	\$ 13,555	
				3 - Benefits	\$ 2,156	\$
			6251 One-time TA 2021-22 Total	0 - Belielles	\$ 21,711	\$
		3213 ESSER III Total	0231 Offe-tille 1A 2021-22 Total		\$ 21,711	\$
	838 Stonehurst Cdc Total	_ OZ TO EGGETT III TOTAL			\$ 22,933	\$7
	840 Hintil Kuu Ca	3212 ESSER II	6250 SPRING 2020-2021 MOU's	1 - Certificated Salaries	\$ 800	Ψ
		3212 EGGERTII	0200 01 1(11VO 2020-2021 WOO 3	3 - Benefits	\$ 41	
			6250 SPRING 2020-2021 MOU's Total	0 - Deficitio	\$ 841	
		3212 ESSER II Total	0200 01 KiNG 2020-2021 MICO 3 Total		\$ 841	
		3213 ESSER III	6251 One-time TA 2021-22	1 - Certificated Salaries	\$ 2,000	
		32 10 EGGETT III	OZOT ONG-MINE TA ZOZ 1-ZZ	2 - Classified Salaries	\$ 3,308	
				3 - Benefits	\$ 460	\$7
			6251 One-time TA 2021-22 Total	0 - Belielles	\$ 5,768	\$7
		3213 ESSER III Total	0231 One-time TA 2021-22 Total		\$ 5,768	\$7
	840 Hintil Kuu Ca Total	_ 02 10 LOOLIV III TOLAI			\$ 6.609	\$7
	862 Fruitvale Pre-kindergarten	3213 ESSER III	6251 One-time TA 2021-22	1 - Certificated Salaries	\$ 2,000	Ψ
	002 Frantvale Fre-kindergarten	32 13 EGGETT III	0201 One-unic 1A 2021-22	2 - Classified Salaries	\$ 3,490	
				3 - Benefits	\$ 593	\$1,2
			6251 One-time TA 2021-22 Total	o Bollolio	\$ 6,082	\$1,2
		3213 ESSER III Total	OZOT ONE-time TA ZOZI-ZZ Total		\$ 6,082	\$1,2
	862 Fruitvale Pre-kindergarten				\$ 6,082	\$1,2
	807 Cox Cdc	3213 ESSER III	6251 One-time TA 2021-22	1 - Certificated Salaries	\$ 2,000	Ψ1,2
	OUT OUX OUC	32 13 EGGERT III	0201 One-time 174 2021-22	2 - Classified Salaries	\$ 7,243	
				3 - Benefits	\$ 904	\$8
			6251 One-time TA 2021-22 Total	O Dononto	\$ 10,146	\$8
		3213 ESSER III Total	OLOT ONE UNIO IA LULI-LE TOTAL		\$ 10,146	\$8
	807 Cox Cdc Total	- 02 10 LOOLIVIII TOTAL			\$ 10,146	\$1
	808 Garfield State Preschool Co	4 3213 ESSER III	6251 One-time TA 2021-22	1 - Certificated Salaries	\$ 2,000	Ψ,
	000 Garneta Gtate i Tescribol Gt	a. OZ IO LOOLIY III	3201 Olic-tillic 174 2021-22	2 - Classified Salaries	\$ 3,408	
				3 - Benefits	\$ 602	\$4
			6251 One-time TA 2021-22 Total	0 - Delicitio	\$ 6,010	\$4
		3213 ESSER III Total	OLUT OTIC-UNIC IA ZUZI-ZZ TULCI		\$ 6,010	\$4 \$4

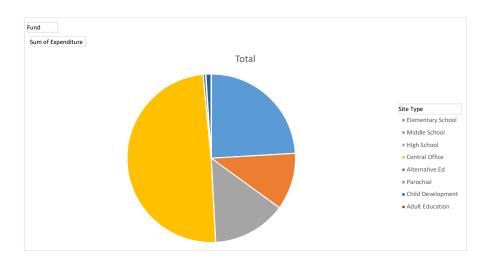
е Туре	Site Code	Resource Code	Program Code	Classification	Data Sum	of Expenditure	Sum of Accoun Balance
ild Development	808 Garfield State Preschool Cd	c Total			\$	6,010	\$4
	816 Howard Cdc	3213 ESSER III	6251 One-time TA 2021-22	1 - Certificated Salaries	\$	2,000	
				2 - Classified Salaries	\$	3,408	
				3 - Benefits	\$	654	
			6251 One-time TA 2021-22 Total	_	\$	6,061	
		3213 ESSER III Total			\$	6,061	
	816 Howard Cdc Total				\$	6,061	
	822 MI King, Jr Cdc	3213 ESSER III	6251 One-time TA 2021-22	1 - Certificated Salaries	\$	4,000	
	3, 1			2 - Classified Salaries	\$	3,621	
				3 - Benefits	\$	833	\$1
			6251 One-time TA 2021-22 Total		\$	8,455	\$1
		3213 ESSER III Total			\$	8,455	\$1
	822 MI King, Jr Cdc Total				\$	8,455	\$
	861 Woodland Cdc	3213 ESSER III	6251 One-time TA 2021-22	1 - Certificated Salaries	\$	2,000	
				2 - Classified Salaries	\$	10,800	
				3 - Benefits	\$	1,411	\$1
			6251 One-time TA 2021-22 Total		\$	14,212	\$
		3213 ESSER III Total			\$	14,212	\$
	861 Woodland Cdc Total	\$	14,212	\$			
	863 Bridges Academy @ Melros	3213 ESSER III	6251 One-time TA 2021-22	1 - Certificated Salaries	\$	2,000	
	, ,			3 - Benefits	\$	268	
			6251 One-time TA 2021-22 Total		\$	2,268	
		3213 ESSER III Total			\$	2,268	
	863 Bridges Academy @ Melrose	e Prek Total			\$	2,268	
	864 Sankofa State Preschool Cd		6251 One-time TA 2021-22	1 - Certificated Salaries	\$	2,000	
				2 - Classified Salaries	\$	7,236	
				3 - Benefits	\$	1,068	
			6251 One-time TA 2021-22 Total		\$	10,304	
		3213 ESSER III Total			\$	10,304	
	864 Sankofa State Preschool Cd	-			\$	10,304	
d Development Total					\$	547,588	\$46
dult Education	400 Adult Education	3212 ESSER II	0040 One-Time Reading Acceleration	2 - Classified Salaries	\$	19,610	
			, and the second	3 - Benefits	\$	4,476	
			0040 One-Time Reading Acceleration To		\$	24,086	
		3212 ESSER II Total			\$	24,086	
		3213 ESSER III	6251 One-time TA 2021-22	1 - Certificated Salaries	\$	40,094	-\$3
		. ,	,,,	2 - Classified Salaries	\$	27,036	-\$1
				3 - Benefits	\$	7,779	\$1
			6251 One-time TA 2021-22 Total		\$	74,910	-\$3
		3213 ESSER III Total	JEST One-time IA ZUZI-ZZ Total		\$	74,910	-\$3
	400 Adult Education Total	oz io zoozik ili iotal			\$	98,995	-\$3
	TOO Addit Education Total				Ψ	98.995	-\$3 -\$3

OUSD Budget Summary - 2021-22 Unaudited Actuals Unrestricted and Restricted Expenditures

Fund Site Type	01 General Fund (Multiple Items)		
Sum of Expenditure Resource Type	Tota	ıl	
Unrestricted	\$	327,145,978	
Restricted	\$	376,712,012	
Grand Total	\$	703,857,990	

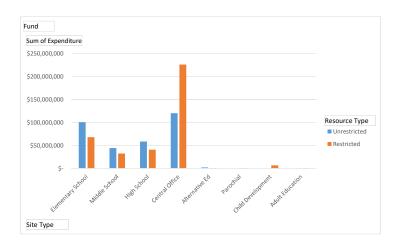


Fund	01 G	eneral Fund
Sum of Expenditure Site Type	Tota	ı
Elementary School	\$	169,411,446
Middle School	\$	76,996,253
High School	\$	99,699,087
Central Office	\$	346,881,574
Alternative Ed	\$	3,263,286
Parochial	\$	452,833
Child Development	\$	7,054,516
Adult Education	\$	98,995
Grand Total	\$	703,857,990



OUSD Budget Summary - 2021-22 Unaudited Actuals Data by Fund, Division Type, UnRestricted and Restricted

Fund	01 (General Fund				
Sum of Expenditure Site Type		ource Type estricted	Res	stricted	Gra	and Total
Elementary School	\$	101,050,702	\$	68,360,745	\$1	69,411,446
Middle School	\$	44,406,912	\$	32,589,341	\$	76,996,253
High School	\$	58,741,247	\$	40,957,840	\$	99,699,087
Central Office	\$	120,511,186	\$	226,370,388	\$3	46,881,574
Alternative Ed	\$	2,435,931	\$	827,354	\$	3,263,286
Parochial			\$	452,833	\$	452,833
Child Development			\$	7,054,516	\$	7,054,516
Adult Education			\$	98,995	\$	98,995
Grand Total	\$	327,145,978	\$	376,712,012	\$7	03,857,990



Sum of Expenditure Fund	Site Type	Site Code	Resource Code	Classification	Total	
01 General Fund	Elementary School	101 Allendale	0000 General Purpose-unrestricted	1 - Certificated Salaries	\$	1,165,028
	Elementary denoti	101 Alleridate	0000 General i dipose-diffestileted	2 - Classified Salaries	\$	77,321
				3 - Benefits	\$	523,613
				4 - Books & Supplies	\$	15,538
				5 - Other Services and Operating Expenditures	\$	858
			0000 General Purpose-unrestricted Total	5 - Other Services and Operating Expericitures	φ \$	1,782,358
			0002 Unrestricted Supplemental	1 - Certificated Salaries	\$	125,463
			0002 Officstricted Supplemental	2 - Classified Salaries	\$	125,405
				2 - Classified Salaries 3 - Benefits	\$	47,476
					\$	
				4 - Books & Supplies	•	33,812
				5 - Other Services and Operating Expenditures	\$	72,676
			0002 Unrestricted Supplemental Total		\$	279,427
			0003 Unrestricted Concentration	1 - Certificated Salaries	\$	27,248
				3 - Benefits	\$	8,961
				4 - Books & Supplies	\$	10,535
			0003 Unrestricted Concentration Total		\$	46,745
			0004 Central Concentration	2 - Classified Salaries	\$	5,188
			3 - Benefits	\$	2,383	
		0004 Central Concentration Total		\$	7,571	
			3010 Title I-Basic Grant Low Income	1 - Certificated Salaries	\$	
				2 - Classified Salaries	\$	72,599
				3 - Benefits	\$	33,356
				4 - Books & Supplies	\$	24,474
				5 - Other Services and Operating Expenditures	\$	2-1,-17-7
			3010 Title I-Basic Grant Low Income Total		\$	130,429
			3212 ESSER II	1 - Certificated Salaries	\$	125,593
			3212 E33EK II	2 - Classified Salaries	\$,
						600
			4044 F00FD II T 4 1	3 - Benefits	\$	49,727
			3212 ESSER II Total		\$	175,920
			3213 ESSER III	1 - Certificated Salaries	\$	62,072
				2 - Classified Salaries	\$	26,749
				3 - Benefits	\$	8,458
			3213 ESSER III Total		\$	97,279
			3310 Se-idea Basic Grant Pl94-142	2 - Classified Salaries	\$	30,888
				3 - Benefits	\$	6,543
			3310 Se-idea Basic Grant Pl94-142 Total		\$	37,430
			4127 Title 4-Student Support	4 - Books & Supplies	\$	-
				5 - Other Services and Operating Expenditures	\$	-
			4127 Title 4-Student Support Total		\$	_
			6010 After School Learning&safehood	1 - Certificated Salaries	\$	_
			00 TO Alter Ochool Ecarningasaichood	4 - Books & Supplies	\$	
				5 - Other Services and Operating Expenditures	\$	26,312
			COAO After Cabaal Learning Coafabaad To			
			6010 After School Learning&safehood To		\$	26,312
			6500 Special Education	1 - Certificated Salaries	\$	221,577
				2 - Classified Salaries	\$	123,951
				3 - Benefits	\$	213,040
			6500 Special Education Total		\$	558,567
			9011 Donations	4 - Books & Supplies	\$	-
			9011 Donations Total		\$	-
			9334 Measure G, Parcel Tax	1 - Certificated Salaries	\$	51,004
				3 - Benefits	\$	27,218
				5 - Other Services and Operating Expenditures	\$	23,000

Sum of Expenditure Fund	Site Type	Site Code	Resource Code	Classification	Total	
01 General Fund	Elementary School	101 Allendale	9334 Measure G, Parcel Tax Total	- Oldoomodion	\$	101,222
	Ziemenary conce.	1017	7425 Expanded Learning Opp Prop98	1 - Certificated Salaries	\$	73,965
			1 120 Expanded Esanmig Spp 1 10pos	2 - Classified Salaries	\$	15,583
				3 - Benefits	\$	31,303
			7425 Expanded Learning Opp Prop98 To	_	\$	120,851
			3226 After School Educ & Safety	1 - Certificated Salaries	\$	2,406
			OZZO / III.OF CONOCI Eddo & Caroty	3 - Benefits	\$	53
				5 - Other Services and Operating Expenditures	\$	105.577
			3226 After School Educ & Safety Total	Other convices and operating Experiancies	\$	108,514
		101 Allendale Total	3220 Aiter School Educ & Salety Total		\$	3,472,625
		102 Bella Vista	0000 General Purpose-unrestricted	1 - Certificated Salaries	\$	1,324,320
		102 Della Vista	0000 General Fulpose-unlestricted	2 - Classified Salaries	\$	86,472
				3 - Benefits	\$	636,763
					\$	15,38
				4 - Books & Supplies		
				5 - Other Services and Operating Expenditures	\$	1,032
			0000 0	6 - Capital Outlay	\$	6,438
			0000 General Purpose-unrestricted Tota		\$	2,070,406
			0002 Unrestricted Supplemental	1 - Certificated Salaries	\$	113,537
				2 - Classified Salaries	\$	36,565
				3 - Benefits	\$	62,477
				4 - Books & Supplies	\$	7,027
				5 - Other Services and Operating Expenditures	\$	62,949
			0002 Unrestricted Supplemental Total		\$	282,555
		0003 Unrestricted Concentration	1 - Certificated Salaries	\$	22,743	
			2 - Classified Salaries	\$	14,139	
				3 - Benefits	\$	28,719
				4 - Books & Supplies	\$	
			0003 Unrestricted Concentration Total		\$	65,601
			0004 Central Concentration	2 - Classified Salaries	\$	38,234
				3 - Benefits	\$	16,244
			0004 Central Concentration Total		\$	54,478
			3010 Title I-Basic Grant Low Income	1 - Certificated Salaries	\$	87,359
				2 - Classified Salaries	\$	
				3 - Benefits	\$	43,859
				4 - Books & Supplies	\$	6,380
				5 - Other Services and Operating Expenditures	\$	975
			3010 Title I-Basic Grant Low Income Tot		\$	138,573
			3212 ESSER II	1 - Certificated Salaries	\$	43,031
				2 - Classified Salaries	\$	9,070
				3 - Benefits	\$	21,337
			3212 ESSER II Total	_ C Delicino	\$	73,439
			3213 ESSER III	1 - Certificated Salaries	\$	68,366
			OZ TO LOOLIT III	2 - Classified Salaries	\$	31,478
				3 - Benefits	\$	10,599
			3213 ESSER III Total	o - Dolleling	\$	110,398
			3310 Se-idea Basic Grant Pl94-142	2 - Classified Salaries	\$	53,475
			33 TU Se-Idea Basic Grant P194-142			,
			2040 Co. Idea Book Commt Blod 4 10 T 4	3 - Benefits	\$	18,178
			3310 Se-idea Basic Grant Pl94-142 Total	A. Basha & Osmalia	\$	71,653
			4127 Title 4-Student Support	4 - Books & Supplies	\$	5,000
				5 - Other Services and Operating Expenditures	\$	8,160
			4127 Title 4-Student Support Total		\$	13,160
			6010 After School Learning&safehood	5 - Other Services and Operating Expenditures	\$	12,785

Sum of Expenditure Fund	Site Type	Site Code	Resource Code	Classification	Tota	
01 General Fund	Elementary School	102 Bella Vista	6010 After School Learning&safehood To		\$	12,785
or Scherarrana	Licinchial y Conoci	102 Bella Vista	6500 Special Education	1 - Certificated Salaries	\$	427,740
			0000 Opecial Education	2 - Classified Salaries	\$	232,640
				3 - Benefits	\$	379,743
			6500 Chariel Education Total	3 - Deliellis	\$	1.040.122
			6500 Special Education Total	1 - Certificated Salaries		181,933
			9334 Measure G, Parcel Tax		\$	
				3 - Benefits	\$	76,312
			200411 2 2 1 2 2 4 1	4 - Books & Supplies	\$	-
			9334 Measure G, Parcel Tax Total		\$	258,246
			3226 After School Educ & Safety	1 - Certificated Salaries	\$	462
				3 - Benefits	\$	105
				5 - Other Services and Operating Expenditures	\$	107,227
			3226 After School Educ & Safety Total		\$	107,794
		102 Bella Vista Total			\$	4,299,254
		103 Brookfield	0000 General Purpose-unrestricted	1 - Certificated Salaries	\$	504,481
				2 - Classified Salaries	\$	78,618
				3 - Benefits	\$	247,716
				4 - Books & Supplies	\$	6,863
				5 - Other Services and Operating Expenditures	\$	2,533
			0000 General Purpose-unrestricted Total		\$	840,211
			0002 Unrestricted Supplemental	1 - Certificated Salaries	\$	819
			COOL CHICOLICION CAPPIONICIA	2 - Classified Salaries	\$	50,388
				3 - Benefits	\$	14,320
				4 - Books & Supplies	\$	22,183
				5 - Other Services and Operating Expenditures	\$	65,000
			0002 Unrectriated Cumplemental Total	5 - Other Services and Operating Expericitures	\$	152,711
			0002 Unrestricted Supplemental Total 0003 Unrestricted Concentration	1 - Certificated Salaries		
			0003 Unrestricted Concentration		\$	6,782
				3 - Benefits	\$	1,716
				4 - Books & Supplies	\$	1,425
				5 - Other Services and Operating Expenditures	\$	10,128
			0003 Unrestricted Concentration Total		\$	20,051
			0004 Central Concentration	2 - Classified Salaries	\$	26,097
				3 - Benefits	\$	8,291
			0004 Central Concentration Total		\$	34,388
			3010 Title I-Basic Grant Low Income	1 - Certificated Salaries	\$	41,091
				3 - Benefits	\$	17,423
				4 - Books & Supplies	\$	16,125
				5 - Other Services and Operating Expenditures	\$	-
			3010 Title I-Basic Grant Low Income Tota	Ī	\$	74,639
			3212 ESSER II	1 - Certificated Salaries	\$	38.641
				2 - Classified Salaries	\$	600
				3 - Benefits	\$	12,650
			3212 ESSER II Total	- Delicino	\$	51.890
			3213 ESSER III	1 - Certificated Salaries	\$	38,366
			02 IO LOOLIY III	2 - Classified Salaries	\$	24,707
				3 - Benefits	\$	6,924
			3213 ESSER III Total	o - Deliellis	\$ \$	
				O. Classified Calarias		69,997
			3310 Se-idea Basic Grant Pl94-142	2 - Classified Salaries	\$	32,824
				3 - Benefits	\$	37,171
			3310 Se-idea Basic Grant Pl94-142 Total		\$	69,995
			4127 Title 4-Student Support	4 - Books & Supplies	\$	
				5 - Other Services and Operating Expenditures	\$	5,589

Sum of Expenditure Fund	Site Type	Site Code	Resource Code	Classification	Total	
01 General Fund	Elementary School	103 Brookfield	4127 Title 4-Student Support Total	Olassincation	\$	5,589
	Ziomenary concer	100 Brookmona	6010 After School Learning&safehood	5 - Other Services and Operating Expenditures	\$	17,952
			6010 After School Learning&safehood To		\$	17,952
			6500 Special Education	1 - Certificated Salaries	\$	332,062
			ooo oposiai Zaasaiisii	2 - Classified Salaries	\$	245.735
				3 - Benefits	\$	374,690
			6500 Special Education Total	_ o Bollonio	\$	952,487
			7812 Early Literacy Support Block	1 - Certificated Salaries	\$	85,159
			7012 Early Eliotady Support Block	3 - Benefits	\$	40,983
				4 - Books & Supplies	\$	14,341
				7 - Other Outgo	\$	5,928
			7812 Early Literacy Support Block Total	_ / - Other Outgo	\$	146,411
			9011 Donations	4 - Books & Supplies	\$	140,411
		9011 Donations Total	4 - Books & Supplies	\$		
		9059 Philanthropic Ventures Fndn	4 - Books & Supplies	\$		
		9059 Philanthropic Ventures Fndn Total	4 - Books & Supplies	\$		
		9334 Measure G, Parcel Tax	1 - Certificated Salaries	\$	143,537	
		9554 Measure G, Farcer Tax	3 - Benefits	\$	68,125	
				\$ \$	49,424	
		0224 Managema C. Daward Tay Tatal	4 - Books & Supplies	\$ \$	- ,	
		9334 Measure G, Parcel Tax Total	4 Basks 9 Complies		261,086	
		9343 Learn Fresh Educ Brookfield	4 - Books & Supplies	\$	8,593	
		0040 Learn French Fales Breakfald Tatal	5 - Other Services and Operating Expenditures	\$	799	
		9343 Learn Fresh Educ Brookfield Total	4. Outlier to 1 Outlier	\$	9,392	
			3226 After School Educ & Safety	1 - Certificated Salaries	\$	-
				3 - Benefits	\$	-
				4 - Books & Supplies	\$	-
			2002 15	5 - Other Services and Operating Expenditures	\$	93,060
		400 B 45 44 T 44	3226 After School Educ & Safety Total		\$	93,060
		103 Brookfield Total				2,799,858
		105 Burckhalter	0000 General Purpose-unrestricted	1 - Certificated Salaries	\$	688,609
				2 - Classified Salaries	\$	77,633
				3 - Benefits	\$	330,054
				4 - Books & Supplies	\$	3,653
				5 - Other Services and Operating Expenditures	\$	6,407
			0000 General Purpose-unrestricted Total			1,106,355
			0002 Unrestricted Supplemental	1 - Certificated Salaries	\$	92,305
				2 - Classified Salaries	\$	2,295
				3 - Benefits	\$	27,738
				4 - Books & Supplies	\$	2,475
			0002 Unrestricted Supplemental Total		\$	124,812
			0003 Unrestricted Concentration	1 - Certificated Salaries	\$	5,106
				2 - Classified Salaries	\$	-
				3 - Benefits	\$	604
				4 - Books & Supplies	\$	7,016
				5 - Other Services and Operating Expenditures	\$	-
			0003 Unrestricted Concentration Total		\$	12,726
			3010 Title I-Basic Grant Low Income	2 - Classified Salaries	\$	3,208
				3 - Benefits	\$	916
				4 - Books & Supplies	\$	14,138
				5 - Other Services and Operating Expenditures	\$	50,000
			3010 Title I-Basic Grant Low Income Total		\$	68,262
			3212 ESSER II	1 - Certificated Salaries	\$	52,955

Sum of Expenditure Fund	Site Type	Site Code	Resource Code	Classification	Total	
01 General Fund	Elementary School	105 Burckhalter	3212 ESSER II	2 - Classified Salaries	\$	21,414
	Liemonary Concor	100 Barokrianor	0212 EGGEITH	3 - Benefits	\$	33,39
				5 - Other Services and Operating Expenditures	\$	25,00
			3212 ESSER II Total	0 - Other Oct vices and Operating Experiences	\$	132,76
			3213 ESSER III	1 - Certificated Salaries	\$	38,11
			3213 ESSEIVIII	2 - Classified Salaries	\$	13,94
				3 - Benefits	\$	6,25
			3213 ESSER III Total	3 - Derients	\$ \$	58,319
			4127 Title 4-Student Support	2 - Classified Salaries	\$	50,513
			4127 Title 4-Student Support	2 - Classified Salaries 3 - Benefits	\$	
					\$	F 200
			AAOT Title A Observe Occurs and Table	5 - Other Services and Operating Expenditures		5,320
			4127 Title 4-Student Support Total	5 011 0 1 10 11 5 11	\$	5,320
			6010 After School Learning&safehood	5 - Other Services and Operating Expenditures	\$	35,90
			6010 After School Learning&safehood T		\$	35,905
			6500 Special Education	1 - Certificated Salaries	\$	288,858
				2 - Classified Salaries	\$	153,586
				3 - Benefits	\$	258,799
			6500 Special Education Total		\$	701,244
			9334 Measure G, Parcel Tax	1 - Certificated Salaries	\$	133,305
				3 - Benefits	\$	43,514
				4 - Books & Supplies	\$	40,249
				6 - Capital Outlay	\$	420
			9334 Measure G, Parcel Tax Total		\$	217,488
			7425 Expanded Learning Opp Prop98	2 - Classified Salaries	\$	12,695
				3 - Benefits	\$	3,701
				5 - Other Services and Operating Expenditures	\$	50,000
			7425 Expanded Learning Opp Prop98 To		\$	66,396
			3226 After School Educ & Safety	1 - Certificated Salaries	\$	2,464
				2 - Classified Salaries	\$, -
				3 - Benefits	\$	543
				4 - Books & Supplies	\$	
				5 - Other Services and Operating Expenditures	\$	79.596
			3226 After School Educ & Safety Total	5 - Other dervices and operating Experialities	\$	82,604
		105 Burckhalter Total				2.612.194
		106 Chabot	0000 General Purpose-unrestricted	1 - Certificated Salaries	\$	1,865,880
		100 Chabot	0000 General Fulpose-unlestricted	2 - Classified Salaries	\$	126.474
				2 - Classified Salaries 3 - Benefits	\$	924,527
					\$	
				4 - Books & Supplies		7,416 2,195
				5 - Other Services and Operating Expenditures	\$,
			0000 General Purpose-unrestricted Tota			2,926,493
			0002 Unrestricted Supplemental	1 - Certificated Salaries	\$	42,620
				2 - Classified Salaries	\$	19,933
				3 - Benefits	\$	18,450
				4 - Books & Supplies	\$	5,695
				5 - Other Services and Operating Expenditures	\$	31,839
			0002 Unrestricted Supplemental Total		\$	118,538
			0004 Central Concentration	3 - Benefits	\$	2
			0004 Central Concentration Total		\$	2
			3212 ESSER II	1 - Certificated Salaries	\$	115,459
			3212 ESSEINII	3 - Benefits	\$	24,099
				5 - Other Services and Operating Expenditures	\$	31,369

Sum of Expenditure Fund	Site Type	Site Code	Resource Code	Classification	Total	
·ung 01 General Fund	Elementary School	106 Chabot	3213 ESSER III	1 - Certificated Salaries	\$	76,444
01 General Fund	Elementary School	106 Chabot	3213 ESSER III	2 - Classified Salaries	\$	43,179
					\$ \$,
			3213 ESSER III Total	3 - Benefits	\$ \$	13,465 133,088
				O Classified Calarias	 \$	188,517
			3310 Se-idea Basic Grant Pl94-142	2 - Classified Salaries 3 - Benefits	\$	145,416
			2240 Ca idaa Daaia Caast Blod 442 Tatal	3 - Benefits		-,
			3310 Se-idea Basic Grant Pl94-142 Total	1 - Certificated Salaries	\$	333,933 260,030
			6500 Special Education	2 - Classified Salaries	\$ \$	171,673
					\$ \$	
				3 - Benefits		258,113
			6500 Special Education Total	4.5.4.00 "	\$	689,816
			9011 Donations	4 - Books & Supplies	\$	-
			9011 Donations Total		\$	
			9334 Measure G, Parcel Tax	1 - Certificated Salaries	\$	270,993
				_3 - Benefits	\$	130,927
			9334 Measure G, Parcel Tax Total		\$	401,920
			9337 PTA LOCAL SCHOOLS	1 - Certificated Salaries	\$	15,926
				2 - Classified Salaries	\$	
				3 - Benefits	\$	8,639
				4 - Books & Supplies	\$	6,955
				5 - Other Services and Operating Expenditures	\$	19,964
			9337 PTA LOCAL SCHOOLS Total		\$	51,484
			7425 Expanded Learning Opp Prop98	1 - Certificated Salaries	\$	1,425
				3 - Benefits	\$	322
			7425 Expanded Learning Opp Prop98 Tot	al	\$	1,747
		106 Chabot Total			\$	4,827,946
		2	1 - Certificated Salaries	\$	877,261	
				2 - Classified Salaries	\$	84,565
				3 - Benefits	\$	433,497
				4 - Books & Supplies	\$	5,818
				5 - Other Services and Operating Expenditures	\$	12,585
			0000 General Purpose-unrestricted Total		\$	1,413,724
			0002 Unrestricted Supplemental	1 - Certificated Salaries	\$	169,835
				3 - Benefits	\$	79,224
				4 - Books & Supplies	\$	-
				5 - Other Services and Operating Expenditures	\$	2,500
			0002 Unrestricted Supplemental Total		\$	251,559
			0003 Unrestricted Concentration	1 - Certificated Salaries	\$	13,456
				3 - Benefits	\$	5,656
				4 - Books & Supplies	\$	-
				5 - Other Services and Operating Expenditures	\$	9,164
			0003 Unrestricted Concentration Total		\$	28,275
			0004 Central Concentration	1 - Certificated Salaries	\$	41,640
				2 - Classified Salaries	\$	35,625
				3 - Benefits	\$	33,198
			0004 Central Concentration Total		\$	110,464
			3010 Title I-Basic Grant Low Income	1 - Certificated Salaries	\$	48,132
				2 - Classified Salaries	\$	25,730
					\$,
				3 - Benefits	35	34.5 In
					\$	34,516
				3 - Benefits4 - Books & Supplies5 - Other Services and Operating Expenditures		2,499

Sum of Expenditure Fund	Site Type	Site Code	Resource Code	Classification	Total	
01 General Fund	Elementary School	107 East Oakland Pride	3212 ESSER II	1 - Certificated Salaries	\$	10,137
	Elementary Scillon	107 East Oakianu Filde	JZ IZ EJJEN II	3 - Benefits	\$	561
			3212 ESSER II Total	_ 5 - Deliellis	\$	10,698
			3213 ESSER III	1 - Certificated Salaries	\$	50,366
			OZ TO EGGETT III	2 - Classified Salaries	\$	33,146
				3 - Benefits	\$	8,483
			3213 ESSER III Total	o - Benenia	\$	91,995
			3310 Se-idea Basic Grant Pl94-142	2 - Classified Salaries	\$	89.593
			0010 Oc-Idea Basic Grant 1134-142	3 - Benefits	\$	85,686
			3310 Se-idea Basic Grant Pl94-142 Total	_ C Bollollo	\$	175,279
			4127 Title 4-Student Support	4 - Books & Supplies	\$	6,199
			4127 Title 4-Olddelit Gupport	5 - Other Services and Operating Expenditures	\$	0,100
			4127 Title 4-Student Support Total	_ 5 - Other Services and Operating Experiatures	\$	6,199
			6010 After School Learning&safehood	5 - Other Services and Operating Expenditures	\$	28,424
			6010 After School Learning&safehood To		\$	28.424
			6500 Special Education	1 - Certificated Salaries	\$	177,478
			0000 Openial Education	3 - Benefits	\$	105.604
			6500 Special Education Total	3 - Delients	φ \$	283,081
			9011 Donations	4 - Books & Supplies	\$	203,001
			9011 Donations Total	4 - Books & Supplies	\$ \$	
			9334 Measure G, Parcel Tax	1 - Certificated Salaries	\$	127,292
			9334 Measure G, Farcer Tax	2 - Classified Salaries	\$	8,353
				3 - Benefits	\$	59,548
				4 - Books & Supplies	\$	33,340
				5 - Other Services and Operating Expenditures	\$	23,375
			9334 Measure G, Parcel Tax Total	_ 5 - Other Services and Operating Expericitures	\$	218,568
			7425 Expanded Learning Opp Prop98	2 - Classified Salaries	\$	10,835
			7423 Expanded Learning Opp Prop96	3 - Benefits	\$	4,622
				5 - Other Services and Operating Expenditures	\$	34,000
			7425 Expanded Learning Opp Prop98 Tot		\$ \$	49,457
			3226 After School Educ & Safety	5 - Other Services and Operating Expenditures		102,130
			3226 After School Educ & Safety Total	5 - Other Services and Operating Expericitures	φ \$	102,130
		107 East Oakland Pride Total	3226 After School Educ & Safety Total		Ψ	2,880,730
		108 Cleveland	0000 General Purpose-unrestricted	1 - Certificated Salaries		1,289,701
		100 Cleveland	0000 General Fulpose-unlestricted	2 - Classified Salaries	\$	81,164
				3 - Benefits	\$	555.523
				4 - Books & Supplies	э \$	11,146
				5 - Other Services and Operating Expenditures	\$	8,224
			0000 General Purpose-unrestricted Total	5 - Other Services and Operating Expericitures		1,945,757
			0002 Unrestricted Supplemental	1 - Certificated Salaries	\$	79,402
			0002 Offiestricted Supplemental	3 - Benefits	\$	35.214
				4 - Books & Supplies	э \$	30,214
				5 - Other Services and Operating Expenditures	э \$	40,192
			0002 Unrestricted Supplemental Total	3 - Other Services and Operating Expenditures	φ \$	154,807
			3010 Title I-Basic Grant Low Income	1 - Certificated Salaries	\$	14,945
			30 TO THIE I-DASIC GIAIR LOW INCOME	2 - Classified Salaries	э \$	23,807
				2 - Classified Salaries 3 - Benefits	\$	13,692
				4 - Books & Supplies	\$ \$	13,092
			3010 Title I-Basic Grant Low Income Tota		Φ	52,444
				1 - Certificated Salaries	\$ \$	
			3212 ESSER II	3 - Benefits	\$	94,074 37,032
			2040 FOOED II Tatal	o - Deriellis		
			3212 ESSER II Total		\$	131,107

Sum of Expenditure					_	
Fund	Site Type	Site Code	Resource Code	Classification	Total	
01 General Fund	Elementary School	108 Cleveland	3213 ESSER III	1 - Certificated Salaries	\$	59,115
				2 - Classified Salaries	\$	14,464
				3 - Benefits	\$	7,576
			3213 ESSER III Total		\$	81,155
			6010 After School Learning&safehood	5 - Other Services and Operating Expenditures	\$	21,867
			6010 After School Learning&safehood To	tal	\$	21,867
			6500 Special Education	1 - Certificated Salaries	\$	232,251
				2 - Classified Salaries	\$	68,759
				3 - Benefits	\$	152,441
			6500 Special Education Total		\$	453,450
			9011 Donations	4 - Books & Supplies	\$	871
			9011 Donations Total	•	\$	871
			9334 Measure G, Parcel Tax	1 - Certificated Salaries	\$	74,652
			· ·	3 - Benefits	\$	34,961
			9334 Measure G, Parcel Tax Total		\$	109,613
			9337 PTA LOCAL SCHOOLS	4 - Books & Supplies	\$	-
			9337 PTA LOCAL SCHOOLS Total	· ·	\$	-
			7425 Expanded Learning Opp Prop98	5 - Other Services and Operating Expenditures	\$	-
			7425 Expanded Learning Opp Prop98 Tot		\$	-
			3226 After School Educ & Safety	4 - Books & Supplies	\$	-
			,	5 - Other Services and Operating Expenditures	\$	103,761
			3226 After School Educ & Safety Total	_ C Outer convices and operating Experiance	\$	103,761
		108 Cleveland Total	care visites control and a current visite		\$	3,054,831
		111 Crocker Highlands	0000 General Purpose-unrestricted	1 - Certificated Salaries	\$	1,412,498
		TTT GTGGRGT TIIGHIGH	occo contrain alpess amesunated	2 - Classified Salaries	\$	81,958
				3 - Benefits	\$	678.858
				4 - Books & Supplies	\$	6,320
			5 - Other Services and Operating Expenditures	\$	1,530	
			0000 General Purpose-unrestricted Total	0 - Other Oct vices and Operating Experialtares	\$	2,181,163
			0002 Unrestricted Supplemental	1 - Certificated Salaries	\$	12,102
			0002 Officationed Supplemental	3 - Benefits	\$	6,609
				4 - Books & Supplies	\$	1,360
				5 - Other Services and Operating Expenditures	\$	20,000
			0002 Unrestricted Supplemental Total	5 - Other Services and Operating Expenditures	\$	40,071
			3212 ESSER II	1 - Certificated Salaries	\$	44,672
			3212 E33EN II	3 - Benefits	\$	15,503
				5 - Other Services and Operating Expenditures	\$	10,000
			3212 ESSER II Total	3 - Other Gervices and Operating Expenditures	\$ \$	60.175
			3213 ESSER III	1 - Certificated Salaries	\$	57,115
			JZ IJ EJJEN III	2 - Classified Salaries	\$	25,590
				3 - Benefits	\$	8,052
			3213 ESSER III Total	O - DOLICIIO	\$ \$	90,757
			3310 Se-idea Basic Grant Pl94-142	2 - Classified Salaries	\$	101,479
			33 TO SE-IUEA DASIC GIAIR F134-142	3 - Benefits	\$	83,053
			3310 Se-idea Basic Grant Pl94-142 Total	0 - Deliciii?	\$ \$	
				1 - Certificated Salaries	\$	184,532 124,882
			6500 Special Education			
				2 - Classified Salaries	\$	36,021
			CEOO Connected Education Table	_3 - Benefits	\$	95,613
			6500 Special Education Total	1. Cardificated Calculas	\$	256,516
			7510 Low Performing Grant	1 - Certificated Salaries	\$	
				3 - Benefits	\$	-
			7510 Low Performing Grant Total		\$	-

Sum of Expenditure						
Fund	Site Type	Site Code	Resource Code	Classification	Total	
01 General Fund	Elementary School	111 Crocker Highlands	9011 Donations	4 - Books & Supplies	\$	2,083
			9011 Donations Total		\$	2,083
			9334 Measure G, Parcel Tax	1 - Certificated Salaries	\$	155,011
				3 - Benefits	\$	71,426
			9334 Measure G, Parcel Tax Total		\$	226,437
			9337 PTA LOCAL SCHOOLS	4 - Books & Supplies	\$	10,821
				5 - Other Services and Operating Expenditures	\$	4,381
			9337 PTA LOCAL SCHOOLS Total		\$	15,201
			7425 Expanded Learning Opp Prop98	5 - Other Services and Operating Expenditures	\$	-
			7425 Expanded Learning Opp Prop98 To		\$	_
		111 Crocker Highlands Total			\$	3,056,935
		112 Greenleaf Elementary	0000 General Purpose-unrestricted	1 - Certificated Salaries	\$	1,971,839
		1	·	2 - Classified Salaries	\$	106,286
				3 - Benefits	\$	850,242
				4 - Books & Supplies	\$	16.060
				5 - Other Services and Operating Expenditures	\$	4,541
			0000 General Purpose-unrestricted Total		\$	2,948,969
			0002 Unrestricted Supplemental	1 - Certificated Salaries	\$	209,698
				2 - Classified Salaries	\$	74,639
				3 - Benefits	\$	142,685
1				4 - Books & Supplies	\$	25,514
			0002 Unrestricted Supplemental Total		\$	452,537
			0003 Unrestricted Concentration	1 - Certificated Salaries	\$	18,190
			ooo omcomoted concomitation	2 - Classified Salaries	\$	16,213
•				3 - Benefits	\$	11,644
				4 - Books & Supplies	\$	- 11,011
•			0003 Unrestricted Concentration Total	4 - Books & Supplies	\$	46.047
•			1 - Certificated Salaries	\$	52,556	
•			0004 Ceritial Concentration	2 - Classified Salaries	\$	73,908
•				3 - Benefits	\$	36.279
			0004 Central Concentration Total	3 - Derients	\$	162,743
			3010 Title I-Basic Grant Low Income	1 - Certificated Salaries	\$	83,546
			3010 Title I-Dasic Grant Low Income	2 - Classified Salaries	\$	12,737
				3 - Benefits	\$	48.899
				4 - Books & Supplies	\$	70,025
			3010 Title I-Basic Grant Low Income Total		\$	215.207
				1 - Certificated Salaries	\$	162,152
			3182 ESSA: Comp Support & Improvmt	3 - Benefits	\$	69,797
				4 - Books & Supplies	\$	499
				5 - Other Services and Operating Expenditures	\$	27,177
			2492 ESSA. Comp Support S Income			,
			3182 ESSA: Comp Support & Improvmt	1 - Certificated Salaries	\$	259,625
			3212 ESSER II		\$	49,928
				2 - Classified Salaries	\$	9,022
			2042 FOCED II Total	3 - Benefits	\$	33,732
			3212 ESSER II Total	4. Outfort 10 dest	\$	92,681
			3213 ESSER III	1 - Certificated Salaries	\$	82,525
				2 - Classified Salaries	\$	33,682
				3 - Benefits	\$	11,069
			3213 ESSER III Total	1.0.15	\$	127,275
			4124 T Iv 21st Century Com Learning	1 - Certificated Salaries	\$	-
				3 - Benefits	\$	-
				4 - Books & Supplies	\$	-

Sum of Expenditure						
Fund	Site Type	Site Code	Resource Code	Classification	Total	
01 General Fund	Elementary School	112 Greenleaf Elementary	4124 T Iv 21st Century Com Learning	5 - Other Services and Operating Expenditures	\$	148,757
			4124 T Iv 21st Century Com Learning Total	ıl	\$	148,757
			4127 Title 4-Student Support	1 - Certificated Salaries	\$	5,775
				3 - Benefits	\$	1,138
				4 - Books & Supplies	\$	1,943
			4127 Title 4-Student Support Total		\$	8,856
			6010 After School Learning&safehood	5 - Other Services and Operating Expenditures	\$	14,340
			6010 After School Learning&safehood Tot	tal	\$	14,340
			6500 Special Education	1 - Certificated Salaries	\$	151,057
				2 - Classified Salaries	\$	30,689
				3 - Benefits	\$	99,265
			6500 Special Education Total		\$	281,012
			9006 Oak Public Ed Fund	4 - Books & Supplies	\$	-
			9006 Oak Public Ed Fund Total		\$	-
			9283 Salesforce.org	1 - Certificated Salaries	\$	14,774
				2 - Classified Salaries	\$	18,184
				3 - Benefits	\$	5,893
				4 - Books & Supplies	\$	6,439
				5 - Other Services and Operating Expenditures	\$	39,348
			9283 Salesforce.org Total		\$	84,640
			9332 Measure G1 Parcel Tx	1 - Certificated Salaries	\$	31,012
			COOL MODBING OF FAIRER TX	3 - Benefits	\$	8.750
				4 - Books & Supplies	\$	65,356
				5 - Other Services and Operating Expenditures	\$	1.500
			9332 Measure G1 Parcel Tx Total	_ O Other Corvices and Operating Experience	\$	106.617
			9334 Measure G, Parcel Tax	1 - Certificated Salaries	\$	49,238
			ooo i woodaro e, i arooi iax	2 - Classified Salaries	\$	34,129
				3 - Benefits	\$	52,525
				4 - Books & Supplies	\$	- 02,020
			9334 Measure G, Parcel Tax Total	Booko a Gappiloo	\$	135,892
			7425 Expanded Learning Opp Prop98	2 - Classified Salaries	\$	100,032
			1420 Expanded Eddring Opp 1 Topoc	3 - Benefits	\$	
				5 - Other Services and Operating Expenditures	\$	
•			7425 Expanded Learning Opp Prop98 Total		\$	
•			3226 After School Educ & Safety	1 - Certificated Salaries	\$	1,790
			0220 Aiter Ouroor Lude & Garety	3 - Benefits	\$	395
				5 - Other Services and Operating Expenditures	\$	116,241
			3226 After School Educ & Safety Total	0 - Other dervices and Operating Experiultures	\$	118,426
		112 Greenleaf Elementary Total	OLEO AILEI OCHOOL LUUC & Galety Total			5,203,624
		114 Global Family School	0000 General Purpose-unrestricted	1 - Certificated Salaries		1,427,786
		114 Global Faililly Sci1001	0000 General Fulpose-unlestificted	2 - Classified Salaries	\$	85.053
				3 - Benefits	\$	661,230
				4 - Books & Supplies	\$	9,843
					\$	2,456
				5 - Other Services and Operating Expenditures 6 - Capital Outlay	\$	5,581
			0000 Canaral Burnaga unreatriated Tatal	0 - Capitai Outray		
			0000 General Purpose-unrestricted Total	1 Cartificated Calarias		2,191,949
			0002 Unrestricted Supplemental	1 - Certificated Salaries	\$	216,448
				2 - Classified Salaries	\$	17,813
			3 - Benefits	\$	91,116	
				4 - Books & Supplies	\$	19,138
			0000	5 - Other Services and Operating Expenditures	\$	1,380
			0002 Unrestricted Supplemental Total		\$	345,894

Sum of Expenditure Fund	Site Type	Site Code	Resource Code	Classification	Total	
01 General Fund	Elementary School	114 Global Family School	0003 Unrestricted Concentration	1 - Certificated Salaries	\$	10,827
	Elementary School	114 Global Faililly School	0003 Officeritied Concentration	3 - Benefits	\$	2,099
				4 - Books & Supplies	\$	34,290
				5 - Other Services and Operating Expenditures	\$	5,161
			0003 Unrestricted Concentration Total	0 - Other dervices and operating Expericitares	\$	52,377
			0004 Central Concentration	1 - Certificated Salaries	\$	75,339
			0004 Ochiral Concentration	2 - Classified Salaries	\$	52,987
				3 - Benefits	\$	60.376
			0004 Central Concentration Total	0 - Belients	\$	188,702
			3010 Title I-Basic Grant Low Income	1 - Certificated Salaries	\$	87,010
			30 TO THE I-DUSIC GIVIN LOW INCOME	2 - Classified Salaries	\$	26,931
				3 - Benefits	\$	34,420
				4 - Books & Supplies	\$	17,493
				5 - Other Services and Operating Expenditures	\$	4,850
			3010 Title I-Basic Grant Low Income Total	3 - Other Services and Operating Expericitores	\$	170,704
			3182 ESSA: Comp Support & Improvmt	1 - Certificated Salaries	\$	143,754
			3	3 - Benefits	\$	57,538
				4 - Books & Supplies	φ \$	37,336
				5 - Other Services and Operating Expenditures	\$	
			3182 ESSA: Comp Support & Improvmt To		\$	201,293
			3212 ESSER II	1 - Certificated Salaries	\$	3,544
			3212 E33EN II	3 - Benefits	\$	452
				4 - Books & Supplies	\$	40,332
			3212 ESSER II Total	4 - Books & Supplies	\$ \$	44,328
		3213 ESSER III	1 - Certificated Salaries	\$	73,400	
			3213 LOSLIVIII	2 - Classified Salaries	\$	17,367
				3 - Benefits	\$	8,695
			3213 ESSER III Total	3 - Deficitis	\$ \$	99,462
			4127 Title 4-Student Support	4 - Books & Supplies	\$	12,519
			4127 Title 4-Student Support	5 - Other Services and Operating Expenditures	\$	12,519
			4127 Title 4-Student Support Total	5 - Other Services and Operating Expericitures	\$	12,519
			6010 After School Learning&safehood	5 - Other Services and Operating Expenditures	\$	8,092
			6010 After School Learning&safehood Tot		\$	8,092
			6500 Special Education	1 - Certificated Salaries	\$	185,191
			0000 Special Education	2 - Classified Salaries	\$	61,086
				3 - Benefits	\$	152,950
			6500 Special Education Total	0 - Delicito	Ф \$	399,227
			7810 Other State	1 - Certificated Salaries	\$	399,221
			7010 Other State	3 - Benefits	\$	
				4 - Books & Supplies	\$	
			7810 Other State Total	4 - Books & Supplies	\$ \$	
			7810 Other State Total 7812 Early Literacy Support Block	1 - Certificated Salaries	\$	93,214
			7012 Early Literacy Support Block	3 - Benefits	\$	38,717
				4 - Books & Supplies	\$ \$	720
				7 - Other Outgo	\$	5,598
			7812 Early Literacy Support Block Total	7 - Other Outgo	\$ \$	
			9059 Philanthropic Ventures Fndn	1 - Books & Supplies	\$	138,248
				4 - Books & Supplies	\$ \$	
			9059 Philanthropic Ventures Fndn Total 9334 Measure G, Parcel Tax	1 - Certificated Salaries	Ψ	129,563
			9004 IVIEASUIE G, PAICEI TAX	2 - Classified Salaries	\$ \$	129,003
				2 - Classified Salaries 3 - Benefits	\$	52,116
						,
				4 - Books & Supplies	\$	52,636

Sum of Expenditure Fund	Site Type	Site Code	Resource Code	Classification	Total	
1 General Fund	Elementary School	114 Global Family School	9334 Measure G, Parcel Tax Total		\$	234,315
		•	7425 Expanded Learning Opp Prop98	5 - Other Services and Operating Expenditures	\$	50,000
			7425 Expanded Learning Opp Prop98 Tot		\$	50,000
			3226 After School Educ & Safety	1 - Certificated Salaries	\$	1,194
			,	3 - Benefits	\$	263
				5 - Other Services and Operating Expenditures	\$	119,403
			3226 After School Educ & Safety Total	_ C Carlot Corvices and Operating Experiantial of	\$	120,859
		114 Global Family School Total	OZZO AILOI CONCOI Zudo a Caloty Total		\$	4,257,970
		116 Franklin	0000 General Purpose-unrestricted	1 - Certificated Salaries	\$	1,764,999
		110 Trankin	occo Conorar i arposo arricotricto	2 - Classified Salaries	\$	69,551
				3 - Benefits	\$	860,949
				4 - Books & Supplies	\$	20.896
				5 - Other Services and Operating Expenditures	\$	3,433
				6 - Capital Outlay	\$	5,665
			0000 General Purpose-unrestricted Total	0 - Capital Outlay	\$	2,725,493
			0002 Unrestricted Supplemental	1 - Certificated Salaries	\$	192,926
			0002 Officstricted Supplemental	2 - Classified Salaries	\$	66,382
					-	
				3 - Benefits	\$ \$	125,721 17.054
				4 - Books & Supplies		17,054
				5 - Other Services and Operating Expenditures	\$	
			0002 Unrestricted Supplemental Total	4 0 05 4 10 1 1	\$	402,083
			0003 Unrestricted Concentration	1 - Certificated Salaries	\$	13,327
				2 - Classified Salaries	\$	14,119
				3 - Benefits	\$	9,925
				4 - Books & Supplies	\$	9,995
				5 - Other Services and Operating Expenditures	\$	17,160
			0003 Unrestricted Concentration Total		\$	64,526
		0004 Central Concentration 1 - Certificated Salaries 2 - Classified Salaries	1 - Certificated Salaries	\$	142,529	
				\$	2,059	
				3 - Benefits	\$	59,225
			0004 Central Concentration Total		\$	203,813
			3010 Title I-Basic Grant Low Income	1 - Certificated Salaries	\$	58,201
				2 - Classified Salaries	\$	29,559
				3 - Benefits	\$	62,687
				4 - Books & Supplies	\$	15,001
				5 - Other Services and Operating Expenditures	\$	60,439
			3010 Title I-Basic Grant Low Income Total		\$	225,887
			3212 ESSER II	1 - Certificated Salaries	\$	98,941
				2 - Classified Salaries	\$	5.468
				3 - Benefits	\$	41.689
				4 - Books & Supplies	\$	13,986
			3212 ESSER II Total		\$	160,083
			3213 ESSER III	1 - Certificated Salaries	\$	85,389
			52.0 E00E1(III	2 - Classified Salaries	\$	31,132
				3 - Benefits	\$	12,887
			3213 ESSER III Total	o Bonomo	\$	129.409
			3310 Se-idea Basic Grant Pl94-142	2 - Classified Salaries	\$	56.568
			33 TO SE-IUEA DASIC GIAIIL F194-142	3 - Benefits	\$	35,382
			2240 Co idea Boois Creat Blod 440 Tatal	0 - Delielits		
			3310 Se-idea Basic Grant Pl94-142 Total	4. Danka 9 Complian	\$	91,950
			4127 Title 4-Student Support	4 - Books & Supplies	\$	16,544
				5 - Other Services and Operating Expenditures	\$	4,350
			4127 Title 4-Student Support Total		\$	20,894

Sum of Expenditure	0.4. T	0:1: 0: 1:				
Fund	Site Type	Site Code	Resource Code	Classification	Total	04.700
	Elementary School	116 Franklin	6010 After School Learning&safehood	5 - Other Services and Operating Expenditures	\$	24,738
			6010 After School Learning&safehood To		\$	24,738
			6500 Special Education	1 - Certificated Salaries	\$	314,193
				2 - Classified Salaries	\$	153,416
				3 - Benefits	\$	270,976
			6500 Special Education Total		\$	738,585
			9006 Oak Public Ed Fund	4 - Books & Supplies	\$	-
			9006 Oak Public Ed Fund Total		\$	-
			9011 Donations	4 - Books & Supplies	\$	-
				5 - Other Services and Operating Expenditures	\$	2,500
			9011 Donations Total		\$	2,500
			9059 Philanthropic Ventures Fndn	4 - Books & Supplies	\$	-
			9059 Philanthropic Ventures Fndn Total		\$	-
			9334 Measure G, Parcel Tax	1 - Certificated Salaries	\$	211,603
				3 - Benefits	\$	97,225
				4 - Books & Supplies	\$	
				5 - Other Services and Operating Expenditures	\$	23,500
			9334 Measure G, Parcel Tax Total		\$	332,328
			7425 Expanded Learning Opp Prop98	2 - Classified Salaries	\$	29,289
				3 - Benefits	\$	12,674
				5 - Other Services and Operating Expenditures	\$	33,561
			7425 Expanded Learning Opp Prop98 Tot		\$	75,524
			3226 After School Educ & Safety	1 - Certificated Salaries	\$	1,867
			5220 Aiter Gonoor Educ & Galety	3 - Benefits	\$	417
				4 - Books & Supplies	\$	417
			5 - Other Services and Operating Expenditures	\$	156,713	
			0000 After Oake at Educa 0 Oafster Tatal	5 - Other Services and Operating Expenditures		
		44C Franklin Tatal	3226 After School Educ & Safety Total		\$	158,998
		116 Franklin Total	0000 0	4. Outline ted Outline	\$	5,356,810
		117 Fruitvale	0000 General Purpose-unrestricted	1 - Certificated Salaries	\$	857,441
				2 - Classified Salaries	\$	77,211
				3 - Benefits	\$	417,264
				4 - Books & Supplies	\$	4,226
				5 - Other Services and Operating Expenditures	\$	1,241
			0000 General Purpose-unrestricted Total		\$	1,357,383
			0002 Unrestricted Supplemental	1 - Certificated Salaries	\$	88,797
				2 - Classified Salaries	\$	56,513
				3 - Benefits	\$	55,298
				4 - Books & Supplies	\$	3,587
				5 - Other Services and Operating Expenditures	\$	10,000
			0002 Unrestricted Supplemental Total		\$	214,196
			0003 Unrestricted Concentration	2 - Classified Salaries	\$	31,875
				3 - Benefits	\$	13,068
				4 - Books & Supplies	\$	
			0003 Unrestricted Concentration Total		\$	44,943
			3010 Title I-Basic Grant Low Income	1 - Certificated Salaries	\$	67,515
			, and the second	3 - Benefits	\$	20,047
				4 - Books & Supplies	\$	20,047
				5 - Other Services and Operating Expenditures	\$	10,000
			3010 Title I-Basic Grant Low Income Tota		\$ \$	97,562
						,
			3212 ESSER II	1 - Certificated Salaries	\$	203,520
				2 - Classified Salaries	\$	5,891
				3 - Benefits	\$	67,390

Sum of Expenditure Fund	Site Type	Site Code	Resource Code	Classification	Total	
1 General Fund	Elementary School	117 Fruitvale	3212 ESSER II Total		\$	276,801
	,		3213 ESSER III	1 - Certificated Salaries	\$	50,40
				2 - Classified Salaries	\$	29,45
				3 - Benefits	\$	8,68
			3213 ESSER III Total	o Bonome	\$	88,54
			3310 Se-idea Basic Grant Pl94-142	2 - Classified Salaries	\$	68,75
			0010 00 1000 Baolo Clark 1 101 142	3 - Benefits	\$	53,47
			3310 Se-idea Basic Grant Pl94-142 Total	_ O Bollollo	\$	122,23
			4127 Title 4-Student Support	4 - Books & Supplies	\$	122,20
			4121 Title 4 Stadent Support	5 - Other Services and Operating Expenditures	\$	5,00
			4127 Title 4-Student Support Total	0 - Other Oct vices and Operating Experialtares	\$	5,00
			6010 After School Learning&safehood	4 - Books & Supplies	\$	5,00
			00 10 Aiter School Learning&Salehood	5 - Other Services and Operating Expenditures	\$	10,67
			CO40 After Cabaal Lagrain 20 actabaad Ta		\$ \$	
			6010 After School Learning&safehood Tot	1 - Certificated Salaries	\$	10,67 0
			6500 Special Education	2 - Classified Salaries	\$	172,54
			2000 1151 11 511	3 - Benefits	\$	296,74
			6500 Special Education Total		\$	789,10
			9011 Donations	4 - Books & Supplies	\$	
			9011 Donations Total		\$	
			9059 Philanthropic Ventures Fndn	4 - Books & Supplies	\$	
			9059 Philanthropic Ventures Fndn Total		\$	
			9334 Measure G, Parcel Tax	1 - Certificated Salaries	\$	81,35
				2 - Classified Salaries	\$	
				3 - Benefits	\$	32,65
				4 - Books & Supplies	\$	
			9334 Measure G, Parcel Tax Total		\$	114,010
			9342 Golden State Warriors Grant	4 - Books & Supplies	\$	
			9342 Golden State Warriors Grant Total		\$	
			7425 Expanded Learning Opp Prop98	2 - Classified Salaries	\$	13,67
				3 - Benefits	\$	14,85
			7425 Expanded Learning Opp Prop98 Total	al	\$	28,53
			3226 After School Educ & Safety	1 - Certificated Salaries	\$	
				3 - Benefits	\$	
				5 - Other Services and Operating Expenditures	\$	125,622
			3226 After School Educ & Safety Total		\$	125.622
		117 Fruitvale Total			\$	3,274,605
		118 Garfield	0000 General Purpose-unrestricted	1 - Certificated Salaries	\$	1,508,864
				2 - Classified Salaries	\$	94,51
				3 - Benefits	\$	652.17
				4 - Books & Supplies	\$	9,70
				5 - Other Services and Operating Expenditures	\$	4,40
			0000 General Purpose-unrestricted Total	5 - Other Oct vices and Operating Experialtares	\$	2,269,66
			0002 Unrestricted Supplemental	1 - Certificated Salaries	\$	211,14
			0002 Offiestricted Supplemental		\$	81,75
			3 - Benefits	Ф \$	74,60	
				4 - Books & Supplies	Ψ	
			0000 Hamantalate d 0 1 1	5 - Other Services and Operating Expenditures	\$	83,51
			0002 Unrestricted Supplemental Total	1. Outflood of October	\$	451,00
			0003 Unrestricted Concentration	1 - Certificated Salaries	\$	1,08
			3 - Be	2 - Classified Salaries	\$	14,33
				3 - Benefits	\$	7,52
				4 - Books & Supplies	\$	48,967

Sum of Expenditure					_	
Fund	Site Type	Site Code	Resource Code	Classification	Total	
01 General Fund	Elementary School	118 Garfield	0003 Unrestricted Concentration Total		\$	71,904
			0004 Central Concentration	1 - Certificated Salaries	\$	143,315
				2 - Classified Salaries	\$	7,333
				3 - Benefits	\$	45,913
			0004 Central Concentration Total		\$	196,561
			3010 Title I-Basic Grant Low Income	1 - Certificated Salaries	\$	143,292
				3 - Benefits	\$	59,888
				4 - Books & Supplies	\$	22,053
				5 - Other Services and Operating Expenditures	\$	10,000
			3010 Title I-Basic Grant Low Income Total	Ī	\$	235,234
			3182 ESSA: Comp Support & Improvmt	1 - Certificated Salaries	\$	19,404
				3 - Benefits	\$	4,185
			3182 ESSA: Comp Support & Improvmt	Total Total	\$	23,589
			3212 ESSER II	1 - Certificated Salaries	\$	94,554
				2 - Classified Salaries	\$	13,503
				3 - Benefits	\$	36,665
			3212 ESSER II Total		\$	144,722
			3213 ESSER III	1 - Certificated Salaries	\$	92,370
				2 - Classified Salaries	\$	33,795
				3 - Benefits	\$	12.110
			3213 ESSER III Total	_	\$	138,275
			3310 Se-idea Basic Grant Pl94-142	2 - Classified Salaries	\$	103,487
				3 - Benefits	\$	75,302
			3310 Se-idea Basic Grant Pl94-142 Total	_	\$	178,789
			4127 Title 4-Student Support	4 - Books & Supplies	\$	7,500
				5 - Other Services and Operating Expenditures	\$	10,000
			4127 Title 4-Student Support Total	_ o care correct and operating Experiances	\$	17,500
		6010 After School Learning&safehood 4 - Books & Supplies 5 - Other Services and Operating Expenditures	\$	-		
				\$	46,811	
			6010 After School Learning&safehood To	_	\$	46,811
			6500 Special Education	1 - Certificated Salaries	\$	377,864
			ooco opociai Eudodiioii	2 - Classified Salaries	\$	216,461
				3 - Benefits	\$	423,917
			6500 Special Education Total	_ o Bononio	\$	1,018,242
			9011 Donations	4 - Books & Supplies	\$	1,010,242
			9011 Donations Total	_ 1 Books & Supplies	\$	_
			9059 Philanthropic Ventures Fndn	4 - Books & Supplies	\$	-
			9059 Philanthropic Ventures Findi Total		\$	_
			9334 Measure G, Parcel Tax	1 - Certificated Salaries	\$	167,030
			JOOT MICAGAIC O, I AIOCI TAX	3 - Benefits	\$	78,710
				4 - Books & Supplies	\$	47,594
			9334 Measure G, Parcel Tax Total		\$	293,334
			7425 Expanded Learning Opp Prop98	2 - Classified Salaries	\$	130,059
			7 120 Expanded Eddining Opp 1 10p30	3 - Benefits	\$	66,515
			7425 Expanded Learning Opp Prop98 To		\$	196,574
			3226 After School Educ & Safety	1 - Certificated Salaries	\$	822
			3220 Aiter School Lude & Salety	3 - Benefits	\$	181
				5 - Other Services and Operating Expenditures	э \$	201,841
			3226 After School Educ & Safety Total	0 - Other Dervices and Operating Expenditures	\$ \$	201,841
		118 Garfield Total	3220 Miler School Educ & Salety Total		\$	5,485,051
		119 Glenview	0000 General Purpose-unrestricted	1 - Certificated Salaries	\$	1,451,157
		119 Gleliview	0000 General Furpose-unlestricted	2 - Classified Salaries	\$	117,712
				2 - Classilled Salaties	φ	111,112

Sum of Expenditure						
Fund	Site Type	Site Code	Resource Code	Classification	Tota	
01 General Fund	Elementary School	119 Glenview	0000 General Purpose-unrestricted	3 - Benefits	\$	642,401
				4 - Books & Supplies	\$	16,716
				5 - Other Services and Operating Expenditures	\$	1,764
				6 - Capital Outlay	\$	6,542
			0000 General Purpose-unrestricted Total		\$	2,236,293
			0002 Unrestricted Supplemental	1 - Certificated Salaries	\$	69,769
				2 - Classified Salaries	\$	18,717
				3 - Benefits	\$	18,075
				4 - Books & Supplies	\$	2,155
			0002 Unrestricted Supplemental Total		\$	108,714
			3212 ESSER II	1 - Certificated Salaries	\$	82,212
				2 - Classified Salaries	\$	9,785
				3 - Benefits	\$	24,574
			3212 ESSER II Total		\$	116,570
			3213 ESSER III	1 - Certificated Salaries	\$	61,271
				2 - Classified Salaries	\$	16,454
				3 - Benefits	\$	8.041
			3213 ESSER III Total		\$	85,767
			6010 After School Learning&safehood	4 - Books & Supplies	\$	-
			CO TO THIS CONTON EQUIPMING	5 - Other Services and Operating Expenditures	\$	27,220
			6010 After School Learning&safehood To		\$	27,220
			6500 Special Education	1 - Certificated Salaries	\$	192,689
			ooo openii Education	2 - Classified Salaries	\$	114,137
				3 - Benefits	\$	214,695
			6500 Special Education Total	0 - Belielle	\$	521.521
			9334 Measure G, Parcel Tax	1 - Certificated Salaries	\$	180,653
			3004 IVIEASULE O, I AICEI TAX	3 - Benefits	\$	87,436
			9334 Measure G, Parcel Tax Total	3 - Delielits	\$	268,089
			9337 PTA LOCAL SCHOOLS	1 - Certificated Salaries	\$	116,366
			9337 PTA LOCAL SCHOOLS	2 - Classified Salaries	\$	13,296
•				3 - Benefits	\$	45,440
				4 - Books & Supplies	\$	45,440
				5 - Other Services and Operating Expenditures		20,000
			9337 PTA LOCAL SCHOOLS Total	5 - Other Services and Operating Expericitures	\$ \$	
				1 - Certificated Salaries	3	195,102 2,349
			3226 After School Educ & Safety			
				3 - Benefits	\$ \$	518
			2000 After Cabaal Edua & Cafatr Tatal	5 - Other Services and Operating Expenditures		119,252
		440 Olympians Tabel	3226 After School Educ & Safety Total		\$	122,119
		119 Glenview Total	0000 0	4. O selfe set al O stanio	\$	3,681,396
		121 La Escuelita	0000 General Purpose-unrestricted	1 - Certificated Salaries	\$	1,297,501
				2 - Classified Salaries	\$	122,488
				3 - Benefits	\$	644,966
				4 - Books & Supplies	\$	25,447
				5 - Other Services and Operating Expenditures	\$	2,429
			0000 General Purpose-unrestricted Total		\$	2,092,832
			0002 Unrestricted Supplemental	1 - Certificated Salaries	\$	167,337
				2 - Classified Salaries	\$	34,894
				3 - Benefits	\$	71,423
				4 - Books & Supplies	\$	11,850
				5 - Other Services and Operating Expenditures	\$	22,228
			0002 Unrestricted Supplemental Total		\$	307,732
			0003 Unrestricted Concentration	1 - Certificated Salaries	\$	49,059

Sum of Expenditure						_
Fund	Site Type	Site Code	Resource Code	Classification	Total	
01 General Fund	Elementary School	121 La Escuelita	0003 Unrestricted Concentration	3 - Benefits	\$	11,062
				4 - Books & Supplies	\$	-
			0003 Unrestricted Concentration Total		\$	60,120
			0004 Central Concentration	2 - Classified Salaries	\$	24,901
				3 - Benefits	\$	15,075
			0004 Central Concentration Total		\$	39,977
			3010 Title I-Basic Grant Low Income	1 - Certificated Salaries	\$	49,059
				2 - Classified Salaries	\$	4,718
				3 - Benefits	\$	20,145
				4 - Books & Supplies	\$	25,109
				5 - Other Services and Operating Expenditures	\$	14,293
			3010 Title I-Basic Grant Low Income Tot	al	\$	113,325
			3212 ESSER II	1 - Certificated Salaries	\$	40,251
				2 - Classified Salaries	\$	14,105
				3 - Benefits	\$	14,463
			3212 ESSER II Total		\$	68,819
			3213 ESSER III	1 - Certificated Salaries	\$	63,366
				2 - Classified Salaries	\$	27,438
				3 - Benefits	\$	8,676
			3213 ESSER III Total		\$	99,480
			4127 Title 4-Student Support	4 - Books & Supplies	\$	-
			· ·	5 - Other Services and Operating Expenditures	\$	-
			4127 Title 4-Student Support Total	<u> </u>	\$	-
			6010 After School Learning&safehood	4 - Books & Supplies	\$	-
			J	5 - Other Services and Operating Expenditures	\$	48,183
			6010 After School Learning&safehood T		\$	48,183
			6500 Special Education	1 - Certificated Salaries	\$	142,925
			· ·	2 - Classified Salaries	\$	61,378
				3 - Benefits	\$	140,912
			6500 Special Education Total		\$	345,215
			9011 Donations	4 - Books & Supplies	\$	780
			9011 Donations Total		\$	780
			9182 Rodgers Family Foundation	4 - Books & Supplies	\$	-
			9182 Rodgers Family Foundation Total		\$	-
			9283 Salesforce.org	1 - Certificated Salaries	\$	37,221
				3 - Benefits	\$	14,532
				4 - Books & Supplies	\$	6,905
			9283 Salesforce.org Total		\$	58,658
			9332 Measure G1 Parcel Tx	4 - Books & Supplies	\$	- ,
				5 - Other Services and Operating Expenditures	\$	63,744
			9332 Measure G1 Parcel Tx Total		\$	63,744
			9334 Measure G, Parcel Tax	1 - Certificated Salaries	\$	140,401
				2 - Classified Salaries	\$	48,393
				3 - Benefits	\$	88,236
				4 - Books & Supplies	\$	- ,=
			9334 Measure G, Parcel Tax Total		\$	277,030
			7425 Expanded Learning Opp Prop98	2 - Classified Salaries	\$	37,048
			7 120 27panasa 25aning 5pp 1 10p00	3 - Benefits	\$	19,237
			7425 Expanded Learning Opp Prop98 To		\$	56,286
			3226 After School Educ & Safety	1 - Certificated Salaries	\$	-
			3220 / Ittol Control Educ & Salety	3 - Benefits	\$	
				5 - Other Services and Operating Expenditures	\$	129,106
				o out of vices and operating Expenditures	Ψ	120,100

Sum of Expenditure Fund	Site Type	Site Code	Resource Code	Classification	Total	
01 General Fund	Elementary School	121 La Escuelita	3226 After School Educ & Safety Total	Classification	\$	129,106
	Licinchiary Genetic	121 La Escuelita Total	3220 Aiter School Educ & Salety Total		\$	3,761,288
		122 Grass Valley	0000 General Purpose-unrestricted	1 - Certificated Salaries	\$	628,621
		122 Grado Valloy	ooo conorar arpood arriconioted	2 - Classified Salaries	\$	88,139
				3 - Benefits	\$	324.874
				4 - Books & Supplies	\$	10,064
				5 - Other Services and Operating Expenditures	\$	1,222
			0000 General Purpose-unrestricted Total	0 - Other Oct vices and Operating Experialtares	\$	1,052,921
			0002 Unrestricted Supplemental	1 - Certificated Salaries	\$	66,585
			0002 Officationed Supplemental	2 - Classified Salaries	\$	31,716
				3 - Benefits	\$	47,878
				4 - Books & Supplies	\$	1,140
			0002 Unrestricted Supplemental Total	4 - Books & Supplies	\$	147,318
			0003 Unrestricted Concentration	1 - Certificated Salaries	\$	6,738
				2 - Classified Salaries	\$	2,508
				3 - Benefits	\$	4,519
				4 - Books & Supplies	\$	4,554
				5 - Other Services and Operating Expenditures	\$	5,000
			0003 Unrestricted Concentration Total	_ 5 - Other Dervices and Operating Expericitures	\$	23,319
			3010 Title I-Basic Grant Low Income	1 - Certificated Salaries	\$	37,838
			30 TO THE I-DASIC GIAIR LOW INCOME	2 - Classified Salaries	\$	7,523
				3 - Benefits	\$	17,984
				4 - Books & Supplies	\$	9,902
				5 - Other Services and Operating Expenditures	\$	6,937
			3010 Title I-Basic Grant Low Income Tota		\$	80,183
			3182 ESSA: Comp Support & Improvmt	2 - Classified Salaries	\$	2,463
			3162 E33A. Comp Support & Improvint	3 - Benefits	\$	2,403
			2102 ESSA: Comp Support 9 Improvent T	-	\$	5,078
			3182 ESSA: Comp Support & Improvmt Tota 3212 ESSER II	1 - Certificated Salaries	\$	97,916
			3212 E33EN II	3 - Benefits	\$	42,108
				5 - Other Services and Operating Expenditures	\$	42,100
			3212 ESSER II Total	5 - Other Services and Operating Expericitures	φ	140,025
				1 - Certificated Salaries		39.173
			3213 ESSER III	2 - Classified Salaries	\$	24,973
				3 - Benefits	\$	5,680
			3213 ESSER III Total	3 - Deficitis	\$	
			3310 Se-idea Basic Grant Pl94-142	2 - Classified Salaries	\$	69,826 53,495
			3310 Se-luea Basic Grant F194-142	3 - Benefits	\$	27,562
			3310 Se-idea Basic Grant Pl94-142 Total	0 - Deliciiro	\$ \$	81,057
			4127 Title 4-Student Support	5 - Other Services and Operating Expenditures	\$	5,428
				5 - Other Services and Operating Expericitures	\$ \$	5,426 5,428
			4127 Title 4-Student Support Total	E Other Carriage and Operating Evpanditures		24,481
			6010 After School Learning&safehood 6010 After School Learning&safehood To	5 - Other Services and Operating Expenditures	\$ \$	24,481 24,481
				1 - Certificated Salaries	\$	397,677
			6500 Special Education	2 - Classified Salaries	\$	171,445
				2 - Classified Salaries 3 - Benefits	\$	303,829
			6500 Special Education Total	3 - Delielits	\$ \$	872.951
			6500 Special Education Total	1 - Certificated Salaries		, , , , ,
			9006 Oak Public Ed Fund		\$	289
				3 - Benefits	\$	99
			2000 Oak Buklis Ed Essad Tark	4 - Books & Supplies	\$	716
			9006 Oak Public Ed Fund Total	1 Cardifferent of Calanian	\$	1,103
			9011 Donations	1 - Certificated Salaries	\$	21,181

um of Expenditure und	Site Type	Site Code	Resource Code	Classification	Total	
01 General Fund	Elementary School	122 Grass Valley	9011 Donations	2 - Classified Salaries	\$	4,97
		,		3 - Benefits	\$	5,31
				4 - Books & Supplies	\$	19,58
				5 - Other Services and Operating Expenditures	\$	9,37
			9011 Donations Total		\$	60.43
			9059 Philanthropic Ventures Fndn	2 - Classified Salaries	\$	6,99
			2000 i illiantili opio ventareo i ilan	3 - Benefits	\$	4,82
				4 - Books & Supplies	\$	1,02
			9059 Philanthropic Ventures Fndn Total	_ 4 - Воока и опринеа	\$	11.82
			9273 Light Awrds Grnt(intrepid)	1 - Certificated Salaries	\$	67
			3270 Light Awids Officintropia)	3 - Benefits	\$	15
				4 - Books & Supplies	\$	5,18
			9273 Light Awrds Grnt(intrepid) Total	4 - Dooks & Supplies	¢	6,01
			9334 Measure G, Parcel Tax	1 - Certificated Salaries	\$	69,63
			9554 Measure G, Farcer Tax	2 - Classified Salaries	\$	40,32
				3 - Benefits	\$	42,62
				4 - Books & Supplies	Ф \$	42,02
				5 - Other Services and Operating Expenditures	\$ \$	22,50
			9334 Measure G, Parcel Tax Total	o - Other Services and Operating Expenditures	\$ \$	22,50 175.08
			3226 After School Educ & Safety	4 Books & Cumpling	\$	10,56
			3220 After School Educ & Safety	4 - Books & Supplies	\$ \$	
			2000 After Cabasi Educa & Cafatu Tatal	5 - Other Services and Operating Expenditures	Φ \$	103,37
		400 Crees Valley Tatal	3226 After School Educ & Safety Total		-	113,93 2,870,97
		122 Grass Valley Total	0000 Caranal Dumana unactriated	1 - Certificated Salaries		
		125 New Highland Academy	0000 General Purpose-unrestricted		\$	812,99
				2 - Classified Salaries	\$ \$	80,773 434.649
				3 - Benefits		- ,-
				4 - Books & Supplies	\$	12,69
			0000 0	5 - Other Services and Operating Expenditures	\$	4,49
			0000 General Purpose-unrestricted Total			1,345,61
			0002 Unrestricted Supplemental	1 - Certificated Salaries	\$	136,17
				2 - Classified Salaries	\$	16,38
				3 - Benefits	\$	89,75
				4 - Books & Supplies	\$	2,456
			0002 Unrestricted Supplemental Total		\$	244,769
			0003 Unrestricted Concentration	1 - Certificated Salaries	\$	
				3 - Benefits	\$	
				4 - Books & Supplies	\$	
				5 - Other Services and Operating Expenditures	\$	39,400
			0003 Unrestricted Concentration Total		\$	39,40
			0004 Central Concentration	1 - Certificated Salaries	\$	35,04
				2 - Classified Salaries	\$	21,97
				3 - Benefits	\$	22,059
			0004 Central Concentration Total		\$	79,070
			3010 Title I-Basic Grant Low Income	1 - Certificated Salaries	\$	78,75
				3 - Benefits	\$	30,66
				4 - Books & Supplies	\$	
			3010 Title I-Basic Grant Low Income Total	l e	\$	109,42
			3212 ESSER II	1 - Certificated Salaries	\$	54,34
				3 - Benefits	\$	18,81
			3212 ESSER II Total		\$	73,152
			3213 ESSER III	1 - Certificated Salaries	\$	58,75
				2 - Classified Salaries	\$	26,772

um of Expenditure und	Site Type	Site Code	Resource Code	Classification	Total	
01 General Fund	Elementary School	125 New Highland Academy	3213 ESSER III	3 - Benefits	\$	8,288
			3213 ESSER III Total		\$	93,813
			4127 Title 4-Student Support	4 - Books & Supplies	\$	5,08
				5 - Other Services and Operating Expenditures	\$	6,575
			4127 Title 4-Student Support Total	· · ·	\$	11,656
			6010 After School Learning&safehood	5 - Other Services and Operating Expenditures	\$	18,369
			6010 After School Learning&safehood To		\$	18,369
			6500 Special Education	1 - Certificated Salaries	\$	65,508
			·	2 - Classified Salaries	\$	31,777
				3 - Benefits	\$	87,891
			6500 Special Education Total		\$	185,176
			7812 Early Literacy Support Block	1 - Certificated Salaries	\$	118,520
				2 - Classified Salaries	\$,
				3 - Benefits	\$	43,835
				4 - Books & Supplies	\$	2,766
				7 - Other Outgo	\$	6,968
			7812 Early Literacy Support Block Total		\$	172,089
			9011 Donations	4 - Books & Supplies	\$	
			9011 Donations Total		\$	
			9334 Measure G, Parcel Tax	1 - Certificated Salaries	\$	129,829
			occi medeare e, i areer rax	2 - Classified Salaries	\$	15,401
				3 - Benefits	\$	72,295
				4 - Books & Supplies	\$	15,212
			9334 Measure G, Parcel Tax Total	. 200.0 a capp	\$	232,736
			3226 After School Educ & Safety	1 - Certificated Salaries	\$	202,700
			OZZO 7 III O O O O O Z C C C C C C C C C C C C C C	3 - Benefits	\$	
				5 - Other Services and Operating Expenditures	\$	62,808
			3226 After School Educ & Safety Total	5 - Other Oct vices and Operating Experialtares	\$	62,808
		125 New Highland Academy Total	3220 Aiter School Educ & Salety Total		\$	2,668,080
		125 New Highland Academy Total 127 Hillcrest	0000 General Purpose-unrestricted	1 - Certificated Salaries	\$	1,192,900
		127 Hillcrest	0000 General Fulpose-unlestricted	2 - Classified Salaries	\$	92,098
				3 - Benefits	\$	584,287
				4 - Books & Supplies	\$	12.456
				5 - Other Services and Operating Expenditures	\$	920
			0000 General Purpose-unrestricted Total	5 - Other Services and Operating Expericitures	\$	
				1 - Certificated Salaries	\$	1,882,661 66,306
			0002 Unrestricted Supplemental	3 - Benefits	\$	16,379
					\$	10,379
			0000 Harrard data d Orang Laward at Tabal	4 - Books & Supplies		00.005
			0002 Unrestricted Supplemental Total	4. Outlier to 1 Outlier	\$	82,685
			3212 ESSER II	1 - Certificated Salaries	\$	143,701
				3 - Benefits	\$	58,030
			3212 ESSER II Total		\$	201,732
			3213 ESSER III	1 - Certificated Salaries	\$	57,107
				2 - Classified Salaries	\$	14,065
				3 - Benefits	\$	7,215
			3213 ESSER III Total		\$	78,387
			3310 Se-idea Basic Grant Pl94-142	2 - Classified Salaries	\$	43,423
				3 - Benefits	\$	37,453
			3310 Se-idea Basic Grant Pl94-142 Total		\$	80,876
			6500 Special Education	1 - Certificated Salaries	\$	44,145
				2 - Classified Salaries	\$	4,687
				3 - Benefits	\$	22,593

Sum of Expenditure Fund	Site Type	Site Code	Resource Code	Classification	Total
1 General Fund	Elementary School	127 Hillcrest	6500 Special Education Total		\$ 71,4
		121 1 111101 001	9283 Salesforce.org	1 - Certificated Salaries	\$ 69,7
			3	3 - Benefits	\$ 35,7
				4 - Books & Supplies	\$
			9283 Salesforce.org Total		\$ 105,4
			9332 Measure G1 Parcel Tx	4 - Books & Supplies	\$
			9332 Measure G1 Parcel Tx Total	Books & cappings	Š
			9334 Measure G, Parcel Tax	1 - Certificated Salaries	\$ 34.9
			occimoacaic c, i aicei iax	3 - Benefits	\$ 23,3
			9334 Measure G, Parcel Tax Total		\$ 58,2
			9337 PTA LOCAL SCHOOLS	1 - Certificated Salaries	\$ 112,2
			OCCIT TITLE CONE CONCOLO	3 - Benefits	\$ 39,3
				4 - Books & Supplies	\$
			9337 PTA LOCAL SCHOOLS Total	4 - Books & Supplies	\$ 151,5
			7425 Expanded Learning Opp Prop98	2 - Classified Salaries	\$
			7420 Expanded Edaming Opp 1 10000	3 - Benefits	\$
			7425 Expanded Learning Opp Prop98 Total		\$
		127 Hillcrest Total	7425 Expanded Learning Opp F10p30 100	ai	\$ 2,713,0
		129 Lafayette	0000 General Purpose-unrestricted	1 - Certificated Salaries	\$ 2,713,0
		129 Lalayette	0000 General Fulpose-unlestricted	2 - Classified Salaries	\$
				3 - Benefits	\$ \$
			0000 General Purpose-unrestricted Total	3 - Deficitis	\$ 2
		129 Lafayette Total	0000 General Purpose-unrestricted Total		\$ 2
		133 Lincoln	0000 Cararal Dumana umanatriatad	1 - Certificated Salaries	\$ 2,333,0
		133 LITICOITI	0000 General Purpose-unrestricted	2 - Classified Salaries	\$ 2,333,0 \$ 164,1
				3 - Benefits	\$ 1,078,1
					. , ,
				4 - Books & Supplies	\$ 18,6
			0000 Cananal Dumana unactricted Tatal	5 - Other Services and Operating Expenditures	\$ 21,7
			0000 General Purpose-unrestricted Total	4. Outlier to declarity	\$ 3,615,7
			0002 Unrestricted Supplemental	1 - Certificated Salaries	\$ 207,9
				2 - Classified Salaries	\$ 27,8
				3 - Benefits	\$ 85,5
				4 - Books & Supplies	\$ 17,1
				5 - Other Services and Operating Expenditures	\$ 102,2
			0002 Unrestricted Supplemental Total	4 0 115 4 10 1 1	\$ 440,8
			0004 Central Concentration	1 - Certificated Salaries	\$ 45,4
				3 - Benefits	\$ 25,6
			0004 Central Concentration Total		\$ 71,1
			3010 Title I-Basic Grant Low Income	1 - Certificated Salaries	\$ 126,3
				3 - Benefits	\$ 62,8
				4 - Books & Supplies	\$ 12,4
				5 - Other Services and Operating Expenditures	\$ 17,3
			3010 Title I-Basic Grant Low Income Total		\$ 218,8
			3212 ESSER II	1 - Certificated Salaries	\$ 2,6
				2 - Classified Salaries	\$ 7,4
				3 - Benefits	\$ 1,1
				4 - Books & Supplies	\$ 24,7
			3212 ESSER II Total		\$ 36,0
			3213 ESSER III	1 - Certificated Salaries	\$ 107,2
				2 - Classified Salaries	\$ 29,2
				3 - Benefits	\$ 14,4
			3213 ESSER III Total		\$ 150,8

Sum of Expenditure Fund	Site Type	Site Code	Resource Code	Classification	Total	
01 General Fund	Elementary School	133 Lincoln	4127 Title 4-Student Support	1 - Certificated Salaries	\$	
	Ziemenary Cencer	100 Emissin	TIZI TILO I GLAGOTI GAPPOTI	2 - Classified Salaries	\$	8,194
				3 - Benefits	\$	766
				4 - Books & Supplies	\$	11,036
			4127 Title 4-Student Support Total		\$	19,998
			6010 After School Learning&safehood	4 - Books & Supplies	\$, , , , , ,
			Ü	5 - Other Services and Operating Expenditures	\$	23,771
			6010 After School Learning&safehood T	otal	\$	23,771
			6500 Special Education	1 - Certificated Salaries	\$	71,472
				2 - Classified Salaries	\$	25,388
				3 - Benefits	\$	49,859
			6500 Special Education Total		\$	146,719
			9011 Donations	4 - Books & Supplies	\$	569
			9011 Donations Total		\$	569
			9059 Philanthropic Ventures Fndn	4 - Books & Supplies	\$	716
			9059 Philanthropic Ventures Fndn Total		\$	716
			9334 Measure G, Parcel Tax	1 - Certificated Salaries	\$	222.858
				3 - Benefits	\$	96,147
				4 - Books & Supplies	\$	39,637
				5 - Other Services and Operating Expenditures	\$	2.891
			9334 Measure G, Parcel Tax Total		\$	361,533
			7425 Expanded Learning Opp Prop98	1 - Certificated Salaries	\$	47,050
			. 120 Expanded Estatining Opp 1 10p00	2 - Classified Salaries	\$	24,016
				3 - Benefits	\$	15,766
				5 - Other Services and Operating Expenditures	\$	25,714
			7425 Expanded Learning Opp Prop98 To		\$	112,547
			3226 After School Educ & Safety	1 - Certificated Salaries	\$	2,002
		3 - Benefits		\$	444	
				4 - Books & Supplies	\$	20,919
				5 - Other Services and Operating Expenditures	\$	184,495
			3226 After School Educ & Safety Total	5 - Other Gervices and Operating Experiorities	\$	207,860
		133 Lincoln Total	5225 Arter Genoor Edde & Galety Total		\$	5,407,133
		136 Horace Mann	0000 General Purpose-unrestricted	1 - Certificated Salaries	\$	747,380
		130 Horace Mariir	0000 General i dipose-diffestricted	2 - Classified Salaries	\$	75.243
				3 - Benefits	\$	332,464
				4 - Books & Supplies	\$	1.852
				5 - Other Services and Operating Expenditures	\$	970
				6 - Capital Outlay	\$	6,438
			0000 General Purpose-unrestricted Tota		\$	1,164,345
			0000 General Purpose-unrestricted Total	1 - Certificated Salaries	\$	29,025
			0002 Offiestricted Supplemental	2 - Classified Salaries	\$	38.961
				2 - Classified Salaries 3 - Benefits	\$,
						56,533
				4 - Books & Supplies	\$	9.750
			0000	5 - Other Services and Operating Expenditures	\$	-,
			0002 Unrestricted Supplemental Total	5. Other Comitees and Committee 5	\$	134,269
			0003 Unrestricted Concentration	5 - Other Services and Operating Expenditures	\$	29,250
			0003 Unrestricted Concentration Total	O. Obresifie d Orderice	\$	29,250
			0004 Central Concentration	2 - Classified Salaries	\$	25,974
				3 - Benefits	\$	20,171
			0004 Central Concentration Total		\$	46,145
			3010 Title I-Basic Grant Low Income	1 - Certificated Salaries	\$	51,826
				2 - Classified Salaries	\$	

Sum of Expenditure Fund	Site Type	Site Code	Resource Code	Classification	Total	
01 General Fund	Elementary School	136 Horace Mann	3010 Title I-Basic Grant Low Income	3 - Benefits	\$	25,835
	Liementary Sciloti	130 Horace Marin	JOTO TILLE I-DASIC GIAIR LOW IIICOIILE	4 - Books & Supplies	\$	20,000
				5 - Other Services and Operating Expenditures	\$	
			3010 Title I-Basic Grant Low Income Tot		\$	77,661
			3212 ESSER II	1 - Certificated Salaries	\$	140,303
			JZ IZ EJJEK II	2 - Classified Salaries	\$	2.465
				3 - Benefits	\$	52,157
				5 - Other Services and Operating Expenditures	\$	2.900
			3212 ESSER II Total	0 - Other Services and Operating Expericitures	\$	197,825
			3213 ESSER III	1 - Certificated Salaries	\$	38,271
			3213 ESSER III	2 - Classified Salaries	\$	19.303
				3 - Benefits	\$	6,084
			3213 ESSER III Total	3 - Deficitis	¢	63,657
			4127 Title 4-Student Support	5 - Other Services and Operating Expenditures	\$	2,625
			4127 Title 4-Student Support Total	5 - Other Services and Operating Experiorities	φ \$	2,625
			6010 After School Learning&safehood	5 - Other Services and Operating Expenditures	\$	33,988
					φ \$	33,988
			6010 After School Learning&safehood To 6500 Special Education	1 - Certificated Salaries	\$	53,585
			6500 Special Education	3 - Benefits	\$	21,362
			6500 Special Education Total	3 - Derients	φ \$	74,947
				1 Cortificated Calarias		96,676
			7812 Early Literacy Support Block	1 - Certificated Salaries 3 - Benefits	\$,
						48,155
				4 - Books & Supplies	\$	0.440
			7040 FI1'4 O	7 - Other Outgo	\$ \$	6,112
			7812 Early Literacy Support Block Total	1 Cardifficated Calcuisa	\$	150,943 128,834
			9334 Measure G, Parcel Tax	1 - Certificated Salaries		
				2 - Classified Salaries	\$ \$	19,337 72,855
				3 - Benefits		
			0004 Maranas O. Barrad Tara Tatal	4 - Books & Supplies	\$	20,104
			9334 Measure G, Parcel Tax Total	O. Observice d Oxforder	\$	241,130
			7425 Expanded Learning Opp Prop98	2 - Classified Salaries	\$	26,170
				3 - Benefits	\$	28,201
			7425 Expanded Learning Opp Prop98 To		\$	54,371
			3226 After School Educ & Safety	5 - Other Services and Operating Expenditures	\$	95,892
		10011 11 7 11	3226 After School Educ & Safety Total		\$	95,892
		136 Horace Mann Total	0000 0 10 1111	1 0 65 1 10 1 1		2,367,050
		138 Markham	0000 General Purpose-unrestricted	1 - Certificated Salaries	\$	815,292
				2 - Classified Salaries	\$	74,668
				3 - Benefits	\$	402,707
				4 - Books & Supplies	\$	8,870
				5 - Other Services and Operating Expenditures	\$	2,038
			0000 General Purpose-unrestricted Tota			1,303,575
			0002 Unrestricted Supplemental	1 - Certificated Salaries	\$	131,721
				2 - Classified Salaries	\$	18,074
				3 - Benefits	\$	53,821
				4 - Books & Supplies	\$	
			0002 Unrestricted Supplemental Total		\$	203,616
			0003 Unrestricted Concentration	1 - Certificated Salaries	\$	1,271
			2 - Classified Salaries 3 - Benefits 4 - Books & Supplies		\$	551
					\$	469
					\$	11,502
				5 - Other Services and Operating Expenditures	\$	15,033

Step 10 Step 138 Markham	Sum of Expenditure					_	_
0004 Central Concentration 1 - Certificated Salariers \$ 40.075		Site Type	Site Code	Resource Code	Classification	Total	
2 - Classified Salaries	01 General Fund	Elementary School	138 Markham	0003 Unrestricted Concentration Total		\$	28,825
3 - Benefits 3 - 11,002				0004 Central Concentration	1 - Certificated Salaries	\$	40,342
					2 - Classified Salaries	\$	40,075
3010 Title I-Basic Grant Low Income 1 - Certificated Salariers 5 - 28,833					3 - Benefits	\$	31,902
3 - Benefits				0004 Central Concentration Total		\$	112,319
4 - Books & Supplies \$ 1,8,98				3010 Title I-Basic Grant Low Income	1 - Certificated Salaries	\$	48,253
3010 Title I-Basic Grant Low Income Total 1 - Certificated Salaries 5 - 2,848 58,838 3182 ESSA: Comp Support & Improved 1 - Certificated Salaries 5 - 2,464 5					3 - Benefits	\$	28,883
3010 Title Hasic Grant Low Income Total 3					4 - Books & Supplies	\$	11,808
3182 ESSA: Comp Support & Improved 1 - Certificated Salaries 2 - 2,444 2 - Classificed Salaries 3 - 20,047 3 - Benefits 5 - 12,522 4 - Books & Supplies 5 - 20,847 5 - Chief Services and Operating Expenditures 5 - 60,510 3182 ESSA: Comp Support & Improved Total 3 - Enemfits 5 - 80,640 3212 ESSER II Total 3 - Benefits 5 - 80,640 4 - Certificated Salaries 5 - 80,640 5 - Benefits 5 - 80,640 6 - Registral Galaries 5 - 80,640 6 - Registral Galaries 5 - 80,640 7 - Certificated Salaries 5 - 80,640 8 - Benefits 5 - 80,640 9					5 - Other Services and Operating Expenditures	\$	7,894
2 - Classified Salaries \$ 22,047				3010 Title I-Basic Grant Low Income Tota	Ī	\$	96,838
2 - Classified Salaries \$ 22,047				3182 ESSA: Comp Support & Improvmt	1 - Certificated Salaries	\$	2,464
Books & Supplies S 2080					2 - Classified Salaries	\$	22,047
4 Books & Supplies 5 208 5 5 6 7 6 7 7 7 7 7 7 7					3 - Benefits	\$	12.522
September Sept					4 - Books & Supplies	\$	
168,848 168,841 168,						\$	
3212 ESSER III 1 - Certificated Salaries 5 4,005				3182 ESSA: Comp Support & Improvmt 1			,
3 - Benefits \$ 26,642 3212 ESSER III 51 - Certificated Salaries \$ 18,400 2 - Classified Salaries \$ 95,056 3 - Benefits \$ 99,041 3213 ESSER III 51a \$ 1.0 certificated Salaries \$ 99,041 3214 ESSER III 51a \$ 1.0 certificated Salaries \$ 99,041 4127 Title 4-Student Support \$ 1.0 certificated Salaries \$ 17,722 6 - Capital Outlay \$ 1.722 7 - Capital Education \$ 1.0 certificated Salaries \$ 16,546 6 - 6010 After School Learning&safehood Total \$ 16,546 6 - 6010 After School Learning&safehood Total \$ 10.0 certificated Salaries \$ 143,918 6 - 600 Special Education \$ 2 1.0 certificated Salaries \$ 143,918 7 - 612 Early Literacy Support Block \$ 1.0 certificated Salaries \$ 125,946 7 - 612 Early Literacy Support Block \$ 1.0 certificated Salaries \$ 19,318 7 - 612 Early Literacy Support Block \$ 1.0 certificated Salaries \$ 19,318 7 - 7 - 10 certificated Salaries \$ 1,154 8 - 10 certificated Salaries \$ 1,154 9 -							
3212 ESSER III 1 - Certificated Salaries 5 48,400 2 - Classified Salaries 5 39,506 3 - Benefits 5 9,041 3213 ESSER III Total 4 - Books & Supplies 5 7,036 6 - Capital Outlay 5 1,722 7 1,722				02.12.2502.11.11			
3213 ESSER III				3212 ESSER II Total	o Delicino		
2 - Classified Salaries \$ 39,506 3 - Benefits \$ 9,041 4127 Title 4-Student Support 4 - Books & Supplies \$ 1,722 6 - Capital Outlay \$ 1,722 7 - Capital Outlay \$ 1,722 8 - Classified Salaries \$ 16,546 8 - Capital Outlay \$ 1,722 9 - Classified Salaries \$ 143,918 9 - Classified Salaries \$ 143,918 9 - Classified Salaries \$ 1,9318 9 - Capital Capital Salaries \$ 1,9318 9 - Capital					1 - Certificated Salaries		
3- Benefits \$9,041				OZ TO EGGETY III			
1215 ESER III Total 4 - Books & Supplies 5 - 7,036							
4127 Title 4-Student Support 4 - Books & Supplies 5 1,722				2212 ESSED III Total	0 - Delicits		
4127 Title 4-Student Support Total 6010 After School Learning&safehood 5 - Other Services and Operating Expenditures \$ 1,722 6010 After School Learning&safehood 5 - Other Services and Operating Expenditures \$ 16,546 6010 After School Learning&safehood Total 6500 Special Education 1 - Certificated Salaries \$ 143,918 2 - Classified Salaries \$ 80,849 3 - Benefits \$ 125,986 5000 Special Education Total 1 - Certificated Salaries \$ 350,783 7812 Early Literacy Support Block 1 - Certificated Salaries \$ 19,318 3 - Benefits \$ 22,7109 4 - Books & Supplies \$ 1,154 7 - Other Outgo \$ 3,819 7812 Early Literacy Support Block Total \$ 94,321 9011 Donations 4 - Books & Supplies \$ 94,321 9011 Donations 4 - Books & Supplies \$ 94,321 9011 Donations 5 - Certificated Salaries \$ 44,104 90334 Measure G, Parcel Tax 1 - Certificated Salaries \$ 44,104 3 - Benefits \$ 68,761 4 - Books & Supplies \$ 5 68,761 9034 Measure G, Parcel Tax Total \$ 96,8761 4 - Books & Supplies \$ 5 68,761 9034 Measure G, Parcel Tax Total \$ 196,860 9034 Measure	•				4 Pooks & Supplies	•	•
4127 Title 4-Student Support Total 5 1,722			4127 Title 4-Student Support			1,122	
6010 After School Learning&safehood 5 - Other Services and Operating Expenditures 16,546				4427 Title 4 Student Support Total	0 - Capital Outlay		4 722
6010 After School Learning&safehood Total 1 - Certificated Salaries 5 143,918 6500 Special Education 1 - Certificated Salaries 5 143,918 2 - Classified Salaries 5 125,986 6500 Special Education Total 5 350,753 7812 Early Literacy Support Block 1 - Certificated Salaries 5 350,753 7812 Early Literacy Support Block 1 - Certificated Salaries 5 19,318 8 - Classified Salaries 5 19,318 9 - Benefits 5 27,109 4 - Books & Supplies 5 1,154 7 - Other Outgo 5 38,109 7812 Early Literacy Support Block Total 9011 Donations 4 - Books & Supplies 5 - 4,154 9011 Donations Total 5 9334 Measure G, Parcel Tax 1 - Certificated Salaries 5 34,104 9 - Books & Supplies 5 5 5 9334 Measure G, Parcel Tax Total 7 - Books & Supplies 5 5 7425 Expanded Learning Opp Prop8 2 - Classified Salaries 5 46,596 7425 Expanded Learning Opp Prop8 Total 5 5 7425 Expanded Learning Opp Prop8 Total 5 5 9326 After School Educ & Safety 1 - Certificated Salaries 5 2,464 9326 After School Educ & Safety 1 - Certificated Salaries 5 2,464 9326 After School Educ & Safety 1 - Certificated Salaries 5 2,464 9326 After School Educ & Safety 1 - Certificated Salaries 5 2,464 9326 After School Educ & Safety 1 - Certificated Salaries 5 2,464 9326 After School Educ & Safety 1 - Certificated Salaries 5 2,464 9326 After School Educ & Safety 1 - Certificated Salaries 5 2,464 9326 After School Educ & Safety 1 - Certificated Salaries 5 2,464 9326 After School Educ & Safety 1 - Certificated Salaries 5 2,464 9326 After School Educ & Safety 1 - Certificated Salaries 5 2,464 9327 After School Educ & Safety 1 - Certificated Salaries 5 2,464 9328 After School Educ & Safety 1 - Certificated Salaries 5 2,464 9329 After School Educ & Safety 1 - Certificated Salaries 5 2,464 9320 After School Educ & Safety 1 - Certificated Salaries 5 2,464 9320 After Schoo					F. Other Consises and Occuption Francistics		
6500 Special Education				y y			
2 - Classified Salaries \$ 80,849 3 - Benefits \$ 125,0753 6500 Special Education Total \$ 350,753 7812 Early Literacy Support Block 1 - Certificated Salaries \$ 42,922 2 - Classified Salaries \$ 19,318 3 - Benefits \$ 27,109 4 - Books & Supplies \$ 1,154 7 - Other Outgo \$ 3,819 7812 Early Literacy Support Block Total \$ 94,321 9011 Donations 4 - Books & Supplies \$ 94,321 9011 Donations Total \$ 9334 Measure G, Parcel Tax 1 - Certificated Salaries \$ 83,990 2 - Classified Salaries \$ 44,104 3 - Benefits \$ 68,761 4 - Books & Supplies \$ 5 5							
Separate				6500 Special Education			
7812 Early Literacy Support Block					3 - Benefits		
2 - Classified Salaries 19,318 3 - Benefits 5 - 27,109 4 - Books & Supplies 5 - 1,154 7 - Other Outgo 5 - 3,819 9011 Donations 4 - Books & Supplies 5 - 3,819 9011 Donations Total 9 - 2 - Classified Salaries 5 - 3,890 2 - Classified Salaries 5 - 3,890 2 - Classified Salaries 5 - 3,890 3 - Benefits 5 - 3,990 3 - Benefits 5 - 3,9						т	
3 - Benefits \$ 27,109 4 - Books & Supplies \$ 1,154 7 - Other Outgo \$ 3,819 7 - Other Outgo \$ 3,819 9011 Donations 4 - Books & Supplies \$ - 9011 Donations 9011 Donations Total 1 - Certificated Salaries \$ 83,990 2 - Classified Salaries \$ 44,104 3 - Benefits \$ 68,761 4 - Books & Supplies \$ 5 9334 Measure G, Parcel Tax Total \$ 196,860 7425 Expanded Learning Opp Prop98 2 - Classified Salaries \$ 116,605 3 - Benefits \$ 116,605 5 - Classified Salaries \$ 116,605 3 - Benefits \$ 116,605 3 - Benefits \$ 116,605 5 - Other Services and Operating Expenditures \$ 543 5 - Other Services and Operating Expenditures \$ 108,633 5 - Other Services and				7812 Early Literacy Support Block			
4 - Books & Supplies 1,154 7 - Other Outgo \$ 3,819 7812 Early Literacy Support Block Total 9011 Donations 4 - Books & Supplies \$ 94,321 9011 Donations Total \$ 9334 Measure G, Parcel Tax 1 - Certificated Salaries \$ 83,990 2 - Classified Salaries \$ 44,104 2 - Books & Supplies \$ 5 5 5 5 5 5 5 5 5							-,
7 - Other Outgo 3,819 7812 Early Literacy Support Block Total 9011 Donations 4 - Books & Supplies 5 - 9011 Donations Total 9334 Measure G, Parcel Tax 1 - Certificated Salaries 83,990 2 - Classified Salaries \$44,104 3 - Benefits \$68,761 4 - Books & Supplies \$68,761 4 - Books & Supplies \$196,860 7425 Expanded Learning Opp Prop98 2 - Classified Salaries \$46,596 3 - Benefits \$11,605 7425 Expanded Learning Opp Prop98 3 - Classified Salaries \$58,201 3226 After School Educ & Safety 3 - Benefits \$543 5 - Other Services and Operating Expenditures \$108,633 \$56333 \$5633 \$5633 \$5633 \$5633 \$5633 \$5633 \$5633 \$5633 \$5633 \$5633 \$5633							
7812 Early Literacy Support Block Total \$ 94,321 9011 Donations 4 - Books & Supplies \$ - 9011 Donations Total 1 - Certificated Salaries \$ 83,990 9334 Measure G, Parcel Tax 1 - Certificated Salaries \$ 44,104 3 - Benefits \$ 68,761 4 - Books & Supplies \$ 56,860 7425 Expanded Learning Opp Prop98 2 - Classified Salaries \$ 196,860 7425 Expanded Learning Opp Prop98 2 - Classified Salaries \$ 46,596 3 - Benefits \$ 11,605 7425 Expanded Learning Opp Prop98 Total \$ 58,201 3226 After School Educ & Safety 1 - Certificated Salaries \$ 2,464 3 - Benefits \$ 543 5 - Other Services and Operating Expenditures \$ 108,633							
9011 Donations					7 - Other Outgo		
9011 Donations Total 9334 Measure G, Parcel Tax						•	
9334 Measure G, Parcel Tax					4 - Books & Supplies		-
2 - Classified Salaries \$ 44,104 3 - Benefits \$ 68,761 4 - Books & Supplies \$ 55 9334 Measure G, Parcel Tax Total \$ 196,860 7425 Expanded Learning Opp Prop98 2 - Classified Salaries \$ 46,596 3 - Benefits \$ 11,605 7425 Expanded Learning Opp Prop98 Total \$ 58,201 3226 After School Educ & Safety 1 - Certificated Salaries \$ 2,464 3 - Benefits \$ 54,301 5 - Other Services and Operating Expenditures \$ 108,633							-
3 - Benefits				9334 Measure G, Parcel Tax			,
4 - Books & Supplies 5 5							,
9334 Measure G, Parcel Tax Total \$ 196,860 7425 Expanded Learning Opp Prop98 2 - Classified Salaries \$ 46,596 3 - Benefits \$ 11,605 7425 Expanded Learning Opp Prop98 Total \$ 58,201 3226 After School Educ & Safety 1 - Certificated Salaries \$ 2,464 3 - Benefits \$ 543 5 - Other Services and Operating Expenditures \$ 108,633							
7425 Expanded Learning Opp Prop98 2 - Classified Salaries \$ 46,596 3 - Benefits \$ 11,605 7425 Expanded Learning Opp Prop98 Total \$ 58,201 3226 After School Educ & Safety 1 - Certificated Salaries \$ 543 3 - Benefits \$ 543 5 - Other Services and Operating Expenditures \$ 108,633					4 - Books & Supplies		5
3 - Benefits \$ 11,605 7425 Expanded Learning Opp Prop98 Total \$ 58,201 3226 After School Educ & Safety 1 - Certificated Salaries 5 - Benefits 5 - Other Services and Operating Expenditures 5 108,633						\$	196,860
3 - Benefits \$ 11,605 7425 Expanded Learning Opp Prop98 Total \$ 58,201 3226 After School Educ & Safety 1 - Certificated Salaries 5 - Benefits 5 - Other Services and Operating Expenditures 5 108,633				7425 Expanded Learning Opp Prop98	2 - Classified Salaries	\$	46,596
3226 After School Educ & Safety 1 - Certificated Salaries \$ 2,464 3 - Benefits \$ 543 5 - Other Services and Operating Expenditures \$ 108,633					3 - Benefits	\$	11,605
3226 After School Educ & Safety 1 - Certificated Salaries \$ 2,464 3 - Benefits \$ 543 5 - Other Services and Operating Expenditures \$ 108,633				7425 Expanded Learning Opp Prop98 Tot	tal	\$	58,201
3 - Benefits \$ 543 5 - Other Services and Operating Expenditures \$ 108,633						\$	
5 - Other Services and Operating Expenditures \$ 108,633				· ·	3 - Benefits	\$	
				3226 After School Educ & Safety Total		\$	111,641

Sum of Expenditure Fund	Site Type	Site Code	Resource Code	Classification	Total	
01 General Fund	Elementary School	138 Markham Total	1.0000100 0000	Classification	\$	2,859,744
	Elementary concer	142 Joaquin Miller	0000 General Purpose-unrestricted	1 - Certificated Salaries	\$	1,287,692
		1 12 osaqaiii iiiiisi	occo contrain alposo ambounciou	2 - Classified Salaries	\$	90,703
				3 - Benefits	\$	605,059
				4 - Books & Supplies	\$	4.681
				5 - Other Services and Operating Expenditures	\$	6,693
			0000 General Purpose-unrestricted Total	0 - Other Oct vices and Operating Experialtares	\$	1,994,827
			0002 Unrestricted Supplemental	1 - Certificated Salaries	\$	64,816
			0002 Officstricted Supplemental	2 - Classified Salaries	\$	8,641
				3 - Benefits	\$	31,469
				4 - Books & Supplies	\$	5,073
					\$	3,250
			0000 Here at all at all Occupations and all Table	5 - Other Services and Operating Expenditures		
			0002 Unrestricted Supplemental Total		\$	113,248
			3212 ESSER II	1 - Certificated Salaries	\$	60,551
				2 - Classified Salaries	\$	11,921
			3 - Benefits	\$	12,117	
		3212 ESSER II Total		\$	84,588	
			3213 ESSER III	1 - Certificated Salaries	\$	60,193
				2 - Classified Salaries	\$	42,514
				3 - Benefits	\$	11,250
			3213 ESSER III Total		\$	113,957
			3310 Se-idea Basic Grant Pl94-142	2 - Classified Salaries	\$	211,721
				3 - Benefits	\$	103,850
			3310 Se-idea Basic Grant Pl94-142 Total		\$	315,571
			6500 Special Education	1 - Certificated Salaries	\$	176,693
			· ·	3 - Benefits	\$	82,372
			6500 Special Education Total		\$	259,065
			7510 Low Performing Grant	1 - Certificated Salaries	\$	447
			TOTO ZON T ONOTHING OF ALL	3 - Benefits	\$	25
			7510 Low Performing Grant Total	_ Bollonia	\$	472
			9011 Donations	4 - Books & Supplies	\$	318
			9011 Donations Total	4 - Books & Capplies	\$	318
			9334 Measure G, Parcel Tax	1 - Certificated Salaries	\$	239.125
			9334 Measure G, Farcer Tax	3 - Benefits	\$	95,681
			0224 Manager C. Barrad Tay Tatal	3 - Derients	\$ \$	
			9334 Measure G, Parcel Tax Total	1 Cartificated Calarias		334,805
			9337 PTA LOCAL SCHOOLS	1 - Certificated Salaries	\$	17,426
				3 - Benefits	\$	10,126
				4 - Books & Supplies	\$	2,246
			9337 PTA LOCAL SCHOOLS Total		\$	29,798
			7425 Expanded Learning Opp Prop98	5 - Other Services and Operating Expenditures	\$	50,665
			7425 Expanded Learning Opp Prop98 Tot	al	\$	50,665
		142 Joaquin Miller Total			\$	3,297,315
		143 Montclair	0000 General Purpose-unrestricted	1 - Certificated Salaries	\$	1,889,438
				2 - Classified Salaries	\$	85,230
				3 - Benefits	\$	941,513
				4 - Books & Supplies	\$	11,226
				5 - Other Services and Operating Expenditures	\$	10,962
			0000 General Purpose-unrestricted Total		\$	2,938,369
			0002 Unrestricted Supplemental	1 - Certificated Salaries	\$	44,703
				3 - Benefits	\$	22,045
				4 - Books & Supplies	\$,
				5 - Other Services and Operating Expenditures	\$	_

Sum of Expenditure Fund	Site Type	Site Code	Resource Code	Classification	Total	
1 General Fund	Elementary School	143 Montclair	0002 Unrestricted Supplemental Total		\$	66,748
			3212 ESSER II	1 - Certificated Salaries	\$	113,018
				2 - Classified Salaries	\$	25,102
				3 - Benefits	\$	55,79
			3212 ESSER II Total		\$	193,912
			3213 ESSER III	1 - Certificated Salaries	\$	77,400
			02.0 2002.V.III	2 - Classified Salaries	\$	28,19
				3 - Benefits	\$	11.996
			3213 ESSER III Total	o Bolloliko	\$	117,588
			6500 Special Education	1 - Certificated Salaries	\$	258,62
			0000 opecial Education	2 - Classified Salaries	\$	164,96
				3 - Benefits	\$	220,00
			6500 Special Education Total	3 - Delielits	\$	643,592
			9334 Measure G, Parcel Tax	1 - Certificated Salaries	\$	218,266
			9334 Measure G, Faicer Tax	3 - Benefits	\$	88,446
			9334 Measure G, Parcel Tax Total	3 - Derients	\$ \$	
			9334 Measure G, Parcel Tax Total 9337 PTA LOCAL SCHOOLS	1 - Certificated Salaries	\$	306,71
			9337 PTA LUCAL SCHOOLS		\$	00.00
			2 - Classified Salaries 3 - Benefits	\$	63,00	
				·		54,292
				4 - Books & Supplies	\$	44= 004
			9337 PTA LOCAL SCHOOLS Total	0.01.15.10.1.1	\$	117,298
			7425 Expanded Learning Opp Prop98	2 - Classified Salaries	\$	7,269
				3 - Benefits	\$	2,923
			7425 Expanded Learning Opp Prop98 Total		\$	10,192
		143 Montclair Total			\$	4,394,410
		144 Parker	0000 General Purpose-unrestricted	1 - Certificated Salaries	\$	726,247
				2 - Classified Salaries	\$	100,677
				3 - Benefits	\$	300,754
			4 - Books & Supplies	\$	7,249	
				5 - Other Services and Operating Expenditures	\$	1,097
			0000 General Purpose-unrestricted Total		\$	1,136,024
			0002 Unrestricted Supplemental	1 - Certificated Salaries	\$	121,840
				2 - Classified Salaries	\$	18,638
				3 - Benefits	\$	43,237
				4 - Books & Supplies	\$	
			0002 Unrestricted Supplemental Total		\$	183,715
			0003 Unrestricted Concentration	1 - Certificated Salaries	\$	25,058
				3 - Benefits	\$	8,118
				4 - Books & Supplies	\$	
				5 - Other Services and Operating Expenditures	\$	
			0003 Unrestricted Concentration Total	o care corresponding Exponential of	\$	33,17
			3010 Title I-Basic Grant Low Income	1 - Certificated Salaries	\$	74,211
			00 TO THE T BUSIC CIAIN ESW INCOME	2 - Classified Salaries	\$	1,35
				3 - Benefits	\$	17,853
				4 - Books & Supplies	\$	5,625
				5 - Other Services and Operating Expenditures	\$	3,805
			3010 Title I-Basic Grant Low Income Total		φ \$	102,84
					•	
			3212 ESSER II	1 - Certificated Salaries	\$	141,635
				2 - Classified Salaries	\$	23,878
				3 - Benefits	\$	80,086
			3212 ESSER II Total		\$	245,600
			3213 ESSER III	1 - Certificated Salaries	\$	46,307

Sum of Expenditure						
Fund	Site Type	Site Code	Resource Code	Classification	Total	
	Elementary School	144 Parker	3213 ESSER III	2 - Classified Salaries	\$	31,889
				3 - Benefits	\$	7,215
			3213 ESSER III Total		\$	85,411
			3310 Se-idea Basic Grant Pl94-142	2 - Classified Salaries	\$	65,592
				3 - Benefits	\$	55,821
			3310 Se-idea Basic Grant Pl94-142 Total		\$	121,413
			4127 Title 4-Student Support	1 - Certificated Salaries	\$	2,467
				3 - Benefits	\$	793
				4 - Books & Supplies	\$	-
				5 - Other Services and Operating Expenditures	\$	-
			4127 Title 4-Student Support Total		\$	3,261
			6010 After School Learning&safehood	5 - Other Services and Operating Expenditures	\$	64,012
			6010 After School Learning&safehood To	tal	\$	64,012
			6500 Special Education	1 - Certificated Salaries	\$	109,985
			· ·	2 - Classified Salaries	\$	-
				3 - Benefits	\$	41,860
			6500 Special Education Total		\$	151,845
			7812 Early Literacy Support Block	1 - Certificated Salaries	\$	30,517
				2 - Classified Salaries	\$	11,403
			3 - Benefits	\$	17,550	
			4 - Books & Supplies	\$	-	
				5 - Other Services and Operating Expenditures	\$	_
			7 - Other Outgo	\$	2,510	
		7812 Early Literacy Support Block Total	_ / Culoi Cuigo	\$	61,980	
		9011 Donations	4 - Books & Supplies	\$	01,500	
			9011 Donations Total	_ + Books & supplies	\$	
			9283 Salesforce.org	1 - Certificated Salaries	\$	46,258
			5200 Galcsloide.org	3 - Benefits	\$	15,027
				4 - Books & Supplies	\$	10,021
			9283 Salesforce.org Total	4 - Books & Supplies	φ \$	61,285
			9332 Measure G1 Parcel Tx	4 - Books & Supplies	\$	01,200
			9332 Weasure GT Parcer 1X	5 - Other Services and Operating Expenditures	\$	33,500
			9332 Measure G1 Parcel Tx Total	3 - Other Services and Operating Expericitures		
			9334 Measure G. Parcel Tax	1 - Certificated Salaries	\$ \$	33,500 80,547
			9554 Measure G, Parcer Tax	2 - Classified Salaries	\$	
					φ \$	26,272
				3 - Benefits	\$	34,531
				4 - Books & Supplies		- 04 000
				5 - Other Services and Operating Expenditures	\$	21,000
				6 - Capital Outlay	\$	-
			9334 Measure G, Parcel Tax Total	4 0 115 4 10 1 1	\$	162,350
			7425 Expanded Learning Opp Prop98	1 - Certificated Salaries	\$	4,667
				2 - Classified Salaries	\$	68,788
				3 - Benefits	\$	21,405
				5 - Other Services and Operating Expenditures	\$	35,000
			7425 Expanded Learning Opp Prop98 To		\$	129,861
			3226 After School Educ & Safety	1 - Certificated Salaries	\$	972
				3 - Benefits	\$	214
				5 - Other Services and Operating Expenditures	\$	113,277
			3226 After School Educ & Safety Total		\$	114,463
		144 Parker Total			\$	2,690,740
		145 Peralta	0000 General Purpose-unrestricted	1 - Certificated Salaries	\$	1,201,292
				2 - Classified Salaries	\$	82,261

Sum of Expenditure Fund	Site Type	Site Code	Resource Code	Classification	Total	
01 General Fund	Elementary School	145 Peralta	0000 General Purpose-unrestricted	3 - Benefits	\$	643,937
	Liementary School	140 i ciaita	0000 General i dipose-dillestificted	4 - Books & Supplies	\$	10,185
				5 - Other Services and Operating Expenditures	\$	2,246
			0000 General Purpose-unrestricted Total	5 - Other Services and Operating Experiolities	\$	1,939,921
			0002 Unrestricted Supplemental	1 - Certificated Salaries	\$	6,551
			0002 Offiestricted Supplemental	2 - Classified Salaries	\$	7,913
				3 - Benefits	\$	9,804
				4 - Books & Supplies	\$	9,504
				5 - Other Services and Operating Expenditures	\$	20,000
			0000 Hamselminted Commission and Total	5 - Other Services and Operating Expenditures	\$ \$	
			0002 Unrestricted Supplemental Total	1 - Certificated Salaries	Ψ	53,842
			3212 ESSER II		\$	45,073
				3 - Benefits	\$	17,306
				5 - Other Services and Operating Expenditures	\$	23,314
			3212 ESSER II Total		\$	85,692
			3213 ESSER III	1 - Certificated Salaries	\$	48,566
				2 - Classified Salaries	\$	14,841
				3 - Benefits	\$	5,847
			3213 ESSER III Total		\$	69,254
			3310 Se-idea Basic Grant Pl94-142	2 - Classified Salaries	\$	28,079
				3 - Benefits	\$	18,544
			3310 Se-idea Basic Grant Pl94-142 Total		\$	46,623
			6010 After School Learning&safehood	5 - Other Services and Operating Expenditures	\$	-
			6010 After School Learning&safehood To	tal	\$	
			6500 Special Education	1 - Certificated Salaries	\$	58,567
				2 - Classified Salaries	\$	24,034
			3 - Benefits	\$	62,957	
			6500 Special Education Total		\$	145,557
			9011 Donations	4 - Books & Supplies	\$	-
			9011 Donations Total	•	\$	
			9334 Measure G, Parcel Tax	1 - Certificated Salaries	\$	45,855
				3 - Benefits	\$	32,821
			9334 Measure G, Parcel Tax Total		\$	78,676
			9337 PTA LOCAL SCHOOLS	1 - Certificated Salaries	\$	47,943
				3 - Benefits	\$	19,255
				4 - Books & Supplies	\$.0,200
			9337 PTA LOCAL SCHOOLS Total	. 255.15 & Ouppiloo	\$	67.198
			7425 Expanded Learning Opp Prop98	2 - Classified Salaries	\$	07,130
			7-120 Expanded Learning Opp 1 10p30	3 - Benefits	\$	
				5 - Other Services and Operating Expenditures	\$	30,000
			7425 Expanded Learning Opp Prop98 Total		¢	30,000
			3226 After School Educ & Safety	5 - Other Services and Operating Expenditures	\$	92.441
				5 - Other Services and Operating Expericitures	\$ \$	92,441
		145 Derette Tetal	3226 After School Educ & Safety Total		\$	
		145 Peralta Total	0000 Camanal Dumana umanati stad	4. Continue Colonia	\$	2,609,203
		146 Piedmont Avenue	0000 General Purpose-unrestricted	1 - Certificated Salaries	- 7	955,665
				2 - Classified Salaries	\$	61,435
				3 - Benefits	\$	494,381
				4 - Books & Supplies	\$	14,844
				5 - Other Services and Operating Expenditures	\$	2,056
			0000 General Purpose-unrestricted Total		\$	1,528,381
			0002 Unrestricted Supplemental	1 - Certificated Salaries	\$	68,268
				3 - Benefits	\$	32,471
				4 - Books & Supplies	\$	1,734

Sum of Expenditure Fund	Site Type	Site Code	Resource Code	Classification	Total	
-und 01 General Fund	Elementary School	146 Piedmont Avenue	0002 Unrestricted Supplemental	5 - Other Services and Operating Expenditures	\$	58,061
	Elementary School	140 Fledifiont Avenue	0002 Unrestricted Supplemental Total	5 - Other Services and Operating Experiutures	\$	160,534
			3010 Title I-Basic Grant Low Income	1 - Certificated Salaries	\$	58,304
			3010 Title I-basic Grant Low income	3 - Benefits	\$	29,632
				4 - Books & Supplies	\$	700
				5 - Other Services and Operating Expenditures	\$	3.137
			2040 Title I Besis Creat I am Income Tate			-,-
			3010 Title I-Basic Grant Low Income Tota 3212 ESSER II	1 - Certificated Salaries	\$ \$	91,773
			3212 ESSER II	2 - Classified Salaries		165,073
					\$ \$	44,021
			0040 F00FD II T-4-I	3 - Benefits		
			3212 ESSER II Total	4. Ocalificated October	\$	209,094
			3213 ESSER III	1 - Certificated Salaries	\$	53,271
				2 - Classified Salaries	\$	17,392
				_3 - Benefits	\$	6,982
			3213 ESSER III Total		\$	77,645
			3310 Se-idea Basic Grant Pl94-142	2 - Classified Salaries	\$	19,729
			3 - Benefits	\$	18,621	
			3310 Se-idea Basic Grant Pl94-142 Total		\$	38,350
			4127 Title 4-Student Support	4 - Books & Supplies	\$	5,245
		4127 Title 4-Student Support Total		\$	5,245	
			6010 After School Learning&safehood	5 - Other Services and Operating Expenditures	\$	16,256
			6010 After School Learning&safehood To		\$	16,256
			6500 Special Education	1 - Certificated Salaries	\$	264,078
				2 - Classified Salaries	\$	237,116
				3 - Benefits	\$	273,797
			6500 Special Education Total		\$	774,992
			9011 Donations	4 - Books & Supplies	\$	-
			9011 Donations Total		\$	-
			9334 Measure G, Parcel Tax	1 - Certificated Salaries	\$	153,847
				3 - Benefits	\$	69,963
			9334 Measure G, Parcel Tax Total		\$	223,811
			7425 Expanded Learning Opp Prop98	2 - Classified Salaries	\$	57,600
				3 - Benefits	\$	24,079
				5 - Other Services and Operating Expenditures	\$	- 1,010
			7425 Expanded Learning Opp Prop98 Tot		\$	81,679
			3226 After School Educ & Safety	1 - Certificated Salaries	\$	2.464
				3 - Benefits	\$	543
				4 - Books & Supplies	\$	10,888
				5 - Other Services and Operating Expenditures	\$	101,560
			3226 After School Educ & Safety Total	Other dervices and Operating Expenditures	\$	115,455
		146 Piedmont Avenue Total	OZZO AILEI OCIIOOI LUUC & Galety Total		\$	3,323,213
		148 Redwood Heights	0000 General Purpose-unrestricted	1 - Certificated Salaries	\$	1,091,119
		140 Neuwood Fielgrits	0000 General Fulpose-unlestricted	2 - Classified Salaries	\$	64,692
				2 - Classified Salaries 3 - Benefits	\$	505,022
				4 - Books & Supplies	\$	9,507
			0000 0 D	5 - Other Services and Operating Expenditures	\$	2,669
			0000 General Purpose-unrestricted Total	4 0 115 4 10 1 1	\$	1,673,010
			0002 Unrestricted Supplemental	1 - Certificated Salaries	\$	48,838
				3 - Benefits	\$	14,901
				4 - Books & Supplies	\$	935
			0002 Unrestricted Supplemental Total		\$	64,674
			3212 ESSER II	1 - Certificated Salaries	\$	79,488

Sum of Expenditure Fund	Site Type	Site Code	Resource Code	Classification	Total	
01 General Fund	Elementary School	148 Redwood Heights	3212 ESSER II	3 - Benefits	\$	15,560
	Elementary School	146 Redwood Heights	3212 ESSER II Total	3 - Deficitio	\$	95.048
			3213 ESSER III	1 - Certificated Salaries	\$	55,115
			3213 EGGER III	2 - Classified Salaries	\$	29,686
				3 - Benefits	\$	9.568
			3213 ESSER III Total	0 - Belielle	\$	94,369
			3310 Se-idea Basic Grant Pl94-142	2 - Classified Salaries	\$	94,275
			COTO CO IGGO BUSIO CIUIRT IOT 142	3 - Benefits	\$	94,762
			3310 Se-idea Basic Grant Pl94-142 Total	_ C Bellelle	\$	189.037
			6500 Special Education	1 - Certificated Salaries	\$	220,090
			cood openial Education	2 - Classified Salaries	\$	101,567
				3 - Benefits	\$	165,877
			6500 Special Education Total	3 - Deliellus	\$	487,534
			9011 Donations	4 - Books & Supplies	\$	407,334
			3011 Donations	5 - Other Services and Operating Expenditures	\$	20,000
			9011 Donations Total	0 - Out of vices and Operating Experiutures	φ \$	20,000
			9182 Rodgers Family Foundation	4 - Books & Supplies	\$	20,000
			9182 Rodgers Family Foundation Total	4 - Books & Supplies	φ \$	
			9334 Measure G. Parcel Tax	1 - Certificated Salaries	\$	136.012
			9554 Measure G, Parcer Tax	3 - Benefits	\$	61,861
			0224 Manaura C. Darrad Tay Total	3 - Deficition	φ \$	
			9334 Measure G, Parcel Tax Total 9337 PTA LOCAL SCHOOLS	1 - Certificated Salaries	\$	197,873 30,662
			9337 PTA LOCAL SCHOOLS	3 - Benefits	\$	11,077
						11,077
			0227 DTA LOCAL SCHOOLS Tatal	4 - Books & Supplies	\$ \$	44 720
			9337 PTA LOCAL SCHOOLS Total	1 - Certificated Salaries	3 \$	41,739 6,641
			7425 Expanded Learning Opp Prop98	2 - Classified Salaries	\$,
						79,141
		7/07 5	3 - Benefits	\$ \$	34,013	
		440 De desse dillectulate Textul	7425 Expanded Learning Opp Prop98 Total			119,795
		148 Redwood Heights Total	7405 5	0. D 64.		2,983,079
		149 Community United Elementary	7425 Expanded Learning Opp Prop98	3 - Benefits	\$	4,284
		440.0 ". 11 ". 151	7425 Expanded Learning Opp Prop98 Tot	al	\$	4,284
		149 Community United Elementary To		4 0 05 4 10 1	\$	4,284
		151 Sequoia	0000 General Purpose-unrestricted	1 - Certificated Salaries		1,512,508
				2 - Classified Salaries	\$	95,456
				3 - Benefits	\$	682,095
				4 - Books & Supplies	\$	21,165
				5 - Other Services and Operating Expenditures	\$	3,195
			0000 General Purpose-unrestricted Total			2,314,419
			0002 Unrestricted Supplemental	1 - Certificated Salaries	\$	70,667
				3 - Benefits	\$	23,348
			0002 Unrestricted Supplemental Total		\$	94,015
			3212 ESSER II	1 - Certificated Salaries	\$	64,198
				3 - Benefits	\$	25,614
			3212 ESSER II Total		\$	89,812
			3213 ESSER III	1 - Certificated Salaries	\$	64,366
				2 - Classified Salaries	\$	11,146
				3 - Benefits	\$	8,839
			3213 ESSER III Total		\$	84,351
			6010 After School Learning&safehood	4 - Books & Supplies	\$	505
				5 - Other Services and Operating Expenditures	\$	19,579
			6010 After School Learning&safehood To	tal	\$	20,084

um of Expenditure und	Site Type	Site Code	Resource Code	Classification	Total	
01 General Fund	Elementary School	151 Seguoia	6500 Special Education	1 - Certificated Salaries	\$	157,54
	Elomoniary Corloci	101 coquola	ooo oposial Eddodiish	2 - Classified Salaries	\$	102,67
				3 - Benefits	\$	162,57
			6500 Special Education Total	_ O Bononio	ŝ	422,7
			9011 Donations	4 - Books & Supplies	\$	722,7
			9011 Donations Total	4 - Books & Supplies	\$	
			9334 Measure G, Parcel Tax	1 - Certificated Salaries	\$	187,61
			9334 Measure O, Farcer Tax	3 - Benefits	\$	72,01
			9334 Measure G, Parcel Tax Total	3 - Dellellis	φ \$	259.62
			9337 PTA LOCAL SCHOOLS	1 - Certificated Salaries	 \$	5,93
			9337 PTA LUCAL SCHOOLS		э \$	
				3 - Benefits		2,32
				5 - Other Services and Operating Expenditures	\$	40,00
			9337 PTA LOCAL SCHOOLS Total		\$	48,24
			7425 Expanded Learning Opp Prop98	1 - Certificated Salaries	\$	55,09
				2 - Classified Salaries	\$	4,90
				_3 - Benefits	\$	13,54
			7425 Expanded Learning Opp Prop98 Tot	al	\$	73,54
			3226 After School Educ & Safety	4 - Books & Supplies	\$	
				5 - Other Services and Operating Expenditures	\$	110,67
			3226 After School Educ & Safety Total	<u> </u>	\$	110,67
		151 Sequoia Total			\$	3,517,56
		154 Madison Lower	0000 General Purpose-unrestricted	1 - Certificated Salaries	\$	761.13
		10 1 1114410011 201101	occo conciai i ai poso ai il occiou	2 - Classified Salaries	\$	87,07
				3 - Benefits	\$	354,21
				4 - Books & Supplies	\$	14,07
				5 - Other Services and Operating Expenditures	\$	1,78
			0000 0	5 - Other Services and Operating Expericitures		
			0000 General Purpose-unrestricted Total	4 0 115 4 10 1 1		1,218,28
			1 - Certificated Salaries	\$	110,46	
				2 - Classified Salaries	\$	29,92
				3 - Benefits	\$	52,72
				4 - Books & Supplies	\$	14,02
				5 - Other Services and Operating Expenditures	\$	2,60
			0002 Unrestricted Supplemental Total		\$	209,73
			0003 Unrestricted Concentration	1 - Certificated Salaries	\$	
				3 - Benefits	\$	
				4 - Books & Supplies	\$	3,60
				5 - Other Services and Operating Expenditures	\$	28,00
			0003 Unrestricted Concentration Total	_ · · · · · · · · · · · · · · · · · · ·	\$	31,60
			3010 Title I-Basic Grant Low Income	2 - Classified Salaries	\$	46,52
			30 TO THE I-DUSIC CHAIR LOW INCOME	3 - Benefits	\$	23.57
				4 - Books & Supplies	\$	7,37
				5 - Other Services and Operating Expenditures	\$	1,51
			0040 Title I Deede Owent I am Income Tata			4-
			3010 Title I-Basic Grant Low Income Tota		\$	77,47
			3212 ESSER II	1 - Certificated Salaries	\$	14,95
				2 - Classified Salaries	\$	16,24
				3 - Benefits	\$	13,07
			3212 ESSER II Total		\$	44,27
			3213 ESSER III	1 - Certificated Salaries	\$	35,12
				2 - Classified Salaries	\$	23,47
				3 - Benefits	\$	5,02
			3213 ESSER III Total		\$	63,63
			4127 Title 4-Student Support	4 - Books & Supplies	\$	00,00

Sum of Expenditure Fund	Site Type	Site Code	Resource Code	Classification	Total	
I General Fund	Elementary School	154 Madison Lower	4127 Title 4-Student Support Total		\$	
			6010 After School Learning&safehood	5 - Other Services and Operating Expenditures	\$	22,78
			6010 After School Learning&safehood Tot		\$	22,78
			6500 Special Education	1 - Certificated Salaries	\$	61,38
				2 - Classified Salaries	\$	54.17
				3 - Benefits	\$	61,15
			6500 Special Education Total	o Bollonia	¢	176,70
			9011 Donations	4 - Books & Supplies	\$	170,70
			9011 Donations Total	_ 4 - Воока & Оаррпеа	\$	
			9059 Philanthropic Ventures Fndn	4 - Books & Supplies	\$	
			9059 Philanthropic Ventures Fndn Total	4 - Dooks & Supplies	\$	
				4. Backs & Cumplies	\$	
			9197 Chyrn Grp - Prj Lead The Way	4 - Books & Supplies	Φ	
			9197 Chvrn Grp - Prj Lead The Way Total	4. Outlier to 1 Outlier	Þ	404.00
			9334 Measure G, Parcel Tax	1 - Certificated Salaries	\$	124,89
				2 - Classified Salaries	\$	E4.00
				3 - Benefits	\$	51,23
				4 - Books & Supplies	\$	26,41
				_6 - Capital Outlay	\$	9,99
			9334 Measure G, Parcel Tax Total		\$	212,54
			7425 Expanded Learning Opp Prop98	5 - Other Services and Operating Expenditures	\$	
			7425 Expanded Learning Opp Prop98 Total	al	\$	
			3226 After School Educ & Safety	1 - Certificated Salaries	\$	79
				3 - Benefits	\$	17
				4 - Books & Supplies	\$	1,80
			5 - Other Services and Operating Expenditures	\$	107,37	
			3226 After School Educ & Safety Total	, , ,	\$	110.15
		154 Madison Lower Total	Carried College and Grandly Folia		\$	2,167,20
		157 Thornhill	0000 General Purpose-unrestricted	1 - Certificated Salaries		1,232,88
		107 111011111111		2 - Classified Salaries	\$	70,92
				3 - Benefits	\$	591,69
				4 - Books & Supplies	\$	1,95
						1,95
				5 - Other Services and Operating Expenditures	\$	4 00= 44
			0000 General Purpose-unrestricted Total	0.01.15.10.1.1		1,897,448
			0002 Unrestricted Supplemental	2 - Classified Salaries	\$	
				4 - Books & Supplies	\$	44,847
			0002 Unrestricted Supplemental Total		\$	44,847
			3212 ESSER II	1 - Certificated Salaries	\$	99,11
				3 - Benefits	\$	35,94
			3212 ESSER II Total		\$	135,06
			3213 ESSER III	1 - Certificated Salaries	\$	59,35
				2 - Classified Salaries	\$	7,85
				3 - Benefits	\$	7,02
			3213 ESSER III Total		\$	74,23
			3310 Se-idea Basic Grant Pl94-142	2 - Classified Salaries	\$	27,87
			55 TO GO IGOU BUSIO GIGIN 1 104-142	3 - Benefits	\$	29,83
			3310 Se-idea Basic Grant Pl94-142 Total	O DONONIO	\$ \$	57,71
			6500 Special Education	1 - Certificated Salaries	\$	81.40
			0000 Special Education			- , -
				2 - Classified Salaries	\$	22,09
				3 - Benefits	\$	53,35
			6500 Special Education Total		\$	156,850
			7422 In-Person Instruction (IPI)	2 - Classified Salaries	\$	339
				3 - Benefits	\$	41

Sum of Expenditure						
Fund	Site Type	Site Code	Resource Code	Classification	Total	
01 General Fund	Elementary School	157 Thornhill	7422 In-Person Instruction (IPI) Total		\$	380
			9011 Donations	2 - Classified Salaries	\$	7,297
				3 - Benefits	\$	4,452
				4 - Books & Supplies	\$	22,835
				5 - Other Services and Operating Expenditures	\$	954
			9011 Donations Total		\$	35,537
			9334 Measure G, Parcel Tax	1 - Certificated Salaries	\$	153,247
				3 - Benefits	\$	73,314
			9334 Measure G, Parcel Tax Total		\$	226,561
			9337 PTA LOCAL SCHOOLS	1 - Certificated Salaries	\$	44,064
				3 - Benefits	\$	25,936
				4 - Books & Supplies	\$	2,901
			9337 PTA LOCAL SCHOOLS Total		\$	72,901
			7425 Expanded Learning Opp Prop98	2 - Classified Salaries	\$	8,125
			The second secon	3 - Benefits	\$	3,179
			7425 Expanded Learning Opp Prop98 To	<u> </u>	\$	11,304
		157 Thornhill Total	J		\$	2,712,842
		160 Lockwood Steam Academy	0000 General Purpose-unrestricted	1 - Certificated Salaries	\$	1,590,330
		100 Econmoda Cicam / Idadomy	occo conciai i ai poco ai il conicioa	2 - Classified Salaries	\$	110,552
				3 - Benefits	\$	728,779
				4 - Books & Supplies	\$	22,296
				5 - Other Services and Operating Expenditures	\$	6,037
			0000 General Purpose-unrestricted Total		\$	2,457,994
			0002 Unrestricted Supplemental	1 - Certificated Salaries	\$	258,357
			0002 Officationed Supplemental	2 - Classified Salaries	\$	33,183
				3 - Benefits	\$	141,536
•				4 - Books & Supplies	\$	141,000
				5 - Other Services and Operating Expenditures	\$	31,313
			0002 Unrestricted Supplemental Total	5 - Other Services and Operating Expericitures	\$	464,389
			0003 Unrestricted Concentration	1 - Certificated Salaries	\$	9,510
			0003 Officstricted Concentration	2 - Classified Salaries	\$	25,583
				3 - Benefits	\$	10,885
				4 - Books & Supplies	\$	21,116
				5 - Other Services and Operating Expenditures	\$	21,110
			0003 Unrestricted Concentration Total	5 - Other Services and Operating Expericitures		,
			0004 Central Concentration	1 - Certificated Salaries	\$ \$	88,594 141,957
			0004 Central Concentration	2 - Classified Salaries	\$	31,644
				2 - Classified Salaries 3 - Benefits	\$	75,212
			0004 Central Concentration Total	3 - Deriellis	\$ \$	
			0004 Central Concentration Total	1 Cartificated Calarias		248,813
			3010 Title I-Basic Grant Low Income	1 - Certificated Salaries 2 - Classified Salaries	\$ \$	64,671 73,491
						,
				3 - Benefits	\$	78,406
				4 - Books & Supplies	\$	999
			2040 Title I Decis Count I am less to Tata	5 - Other Services and Operating Expenditures	\$	19,475
			3010 Title I-Basic Grant Low Income Total		\$	237,043
			3180 School Improvement Grant Sig	1 - Certificated Salaries	\$	14,892
				2 - Classified Salaries	\$	21,698
				3 - Benefits	\$	6,375
				4 - Books & Supplies	\$	24,060
				5 - Other Services and Operating Expenditures	\$	315,054
				7 - Other Outgo	\$	6,342
			3180 School Improvement Grant Sig Total	l	\$	388,420

um of Expenditure und	Site Type	Site Code	Resource Code	Classification	Total	
01 General Fund	Elementary School	160 Lockwood Steam Academy	3212 ESSER II	1 - Certificated Salaries	\$	226,18
		,		2 - Classified Salaries	\$	44,44
				3 - Benefits	\$	103,5
			3212 ESSER II Total		\$	374,2
			3213 ESSER III	1 - Certificated Salaries	\$	108,9
				2 - Classified Salaries	\$	44,4
				3 - Benefits	\$	13,7
			3213 ESSER III Total		\$	167,1
			4127 Title 4-Student Support	1 - Certificated Salaries	\$	14,2
				2 - Classified Salaries	\$	1.7
				3 - Benefits	\$	3,4
				4 - Books & Supplies	\$	3.9
				5 - Other Services and Operating Expenditures	\$	0,0
			4127 Title 4-Student Support Total	5 - Other Oct vices and Operating Experiatores	\$	23,
			6010 After School Learning&safehood	5 - Other Services and Operating Expenditures	\$	1,8
			6010 After School Learning&safehood To		\$	1,
			6500 Special Education	1 - Certificated Salaries	\$	421,
			6500 Special Education	2 - Classified Salaries		
				2 - Classified Salaries 3 - Benefits	\$ \$	182, 312.
			6500 Special Education Total	3 - Derients	\$ \$	916,
			6500 Special Education Total	4. Cardifferent and Calarian		
			7812 Early Literacy Support Block	1 - Certificated Salaries	\$	209,
				3 - Benefits	\$	81,
				4 - Books & Supplies	\$	40
				7 - Other Outgo	\$	12,
			7812 Early Literacy Support Block Total		\$	303,
			9011 Donations	4 - Books & Supplies	\$	
		(9011 Donations Total		\$	
			9059 Philanthropic Ventures Fndn	4 - Books & Supplies	\$	
			9059 Philanthropic Ventures Fndn Total		\$	
			9334 Measure G, Parcel Tax	1 - Certificated Salaries	\$	130,
				2 - Classified Salaries	\$	27,
				3 - Benefits	\$	85,
				4 - Books & Supplies	\$	5,
			9334 Measure G, Parcel Tax Total		\$	248,
			7425 Expanded Learning Opp Prop98	2 - Classified Salaries	\$	63,
			,	3 - Benefits	\$	46,
			7425 Expanded Learning Opp Prop98 To	tal	\$	110,
			3226 After School Educ & Safety	1 - Certificated Salaries	\$	
			, and the second	3 - Benefits	\$	
				5 - Other Services and Operating Expenditures	\$	122,
			3226 After School Educ & Safety Total		\$	122,
		160 Lockwood Steam Academy Total				6,153,
		165 Acorn Woodland K-5	0000 General Purpose-unrestricted	1 - Certificated Salaries	\$	890.
			TTT TOTAL CALPSON ALLOSATORO	2 - Classified Salaries	\$	84,
				3 - Benefits	\$	438.
				4 - Books & Supplies	\$	4,00,
				5 - Other Services and Operating Expenditures	\$	4.
				6 - Capital Outlay	\$	11,
			0000 Canaral Burnaga unreatriated Tatal	u - Capitai Outlay		
			0000 General Purpose-unrestricted Total	4. Cardiffeedad Calaria	\$	1,433,
			0002 Unrestricted Supplemental	1 - Certificated Salaries	\$	116,
				2 - Classified Salaries	\$	12,
				3 - Benefits	\$	60,

um of Expenditure und	Site Type	Site Code	Resource Code	Classification	Total	
01 General Fund	Elementary School	165 Acorn Woodland K-5	0002 Unrestricted Supplemental	4 - Books & Supplies	\$	14,599
	,			5 - Other Services and Operating Expenditures	\$	20,654
			0002 Unrestricted Supplemental Total	<u> </u>	\$	224,934
			0003 Unrestricted Concentration	1 - Certificated Salaries	\$,
				3 - Benefits	\$	
				4 - Books & Supplies	\$	5,107
				5 - Other Services and Operating Expenditures	\$	33,810
			0003 Unrestricted Concentration Total		\$	38,917
			3010 Title I-Basic Grant Low Income	1 - Certificated Salaries	\$	26,334
				2 - Classified Salaries	\$	708
				3 - Benefits	\$	6,059
				4 - Books & Supplies	\$	- 0,000
				5 - Other Services and Operating Expenditures	\$	65,813
			3010 Title I-Basic Grant Low Income Total		\$	98,914
			3212 ESSER II	1 - Certificated Salaries	\$	42,151
			0212 E00EIV II	2 - Classified Salaries	\$	6,246
				3 - Benefits	\$	17,037
			3212 ESSER II Total	3 - Deliellis	\$	65,433
			3213 ESSER III	1 - Certificated Salaries	\$	47,936
				2 - Classified Salaries	\$	17,985
					\$	6,422
			3213 ESSER III Total	3 - Benefits		
				2 - Classified Salaries	\$	72,343
			3310 Se-idea Basic Grant Pl94-142		\$	17,986
				3 - Benefits	\$	7,724
		3310 Se-idea Basic Grant Pl94-142 Total		\$	25,711	
			4127 Title 4-Student Support	4 - Books & Supplies	\$	9,831
			4127 Title 4-Student Support Total		\$	9,831
			6010 After School Learning&safehood	5 - Other Services and Operating Expenditures	\$	41,025
			6010 After School Learning&safehood To		\$	41,025
			6500 Special Education	1 - Certificated Salaries	\$	290,629
				2 - Classified Salaries	\$	90,128
				3 - Benefits	\$	233,412
			6500 Special Education Total		\$	614,169
			9305 Educate 78 -asp.pri.prg.	4 - Books & Supplies	\$	-
			9305 Educate 78 -asp.pri.prg. Total		\$	-
			9334 Measure G, Parcel Tax	1 - Certificated Salaries	\$	52,731
				3 - Benefits	\$	21,170
			9334 Measure G, Parcel Tax Total		\$	73,901
			7425 Expanded Learning Opp Prop98	2 - Classified Salaries	\$	9,350
				3 - Benefits	\$	2,286
				5 - Other Services and Operating Expenditures	\$	135,000
			7425 Expanded Learning Opp Prop98 To	tal	\$	146,636
			3226 After School Educ & Safety	1 - Certificated Salaries	\$	1,018
			· ·	3 - Benefits	\$	225
				5 - Other Services and Operating Expenditures	\$	90.068
			3226 After School Educ & Safety Total		\$	91,311
		165 Acorn Woodland K-5 Total	5225 Aitor Concor Educ & Cultty Total		•	2,936,628
		166 Howard	0000 General Purpose-unrestricted	1 - Certificated Salaries	\$	2,330,020
		100 Howard	occo conciai i ai poso-unicatnoteu	2 - Classified Salaries	\$	
				2 - Classified Salaries 3 - Benefits	\$	
				4 - Books & Supplies	\$	
						-

Sum of Expenditure Fund	Site Type	Site Code	Resource Code	Classification	Total	
1 General Fund	Elementary School	166 Howard	0000 General Purpose-unrestricted Total		\$	
				1 - Certificated Salaries	\$	
				2 - Classified Salaries	\$	
				3 - Benefits	\$	
				4 - Books & Supplies	\$	
			0002 Unrestricted Supplemental Total	4 Books & cupplios	\$	
				2 - Classified Salaries	\$	
				3 - Benefits	\$	
				4 - Books & Supplies	\$	
			0003 Unrestricted Concentration Total	т - Воока и оприноз	¢	
				1 - Certificated Salaries	\$	
				2 - Classified Salaries	\$	
				3 - Benefits	\$	
					\$ \$	
		3010 Title I-Basic Grant Low Income Total	4 - Books & Supplies	φ		
				1 - Certificated Salaries	 \$	
					-	
				3 - Benefits	\$	
		3212 ESSER II Total		\$	40.00	
				1 - Certificated Salaries	\$	18,00
				2 - Classified Salaries	\$	8,46
				3 - Benefits	\$	2,16
			3213 ESSER III Total		\$	28,63
				2 - Classified Salaries	\$	
			3 - Benefits	\$		
		3310 Se-idea Basic Grant Pl94-142 Total		\$		
				4 - Books & Supplies	\$	
			4127 Title 4-Student Support Total		\$	
				5 - Other Services and Operating Expenditures	\$	
			6010 After School Learning&safehood Total	al	\$	
				1 - Certificated Salaries	\$	
				2 - Classified Salaries	\$	
				3 - Benefits	\$	
			6500 Special Education Total		\$	
			9025 Roses In Concrete MOU	1 - Certificated Salaries	\$	
				2 - Classified Salaries	\$	
				3 - Benefits	\$	
			9025 Roses In Concrete MOU Total		\$	
			9334 Measure G, Parcel Tax	1 - Certificated Salaries	\$	
				3 - Benefits	\$	
				4 - Books & Supplies	\$	
			9334 Measure G, Parcel Tax Total	11	\$	
		166 Howard Total			\$	28,63
		170 Hoover	0000 General Purpose-unrestricted	1 - Certificated Salaries	\$	761,87
				2 - Classified Salaries	\$	82,59
				3 - Benefits	\$	384,24
				4 - Books & Supplies	\$	11,98
				5 - Other Services and Operating Expenditures	\$	2,09
			0000 General Purpose-unrestricted Total	5 - Other Octavices and Operating Experiultures		1,242,79
				1 - Certificated Salaries		87,29
					\$	
				2 - Classified Salaries	\$	52,85
				3 - Benefits	\$	55,61
				4 - Books & Supplies	\$	8,432

um of Expenditure und	Site Type	Site Code	Resource Code	Classification	Total	
01 General Fund	Elementary School	170 Hoover	0002 Unrestricted Supplemental	5 - Other Services and Operating Expenditures	\$	16,21
			0002 Unrestricted Supplemental Total	- ' ' '	\$	220,40
			0003 Unrestricted Concentration	4 - Books & Supplies	\$	3,49
				5 - Other Services and Operating Expenditures	\$	35,00
			0003 Unrestricted Concentration Total	- · · · · ·	\$	38,49
			3010 Title I-Basic Grant Low Income	1 - Certificated Salaries	\$	45,99
				3 - Benefits	\$	19,29
				4 - Books & Supplies	\$	20.93
				5 - Other Services and Operating Expenditures	\$	12,59
			3010 Title I-Basic Grant Low Income Tota		\$	98,82
			3212 ESSER II	1 - Certificated Salaries	\$	146,20
				2 - Classified Salaries	\$	93
				3 - Benefits	\$	77,42
			3212 ESSER II Total	o Delicino	\$	224,56
			3213 ESSER III	1 - Certificated Salaries	\$	47,315
			02.0 2002. (111	2 - Classified Salaries	\$	30,110
				3 - Benefits	\$	6,852
			3213 ESSER III Total	0 - Deficitio	¢	84,27
			4124 T Iv 21st Century Com Learning	4 - Books & Supplies	\$	04,27
			4124 I IV 21st Century Com Learning	5 - Other Services and Operating Expenditures	\$	43,64
			4124 T Iv 21st Century Com Learning Total		¢ c	43,64
			4127 Title 4-Student Support	1 - Certificated Salaries	\$	3,850
			4127 Title 4-Student Support	3 - Benefits	φ \$	849
					\$ \$	2,310
			4407 Title 4 Charlent Commant Tatal	4 - Books & Supplies		
		4127 Title 4-Student Support Total	A Danka & Complian	\$ \$	7,009	
		6010 After School Learning&safehood	4 - Books & Supplies	\$	20.000	
			2040 Affice Och cell combined action of the cell To	5 - Other Services and Operating Expenditures		32,285
			6010 After School Learning&safehood To		\$	32,285
				1 - Certificated Salaries	\$	120,240
				2 - Classified Salaries	\$	127,271
				_3 - Benefits	\$	157,297
			6500 Special Education Total		\$	404,808
			7810 Other State	1 - Certificated Salaries	\$	
				3 - Benefits	\$	
				4 - Books & Supplies	\$	
			7810 Other State Total		\$	
			7812 Early Literacy Support Block	1 - Certificated Salaries	\$	87,955
				3 - Benefits	\$	38,016
				4 - Books & Supplies	\$	5,364
				5 - Other Services and Operating Expenditures	\$	5,379
				7 - Other Outgo	\$	5,769
			7812 Early Literacy Support Block Total		\$	142,483
			9011 Donations	4 - Books & Supplies	\$	
			9011 Donations Total		\$	
			9197 Chvrn Grp - Prj Lead The Way	4 - Books & Supplies	\$	625
				5 - Other Services and Operating Expenditures	\$	1,000
			9197 Chvrn Grp - Prj Lead The Way Total		\$	1,62
			9334 Measure G, Parcel Tax	1 - Certificated Salaries	\$	86,944
				2 - Classified Salaries	\$	22,624
				3 - Benefits	\$	35,669
				4 - Books & Supplies	\$	23,972
				5 - Other Services and Operating Expenditures	\$	22,500

Sum of Expenditure Fund	Site Type	Site Code	Resource Code	Classification	Total	
01 General Fund				Classification		404 700
U1 General Fund	Elementary School	170 Hoover	9334 Measure G, Parcel Tax Total 7425 Expanded Learning Opp Prop98	1 - Certificated Salaries	\$ \$	191,709 2,657
			7425 Expanded Learning Opp Prop96	2 - Classified Salaries	\$ \$	79,117
				3 - Benefits	\$	26,429
				4 - Books & Supplies	\$	2,998
				5 - Other Services and Operating Expenditures	\$	-
			7425 Expanded Learning Opp Prop98 To		\$	111,200
			3226 After School Educ & Safety	5 - Other Services and Operating Expenditures	\$	112,103
			3226 After School Educ & Safety Total		\$	112,103
		170 Hoover Total			\$	2,956,222
		172 Fred T Korematsu Discovery Ac	0000 General Purpose-unrestricted	1 - Certificated Salaries	\$	587,186
				2 - Classified Salaries	\$	75,499
				3 - Benefits	\$	307,904
				4 - Books & Supplies	\$	8,248
				5 - Other Services and Operating Expenditures	\$	2,892
			0000 General Purpose-unrestricted Total		\$	981,728
			0002 Unrestricted Supplemental	1 - Certificated Salaries	\$	24,529
				2 - Classified Salaries	\$	60,153
				3 - Benefits	\$	35.063
				4 - Books & Supplies	\$	15,125
				5 - Other Services and Operating Expenditures	\$	4,587
			0002 Unrestricted Supplemental Total	3 - Other Services and Operating Experiultures	\$	139,457
			0003 Unrestricted Supplemental Total	2 - Classified Salaries	\$	18,832
			0003 Unrestricted Concentration			
			3 - Benefits	\$	7,627	
			4 - Books & Supplies	\$	4	
			0003 Unrestricted Concentration Total		\$	26,462
			3010 Title I-Basic Grant Low Income	1 - Certificated Salaries	\$	24,529
				2 - Classified Salaries	\$	5,229
				3 - Benefits	\$	12,336
				4 - Books & Supplies	\$	1,231
				5 - Other Services and Operating Expenditures	\$	22,750
			3010 Title I-Basic Grant Low Income Total	I	\$	66,075
			3212 ESSER II	1 - Certificated Salaries	\$	32,297
				2 - Classified Salaries	\$	15,693
				3 - Benefits	\$	20,354
				5 - Other Services and Operating Expenditures	\$	
			3212 ESSER II Total		\$	68.343
			3213 ESSER III	1 - Certificated Salaries	\$	40,115
			OZ TO EGOLIT III	2 - Classified Salaries	\$	24,346
				3 - Benefits	\$	6,322
			3213 ESSER III Total	0 - Delicing	\$ \$	
				4 Pooks & Cumpling	т.	70,783
			4127 Title 4-Student Support	4 - Books & Supplies	\$	
				5 - Other Services and Operating Expenditures	\$	
			4127 Title 4-Student Support Total		\$	
			6010 After School Learning&safehood	5 - Other Services and Operating Expenditures	\$	17,911
			6010 After School Learning&safehood To		\$	17,911
			6500 Special Education	1 - Certificated Salaries	\$	177,673
				2 - Classified Salaries	\$	45,207
				3 - Benefits	\$	136,189
			6500 Special Education Total		\$	359.068
			9011 Donations	4 - Books & Supplies	\$	-
			9011 Donations Total	_ :		

Sum of Expenditure Fund	Site Type	Site Code	Resource Code	Classification	Total
01 General Fund	Elementary School	172 Fred T Korematsu Discovery Ac		4 - Books & Supplies	\$
	, 222.		9059 Philanthropic Ventures Fndn Total		\$
			9273 Light Awrds Grnt(intrepid)	5 - Other Services and Operating Expenditures	\$
			9273 Light Awrds Grnt(intrepid) Total		\$
			9334 Measure G, Parcel Tax	1 - Certificated Salaries	\$ 105,2
			, ,	2 - Classified Salaries	\$ 24,6
				3 - Benefits	\$ 60,5
				4 - Books & Supplies	\$
			9334 Measure G. Parcel Tax Total		\$ 190.3
			7425 Expanded Learning Opp Prop98	1 - Certificated Salaries	\$ 30,7
				3 - Benefits	\$ 10,1
			7425 Expanded Learning Opp Prop98 Total	-	\$ 40,9
			3226 After School Educ & Safety	1 - Certificated Salaries	\$ 2,1
				2 - Classified Salaries	\$ 8
				3 - Benefits	\$ 5
				5 - Other Services and Operating Expenditures	\$ 113,6
			3226 After School Educ & Safety Total		\$ 117,1
		172 Fred T Korematsu Discovery Ac T			\$ 2,078,2
		175 Manzanita Seed	0000 General Purpose-unrestricted	1 - Certificated Salaries	\$ 1,322,0
		Tro manzama sosa	cooc conorar i arposo armosarotoa	2 - Classified Salaries	\$ 128,0
				3 - Benefits	\$ 610,9
				4 - Books & Supplies	\$ 9,4
				5 - Other Services and Operating Expenditures	\$ 1,9
			0000 General Purpose-unrestricted Total		\$ 2,072,5
			0002 Unrestricted Supplemental	1 - Certificated Salaries	\$ 100,4
				2 - Classified Salaries	\$ 42,0
				3 - Benefits	\$ 53,4
				4 - Books & Supplies	\$
			5 - Other Services and Operating Expenditures	\$ 27.8	
			0002 Unrestricted Supplemental Total	o care correct and operating Experience	\$ 223,7
			3010 Title I-Basic Grant Low Income	1 - Certificated Salaries	\$
			30 TO THIC I-Dasic Grant Low Income	2 - Classified Salaries	\$ 54,6
				3 - Benefits	\$ 12.3
				4 - Books & Supplies	\$
			3010 Title I-Basic Grant Low Income Total		\$ 67,0
			3212 ESSER II	1 - Certificated Salaries	\$ 45.5
			02.12.2002.11.11	2 - Classified Salaries	\$ 1,4
				3 - Benefits	\$ 10,0
			3212 ESSER II Total	o Bononto	\$ 56.9
			3213 ESSER III	1 - Certificated Salaries	\$ 60,2
			OZ TO EGGETY III	2 - Classified Salaries	\$ 31,5
				3 - Benefits	\$ 8,5
			3213 ESSER III Total	_ Bollonia	\$ 100,3
			6010 After School Learning&safehood	5 - Other Services and Operating Expenditures	\$ 100,0
			6010 After School Learning&safehood To		\$ 10,0
			6500 Special Education	1 - Certificated Salaries	\$ 172,1
			COOC OPCCIAL Education	2 - Classified Salaries	\$ 69.6
				3 - Benefits	\$ 130,9
			6500 Special Education Total	5 250110	\$ 372,8
			9011 Donations	4 - Books & Supplies	\$ 572,0
			9011 Donations Total	- Dooks a Supplies	\$ 5
			9334 Measure G, Parcel Tax	1 - Certificated Salaries	\$ 167,2

Sum of Expenditure Fund	Site Type	Site Code	Resource Code	Classification	Total	
01 General Fund	Elementary School	175 Manzanita Seed	9334 Measure G, Parcel Tax	3 - Benefits	\$	72,307
	Liementary School	175 Marizarila Seed	9334 Measure G, Parcel Tax Total	0 - Delicitis	\$	239,509
			9337 PTA LOCAL SCHOOLS	1 - Certificated Salaries	\$	239,509
			9337 FTA LOCAL SCHOOLS	3 - Benefits	\$	
				4 - Books & Supplies	\$	
			9337 PTA LOCAL SCHOOLS Total	4 - Books & Supplies	φ \$	_
				2 - Classified Salaries	\$	37,933
			7425 Expanded Learning Opp Prop98	3 - Benefits	\$	23.095
						-,
			7405 Francisco One Branco Tea	5 - Other Services and Operating Expenditures	\$	36,352
			7425 Expanded Learning Opp Prop98 Tot		\$	97,380
			3226 After School Educ & Safety	1 - Certificated Salaries	\$	
				3 - Benefits	\$	
				5 - Other Services and Operating Expenditures	\$	114,716
			3226 After School Educ & Safety Total		\$	114,716
		175 Manzanita Seed Total			\$	3,355,620
		177 Esperanza Academy	0000 General Purpose-unrestricted	1 - Certificated Salaries	\$	1,225,109
				2 - Classified Salaries	\$	75,853
				3 - Benefits	\$	561,209
				4 - Books & Supplies	\$	20,820
				5 - Other Services and Operating Expenditures	\$	1,696
			0000 General Purpose-unrestricted Total		\$	1,884,687
			0002 Unrestricted Supplemental	1 - Certificated Salaries	\$	198,721
				2 - Classified Salaries	\$	12,189
				3 - Benefits	\$	74,907
				4 - Books & Supplies	\$	-
				5 - Other Services and Operating Expenditures	\$	9,999
			0002 Unrestricted Supplemental Total		\$	295,816
			0003 Unrestricted Concentration 1	1 - Certificated Salaries	\$	279
				3 - Benefits	\$	16
				4 - Books & Supplies	\$	424
				5 - Other Services and Operating Expenditures	\$	51,727
			0003 Unrestricted Concentration Total	0 - Other Oct vices and Operating Experialities	\$	52,446
			0004 Central Concentration	1 - Certificated Salaries	\$	43,079
			0004 Certifal Concertifation	2 - Classified Salaries	\$	14,950
				3 - Benefits	\$	31,809
			0004 Control Concentration Total	3 - Deliellis	\$ \$	
			0004 Central Concentration Total	1 - Certificated Salaries		89,838
			3010 Title I-Basic Grant Low Income		\$	79,210
				2 - Classified Salaries	\$	5,025
				3 - Benefits	\$	44,476
				4 - Books & Supplies	\$	1,043
				5 - Other Services and Operating Expenditures	\$	1,110
			3010 Title I-Basic Grant Low Income Total		\$	130,863
			3212 ESSER II	1 - Certificated Salaries	\$	34,560
				3 - Benefits	\$	12,748
				5 - Other Services and Operating Expenditures	\$	3,000
			3212 ESSER II Total		\$	50,307
			3213 ESSER III	1 - Certificated Salaries	\$	60,373
				2 - Classified Salaries	\$	26,687
				3 - Benefits	\$	8,698
			3213 ESSER III Total		\$	95,758
			4127 Title 4-Student Support	4 - Books & Supplies	\$	3,456
				5 - Other Services and Operating Expenditures	\$	7,409

um of Expenditure und	Site Type	Site Code	Resource Code	Classification	Total	
1 General Fund	Elementary School	177 Esperanza Academy	4127 Title 4-Student Support Total		\$	10,865
	,	,	6010 After School Learning&safehood	5 - Other Services and Operating Expenditures	\$	16,86
			6010 After School Learning&safehood To		\$	16,86
			6500 Special Education	1 - Certificated Salaries	\$	154,84
			·	2 - Classified Salaries	\$	68,54
				3 - Benefits	\$	144,21
			6500 Special Education Total	_	\$	367,60
			9011 Donations	4 - Books & Supplies	\$,
			9011 Donations Total		\$	
			9059 Philanthropic Ventures Fndn	4 - Books & Supplies	\$	
			9059 Philanthropic Ventures Fndn Total	_ + Books & Supplies	\$	
			9334 Measure G, Parcel Tax	1 - Certificated Salaries	\$	132.93
			3004 Micasure G, Farcer Tax	2 - Classified Salaries	\$	24,61
			3 - Benefits		\$	64,65
				4 - Books & Supplies	\$	15,92
			9334 Measure G. Parcel Tax Total	Doors & Oupplies	¢.	238.12
			7425 Expanded Learning Opp Prop98	2 - Classified Salaries	\$	91,80
			7423 Expanded Learning Opp P10p96	3 - Benefits	\$	50,69
					\$ \$	29.50
			7405 Francisco One Branco Total	5 - Other Services and Operating Expenditures	φ \$	-,
			7425 Expanded Learning Opp Prop98 Tot		-	171,99
			3226 After School Educ & Safety	1 - Certificated Salaries	\$	
				2 - Classified Salaries	\$	
				3 - Benefits	\$	
				5 - Other Services and Operating Expenditures	\$	123,06
			3226 After School Educ & Safety Total		\$	123,06
		177 Esperanza Academy Total				3,528,23
		2 - Cla	1 - Certificated Salaries		1,287,41	
			2 - Classified Salaries	\$	73,41	
				3 - Benefits	\$	570,02
				4 - Books & Supplies	\$	21,40
				5 - Other Services and Operating Expenditures	\$	2,52
			0000 General Purpose-unrestricted Total		\$	1,954,79
			0002 Unrestricted Supplemental	1 - Certificated Salaries	\$	191,01
				2 - Classified Salaries	\$	31,61
				3 - Benefits	\$	89,85
				4 - Books & Supplies	\$	
				5 - Other Services and Operating Expenditures	\$	30,14
			0002 Unrestricted Supplemental Total		\$	342,63
			0003 Unrestricted Concentration	1 - Certificated Salaries	\$	38,37
				2 - Classified Salaries	\$	4.40
				3 - Benefits	\$	19,32
				4 - Books & Supplies	\$,
			0003 Unrestricted Concentration Total	_ Poolio di Cappillos	\$	62.10
			0004 Central Concentration	1 - Certificated Salaries	\$	69,48
			555 . Solidar Golloolidation	2 - Classified Salaries	\$	50,85
				3 - Benefits	\$	49,98
			0004 Central Concentration Total	0 - Delicino	\$	170,32
			3010 Title I-Basic Grant Low Income	1 - Certificated Salaries	\$	113,21
			30 TO THIS I-DASIC GLAIR LOW INCOME	2 - Classified Salaries	\$	17,80
						44,72
				3 - Benefits 4 - Books & Supplies	\$ \$	44,72

Sum of Expenditure Fund	Site Type	Site Code	Resource Code	Classification	Total	
01 General Fund	Elementary School	178 Bridges Academy @ Melrose	3212 ESSER II	1 - Certificated Salaries	\$	144,763
	Ziemenary cence.	o Bilages / toadelily @ mellese	02 12 20 02 1	2 - Classified Salaries	\$	600
				3 - Benefits	\$	34.10
				5 - Other Services and Operating Expenditures	\$	35,000
			3212 ESSER II Total		\$	214.463
			3213 ESSER III	1 - Certificated Salaries	\$	69,27
			52 15 25 52 1 t III	2 - Classified Salaries	\$	17,56
				3 - Benefits	\$	8.464
			3213 ESSER III Total	o Bonomo	\$	95.30
			3310 Se-idea Basic Grant Pl94-142	2 - Classified Salaries	\$	5,810
			50 10 00 1454 E4515 G1411(1 15 1 1 12	3 - Benefits	\$	4,299
			3310 Se-idea Basic Grant Pl94-142 Total	o Bonomo	\$	10,110
			4127 Title 4-Student Support	5 - Other Services and Operating Expenditures	\$	15,960
			4127 Title 4-Student Support Total	0 - Other Oct vices and Operating Experiatores	\$	15,960
			6010 After School Learning&safehood	5 - Other Services and Operating Expenditures	\$	40,579
			6010 After School Learning&safehood Tot		\$	40,579
			6500 Special Education	1 - Certificated Salaries	\$	202,017
			0000 Special Education	2 - Classified Salaries	\$	105,278
				3 - Benefits	\$	198.634
			6500 Special Education Total	3 - Delients	\$	505,929
			9006 Oak Public Ed Fund	4 - Books & Supplies	\$	303,323
			9006 Oak Public Ed Fund Total	4 - Books α Supplies	\$ \$	
			9011 Donations	4. Backs 9 Cumplies	\$	
				4 - Books & Supplies		
			9011 Donations Total	4. Cardificated Calarias	\$	20,000
			9305 Educate 78 -asp.pri.prg.	1 - Certificated Salaries	\$	22,692 3,235
				2 - Classified Salaries		,
			0005 Educata 70	3 - Benefits	\$	4,349
			9305 Educate 78 -asp.pri.prg. Total	4. Outlier to 1 Outlier	\$	30,276
		9334 Measure G, Parcel Tax	1 - Certificated Salaries	\$	166,988	
				3 - Benefits	\$	54,583
				4 - Books & Supplies	\$	
			9334 Measure G, Parcel Tax Total		\$	221,571
			3226 After School Educ & Safety	1 - Certificated Salaries	\$	
				3 - Benefits	\$	
				5 - Other Services and Operating Expenditures	\$	91,012
			3226 After School Educ & Safety Total		\$	91,012
		178 Bridges Academy @ Melrose Tot				3,930,807
		179 Manzanita Community School	0000 General Purpose-unrestricted	1 - Certificated Salaries	\$	969,323
				2 - Classified Salaries	\$	107,885
				3 - Benefits	\$	460,357
				4 - Books & Supplies	\$	2,816
				5 - Other Services and Operating Expenditures	\$	1,903
			0000 General Purpose-unrestricted Total		\$	1,542,283
			0002 Unrestricted Supplemental	1 - Certificated Salaries	\$	180,936
				2 - Classified Salaries	\$	19,895
				3 - Benefits	\$	69,277
				4 - Books & Supplies	\$	
				5 - Other Services and Operating Expenditures	\$	25,350
			0002 Unrestricted Supplemental Total		\$	295,458
			0003 Unrestricted Concentration	1 - Certificated Salaries	\$	27,004
				3 - Benefits	\$	13,485
				4 - Books & Supplies	\$,

Sum of Expenditure Fund	Site Type	Site Code	Resource Code	Classification	Total	
01 General Fund	Elementary School	179 Manzanita Community School	0003 Unrestricted Concentration	5 - Other Services and Operating Expenditures	\$	1,000
	Elementary School	179 Manzanita Community School	0003 Unrestricted Concentration Total	5 - Other Services and Operating Expenditures	\$	41,488
			0004 Central Concentration	1 - Certificated Salaries	\$	42,969
			0004 Central Concentration	3 - Benefits	\$	9,904
			0004 Central Concentration Total	o - Beliella	\$	52,874
			3010 Title I-Basic Grant Low Income	1 - Certificated Salaries	\$	103,934
			30 TO THIC I-DUSIC Grant LOW INCOME	3 - Benefits	\$	27,787
				4 - Books & Supplies	\$	21,101
				5 - Other Services and Operating Expenditures	\$	750
			3010 Title I-Basic Grant Low Income Total		\$	132,471
			3182 ESSA: Comp Support & Improvmt	1 - Certificated Salaries	\$	133.095
			C 102 2007 to Comp Cupport at Improvint	3 - Benefits	\$	54,888
			3182 ESSA: Comp Support & Improvmt T		\$	187,984
			3212 ESSER II	1 - Certificated Salaries	\$	3,787
			0212 20021(II	2 - Classified Salaries	\$	20.069
				3 - Benefits	\$	7,144
				5 - Other Services and Operating Expenditures	\$	-
			3212 ESSER II Total		\$	31,000
			3213 ESSER III	1 - Certificated Salaries	\$	70,438
				2 - Classified Salaries	\$	39,349
				3 - Benefits	\$	11,448
			3213 ESSER III Total		\$	121,236
			3310 Se-idea Basic Grant Pl94-142	2 - Classified Salaries	\$	35,941
				3 - Benefits	\$	33,294
			3310 Se-idea Basic Grant Pl94-142 Total		\$	69,236
		4127 Title 4-Student Support	4 - Books & Supplies	\$	-	
				5 - Other Services and Operating Expenditures	\$	8,550
			4127 Title 4-Student Support Total		\$	8,550
			6010 After School Learning&safehood	5 - Other Services and Operating Expenditures	\$	17,803
			6010 After School Learning&safehood To	tal	\$	17,803
			6500 Special Education	1 - Certificated Salaries	\$	272,501
				2 - Classified Salaries	\$	71,218
				3 - Benefits	\$	158,579
			6500 Special Education Total		\$	502,298
			7812 Early Literacy Support Block	1 - Certificated Salaries	\$	71,788
				2 - Classified Salaries	\$	30,007
				3 - Benefits	\$	46,024
				4 - Books & Supplies	\$	
				7 - Other Outgo	\$	6,238
			7812 Early Literacy Support Block Total		\$	154,058
			9334 Measure G, Parcel Tax	1 - Certificated Salaries	\$	125,180
				2 - Classified Salaries	\$	19,251
				3 - Benefits	\$	75,789
				4 - Books & Supplies	\$	19,341
				5 - Other Services and Operating Expenditures	\$	24,000
			9334 Measure G, Parcel Tax Total	O. Observice d Outside :	\$	263,561
			7425 Expanded Learning Opp Prop98	2 - Classified Salaries	\$	84,341
			7405 5	3 - Benefits	\$	26,243
			7425 Expanded Learning Opp Prop98 Tot		\$	110,584
			3226 After School Educ & Safety	1 - Certificated Salaries	\$	-
				3 - Benefits	\$	440.000
				5 - Other Services and Operating Expenditures	\$	113,289

Sum of Expenditure						
Fund	Site Type	Site Code	Resource Code	Classification	Total	
01 General Fund	Elementary School	179 Manzanita Community School	3226 After School Educ & Safety Total		\$	113,289
		179 Manzanita Community School To	tal		\$	3,644,172
		182 Martin Luther King Jr. K-3	0000 General Purpose-unrestricted	1 - Certificated Salaries	\$	1,040,472
				2 - Classified Salaries	\$	78,599
				3 - Benefits	\$	449,990
				4 - Books & Supplies	\$	10,379
				5 - Other Services and Operating Expenditures	\$	6,143
			0000 General Purpose-unrestricted Total		\$	1,585,583
			0002 Unrestricted Supplemental	1 - Certificated Salaries	\$	119,283
				2 - Classified Salaries	\$	21,747
				3 - Benefits	\$	46,318
				4 - Books & Supplies	\$	19,133
				5 - Other Services and Operating Expenditures	\$	46,300
				6 - Capital Outlay	\$	8,529
			0002 Unrestricted Supplemental Total	· · ·	\$	261,310
			0003 Unrestricted Concentration	1 - Certificated Salaries	\$	6,959
				3 - Benefits	\$	1.537
				4 - Books & Supplies	\$	5,697
				5 - Other Services and Operating Expenditures	\$	30,000
			0003 Unrestricted Concentration Total		\$	44,192
			0004 Central Concentration	2 - Classified Salaries	\$	18,870
			COOT COMMAN COMPONICATION	3 - Benefits	\$	10,246
			0004 Central Concentration Total	o Belleme	\$	29,116
			3010 Title I-Basic Grant Low Income	1 - Certificated Salaries	\$	88,879
			COTO TINO I BUSIO CIUIR ESW INCOMIC	3 - Benefits	\$	36,232
				4 - Books & Supplies	\$	11,727
				5 - Other Services and Operating Expenditures	\$,
			3010 Title I-Basic Grant Low Income Total		\$	136,837
				1 - Certificated Salaries	\$	93,649
			CTOZ ZOOM. Comp cupport a improvint	3 - Benefits	\$	39,063
				4 - Books & Supplies	\$	-
				5 - Other Services and Operating Expenditures	\$	_
			3182 ESSA: Comp Support & Improvmt T	- ' ' '	\$	132,712
			3212 ESSER II	1 - Certificated Salaries	\$	70,279
			OZ IZ EGGEIKII	2 - Classified Salaries	\$	9,579
				3 - Benefits	\$	17.498
			3212 ESSER II Total		\$	97,356
			3213 ESSER III	1 - Certificated Salaries	\$	64,271
			OZ TO LOOLIY III	2 - Classified Salaries	\$	30,169
				3 - Benefits	\$	9,424
			3213 ESSER III Total	0 - Delicito	\$ \$	103,864
			3310 Se-idea Basic Grant Pl94-142	2 - Classified Salaries	\$	34,066
			30 TO SE-IUEA DASIC GIAIR F194-142	3 - Benefits	\$	39,931
			3310 Se-idea Basic Grant Pl94-142 Total	0 - Delicito	\$ \$	73,996
			4124 T Iv 21st Century Com Learning	5 - Other Services and Operating Expenditures	\$	102,278
			4124 T Iv 21st Century Com Learning Total		\$ \$	102,278
			4124 Title 4-Student Support	4 - Books & Supplies	\$	4,983
			4127 Title 4-Student Support	5 - Other Services and Operating Expenditures	\$	4,983 8,325
			4427 Title 4 Student Support Tatal	5 - Other Services and Operating Expenditures	\$ \$,
			4127 Title 4-Student Support Total	E Other Candess and Operating Everanditures		13,308
			6010 After School Learning&safehood	5 - Other Services and Operating Expenditures	\$	20,282
			6010 After School Learning&safehood To		\$	20,282
			6500 Special Education	1 - Certificated Salaries	\$	495,305

Fund	Site Type	Site Code	Resource Code	Classification	Total	
01 General Fund	Elementary School	182 Martin Luther King Jr. K-3	6500 Special Education	2 - Classified Salaries	\$	262,468
OT General Fund	Elementary School	To∠ Martin Luther King Jr. K-3	6500 Special Education	2 - Classified Salaries 3 - Benefits	\$	400,516
			CEOO Chaniel Eduartica Tatal	3 - Deficitis		
			6500 Special Education Total	4 Pooks 9 Cumplies	\$	1,158,289
			9011 Donations	4 - Books & Supplies	\$	1,325
			9011 Donations Total	4. Declar & Committee	\$	1,325
			9059 Philanthropic Ventures Fndn	4 - Books & Supplies	\$	-
			9059 Philanthropic Ventures Fndn Total		\$	-
			9197 Chvrn Grp - Prj Lead The Way	4 - Books & Supplies	\$	-
			9197 Chvrn Grp - Prj Lead The Way Total		\$	
			9334 Measure G, Parcel Tax	1 - Certificated Salaries	\$	93,315
				2 - Classified Salaries	\$	42,824
				3 - Benefits	\$	51,391
				4 - Books & Supplies	\$	2,770
			9334 Measure G, Parcel Tax Total		\$	190,299
			9342 Golden State Warriors Grant	4 - Books & Supplies	\$	-
			9342 Golden State Warriors Grant Total		\$	-
			7425 Expanded Learning Opp Prop98	2 - Classified Salaries	\$	28,305
				3 - Benefits	\$	15,369
			7425 Expanded Learning Opp Prop98 Total	al	\$	43,674
			3226 After School Educ & Safety	1 - Certificated Salaries	\$	9,028
			· ·	3 - Benefits	\$	1,991
				5 - Other Services and Operating Expenditures	\$	96,718
			3226 After School Educ & Safety Total		\$	107,737
		182 Martin Luther King Jr. K-3 Total			\$	4,102,159
		183 Prescott	0000 General Purpose-unrestricted	1 - Certificated Salaries	\$	511,095
		1001100000	COCC CONDIANT AIRPOSC AIMBOUNCES	2 - Classified Salaries	\$	42,663
				3 - Benefits	\$	189,258
				4 - Books & Supplies	\$	1,760
				5 - Other Services and Operating Expenditures	\$	623
			0000 General Purpose-unrestricted Total	3 - Other Dervices and Operating Experialities	\$	745,398
				1 - Certificated Salaries	\$,
			0002 Unrestricted Supplemental	2 - Classified Salaries	\$	13,577
					-	0.404
				3 - Benefits	\$	3,184
				5 - Other Services and Operating Expenditures	\$	62,075
			0002 Unrestricted Supplemental Total		\$	78,836
			0003 Unrestricted Concentration	1 - Certificated Salaries	\$	615
				3 - Benefits	\$	144
				4 - Books & Supplies	\$	
				5 - Other Services and Operating Expenditures	\$	4,825
			0003 Unrestricted Concentration Total		\$	5,585
			3010 Title I-Basic Grant Low Income	1 - Certificated Salaries	\$	6,598
				3 - Benefits	\$	1,547
				4 - Books & Supplies	\$	-
			3010 Title I-Basic Grant Low Income Total		\$	8,145
			3212 ESSER II	2 - Classified Salaries	\$	10,316
				3 - Benefits	\$	1,737
			3212 ESSER II Total		\$	12,053
			3213 ESSER III	1 - Certificated Salaries	\$	24,115
				2 - Classified Salaries	\$	16,885
						. 0,000
					\$	4 785
			3213 ESSER III Total	3 - Benefits	\$ \$	4,785 45,784

Sum of Expenditure Fund	Site Type	Site Code	Resource Code	Classification	Total	
01 General Fund	Elementary School	183 Prescott	3310 Se-idea Basic Grant Pl94-142	3 - Benefits	\$	732
			3310 Se-idea Basic Grant Pl94-142 Total		\$	2,90
			4127 Title 4-Student Support	4 - Books & Supplies	\$	
			4127 Title 4-Student Support Total	•	\$	
			6010 After School Learning&safehood	5 - Other Services and Operating Expenditures	\$	12,544
			6010 After School Learning&safehood To		\$	12,544
			6500 Special Education	1 - Certificated Salaries	\$	77,417
			,	2 - Classified Salaries	\$	26,140
				3 - Benefits	\$	43.021
			6500 Special Education Total		\$	146,579
			7812 Early Literacy Support Block	1 - Certificated Salaries	\$	51,075
			7012 Early Entoracy Support Blook	3 - Benefits	\$	11,979
				4 - Books & Supplies	\$	11,070
				7 - Other Outgo	\$	2,661
			7812 Early Literacy Support Block Total	1 - Other Outgo	\$	65,714
			9011 Donations	4 - Books & Supplies	\$	03,7 14
			9011 Donations Total	4 - Dooks & Supplies	\$	
			9059 Philanthropic Ventures Fndn	4 Packs & Cumplies	\$	
				4 - Books & Supplies	\$ \$	
			9059 Philanthropic Ventures Fndn Total 9334 Measure G, Parcel Tax	1 - Certificated Salaries		00.455
			9334 Measure G, Parcel Tax		\$	86,455
				2 - Classified Salaries	\$	21,465
				3 - Benefits	\$	47,048
				4 - Books & Supplies	\$	
				5 - Other Services and Operating Expenditures	\$	24,000
			9334 Measure G, Parcel Tax Total		\$	178,968
			7425 Expanded Learning Opp Prop98	2 - Classified Salaries	\$	73,708
				3 - Benefits	\$	44,391
				4 - Books & Supplies	\$	
				5 - Other Services and Operating Expenditures	\$	60,000
			7425 Expanded Learning Opp Prop98 Total		\$	178,099
			3226 After School Educ & Safety	1 - Certificated Salaries	\$	1,925
				3 - Benefits	\$	424
				4 - Books & Supplies	\$	-
				5 - Other Services and Operating Expenditures	\$	86,861
			3226 After School Educ & Safety Total		\$	89,211
		183 Prescott Total			\$	1,569,818
		186 International Community School	0000 General Purpose-unrestricted	1 - Certificated Salaries	\$	991,865
				2 - Classified Salaries	\$	76,704
				3 - Benefits	\$	485,996
				4 - Books & Supplies	\$	11,708
				5 - Other Services and Operating Expenditures	\$	1,228
			0000 General Purpose-unrestricted Total	·	\$	1,567,502
			0002 Unrestricted Supplemental	1 - Certificated Salaries	\$	136,247
			"	3 - Benefits	\$	56,168
				4 - Books & Supplies	\$	11,788
				5 - Other Services and Operating Expenditures	\$	8,499
			0002 Unrestricted Supplemental Total	2 2 3.5. 20111000 and Operating Experience	\$	212,702
			0003 Unrestricted Concentration	1 - Certificated Salaries	\$	4,783
			OUGO OTHOGRICICA CONCENTRATION	2 - Classified Salaries	\$	3,936
						0.500
				3 - Benefits 4 - Books & Supplies	\$ \$	2,586

Sum of Expenditure Fund	Site Type	Site Code	Resource Code	Classification	Total	
Fund 01 General Fund	Elementary School	186 International Community School		1 - Certificated Salaries	s lotal	20,242
Or General Fund	Elementary School	180 International Community School	0004 Central Concentration	Certificated Salaries Classified Salaries	\$	
						5,905
			0004 Control Concentration Total	3 - Benefits	\$	9,487
			0004 Central Concentration Total	4. Outlife to to to the first	\$	35,633
			3010 Title I-Basic Grant Low Income	1 - Certificated Salaries	\$	60,726
				3 - Benefits	\$	25,642
				4 - Books & Supplies	\$	10,713
				5 - Other Services and Operating Expenditures	\$	2,320
			3010 Title I-Basic Grant Low Income Total		\$	99,400
			3212 ESSER II	1 - Certificated Salaries	\$	145,008
				2 - Classified Salaries	\$	32,535
				3 - Benefits	\$	57,888
				5 - Other Services and Operating Expenditures	\$	-
			3212 ESSER II Total		\$	235,432
			3213 ESSER III	1 - Certificated Salaries	\$	46,115
				2 - Classified Salaries	\$	31,473
				3 - Benefits	\$	8,954
			3213 ESSER III Total		\$	86,541
			4127 Title 4-Student Support	4 - Books & Supplies	\$	1,615
				5 - Other Services and Operating Expenditures	\$	1,068
			4127 Title 4-Student Support Total		\$	2,683
			6010 After School Learning&safehood	5 - Other Services and Operating Expenditures	\$	34,356
			6010 After School Learning&safehood Tot		\$	34,356
			6500 Special Education	1 - Certificated Salaries	\$	153,306
				2 - Classified Salaries	\$	56,817
			3 - Benefits	\$	99,025	
			6500 Special Education Total		\$	309.148
			9011 Donations	4 - Books & Supplies	\$	
			9011 Donations Total		\$	
			9059 Philanthropic Ventures Fndn	4 - Books & Supplies	\$	
			9059 Philanthropic Ventures Fndn Total		\$	
			9197 Chvrn Grp - Prj Lead The Way	4 - Books & Supplies	\$	-
			9197 Chvrn Grp - Prj Lead The Way Total		\$	
			9334 Measure G, Parcel Tax	1 - Certificated Salaries	\$	66,695
			COOT MICEGUIC O, I GIOCI TEX	2 - Classified Salaries	\$	24,485
				3 - Benefits	\$	49.116
				4 - Books & Supplies	\$	11,923
			9334 Measure G, Parcel Tax Total	- Doors & oubblies	¢	152,220
			3226 After School Educ & Safety	2 - Classified Salaries	\$ \$	5,576
			3220 Arter School Educ & Salety	2 - Classified Salaries 3 - Benefits	\$	1,134
				4 - Books & Supplies	\$	1,134
					-	74 404
			0000 46 0-1	5 - Other Services and Operating Expenditures	\$	71,121
		100 1-1	3226 After School Educ & Safety Total		\$	77,832
		186 International Community School To		A Continue to the desired	\$	2,824,754
		190 Think College Now	0000 General Purpose-unrestricted	1 - Certificated Salaries	\$	848,393
				2 - Classified Salaries	\$	69,180
				3 - Benefits	\$	383,880
				4 - Books & Supplies	\$	15,164
				5 - Other Services and Operating Expenditures	\$	1,677
			0000 General Purpose-unrestricted Total		\$	1,318,295
			0002 Unrestricted Supplemental	1 - Certificated Salaries	\$	73,619
				2 - Classified Salaries	\$	71,487

Sum of Expenditure						
Fund	Site Type	Site Code	Resource Code	Classification	Total	
01 General Fund	Elementary School	190 Think College Now	0002 Unrestricted Supplemental	3 - Benefits	\$	68,650
				4 - Books & Supplies	\$	10,266
				5 - Other Services and Operating Expenditures	\$	-
			0002 Unrestricted Supplemental Total		\$	224,022
			0003 Unrestricted Concentration	1 - Certificated Salaries	\$	8,173
				2 - Classified Salaries	\$	1,988
				3 - Benefits	\$	1,649
				4 - Books & Supplies	\$	-
				5 - Other Services and Operating Expenditures	\$	-
			0003 Unrestricted Concentration Total		\$	11,810
			0004 Central Concentration	1 - Certificated Salaries	\$	38,708
				3 - Benefits	\$	12,069
			0004 Central Concentration Total		\$	50,778
			3010 Title I-Basic Grant Low Income	1 - Certificated Salaries	\$	19,983
				3 - Benefits	\$	6,475
				4 - Books & Supplies	\$	14,880
				5 - Other Services and Operating Expenditures	\$	15.835
		3010 Title I-Basic Grant Low Income Total		\$	57,173	
			3212 ESSER II	1 - Certificated Salaries	\$	18,101
				2 - Classified Salaries	\$	10,233
				3 - Benefits	\$	8,952
			3212 ESSER II Total	o Belleme	\$	37,287
			3213 ESSER III	1 - Certificated Salaries	\$	43,115
			OZ TO EGGETY III	2 - Classified Salaries	\$	26,290
				3 - Benefits	\$	7,010
			3213 ESSER III Total	_ 0 - Beliella	\$	76,415
•			3310 Se-idea Basic Grant Pl94-142	2 - Classified Salaries	\$	37,249
			33 TO Se-Idea Dasic Grant 1 134-142	3 - Benefits	\$	23,823
•			3310 Se-idea Basic Grant Pl94-142 Total	3 - Delielits	\$	61,072
•			4127 Title 4-Student Support	4 - Books & Supplies	\$	5,519
			4127 Title 4-Student Support Total	4 - Books & Supplies	\$	5,519
			6010 After School Learning&safehood	5 - Other Services and Operating Expenditures	\$	33,008
			6010 After School Learning&safehood To		\$	33,008
			6500 Special Education	1 - Certificated Salaries	\$ \$	66.098
			0300 Special Education	3 - Benefits	\$	31,288
			CEOO Consider Education Total	3 - Derients	\$ \$	
			6500 Special Education Total	1 Cartificated Calarias	\$	97,387 6,727
			9011 Donations	1 - Certificated Salaries 3 - Benefits		,
					\$ \$	1,422 3,765
				4 - Books & Supplies		,
			0044 Demethers Tetal	5 - Other Services and Operating Expenditures	\$	1,000
			9011 Donations Total	4. Cardificated Calarias	\$	12,914
			9334 Measure G, Parcel Tax	1 - Certificated Salaries	\$	96,670
				2 - Classified Salaries	\$	24,485
				3 - Benefits	\$	63,543
				4 - Books & Supplies	\$	21,445
			9334 Measure G, Parcel Tax Total		\$	206,143
			7425 Expanded Learning Opp Prop98	1 - Certificated Salaries	\$	62,985
				3 - Benefits	\$	16,386
			7425 Expanded Learning Opp Prop98 Tot		\$	79,371
			3226 After School Educ & Safety	1 - Certificated Salaries	\$	655
				2 - Classified Salaries	\$	-
				3 - Benefits	\$	144

Sum of Expenditure Fund	Site Type	Site Code	Resource Code	Classification	Total	
01 General Fund	Elementary School	190 Think College Now	3226 After School Educ & Safety	5 - Other Services and Operating Expenditures	\$	70,666
		,	3226 After School Educ & Safety Total		\$	71,46
		190 Think College Now Total			\$	2,342,658
		192 Rise	0000 General Purpose-unrestricted	1 - Certificated Salaries	\$	561,42
			· ·	2 - Classified Salaries	\$	58,41
				3 - Benefits	\$	282,58
				4 - Books & Supplies	\$	6,78
				5 - Other Services and Operating Expenditures	\$	3,92
			0000 General Purpose-unrestricted Total		\$	913,14
			0002 Unrestricted Supplemental	1 - Certificated Salaries	\$	89,67
				2 - Classified Salaries	\$	8,03
				3 - Benefits	\$	48,62
				4 - Books & Supplies	\$	1,35
			0002 Unrestricted Supplemental Total		\$	147,67
			0003 Unrestricted Concentration	1 - Certificated Salaries	\$	9,64
				2 - Classified Salaries	\$	7,33
				3 - Benefits	\$	4,50
				4 - Books & Supplies	\$	42
			0003 Unrestricted Concentration Total	•	\$	21,90
			0004 Central Concentration	2 - Classified Salaries	\$	26,85
				3 - Benefits	\$	17,31
			0004 Central Concentration Total		\$	44,16
			3010 Title I-Basic Grant Low Income	1 - Certificated Salaries	\$	57,34
				2 - Classified Salaries	\$	
			3 - Benefits	\$	18,56	
			4 - Books & Supplies	\$		
			3010 Title I-Basic Grant Low Income Total		\$	75,91
			3212 ESSER II	5 - Other Services and Operating Expenditures	\$	35,00
			3212 ESSER II Total		\$	35,00
			3213 ESSER III	1 - Certificated Salaries	\$	32,11
				2 - Classified Salaries	\$	4,25
				3 - Benefits	\$	3,80
			3213 ESSER III Total		\$	40,179
			4127 Title 4-Student Support	4 - Books & Supplies	\$,
				5 - Other Services and Operating Expenditures	\$	4,750
			4127 Title 4-Student Support Total	_ · · · · · · · · · · · · · · · · · · ·	\$	4,750
			6010 After School Learning&safehood	5 - Other Services and Operating Expenditures	\$	19,50
			6010 After School Learning&safehood To		\$	19,50
			6500 Special Education	1 - Certificated Salaries	\$	59,56
				3 - Benefits	\$	22,71
			6500 Special Education Total	-	\$	82,27
			9011 Donations	4 - Books & Supplies	\$,
			9011 Donations Total		\$	
			9334 Measure G, Parcel Tax	1 - Certificated Salaries	\$	94,72
			,	2 - Classified Salaries	\$	15,40
				3 - Benefits	\$	53,29
				4 - Books & Supplies	\$	24,47
			9334 Measure G, Parcel Tax Total		\$	187,89
			7425 Expanded Learning Opp Prop98	5 - Other Services and Operating Expenditures	\$,00
			7425 Expanded Learning Opp Prop98 Total		\$	
			2006 After Cohool Educ & Cofety	1 Cartificated Calarias	¢	061
				3 - Benefits	\$	212

Sum of Expenditure Fund	Site Type	Site Code	Resource Code	Classification	Total	
01 General Fund	Elementary School	192 Rise	3226 After School Educ & Safety	5 - Other Services and Operating Expenditures	\$	52,850
	Liementary School	192 1(186	3226 After School Educ & Safety Total	5 - Other Services and Operating Expericitures	\$	54.025
		192 Rise Total	3220 Aiter School Edde & Salety Total		\$	1,626,426
		193 Reach Academy	0000 General Purpose-unrestricted	1 - Certificated Salaries	\$	1,129,961
		135 Reach Addeniy	0000 Ocherai i urpose-urirestricted	2 - Classified Salaries	\$	97.843
				3 - Benefits	\$	498,087
				4 - Books & Supplies	\$	11,408
				5 - Other Services and Operating Expenditures	\$	7.533
			0000 General Purpose-unrestricted Total	3 - Other Dervices and Operating Expericitures	\$	1.744.833
			0002 Unrestricted Supplemental	1 - Certificated Salaries	\$	198,490
			0002 Offiestricted Supplemental	2 - Classified Salaries	\$	16,753
				3 - Benefits	\$	94,085
				4 - Books & Supplies	\$	15,797
			0000 Have stricted Complemental Tatal	4 - Books & Supplies	\$ \$	
			0002 Unrestricted Supplemental Total 0003 Unrestricted Concentration	1 Cartificated Calarias		325,125
			0003 Officerification	1 - Certificated Salaries 3 - Benefits	\$	36,865 21,022
				4 - Books & Supplies	\$	4,340
		0003 Unrestricted Concentration Total	4 0 115 4 40 4 3	\$	62,227	
			0004 Central Concentration	1 - Certificated Salaries	\$	36,864
				2 - Classified Salaries	\$	28,378
				_3 - Benefits	\$	35,595
			0004 Central Concentration Total	1 0 115 1 10 1 1	\$	100,838
			3010 Title I-Basic Grant Low Income	1 - Certificated Salaries	\$	19,726
				2 - Classified Salaries	\$	46,072
				3 - Benefits	\$	30,093
				4 - Books & Supplies	\$	17,111
				5 - Other Services and Operating Expenditures	\$	32,068
		3010 Title I-Basic Grant Low Income Total		\$	145,069	
				1 - Certificated Salaries	\$	2,796
				3 - Benefits	\$	207
			3212 ESSER II Total		\$	3,003
			3213 ESSER III	1 - Certificated Salaries	\$	90,851
				2 - Classified Salaries	\$	35,527
				3 - Benefits	\$	21,127
			3213 ESSER III Total		\$	147,506
			4127 Title 4-Student Support	1 - Certificated Salaries	\$	2,695
				2 - Classified Salaries	\$	1,698
				3 - Benefits	\$	745
				4 - Books & Supplies	\$	6,080
				5 - Other Services and Operating Expenditures	\$	2,745
			4127 Title 4-Student Support Total		\$	13,964
			6010 After School Learning&safehood	4 - Books & Supplies	\$	-
				5 - Other Services and Operating Expenditures	\$	13,075
			6010 After School Learning&safehood To		\$	13,075
			6500 Special Education	1 - Certificated Salaries	\$	108,550
		· · · · · · · · · · · · · · · · · · ·	2 - Classified Salaries	\$	56,693	
				3 - Benefits	\$	102,742
			6500 Special Education Total		\$	267,984
			9305 Educate 78 -asp.pri.prg.	4 - Books & Supplies	\$	-
			9305 Educate 78 -asp.pri.prg. Total		\$	_
			9334 Measure G, Parcel Tax	1 - Certificated Salaries	\$	131,000
			2 - Classified Salaries	\$	34,557	

Sum of Expenditure Fund	Sita Type	Site Code	Passuras Cada	Classification	Total	
und 01 General Fund	Site Type Elementary School	193 Reach Academy	Resource Code 9334 Measure G, Parcel Tax	Classification 3 - Benefits	l otal	63,345
01 General Fund	Elementary School	193 Reach Academy	9334 Measure G, Parcel Tax			
			0224 Managema C. Damad Tay Tatal	4 - Books & Supplies	\$	4,181
			9334 Measure G, Parcel Tax Total	A Danka & Complian	\$	233,084
			9342 Golden State Warriors Grant	4 - Books & Supplies	\$	930
			9342 Golden State Warriors Grant Total	4 0 15 4 10 1 1	\$	930
			7425 Expanded Learning Opp Prop98	1 - Certificated Salaries	\$	81,694
				2 - Classified Salaries	\$	98,884
				3 - Benefits	\$	70,115
				5 - Other Services and Operating Expenditures	\$	23,000
			7425 Expanded Learning Opp Prop98 To		\$	273,693
			3226 After School Educ & Safety	1 - Certificated Salaries	\$	2,464
				2 - Classified Salaries	\$	8,459
				3 - Benefits	\$	2,378
				4 - Books & Supplies	\$	8,349
			5 - Other Services and Operating Expenditures	\$	47,480	
		3226 After School Educ & Safety Total		\$	69,130	
	193 Reach Academy Total			\$	3,400,461	
	194 Sankofa United Elem	0000 General Purpose-unrestricted	1 - Certificated Salaries	\$	680,693	
			2 - Classified Salaries	\$	85,269	
				3 - Benefits	\$	348,226
				4 - Books & Supplies	\$	7,631
				5 - Other Services and Operating Expenditures	\$	3,796
		0000 General Purpose-unrestricted Total		\$	1,125,614	
		0002 Unrestricted Supplemental	1 - Certificated Salaries	\$	14,563	
		.,	2 - Classified Salaries	\$	36,005	
				3 - Benefits	\$	26,430
				4 - Books & Supplies	\$	1,133
			5 - Other Services and Operating Expenditures	\$	10,850	
			0002 Unrestricted Supplemental Total	_ o care correct and operating Experiance	\$	88,981
			0003 Unrestricted Concentration	1 - Certificated Salaries	\$	-
			0000 Offications Concentiation	3 - Benefits	\$	
				4 - Books & Supplies	\$	_
			0003 Unrestricted Concentration Total	_ + Books & cappillos	\$	
			0004 Central Concentration	1 - Certificated Salaries	\$	451
			0004 Ochidal Ochochilation	3 - Benefits	\$	156
			0004 Central Concentration Total	0 - Delients	\$	607
			3010 Title I-Basic Grant Low Income	1 - Certificated Salaries	\$	38,601
			3010 Title I-basic Grant Low income	3 - Benefits	\$	17,026
					\$	1,252
			3010 Title I-Basic Grant Low Income Tota	4 - Books & Supplies	\$ \$	
				1 - Certificated Salaries		56,879
			3182 ESSA: Comp Support & Improvmt		\$	92,601
				2 - Classified Salaries	\$	42,710
				3 - Benefits	\$	70,940
				4 - Books & Supplies	\$	
				5 - Other Services and Operating Expenditures	\$	-
			3182 ESSA: Comp Support & Improvmt 7		\$	206,251
			3212 ESSER II	1 - Certificated Salaries	\$	166,178
				3 - Benefits	\$	73,753
				5 - Other Services and Operating Expenditures	\$	51,925
			3212 ESSER II Total		\$	291,855
			3213 ESSER III	1 - Certificated Salaries	\$	47,115
				2 - Classified Salaries	\$	22,706

Sum of Expenditure Fund	Site Type	Site Code	Resource Code	Classification	Total	
01 General Fund	Elementary School	194 Sankofa United Elem	3213 ESSER III	3 - Benefits	\$	7,440
O I General Fund	Elementary School	194 Sankola Officed Eleffi	3213 ESSER III Total	3 - Deliellis	\$	77.262
			4124 T Iv 21st Century Com Learning	5 - Other Services and Operating Expenditures	\$	54,852
			4124 T Iv 21st Century Com Learning Tota		\$	54,852
				4 - Books & Supplies	\$	5,264
			4127 Title 4-Student Support	5 - Other Services and Operating Expenditures	\$	3,204
			4407 Title 4 Children Commant Tatal	5 - Other Services and Operating Expenditures	Ф	- - 004
			4127 Title 4-Student Support Total	4. Busha a Committee	Þ	5,264
			6010 After School Learning&safehood	4 - Books & Supplies	\$	
				5 - Other Services and Operating Expenditures	\$	53,525
			6010 After School Learning&safehood Tot		\$	53,525
			6500 Special Education	1 - Certificated Salaries	\$	310,864
				2 - Classified Salaries	\$	131,838
				3 - Benefits	\$	279,225
			6500 Special Education Total		\$	721,927
			9006 Oak Public Ed Fund	4 - Books & Supplies	\$	-
		9006 Oak Public Ed Fund Total		\$	-	
		9011 Donations	4 - Books & Supplies	\$	-	
				5 - Other Services and Operating Expenditures	\$	11,330
			6 - Capital Outlay	\$	6.438	
		9011 Donations Total	, , , , , , , , , , , , , , , , , , ,	\$	17,768	
			9059 Philanthropic Ventures Fndn	4 - Books & Supplies	\$	762
			9059 Philanthropic Ventures Fndn Total	4 - Воока и опрыса	\$	762
		9334 Measure G, Parcel Tax	1 - Certificated Salaries	\$	136,502	
		9334 Measure O, Faicer Tax	2 - Classified Salaries	\$	25,798	
				3 - Benefits	\$,
					\$	72,109 19.838
				4 - Books & Supplies		-,
			9334 Measure G, Parcel Tax Total		\$	254,247
			3226 After School Educ & Safety	5 - Other Services and Operating Expenditures	\$	115,045
			3226 After School Educ & Safety Total		\$ \$	115,045 3,070,838
		194 Sankofa United Elem Total				
		169 Oakland Academy of Knowledg	e 0000 General Purpose-unrestricted	1 - Certificated Salaries	\$	693,533
				2 - Classified Salaries	\$	86,646
				3 - Benefits	\$	305,846
				4 - Books & Supplies	\$	11,270
				5 - Other Services and Operating Expenditures	\$	3,211
			0000 General Purpose-unrestricted Total		\$	1,100,505
			0002 Unrestricted Supplemental	1 - Certificated Salaries	\$	93,215
			COOL CHICCHICKS Cappionichia	2 - Classified Salaries	\$	6,446
				3 - Benefits	\$	31,210
				4 - Books & Supplies	\$	20.596
				5 - Other Services and Operating Expenditures	\$	5,000
			0002 Unrestricted Supplemental Total	5 - Other Services and Operating Expenditures	\$,
			0002 Unrestricted Supplemental Total	O Classified Calarias	•	156,468
			0003 Unrestricted Concentration	2 - Classified Salaries	\$	17,340
				3 - Benefits	\$	5,135
				4 - Books & Supplies	\$	3,795
			0003 Unrestricted Concentration Total		\$	26,270
			3010 Title I-Basic Grant Low Income	1 - Certificated Salaries	\$	31,123
				2 - Classified Salaries	\$	7,992
				3 - Benefits	\$	17,947
				4 - Books & Supplies	\$	29,706
			3010 Title I-Basic Grant Low Income Total		\$	86,768
			3212 ESSER II	1 - Certificated Salaries	\$	186,658

und -	Site Type	Site Code	Resource Code	Classification	Total	
01 General Fund	Elementary School	169 Oakland Academy of Knowledge		2 - Classified Salaries	\$	18,91
		, ,		3 - Benefits	\$	77,73
			3212 ESSER II Total		\$	283,30
			3213 ESSER III	1 - Certificated Salaries	\$	24,62
				2 - Classified Salaries	\$	53,95
				3 - Benefits	\$	8.74
			3213 ESSER III Total	-	\$	87,32
			3310 Se-idea Basic Grant Pl94-142	2 - Classified Salaries	\$	228.30
				3 - Benefits	\$	144,16
			3310 Se-idea Basic Grant Pl94-142 Tota		\$	372,46
			4127 Title 4-Student Support	4 - Books & Supplies	\$	8.27
			4127 Title 4-Student Support Total		\$	8.27
			6010 After School Learning&safehood	5 - Other Services and Operating Expenditures	\$	25,44
		6010 After School Learning&safehood		\$	25,44	
		6500 Special Education	1 - Certificated Salaries	\$	352,476	
			0000 Opecial Education	2 - Classified Salaries	\$	75,51
			3 - Benefits	\$	190.629	
		6500 Special Education Total	5 - Deliellus	\$	618,618	
		9006 Oak Public Ed Fund	4 - Books & Supplies	\$	010,010	
		9006 Oak Public Ed Fund Total	4 - Dooks & Supplies	\$		
			9011 Donations	4 Pooks & Supplies	\$	
			9011 Donations Total	4 - Books & Supplies	\$ \$	
			9025 Roses In Concrete MOU	1 - Certificated Salaries	\$	
			9025 Roses III Concrete MOO	2 - Classified Salaries	\$	445 70
			2 - Classified Salaries 3 - Benefits	\$	145,720 87,869	
		0005 Dance In Compute MOU Total	3 - Benefits			
			9025 Roses In Concrete MOU Total	1 Cartificated Calarias	\$	233,589
			9334 Measure G, Parcel Tax	1 - Certificated Salaries	\$	109,97
				2 - Classified Salaries	\$	25,16
				3 - Benefits	\$	80,50
			9334 Measure G, Parcel Tax Total	0.01.17.10.1.1	\$	215,64
			7425 Expanded Learning Opp Prop98	2 - Classified Salaries	\$	162,045
				3 - Benefits	\$	63,920
			7425 Expanded Learning Opp Prop98 To		\$	225,965
			3226 After School Educ & Safety	1 - Certificated Salaries	\$	2,464
				3 - Benefits	\$	543
				4 - Books & Supplies	\$	
				5 - Other Services and Operating Expenditures	\$	101,716
			3226 After School Educ & Safety Total		\$	104,724
		169 Oakland Academy of Knowledge			\$	3,545,365
		131 Laurel Elementary	0000 General Purpose-unrestricted	1 - Certificated Salaries	\$	1,271,27
				2 - Classified Salaries	\$	87,19
				3 - Benefits	\$	662,704
				4 - Books & Supplies	\$	18,373
				5 - Other Services and Operating Expenditures	\$	4,393
			0000 General Purpose-unrestricted Total	i	\$	2,043,93
			0002 Unrestricted Supplemental	1 - Certificated Salaries	\$	143,58
				2 - Classified Salaries	\$	6,91
				3 - Benefits	\$	56,23
				4 - Books & Supplies	\$	66,174
				5 - Other Services and Operating Expenditures	\$	26,995
			0002 Unrestricted Supplemental Total	<u> </u>	\$	299,898
			3010 Title I-Basic Grant Low Income	1 - Certificated Salaries	\$	6,930

Sum of Expenditure Fund	Site Type	Site Code	Resource Code	Classification	Total	
01 General Fund	Elementary School	131 Laurel Elementary	3010 Title I-Basic Grant Low Income	2 - Classified Salaries	\$	76,17
				3 - Benefits	\$	25,28
				4 - Books & Supplies	\$	50,25
				5 - Other Services and Operating Expenditures	\$	2,90
				6 - Capital Outlay	\$	6.11
			3010 Title I-Basic Grant Low Income Total		\$	167,66
			3212 ESSER II	1 - Certificated Salaries	\$	103,89
			CETE EGGETT II	2 - Classified Salaries	\$	15.69
				3 - Benefits	\$	34,63
				5 - Other Services and Operating Expenditures	\$	29,8
			3212 ESSER II Total	0 - Other Services and Operating Expericitures	\$	184,0
			3213 ESSER III	1 - Certificated Salaries	\$	61.7
			3213 E33EK III	2 - Classified Salaries	\$	24,0
				3 - Benefits	\$	8,2
		3213 ESSER III Total	3 - Deficitis	φ \$		
				2 - Classified Salaries	•	94,04
			4127 Title 4-Student Support		\$	
				3 - Benefits	\$	40.7
			4407 Title 4 Otto level Occurred T 1 1	4 - Books & Supplies	\$	12,7
			4127 Title 4-Student Support Total	A. Davida O Camalia	\$	12,7
			6010 After School Learning&safehood	4 - Books & Supplies	\$	20.4
				5 - Other Services and Operating Expenditures	\$	26,1
			6010 After School Learning&safehood Tot		\$	26,1
			6500 Special Education	1 - Certificated Salaries	\$	148,8
			2 - Classified Salaries	\$	155,86	
			3 - Benefits	\$	160,24	
			6500 Special Education Total		\$	464,99
			9006 Oak Public Ed Fund	4 - Books & Supplies	\$	
			9006 Oak Public Ed Fund Total		\$	
			2 - 0	1 - Certificated Salaries	\$	
				2 - Classified Salaries	\$	28,80
				3 - Benefits	\$	2,9
				4 - Books & Supplies	\$	47,7
				5 - Other Services and Operating Expenditures	\$	16,29
			9011 Donations Total		\$	95,80
			9334 Measure G, Parcel Tax	1 - Certificated Salaries	\$	166,7
				2 - Classified Salaries	\$	39,1
				3 - Benefits	\$	91,5
				4 - Books & Supplies	\$	
			9334 Measure G, Parcel Tax Total	• •	\$	297.40
			7425 Expanded Learning Opp Prop98	5 - Other Services and Operating Expenditures	\$	73,3
			7425 Expanded Learning Opp Prop98 Total		\$	73,3
			3226 After School Educ & Safety	1 - Certificated Salaries	\$	2,46
			ozzo / mor odnoci zado d odnocj	3 - Benefits	\$	5
				5 - Other Services and Operating Expenditures	\$	85,1
			3226 After School Educ & Safety Total	o other convices and operating Experiances	\$	88,1
		131 Laurel Elementary Total	Jazo Antor Concor Educ & Carety Total			3,848,2
		115 Emerson Elementary	0000 General Purpose-unrestricted	1 - Certificated Salaries	\$	975.3
		110 Linerson Elementary	0000 General Lulpose-unitestricted	2 - Classified Salaries	\$	87,3
				3 - Benefits	\$,
						456,5
				4 - Books & Supplies	\$	13,91
				5 - Other Services and Operating Expenditures	\$	3,18
			0000 General Purpose-unrestricted Total		\$	1,536,3

Sum of Expenditure						
Fund	Site Type	Site Code	Resource Code	Classification	Total	
	Elementary School	115 Emerson Elementary	0002 Unrestricted Supplemental	1 - Certificated Salaries	\$	55,514
				2 - Classified Salaries	\$	109,862
				3 - Benefits	\$	72,753
				4 - Books & Supplies	\$	-
				5 - Other Services and Operating Expenditures	\$	20,000
			0002 Unrestricted Supplemental Total		\$	258,129
			3010 Title I-Basic Grant Low Income	1 - Certificated Salaries	\$	56,258
				2 - Classified Salaries	\$	10,879
				3 - Benefits	\$	25,556
				4 - Books & Supplies	\$	-
				5 - Other Services and Operating Expenditures	\$	-
			3010 Title I-Basic Grant Low Income Total		\$	92,694
	3182 ESSA: Comp Support		3182 ESSA: Comp Support & Improvmt	1 - Certificated Salaries	\$	103,258
			3 - Benefits	\$	39,832	
				4 - Books & Supplies	\$	2,519
				5 - Other Services and Operating Expenditures	\$	2,375
		3182 ESSA: Comp Support & Improvmt T		\$	147,984	
			3212 ESSER II	2 - Classified Salaries	\$	748
				3 - Benefits	\$	85
				5 - Other Services and Operating Expenditures	\$	15,000
			3212 ESSER II Total		\$	15,833
			3213 ESSER III	1 - Certificated Salaries	\$	57,115
			02.0 2002	2 - Classified Salaries	\$	69,936
				3 - Benefits	\$	12,983
		3213 ESSER III Total	0 - Belielle	\$	140,034	
			3310 Se-idea Basic Grant Pl94-142	2 - Classified Salaries	\$	133,706
			33 10 Se-Idea Basic Grant 1 194-142	3 - Benefits	\$	132,065
			3310 Se-idea Basic Grant Pl94-142 Total	3 - Delients	\$	265,771
			4127 Title 4-Student Support	4 - Books & Supplies	\$	8,974
			4127 Title 4-Student Support Total	4 - Books & Supplies	\$ \$	8,974
			6010 After School Learning&safehood	1 - Certificated Salaries	\$	0,374
			00 TO Alter School Learning & Sale 1000	4 - Books & Supplies	\$	-
				5 - Other Services and Operating Expenditures	\$	11,122
			CO40 After Cabaal Lagrating Castabaad Ta	• · · · · · · · · · · · · · · · · · · ·		
			6010 After School Learning&safehood To		\$	11,122 484,445
			6500 Special Education	1 - Certificated Salaries	\$ \$	
				2 - Classified Salaries	\$	178,201
			0500 On!-! Education Tatal	3 - Benefits		400,937
			6500 Special Education Total		\$	1,063,583
			9011 Donations	4 - Books & Supplies	\$	1,756
			9011 Donations Total	4. Bartla 9. Camalia	\$	1,756
			9059 Philanthropic Ventures Fndn	4 - Books & Supplies	\$	-
			9059 Philanthropic Ventures Fndn Total		\$	-
			9334 Measure G, Parcel Tax	1 - Certificated Salaries	\$	81,816
				2 - Classified Salaries	\$	26,655
				3 - Benefits	\$	53,662
				4 - Books & Supplies	\$	-
				5 - Other Services and Operating Expenditures	\$	22,000
			9334 Measure G, Parcel Tax Total		\$	184,133
			9337 PTA LOCAL SCHOOLS	2 - Classified Salaries	\$	977
				3 - Benefits	\$	339
				4 - Books & Supplies	\$	492
			9337 PTA LOCAL SCHOOLS Total		\$	1,808

Sum of Expenditure Fund	Site Type	Site Code	Resource Code	Classification	Tota	
01 General Fund	Elementary School	115 Emerson Elementary	9342 Golden State Warriors Grant	4 - Books & Supplies	\$	_
	Liementary School	113 Emerson Elementary	9342 Golden State Warriors Grant Total	4 - Books & Supplies	\$	
			7425 Expanded Learning Opp Prop98	2 - Classified Salaries	\$	32,205
			7423 Expanded Learning Opp 1 10p90	3 - Benefits	\$	14,647
				5 - Other Services and Operating Expenditures	\$	14,047
			7425 Expanded Learning Opp Prop98 Tot		\$	46,853
			3226 After School Educ & Safety	1 - Certificated Salaries	\$	•
			3220 Alter School Educ & Salety	3 - Benefits	\$	2,416 533
				5 - Other Services and Operating Expenditures	\$	112,273
		1155 51 1 7.1	3226 After School Educ & Safety Total		\$	115,221
		115 Emerson Elementary Total			\$	3,890,226
		168 Carl B. Munck Elementary	0000 General Purpose-unrestricted	1 - Certificated Salaries	\$	642,712
				2 - Classified Salaries	\$	73,295
				3 - Benefits	\$	291,300
				4 - Books & Supplies	\$	3,701
				5 - Other Services and Operating Expenditures	\$	848
			0000 General Purpose-unrestricted Total		\$	1,011,856
			0002 Unrestricted Supplemental	1 - Certificated Salaries	\$	89,393
				3 - Benefits	\$	31,519
				4 - Books & Supplies	\$	-
			0002 Unrestricted Supplemental Total		\$	120,911
			3010 Title I-Basic Grant Low Income	1 - Certificated Salaries	\$	13,040
				3 - Benefits	\$	4,325
				4 - Books & Supplies	\$	30,801
			5 - Other Services and Operating Expenditures	\$	6,427	
		3010 Title I-Basic Grant Low Income Tota		\$	54,592	
			3212 ESSER II	2 - Classified Salaries	\$	45,192
			OZ 1Z ZOOZIK II	3 - Benefits	\$	26,655
			3212 ESSER II Total	o - Beriella	\$	71,847
			3213 ESSER III	1 - Certificated Salaries	\$	38,271
			3213 E33EK III	2 - Classified Salaries	\$	30,839
				3 - Benefits	\$	7,075
			2042 FOOED III Total	3 - Deficitis		
			3213 ESSER III Total	O. Classified Calarias	\$	76,185
			3310 Se-idea Basic Grant Pl94-142	2 - Classified Salaries	\$ \$	93,487
				3 - Benefits		115,666
			3310 Se-idea Basic Grant Pl94-142 Total		\$	209,153
			4127 Title 4-Student Support	4 - Books & Supplies	\$	2,465
			4127 Title 4-Student Support Total		\$	2,465
			6010 After School Learning&safehood	2 - Classified Salaries	\$	6,485
				3 - Benefits	\$	3,500
				5 - Other Services and Operating Expenditures	\$	(3,958
			6010 After School Learning&safehood To		\$	6,027
			6500 Special Education	1 - Certificated Salaries	\$	235,922
				2 - Classified Salaries	\$	133,874
				3 - Benefits	\$	268,788
			6500 Special Education Total		\$	638,583
			9334 Measure G, Parcel Tax	1 - Certificated Salaries	\$	120,567
			·	2 - Classified Salaries	\$	23,633
				3 - Benefits	\$	65,342
				4 - Books & Supplies	\$	21,705
			9334 Measure G, Parcel Tax Total		\$	231,247
			·	2 - Classified Salaries	\$	70,860
			7425 Expanded Learning Opp Prop98	Z - Classified Salaries	Ф	10,000

Sum of Expenditure Fund	Site Type	Site Code	Resource Code	Classification	Total	
01 General Fund	Elementary School	168 Carl B. Munck Elementary	7425 Expanded Learning Opp Prop98	3 - Benefits	\$	40,230
Or General Fullu	Elementary School	100 Carl B. Wurlck Elementary	7425 Expanded Learning Opp Prop98 Total		\$ \$	111,089
			3226 After School Educ & Safety	1 - Certificated Salaries	\$	111,089
			3220 Aitel School Educ & Salety	2 - Classified Salaries	\$	46.757
				3 - Benefits	\$	23,426
				4 - Books & Supplies	\$	20,420
				5 - Other Services and Operating Expenditures	\$	59,227
			3226 After School Educ & Safety Total	0 - Other Oct vices and Operating Experiences	\$	129,410
		168 Carl B. Munck Elementary Total			\$	2,663,367
		181 Encompass Academy	0000 General Purpose-unrestricted	1 - Certificated Salaries	\$	1,125,733
		101 Encompass Academy	0000 General i dipose-unicstricted	2 - Classified Salaries	\$	60.985
				3 - Benefits	\$	524,178
				5 - Other Services and Operating Expenditures	\$	4,300
			0000 General Purpose-unrestricted Total	0 - Other Oct vices and Operating Experiences	\$	1,715,196
			0002 Unrestricted Supplemental	1 - Certificated Salaries	\$	102,501
			3302 Officerated Supplemental	3 - Benefits	\$	34,153
				4 - Books & Supplies	\$	14.236
				5 - Other Services and Operating Expenditures	\$	107,442
			0002 Unrestricted Supplemental Total	0 - Other Oct vices and Operating Experiences	\$	258,331
			0003 Unrestricted Concentration	1 - Certificated Salaries	\$	31,651
			0000 Officstricted Officertation	2 - Classified Salaries	\$	3,299
				3 - Benefits	\$	7,686
				4 - Books & Supplies	\$	2,989
			0003 Unrestricted Concentration Total	_4 - Воока и опрыса	\$	45,625
		3010 Title I-Basic Grant Low Income	1 - Certificated Salaries	\$	80,705	
			OUTO THE F Basic Grant Low mounts	3 - Benefits	\$	37,045
				4 - Books & Supplies	\$	8,966
			3010 Title I-Basic Grant Low Income Total		\$	126,716
			3212 ESSER II	1 - Certificated Salaries	\$	47,581
			02.12.2002.11.11	2 - Classified Salaries	\$	29.769
				3 - Benefits	\$	31,152
				5 - Other Services and Operating Expenditures	\$	45,830
			3212 ESSER II Total	o outer convicts and operating Expenditures	\$	154,331
			3213 ESSER III	1 - Certificated Salaries	\$	55.193
				2 - Classified Salaries	\$	29,679
				3 - Benefits	\$	8.695
			3213 ESSER III Total		\$	93,566
			3310 Se-idea Basic Grant Pl94-142	2 - Classified Salaries	\$	136,207
				3 - Benefits	\$	95,690
			3310 Se-idea Basic Grant Pl94-142 Total	•	\$	231,896
			4127 Title 4-Student Support	4 - Books & Supplies	\$	399
				5 - Other Services and Operating Expenditures	\$	11,200
			4127 Title 4-Student Support Total	. 5	\$	11,599
			6010 After School Learning&safehood	5 - Other Services and Operating Expenditures	\$	29,669
			6010 After School Learning&safehood Tot		\$	29,669
			6500 Special Education	1 - Certificated Salaries	\$	214,394
			·	2 - Classified Salaries	\$	41,962
				3 - Benefits	\$	148,359
			6500 Special Education Total		\$	404,715
			9011 Donations	4 - Books & Supplies	\$	19,845
			9011 Donations Total		\$	19,845

Sum of Expenditure	011 -	37. 2. 1		01 : " :		
Fund	Site Type	Site Code	Resource Code	Classification	Tota	
	Elementary School	181 Encompass Academy	9059 Philanthropic Ventures Fndn Total		\$	114
			9334 Measure G, Parcel Tax	1 - Certificated Salaries	\$	59,560
				3 - Benefits	\$	22,412
			9334 Measure G, Parcel Tax Total		\$	81,972
			7425 Expanded Learning Opp Prop98	5 - Other Services and Operating Expenditures	\$	25,000
			7425 Expanded Learning Opp Prop98 Tot		\$	25,000
			3226 After School Educ & Safety	2 - Classified Salaries	\$	2,636
				3 - Benefits	\$	921
				5 - Other Services and Operating Expenditures	\$	101,804
			3226 After School Educ & Safety Total		\$	105,361
		181 Encompass Academy Total			\$	3,303,937
	Elementary School Tota	1			\$	169,411,446
	Middle School	201 Claremont Middle	0000 General Purpose-unrestricted	1 - Certificated Salaries	\$	1,339,355
				2 - Classified Salaries	\$	176,891
				3 - Benefits	\$	734,914
				4 - Books & Supplies	\$	30,426
				5 - Other Services and Operating Expenditures	\$	2,530
			0000 General Purpose-unrestricted Total	· · · · ·	\$	2,284,115
			0002 Unrestricted Supplemental	1 - Certificated Salaries	\$	94,790
				2 - Classified Salaries	\$	21,598
				3 - Benefits	\$	42,574
				5 - Other Services and Operating Expenditures	\$	24,000
			0002 Unrestricted Supplemental Total	o outer convices and operating Expenditures	\$	182,963
			0004 Central Concentration	1 - Certificated Salaries	\$	17,073
			0004 Ochital Conochitation	3 - Benefits	\$	5,344
			0004 Central Concentration Total	o - Beliella	\$	22,417
			3010 Title I-Basic Grant Low Income	1 - Certificated Salaries	\$	38,678
			3 -	3 - Benefits	\$	8,529
				4 - Books & Supplies	\$	16,354
					\$	25,000
			0040 Title I Deele Onest I am Income Tata	5 - Other Services and Operating Expenditures		
			3010 Title I-Basic Grant Low Income Tota 3212 ESSER II	1 - Certificated Salaries	\$	88,560
			3212 ESSER II		\$	52,092
				2 - Classified Salaries	\$	600
				3 - Benefits	\$	23,478
			3212 ESSER II Total		\$	76,170
			3213 ESSER III	1 - Certificated Salaries	\$	79,309
				2 - Classified Salaries	\$	48,602
				3 - Benefits	\$	12,007
			3213 ESSER III Total		\$	139,917
			3310 Se-idea Basic Grant Pl94-142	2 - Classified Salaries	\$	165,533
				3 - Benefits	\$	140,332
			3310 Se-idea Basic Grant Pl94-142 Total		\$	305,865
			6010 After School Learning&safehood	5 - Other Services and Operating Expenditures	\$	10,682
			6010 After School Learning&safehood To	tal	\$	10,682
			6500 Special Education	1 - Certificated Salaries	\$	385,193
				2 - Classified Salaries	\$	110,346
				3 - Benefits	\$	323,812
			6500 Special Education Total		\$	819,352
			9011 Donations	4 - Books & Supplies	\$	- 0.0,002
			9011 Donations Total	. 255 а Сарриос	\$	
			9283 Salesforce.org	1 - Certificated Salaries	\$	
			0200 Galesione.org	2 - Classified Salaries	\$	79,861
				2 - Classilleu Salalles	Φ	19,001

Sum of Expenditure Fund	Site Type	Site Code	Resource Code	Classification	Total	
01 General Fund	Middle School	201 Claremont Middle	9283 Salesforce.org	3 - Benefits	\$	34,151
	Wildule Scribbl	201 Glateriloni Midule	9200 Galesione.org	4 - Books & Supplies	\$	26,846
				5 - Other Services and Operating Expenditures	\$	7,500
			9283 Salesforce.org Total	0 - Other Dervices and Operating Expenditures	\$ \$	148,359
			9332 Measure G1 Parcel Tx	1 - Certificated Salaries	\$	52,927
			9552 Weasure GT Faicer TX	3 - Benefits	\$	16.567
				4 - Books & Supplies	φ \$	10,507
				5 - Other Services and Operating Expenditures	\$ \$	20.000
			9332 Measure G1 Parcel Tx Total	5 - Other Services and Operating Expericitures	φ \$	89,494
			9334 Measure G, Parcel Tax	1 - Certificated Salaries		88,561
			9554 Measure G, Farcer Tax	3 - Benefits	\$	45.975
			9334 Measure G, Parcel Tax Total	3 - Delients	φ \$	134.536
			9337 PTA LOCAL SCHOOLS	1 - Certificated Salaries	 \$	35,619
			9337 PTA LOCAL SCHOOLS		э \$	35,201
			3 - Benefits	2 - Classified Salaries	\$ \$	26.124
					\$	- ,
				4 - Books & Supplies	-	7,579
				5 - Other Services and Operating Expenditures	\$	404
			9337 PTA LOCAL SCHOOLS Total	0.01.15.10.1.1	\$	104,523
			7425 Expanded Learning Opp Prop98	2 - Classified Salaries	\$	48,227
				3 - Benefits	\$	13,308
			7425 Expanded Learning Opp Prop98 Tot		\$	61,535
			3226 After School Educ & Safety	2 - Classified Salaries	\$	5,195
				3 - Benefits	\$	992
				5 - Other Services and Operating Expenditures	\$	83,366
			3226 After School Educ & Safety Total		\$	89,553
		201 Claremont Middle Total			\$	4,558,041
		203 Frick Middle 0000	0000 General Purpose-unrestricted	1 - Certificated Salaries	\$	
				2 - Classified Salaries	\$	135
				3 - Benefits	\$	47
			0000 General Purpose-unrestricted Total		\$	182
			9011 Donations	4 - Books & Supplies	\$	-
			9011 Donations Total		\$	
		203 Frick Middle Total			\$	182
		204 West Oakland Middle	0000 General Purpose-unrestricted	1 - Certificated Salaries	\$	693,931
				2 - Classified Salaries	\$	114,707
				3 - Benefits	\$	319,050
				4 - Books & Supplies	\$	10,318
			0000 General Purpose-unrestricted Total		\$	1,138,006
			0002 Unrestricted Supplemental	1 - Certificated Salaries	\$	47,536
				2 - Classified Salaries	\$	53,200
				3 - Benefits	\$	48,842
				4 - Books & Supplies	\$	5,910
			0002 Unrestricted Supplemental Total		\$	155,488
			0003 Unrestricted Concentration	1 - Certificated Salaries	\$	11,359
				3 - Benefits	\$	4,295
			0003 Unrestricted Concentration Total		\$	15,653
			0004 Central Concentration	1 - Certificated Salaries	\$	61,934
				2 - Classified Salaries	\$	73,908
				3 - Benefits	\$	72,764
			0004 Central Concentration Total		\$	208,605
			3010 Title I-Basic Grant Low Income	1 - Certificated Salaries	\$	49,059
			CO.O THE PAGE CHAIR LOW MOOTIC	2 - Classified Salaries	\$	4,330

Sum of Expenditure	Cit- Turn	Cita Cada	December Code	Classification	T	
Fund	Site Type	Site Code	Resource Code	Classification	Total	20.507
	Middle School	204 West Oakland Middle	3010 Title I-Basic Grant Low Income	3 - Benefits	\$	20,597
				4 - Books & Supplies	\$	3,935
				5 - Other Services and Operating Expenditures	\$	2,148
			3010 Title I-Basic Grant Low Income Total		\$	80,068
			3212 ESSER II	1 - Certificated Salaries	\$	95,235
				2 - Classified Salaries	\$	-
				3 - Benefits	\$	40,534
			3212 ESSER II Total		\$	135,768
			3213 ESSER III	1 - Certificated Salaries	\$	52,211
				2 - Classified Salaries	\$	45,693
				3 - Benefits	\$	9,777
			3213 ESSER III Total		\$	107,681
			3310 Se-idea Basic Grant Pl94-142	2 - Classified Salaries	\$	33,776
			00 10 00 1404 Bacis Grant 10 1 1 12	3 - Benefits	\$	11,565
			3310 Se-idea Basic Grant Pl94-142 Total	0 - Beliella	\$	45,341
			4127 Title 4-Student Support	2 - Classified Salaries	\$	40,341
			4127 Title 4-Student Support	3 - Benefits	\$	
					-	
				4 - Books & Supplies	\$	569
			4127 Title 4-Student Support Total		\$	569
		6010 After School Learning&safehood	5 - Other Services and Operating Expenditures	\$	62,768	
		6010 After School Learning&safehood Tot		\$	62,768	
			6500 Special Education	1 - Certificated Salaries	\$	164,770
			2 - Classified Salaries	\$	30,689	
			3 - Benefits	\$	85,416	
		6500 Special Education Total		\$	280,875	
			9011 Donations	1 - Certificated Salaries	\$	447
				3 - Benefits	\$	23
			4 -	4 - Books & Supplies	\$	_
			9011 Donations Total	. Books & supplies	\$	469
			9197 Chvrn Grp - Prj Lead The Way	4 - Books & Supplies	\$	
			9197 Chvrn Grp - Prj Lead The Way	4 - Books & Supplies	\$	
			9283 Salesforce.org	1 - Certificated Salaries	\$	113,897
			9203 Salesiorce.org			
				2 - Classified Salaries	\$	9,622
				3 - Benefits	\$	48,689
				4 - Books & Supplies	\$	651
				5 - Other Services and Operating Expenditures	\$	4,425
			9283 Salesforce.org Total		\$	177,284
			9332 Measure G1 Parcel Tx	1 - Certificated Salaries	\$	27,961
				3 - Benefits	\$	6,213
				4 - Books & Supplies	\$	-
				5 - Other Services and Operating Expenditures	\$	79,000
			9332 Measure G1 Parcel Tx Total		\$	113,174
			9334 Measure G, Parcel Tax	2 - Classified Salaries	\$	19,917
				3 - Benefits	\$	6,819
				4 - Books & Supplies	\$	10,000
				5 - Other Services and Operating Expenditures	\$	23,500
			9334 Measure G, Parcel Tax Total	O Carol Col vices and Operating Expenditures	\$	60,236
				2 - Classified Salaries	\$	96,380
			7425 Expanded Learning Opp Prop98			
				3 - Benefits	\$	41,062
			7425 Expanded Learning Opp Prop98 Total		\$	137,442
			3226 After School Educ & Safety	1 - Certificated Salaries	\$	1,309
				2 - Classified Salaries	\$	8,404

Sum of Expenditure Fund	Site Type	Site Code	Resource Code	Classification	Total	
01 General Fund	Middle School	204 West Oakland Middle	3226 After School Educ & Safety	3 - Benefits	\$	1,828
	·····auio Soilissi	20 / 11 oct Gamana maans	calco / intel control and a carety	5 - Other Services and Operating Expenditures	\$	99,833
			3226 After School Educ & Safety Total		\$	111,375
		204 West Oakland Middle Total			\$	2,830,804
		206 Bret Harte Middle	0000 General Purpose-unrestricted	1 - Certificated Salaries	\$	1,426,814
			· ·	2 - Classified Salaries	\$	113,827
				3 - Benefits	\$	709,179
				4 - Books & Supplies	\$	10,350
				5 - Other Services and Operating Expenditures	\$	17,668
			0000 General Purpose-unrestricted Total		\$	2,277,837
			0002 Unrestricted Supplemental	1 - Certificated Salaries	\$	120,524
				2 - Classified Salaries	\$	68,126
				3 - Benefits	\$	70,693
				4 - Books & Supplies	\$	22,465
				5 - Other Services and Operating Expenditures	\$	5,994
			0002 Unrestricted Supplemental Total		\$	287,802
			0003 Unrestricted Concentration	1 - Certificated Salaries	\$	45,413
				3 - Benefits	\$	23,187
				4 - Books & Supplies	\$	-
			0003 Unrestricted Concentration Total		\$	68,601
			0004 Central Concentration	1 - Certificated Salaries	\$	223,269
				2 - Classified Salaries	\$	65,372
				3 - Benefits	\$	123,952
			0004 Central Concentration Total		\$	412,593
		0005 Central Supplemental	1 - Certificated Salaries	\$	-	
				3 - Benefits	\$	-
			0005 Central Supplemental Total		\$	-
			3010 Title I-Basic Grant Low Income	1 - Certificated Salaries	\$	71,766
			3 - Benefits	2 - Classified Salaries	\$	13,842
				3 - Benefits	\$	37,122
				4 - Books & Supplies	\$	64,910
				5 - Other Services and Operating Expenditures	\$	-
			3010 Title I-Basic Grant Low Income Total		\$	187,640
			3182 ESSA: Comp Support & Improvmt	1 - Certificated Salaries	\$	172,286
				3 - Benefits	\$	83,940
				4 - Books & Supplies	\$	-
			3182 ESSA: Comp Support & Improvmt T	otal	\$	256,226
			3212 ESSER II	1 - Certificated Salaries	\$	211,203
				2 - Classified Salaries	\$	2,400
				3 - Benefits	\$	84,764
			3212 ESSER II Total		\$	298,366
			3213 ESSER III	1 - Certificated Salaries	\$	117,593
				2 - Classified Salaries	\$	48,121
				3 - Benefits	\$	17,303
			3213 ESSER III Total		\$	183,016
			3310 Se-idea Basic Grant Pl94-142	2 - Classified Salaries	\$	104,565
				3 - Benefits	\$	69,859
			3310 Se-idea Basic Grant Pl94-142 Total		\$	174,423
			4124 T Iv 21st Century Com Learning	5 - Other Services and Operating Expenditures	\$	32,624
			4124 T Iv 21st Century Com Learning Total		\$	32,624
			4127 Title 4-Student Support	1 - Certificated Salaries	\$	-
				3 - Benefits	\$	

Sum of Expenditure	Cito Tyme	Site Code	Pagetree Code	Classification	Total	
Fund	Site Type		Resource Code			
	Middle School	206 Bret Harte Middle	4127 Title 4-Student Support	4 - Books & Supplies	\$	17,606
			4127 Title 4-Student Support Total	5 01 00 00 00 00 00 00 00 00 00 00 00 00	\$	17,606
			6010 After School Learning&safehood	5 - Other Services and Operating Expenditures	\$	38,828
			6010 After School Learning&safehood To		\$	38,828
			6500 Special Education	1 - Certificated Salaries	\$	746,268
				2 - Classified Salaries	\$	154,013
				3 - Benefits	\$	433,205
			6500 Special Education Total		\$	1,333,487
			9011 Donations	4 - Books & Supplies	\$	-
			9011 Donations Total		\$	-
			9283 Salesforce.org	1 - Certificated Salaries	\$	89,833
				3 - Benefits	\$	24,100
				4 - Books & Supplies	\$	9,706
				5 - Other Services and Operating Expenditures	\$	621
			9283 Salesforce.org Total		\$	124,260
			9332 Measure G1 Parcel Tx	1 - Certificated Salaries	\$	160,811
				3 - Benefits	\$	60,629
				4 - Books & Supplies	\$	1,426
			9332 Measure G1 Parcel Tx Total	-	\$	222,866
			9334 Measure G, Parcel Tax	1 - Certificated Salaries	\$	72,780
				2 - Classified Salaries	\$	30,181
				3 - Benefits	\$	43,531
				4 - Books & Supplies	\$	7,164
			9334 Measure G, Parcel Tax Total		\$	153,657
		7425 Expanded Learning Opp Prop98	1 - Certificated Salaries	\$	47,517	
			7-120 Expanded Econtining Opp 1 Topoo	2 - Classified Salaries	\$	40,654
				3 - Benefits	\$	48,065
			7425 Expanded Learning Opp Prop98 To	_	\$	136,236
			3226 After School Educ & Safety	1 - Certificated Salaries	\$	130,230
			3226 After School Educ & Salety	2 - Classified Salaries	\$	6.605
						-,
				3 - Benefits	\$	1,032
				5 - Other Services and Operating Expenditures	\$	97,584
			3226 After School Educ & Safety Total		\$	105,221
		206 Bret Harte Middle Total			\$	6,311,288
		210 Edna Brewer Middle	0000 General Purpose-unrestricted	1 - Certificated Salaries	\$	2,257,587
				2 - Classified Salaries	\$	196,883
				3 - Benefits	\$	1,059,050
				4 - Books & Supplies	\$	45,800
				5 - Other Services and Operating Expenditures	\$	12,355
			0000 General Purpose-unrestricted Total		\$	3,571,675
			0002 Unrestricted Supplemental	1 - Certificated Salaries	\$	163,973
				2 - Classified Salaries	\$	6,355
				3 - Benefits	\$	52,057
				4 - Books & Supplies	\$	-
				5 - Other Services and Operating Expenditures	\$	86,000
			0002 Unrestricted Supplemental Total		\$	308,385
			0004 Central Concentration	1 - Certificated Salaries	\$	11,912
				3 - Benefits	\$	4,542
			0004 Central Concentration Total		\$	16,454
			3010 Title I-Basic Grant Low Income	1 - Certificated Salaries	\$	45,147
			JOIN THE I-DASIC GIAIR LOW INCOME	2 - Classified Salaries	\$	68,601
				2 - Classified Salaries 3 - Benefits	\$	
				3 - DellelliS	Ф	40,630

- und	Site Type	Site Code	Resource Code	Classification	Total	
01 General Fund	Middle School	210 Edna Brewer Middle	3010 Title I-Basic Grant Low Income	4 - Books & Supplies	\$	5,87
				5 - Other Services and Operating Expenditures	\$	3,71
			3010 Title I-Basic Grant Low Income Tota	Ī	\$	163,96
			3212 ESSER II	1 - Certificated Salaries	\$	187,07
				3 - Benefits	\$	67,37
			3212 ESSER II Total		\$	254,44
			3213 ESSER III	1 - Certificated Salaries	\$	123,17
				2 - Classified Salaries	\$	61,29
				3 - Benefits	\$	18,71
			3213 ESSER III Total		\$	203,18
			3310 Se-idea Basic Grant Pl94-142	2 - Classified Salaries	\$	240,97
				3 - Benefits	\$	161,74
			3310 Se-idea Basic Grant Pl94-142 Total		\$	402,72
			6010 After School Learning&safehood	5 - Other Services and Operating Expenditures	\$	16,71
			6010 After School Learning&safehood To	tal	\$	16,71
			6500 Special Education	1 - Certificated Salaries	\$	524,45
				2 - Classified Salaries	\$	139,66
				3 - Benefits	\$	333,36
			6500 Special Education Total		\$	997,48
			9011 Donations	1 - Certificated Salaries	\$	7,66
				3 - Benefits	\$	1,57
				4 - Books & Supplies	\$	
			9011 Donations Total		\$	9,23
			9283 Salesforce.org	1 - Certificated Salaries	\$	117,626
			3 - Benefits	\$	50,158	
			4 - Books & Supplies	\$		
			9283 Salesforce.org Total		\$	167,784
			9332 Measure G1 Parcel Tx 1 - Certificated Salaries 3 - Benefits 4 - Books & Supplies	1 - Certificated Salaries	\$	129,73
				3 - Benefits	\$	47,36
				4 - Books & Supplies	\$	4,71
				5 - Other Services and Operating Expenditures	\$	25,67
			9332 Measure G1 Parcel Tx Total		\$	207,479
			9334 Measure G, Parcel Tax	1 - Certificated Salaries	\$	142,290
				3 - Benefits	\$	49,075
			9334 Measure G, Parcel Tax Total		\$	191,365
			9337 PTA LOCAL SCHOOLS	4 - Books & Supplies	\$,
			9337 PTA LOCAL SCHOOLS Total		\$	
			7425 Expanded Learning Opp Prop98	2 - Classified Salaries	\$	
			7425 Expanded Learning Opp Prop98 Tot	tal	\$	
			3226 After School Educ & Safety	1 - Certificated Salaries	\$	2,06
			•	3 - Benefits	\$	45
				4 - Books & Supplies	\$	
				5 - Other Services and Operating Expenditures	\$	126,479
			3226 After School Educ & Safety Total	- ' ' '	\$	128,993
		210 Edna Brewer Middle Total			\$	6,639,888
		211 Montera Middle	0000 General Purpose-unrestricted	1 - Certificated Salaries	\$	1,975,76
				2 - Classified Salaries	\$	162,720
				3 - Benefits	\$	982,45
				4 - Books & Supplies	\$	4,109
				5 - Other Services and Operating Expenditures	\$	2,001
			0000 General Purpose-unrestricted Total		\$	3,127,046
			0002 Unrestricted Supplemental	1 - Certificated Salaries	\$	211,160

Sum of Expenditure						
Fund	Site Type	Site Code	Resource Code	Classification	Total	
01 General Fund	Middle School	211 Montera Middle	0002 Unrestricted Supplemental	3 - Benefits	\$	86,502
				4 - Books & Supplies	\$	180
			0002 Unrestricted Supplemental Total		\$	297,841
			0004 Central Concentration	1 - Certificated Salaries	\$	16,974
				3 - Benefits	\$	8,986
			0004 Central Concentration Total		\$	25,960
			3010 Title I-Basic Grant Low Income	1 - Certificated Salaries	\$	21,860
				2 - Classified Salaries	\$	69,945
				3 - Benefits	\$	43,786
				4 - Books & Supplies	\$	7,380
				5 - Other Services and Operating Expenditures	\$	-
			3010 Title I-Basic Grant Low Income Tota		\$	142,970
			3212 ESSER II	1 - Certificated Salaries	\$	180,804
				2 - Classified Salaries	\$	1,200
				3 - Benefits	\$	67,921
				5 - Other Services and Operating Expenditures	\$	70,000
			3212 ESSER II Total	-	\$	319,925
			3213 ESSER III	1 - Certificated Salaries	\$	113,964
				2 - Classified Salaries	\$	55,072
				3 - Benefits	\$	17,052
			3213 ESSER III Total		\$	186,088
			3310 Se-idea Basic Grant Pl94-142	2 - Classified Salaries	\$	206,753
				3 - Benefits	\$	130,713
			3310 Se-idea Basic Grant Pl94-142 Total		\$	337,466
			6500 Special Education	1 - Certificated Salaries	\$	608,954
				2 - Classified Salaries	\$	158,225
				3 - Benefits	\$	450,860
			6500 Special Education Total		\$	1,218,039
				1 - Certificated Salaries	\$	4,620
				2 - Classified Salaries	\$	503
				3 - Benefits	\$	1,118
				4 - Books & Supplies	\$	3,185
				5 - Other Services and Operating Expenditures	\$	2,399
			9011 Donations Total		\$	11.825
			9283 Salesforce.org	1 - Certificated Salaries	\$	75,898
				3 - Benefits	\$	25.342
				4 - Books & Supplies	\$	1,333
				5 - Other Services and Operating Expenditures	\$	50,000
			9283 Salesforce.org Total		\$	152,573
			9332 Measure G1 Parcel Tx	1 - Certificated Salaries	\$	113,145
				3 - Benefits	\$	60,579
				4 - Books & Supplies	\$	11,262
			9332 Measure G1 Parcel Tx Total	·	\$	184,986
			9334 Measure G, Parcel Tax	1 - Certificated Salaries	\$	108,060
				3 - Benefits	\$	69,807
			9334 Measure G, Parcel Tax Total		\$	177,867
		211 Montera Middle Total	maddid e, i alder ian lotal			6,182,583
		212 Roosevelt Middle	0000 General Purpose-unrestricted	1 - Certificated Salaries		1,477,488
		2.2.10000.01000	1100 Constant appearant controlled	2 - Classified Salaries	\$	84,037
				3 - Benefits	\$	648,292
				4 - Books & Supplies	\$	4,416
				5 - Other Services and Operating Expenditures	\$	3,870
				O Gardi Col vioco and Operating Experialtales	Ψ	0,010

Sum of Expenditure						
Fund	Site Type	Site Code	Resource Code	Classification	Total	
01 General Fund	Middle School	212 Roosevelt Middle	0000 General Purpose-unrestricted	6 - Capital Outlay	\$	30,776
			0000 General Purpose-unrestricted Total		\$	2,248,879
			0002 Unrestricted Supplemental	1 - Certificated Salaries	\$	250,248
				2 - Classified Salaries	\$	31,301
				3 - Benefits	\$	106,295
				4 - Books & Supplies	\$	29,365
			0002 Unrestricted Supplemental Total		\$	417,208
			0003 Unrestricted Concentration	1 - Certificated Salaries	\$	33,755
				2 - Classified Salaries	\$	25,386
				3 - Benefits	\$	26,998
				4 - Books & Supplies	\$	-
			0003 Unrestricted Concentration Total		\$	86,139
			0004 Central Concentration	1 - Certificated Salaries	\$	278,821
				2 - Classified Salaries	\$	76,159
				3 - Benefits	\$	158,974
			0004 Central Concentration Total		\$	513,954
			3010 Title I-Basic Grant Low Income	1 - Certificated Salaries	\$	155,115
				2 - Classified Salaries	\$	-
				3 - Benefits	\$	52,053
				4 - Books & Supplies	\$	3,000
			3010 Title I-Basic Grant Low Income Total		\$	210,168
			3212 ESSER II	1 - Certificated Salaries	\$	24,884
				2 - Classified Salaries	\$	1,200
				3 - Benefits	\$	10,760
		3212 ESSER II Total		\$	36,844	
			3213 ESSER III	1 - Certificated Salaries	\$	105,211
				2 - Classified Salaries	\$	28,645
				3 - Benefits	\$	11,789
			3213 ESSER III Total		\$	145,645
			3310 Se-idea Basic Grant Pl94-142	2 - Classified Salaries	\$	68,871
				3 - Benefits	\$	80,368
			3310 Se-idea Basic Grant Pl94-142 Total		\$	149,239
			4124 T Iv 21st Century Com Learning	4 - Books & Supplies	\$,
				5 - Other Services and Operating Expenditures	\$	153,569
			4124 T Iv 21st Century Com Learning Total		\$	153,569
			4127 Title 4-Student Support	4 - Books & Supplies	\$	-
				5 - Other Services and Operating Expenditures	\$	
			4127 Title 4-Student Support Total		\$	_
			6010 After School Learning&safehood	5 - Other Services and Operating Expenditures	\$	10,336
			6010 After School Learning&safehood To		\$	10,336
			6500 Special Education	1 - Certificated Salaries	\$	368,800
			1100 oponia Education	2 - Classified Salaries	\$	168,909
				3 - Benefits	\$	338,020
			6500 Special Education Total	5 25.15.13	\$	875,729
			7422 In-Person Instruction (IPI)	2 - Classified Salaries	\$	2,000
				3 - Benefits	\$	241
			7422 In-Person Instruction (IPI) Total	o Bononia	\$	2,241
			9013 Next Generation Learning	4 - Books & Supplies	\$	2,271
			9013 Next Generation Learning Total	- Booke & Oupplies	\$	
			9283 Salesforce.org	1 - Certificated Salaries	\$	95,285
		0200 Galcsiolog.org	3 - Benefits	\$	21,487	
				4 - Books & Supplies	\$	21,401
				4 - Doors of Subblies	φ	

Sum of Expenditure	Cite T-	Sito Code	Pagauras Cada	Classification	T1	
Fund	Site Type	Site Code	Resource Code	Classification	Total	440 770
	Middle School	212 Roosevelt Middle	9283 Salesforce.org Total	4 Pagka & Cumpling	\$	116,772
			9305 Educate 78 -asp.pri.prg.	4 - Books & Supplies	\$	-
			9305 Educate 78 -asp.pri.prg. Total	1 Contificated Colories	\$	122.000
			9332 Measure G1 Parcel Tx	1 - Certificated Salaries	\$	133,990
				3 - Benefits	\$	49,695
				4 - Books & Supplies	\$	6,923
				5 - Other Services and Operating Expenditures	\$	4,438
				6 - Capital Outlay	\$	-
			9332 Measure G1 Parcel Tx Total	1 0 115 1 10 1 1	\$	195,046
			9334 Measure G, Parcel Tax	1 - Certificated Salaries	\$	158,918
				3 - Benefits	\$	60,092
				4 - Books & Supplies	\$	-
				5 - Other Services and Operating Expenditures	\$	17,286
			9334 Measure G, Parcel Tax Total		\$	236,296
			7425 Expanded Learning Opp Prop98	2 - Classified Salaries	\$	31,719
				_3 - Benefits	\$	10,860
			7425 Expanded Learning Opp Prop98 To		\$	42,579
			3226 After School Educ & Safety	1 - Certificated Salaries	\$	-
				3 - Benefits	\$	-
				5 - Other Services and Operating Expenditures	\$	184,595
			3226 After School Educ & Safety Total		\$	184,595
		212 Roosevelt Middle Total			\$	5,625,240
		213 Westlake Middle	0000 General Purpose-unrestricted	1 - Certificated Salaries	\$	823,934
				2 - Classified Salaries	\$	110,850
				3 - Benefits	\$	365,841
			4 - Books & Supplies	\$	13,719	
				5 - Other Services and Operating Expenditures	\$	4,942
			0000 General Purpose-unrestricted Total		\$	1,319,286
			0002 Unrestricted Supplemental	1 - Certificated Salaries	\$	82,593
				2 - Classified Salaries	\$	17,480
				3 - Benefits	\$	38,561
				4 - Books & Supplies	\$	40,562
				5 - Other Services and Operating Expenditures	\$	-
			0002 Unrestricted Supplemental Total	<u> </u>	\$	179.195
			0003 Unrestricted Concentration	1 - Certificated Salaries	\$	6,776
				3 - Benefits	\$	1,429
				4 - Books & Supplies	\$	_
				5 - Other Services and Operating Expenditures	\$	10,454
			0003 Unrestricted Concentration Total		\$	18,659
			0004 Central Concentration	1 - Certificated Salaries	\$	89,301
			111 00111111111111111111111111111111111	2 - Classified Salaries	\$	41.557
				3 - Benefits	\$	58,959
			0004 Central Concentration Total		\$	189.816
			3010 Title I-Basic Grant Low Income	2 - Classified Salaries	\$	70,739
			CO TO THIS I-DUSIO GIVEN LOW INCOME	3 - Benefits	\$	42,038
				4 - Books & Supplies	\$	72,000
			3010 Title I-Basic Grant Low Income Total		\$	112,777
			3182 ESSA: Comp Support & Improvmt	1 - Certificated Salaries		133,139
			5162 ESSA. Comp Support & Improvint	3 - Benefits	\$	59,969
					\$	59,969
			2402 FOCA: Comp Compant & Lorent Comp	4 - Books & Supplies	Ф	400.400
			3182 ESSA: Comp Support & Improvmt		\$	193,108
			3212 ESSER II	1 - Certificated Salaries	\$	123,331

Sum of Expenditure Fund	Site Type	Site Code	Resource Code	Classification	Total	
01 General Fund	Middle School	213 Westlake Middle	3212 ESSER II	2 - Classified Salaries	\$	3,023
	Wildele Corloo	210 Westake Middle	OZ IZ EGOEK II	3 - Benefits	\$	43,923
			3212 ESSER II Total		\$	170,277
			3213 ESSER III	1 - Certificated Salaries	\$	71,211
				2 - Classified Salaries	\$	45.185
				3 - Benefits	\$	11,893
			3213 ESSER III Total		\$	128,289
			4127 Title 4-Student Support	4 - Books & Supplies	\$	10,418
			"'	5 - Other Services and Operating Expenditures	\$	-
			4127 Title 4-Student Support Total		\$	10,418
			6010 After School Learning&safehood	5 - Other Services and Operating Expenditures	\$	22,314
			6010 After School Learning&safehood To	tal	\$	22,314
			6500 Special Education	1 - Certificated Salaries	\$	405,330
				2 - Classified Salaries	\$	186,615
				3 - Benefits	\$	340,829
			6500 Special Education Total		\$	932,774
			9011 Donations	4 - Books & Supplies	\$	-
			9011 Donations Total		\$	
			9283 Salesforce.org	1 - Certificated Salaries	\$	61,282
				3 - Benefits	\$	21,971
				4 - Books & Supplies	\$	86,138
				5 - Other Services and Operating Expenditures	\$	54,617
				6 - Capital Outlay	\$	38,186
			9283 Salesforce.org Total		\$	262,194
			9332 Measure G1 Parcel Tx	1 - Certificated Salaries	\$	96,830
				3 - Benefits	\$	26,107
				4 - Books & Supplies	\$	-
			9332 Measure G1 Parcel Tx Total		\$	122,937
			9334 Measure G, Parcel Tax	1 - Certificated Salaries	\$	118,141
				2 - Classified Salaries	\$	-
				3 - Benefits	\$	36,043
			9334 Measure G, Parcel Tax Total		\$	154,184
			7425 Expanded Learning Opp Prop98	2 - Classified Salaries	\$	108,527
				3 - Benefits	\$	37,263
				5 - Other Services and Operating Expenditures	\$	-
			7425 Expanded Learning Opp Prop98 Tot		\$	145,790
			3226 After School Educ & Safety	1 - Certificated Salaries	\$	501
				3 - Benefits	\$	113
				5 - Other Services and Operating Expenditures	\$	154,074
			3226 After School Educ & Safety Total		\$	154,688
		213 Westlake Middle Total			\$	4,116,704
		215 Madison Park Academy Upper	0000 General Purpose-unrestricted	1 - Certificated Salaries	\$	2,336,679
				2 - Classified Salaries	\$	189,711
				3 - Benefits		1,032,291
				4 - Books & Supplies	\$	9,859
				5 - Other Services and Operating Expenditures	\$	2,275
			0000 General Purpose-unrestricted Total		\$	3,570,816
			0002 Unrestricted Supplemental	1 - Certificated Salaries	\$	257,080
				2 - Classified Salaries	\$	106,957
				3 - Benefits	\$	144,471
				4 - Books & Supplies	\$	33,610
				5 - Other Services and Operating Expenditures	\$	17,445

Title	Sum of Expenditure						
1. Certificated Salariers \$ 8,000	Fund	Site Type	Site Code	Resource Code	Classification	Total	
1. Certificated Salariers \$ 8,000	01 General Fund	Middle School	215 Madison Park Academy Upper	0002 Unrestricted Supplemental Total		\$	559,562
4 - Books & Supplies 5 29.153				0003 Unrestricted Concentration	1 - Certificated Salaries	\$	8,608
12.700 1					3 - Benefits	\$	1,702
1					4 - Books & Supplies	\$	28,183
0044 Central Concentration 1 - Certificated Salaries 5 934/98 3 - Senefits 5 94/98 3					5 - Other Services and Operating Expenditures	\$	12,700
2 - Classified Salaries S 99.493						\$	51,193
				0004 Central Concentration			337,963
							,
3010 Title I-Basic Grant Low Income 1 - Certificated Salaries \$ 140.082					3 - Benefits	\$	
2 - Classified Salaries 5 - 637						\$	
3 - Benefits \$ 67,880 4 - Books & Supplies \$ 57,531 5 - Other Services and Operating Expenditures \$ 11,220 3010 Tittle I-Basic Grant Low Income Total 2 - Classfiled Salaries \$ 12,220 3 - Benefits \$ 20,000 3 - Benefits \$ 20,000 3 - Benefits \$ 3,000 3 - Benefits \$ 497 3 - Certificated Salaries \$ 1,220 3 - Benefits \$ 497 3 - Certificated Salaries \$ 1,220 3 - Benefits \$ 497 3 - Certificated Salaries \$ 1,220 3 - Benefits \$ 20,400 3 - Benefits \$ 3,418 4 - Books & Supplies \$ 4,195 4 - Books & Supplies \$ 1,220 4 - Books & Supplies				3010 Title I-Basic Grant Low Income			
Books & Supplies 5.7531 5.0							
3010 Title I-Basic Grant Low Income Total 3212 ESSER II 1 - Certificated Salaries \$ 3,800 \$ 3,00					3 - Benefits		
3010 Title I-Basic Grant Low Income Total 3212 ESSER II 1 - Certificated Salaries \$ 3,600					4 - Books & Supplies		57,531
3212 ESSER II 1 - Certificated Salaries \$ 1,202							
2 - Classified Salaries 5 4297 5 - Other Services and Operating Expenditures 5 4397 5 - Other Services and Operating Expenditures 5 4397 5 - Other Services and Operating Expenditures 5 5319 3213 ESSER III 1 - Certificated Salaries 5 120,468 5 5600 3 - Benefits 5 163,49 3310 Se-idea Basic Grant P194-142 2 - Classified Salaries 5 204,419 3310 Se-idea Basic Grant P194-142 2 - Classified Salaries 5 25,463 3550 Voc & Applied Secondary&adult 1 - Certificated Salaries 5 41,195 4124 T IV 21st Century Com Learning 4 - Books & Supplies 5 41,195 4124 T IV 21st Century Com Learning 4 - Books & Supplies 5 43,360 4124 T IV 21st Century Com Learning 5 - Other Services and Operating Expenditures 5 20,368 6100 After School Learning&safehood 1 - Certificated Salaries 5 20,368 6100 After School Learning&safehood 1 - Certificated Salaries 5 20,368 6100 After School Learning&safehood 1 - Certificated Salaries 5 20,368 6100 After School Learning&safehood 1 - Certificated Salaries 5 30,724 6500 Special Education 1 - Certificated Salaries 5 30,724 6500 Special Education 1 - Certificated Salaries 5 30,724 6500 Special Education 1 - Certificated Salaries 5 30,724 6500 Special Education 1 - Certificated Salaries 5 30,724 6500 Special Education 1 - Certificated Salaries 5 30,724 6500 Special Education 1 - Certificated Salaries 5 30,724 6500 Special Education 1 - Certificated Salaries 5 42,738 6500 Special Education 1 - Certificated Salaries 5 42,738 6500 Special Education 1 - Certificated Salaries 5 50,754 6500 Special Education 1 - Certificated Salaries 5 50,754 5						•	277,349
3 - Benefits 5 - Other Services and Operating Expenditures 5 - Other Services and Operating Expenditures 5 - Other Services and Operating Expenditures 5 - 128 - 488 2 - Classified Salaries 5 - 128 - 488 2 - Classified Salaries 5 - 128 - 488 2 - Classified Salaries 5 - 128 - 488 2 - Classified Salaries 5 - 128 - 488 3 - 128 -				3212 ESSER II			
3212 ESSER II Total 3213 ESSER III 1 - Certificated Salaries 5,319 128,488 3213 ESSER III 1 - Certificated Salaries 5,600 3 - Benefits 5,600					2 - Classified Salaries	\$	1,222
3212 ESSER II Total 2 - Classified Salaries 5 128,468 2 - Classified Salaries 5 128,468 2 - Classified Salaries 5 59,602 3 - Benefits 5 16,349 3310 Se-idea Basic Grant Pi94-142 2 - Classified Salaries 5 204,419 3310 Se-idea Basic Grant Pi94-142 2 - Classified Salaries 5 27,463 3 - Benefits 5 34,182 3 - Benefits					3 - Benefits	\$	497
3213 ESSER III					5 - Other Services and Operating Expenditures	\$	-
2 - Classified Salaries				3212 ESSER II Total		\$	5,319
3213 ESSER III Total 3213 ESSER III Total 3213 ESSER III Total 3310 Se-idea Basic Grant PI94-142 2 - Classified Salaries 3 - 25,463 3 - Benefits 5 - 25,46				3213 ESSER III	1 - Certificated Salaries	\$	128,468
3213 ESSER III Total 3310 Se-idea Basic Grant PI94-142 2 - Classified Salaries 5, 463 3 - Benefits 5, 479 3,					2 - Classified Salaries	\$	59,602
3310 Se-idea Basic Grant Pl94-142 2 - Classified Salaries \$ 25,463 3 - Benefits \$ 8,719 3310 Se-idea Basic Grant Pl94-142 Total 3550 Voc & Applied Secondary&adult 4 - Certificated Salaries 5 - 4,195 5550 Voc & Applied Secondary&adurd Total 5 - Other Services and Operating Expenditures 5 - 4,195 4,195 5,191 4,19					3 - Benefits	\$	16,349
3- Benefits \$ 8,719			3213 ESSER III Total		\$	204,419	
3310 Se-idea Basic Grant PI94-142 Total 3550 Voc & Applied Secondary&adult 1 - Certificated Salaries 5 - 4, 195				3310 Se-idea Basic Grant Pl94-142	2 - Classified Salaries	\$	25,463
3550 Voc & Applied Secondary&adult 1 - Certificated Salaries \$ 4,195					3 - Benefits	\$	8,719
3550 Voc & Applied Secondary&adult Total 4 - Books & Supplies \$ 4,195				3310 Se-idea Basic Grant Pl94-142 Total		\$	34,182
3550 Voc & Applied Secondary&adult Total 4 - Books & Supplies 5 - Other Services and Operating Expenditures 5 - Other				3550 Voc & Applied Secondary&adult	1 - Certificated Salaries	\$	-
4124 T Iv 21st Century Com Learning					4 - Books & Supplies	\$	4,195
4124 T Iv 21st Century Com Learning Total 4 - Books & Supplies 5 - Other Services and Operating Expenditures 5 - 48,360				3550 Voc & Applied Secondary&adult To		\$	4,195
124 T Iv 21st Century Com Learning Total 4 - Books & Supplies 5 - Other Services and Operating Expenditures 375				4124 T Iv 21st Century Com Learning	4 - Books & Supplies	\$	-
124 T Iv 21st Century Com Learning Total 4 - Books & Supplies 5 - Other Services and Operating Expenditures 375					5 - Other Services and Operating Expenditures	\$	48,360
4127 Title 4-Student Support 5 - Other Services and Operating Expenditures 375				4124 T Iv 21st Century Com Learning Tot	-		48,360
S - Other Services and Operating Expenditures \$ 20,369 6010 After School Learning&safehood 1 - Certificated Salaries \$ 154 6010 After School Learning&safehood 5 - Other Services and Operating Expenditures \$ 30,734 6010 After School Learning&safehood Total \$ 30,922 6500 Special Education 1 - Certificated Salaries \$ 442,738 6500 Special Education 1 - Certificated Salaries \$ 442,738 6500 Special Education Total \$ 910,379 7422 In-Person Instruction (IPI) 1 - Certificated Salaries \$ 187 3 - Benefits \$ 315,451 7422 In-Person Instruction (IPI) 1 - Certificated Salaries \$ 187 3 - Benefits \$ 187 3 - Benefits \$ 187 3 - Benefits \$ 41 7422 In-Person Instruction (IPI) Total \$ 229 9011 Donations 4 - Books & Supplies \$ - 9011 Donations Total 9191 Donations Total \$ 9197 Chvm Grp - Prj Lead The Way 4 - Books & Supplies \$ 360						\$	19,994
4127 Title 4-Student Support Total 6010 After School Learning&safehood 1 - Certificated Salaries 5 154 3 - Benefits 5 30,734 5 - Other Services and Operating Expenditures 5 30,734 5 - Other Services and Operating Expenditures 5 30,922 6500 Special Education 1 - Certificated Salaries 442,738 2 - Classified Salaries 5 452,191 3 - Benefits 5 315,451 5 3 - Benefits 5 3 - Benefit						\$	
6010 After School Learning&safehood 1 - Certificated Salaries 154 3 - Benefits 5 - 30,734 5 - Other Services and Operating Expenditures 5 - 30,734 5 - Other Services and Operating Expenditures 5 - 30,922 6500 Special Education 1 - Certificated Salaries 5 - 30,922 6500 Special Education 1 - Certificated Salaries 5 - 30,922 7 - Classified Salaries 5 - 30,922 7 - Classified Salaries 5 - 30,922 7 - Classified Salaries 5 - 30,922 7 - Certificated Salaries 5 - 30,922 7 - 30,922				4127 Title 4-Student Support Total			20,369
3 - Benefits \$ 34 5 - Other Services and Operating Expenditures \$ 30,734 6010 After School Learning&safehood Total 6010 After School Learning&safehood Total 1 - Certificated Salaries \$ 30,922 6500 Special Education 1 - Certificated Salaries \$ 442,739 2 - Classified Salaries \$ 152,191 3 - Benefits \$ 315,451 6500 Special Education Total \$ 910,379 7422 In-Person Instruction (IPI) 1 - Certificated Salaries \$ 187 3 - Benefits \$ 41 7422 In-Person Instruction (IPI) Total \$ 229 9011 Donations 4 - Books & Supplies \$ 29 9011 Donations Total \$ 9197 Chvrn Grp - Prj Lead The Way 4 - Books & Supplies \$ 360 9197 Chvrn Grp - Prj Lead The Way 4 - Books & Supplies \$ 360 7428 7429 7					1 - Certificated Salaries	\$	
S - Other Services and Operating Expenditures \$ 30,734				Ü			
6010 After School Learning&safehood Total \$ 30,922							30,734
6500 Special Education				6010 After School Learning&safehood To		\$	
2 - Classified Salaries 152,191 3 - Benefits 315,451 315,451 56500 Special Education Total \$ 910,379 7422 In-Person Instruction (IPI) 1 - Certificated Salaries \$ 187 3 - Benefits \$ 41 7422 In-Person Instruction (IPI) Total \$ 229 9011 Donations 4 - Books & Supplies \$ - 9011 Donations Total \$ 9197 Chvrn Grp - Prj Lead The Way 4 - Books & Supplies \$ 360						•	
Separation Sep							
6500 Special Education Total \$ 910,379 7422 In-Person Instruction (IPI) 1 - Certificated Salaries \$ 187 3 - Benefits \$ 41 7422 In-Person Instruction (IPI) Total \$ 229 9011 Donations 4 - Books & Supplies \$ - 9011 Donations Total \$ - 9197 Chvrn Grp - Prj Lead The Way 4 - Books & Supplies \$ 360							
7422 In-Person Instruction (IPI) 1 - Certificated Salaries \$ 187 3 - Benefits \$ 41 7422 In-Person Instruction (IPI) Total \$ 229 9011 Donations 4 - Books & Supplies \$ - 9011 Donations Total \$ 9197 Chvrn Grp - Prj Lead The Way 4 - Books & Supplies \$ 360				6500 Special Education Total			
3 - Benefits					1 - Certificated Salaries	\$	•
7422 In-Person Instruction (IPI) Total \$ 229 9011 Donations 4 - Books & Supplies \$ - 9011 Donations Total \$ - 9197 Chvrn Grp - Prj Lead The Way 4 - Books & Supplies \$ 360						•	
9011 Donations 4 - Books & Supplies 5 9011 Donations Total \$ - 9197 Chvrn Grp - Prj Lead The Way 4 - Books & Supplies \$ 360				7422 In-Person Instruction (IPI) Total		\$	
9011 Donations Total \$ - 9197 Chvrn Grp - Prj Lead The Way 4 - Books & Supplies \$ 360					4 - Books & Supplies	\$	
9197 Chvrn Grp - Prj Lead The Way 4 - Books & Supplies \$ 360							
**************************************					4 - Books & Supplies		
					5 - Other Services and Operating Expenditures	\$	5,350

Sum of Expenditure						_
Fund	Site Type	Site Code	Resource Code	Classification	Total	
01 General Fund	Middle School	215 Madison Park Academy Upper	9197 Chvrn Grp - Prj Lead The Way Total		\$	5,710
			9283 Salesforce.org	1 - Certificated Salaries	\$	179,245
				3 - Benefits	\$	71,788
				4 - Books & Supplies	\$	12,839
			9283 Salesforce.org Total		\$	263,873
			9332 Measure G1 Parcel Tx	1 - Certificated Salaries	\$	71,849
				3 - Benefits	\$	42,292
				4 - Books & Supplies	\$	15,876
				5 - Other Services and Operating Expenditures	\$	4,240
			9332 Measure G1 Parcel Tx Total		\$	134,257
			9333 Measure N	1 - Certificated Salaries	\$	-
				2 - Classified Salaries	\$	172,883
				3 - Benefits	\$	79,562
				4 - Books & Supplies	\$	502
				5 - Other Services and Operating Expenditures	\$	57,397
			9333 Measure N Total		\$	310,343
			9334 Measure G, Parcel Tax	2 - Classified Salaries	\$	11,786
				3 - Benefits	\$	4,035
				4 - Books & Supplies	\$	34,974
			9334 Measure G, Parcel Tax Total	•	\$	50,795
			7425 Expanded Learning Opp Prop98	1 - Certificated Salaries	\$	26,956
			. 3-11	2 - Classified Salaries	\$	78,854
				3 - Benefits	\$	39,740
				4 - Books & Supplies	\$	-
		7425 Expanded Learning Opp Prop98 Total		\$	145,550	
		3226 After School Educ & Safety	1 - Certificated Salaries	\$	11,184	
				2 - Classified Salaries	\$	-
				3 - Benefits	\$	2,468
				5 - Other Services and Operating Expenditures	\$	128,118
			3226 After School Educ & Safety Total		\$	141,770
		215 Madison Park Academy Upper To			•	7,389,090
		219 Frick United Academy of Lang	0000 General Purpose-unrestricted	1 - Certificated Salaries	\$	782,467
			The second secon	2 - Classified Salaries	\$	120,961
				3 - Benefits	\$	342.156
				4 - Books & Supplies	\$	12,853
				5 - Other Services and Operating Expenditures	\$	12,197
			0000 General Purpose-unrestricted Total			1,270,633
			0002 Unrestricted Supplemental	1 - Certificated Salaries	\$	23,216
			TITE TIMESTAGE SUPPLIESTAGE	2 - Classified Salaries	\$	149,527
				3 - Benefits	\$	103,956
				4 - Books & Supplies	\$	5.274
				5 - Other Services and Operating Expenditures	\$	4,000
			0002 Unrestricted Supplemental Total	2 2 2.5. Co. 11000 and Operating Experiation	\$	285,972
			0003 Unrestricted Concentration	1 - Certificated Salaries	\$	34,881
			5555 STILOGRISION CONSONIAGON	3 - Benefits	\$	16,915
				4 - Books & Supplies	\$	
			0003 Unrestricted Concentration Total	. 255.15 & Supplies	\$	51,796
			0004 Central Concentration	1 - Certificated Salaries	\$	127,286
			555 . Solitai Golioolii alioli	2 - Classified Salaries	\$	78.327
				3 - Benefits	\$	123,889
			0004 Central Concentration Total	o Bonono	\$	329,502
			3010 Title I-Basic Grant Low Income	1 - Certificated Salaries	\$	26,873
			JOTO THE I-DASIC GIAIR LOW INCOME	1 - Cerumoateu Salanes	φ	20,073

Sum of Expenditure Fund	Site Type	Site Code	Resource Code	Classification	Total	
01 General Fund	Middle School	219 Frick United Academy of Lang	3010 Title I-Basic Grant Low Income	3 - Benefits	\$	13,79
		, , ,		4 - Books & Supplies	\$	1,38
			3010 Title I-Basic Grant Low Income Total		\$	42,05
			3182 ESSA: Comp Support & Improvmt	1 - Certificated Salaries	\$	86,82
				3 - Benefits	\$	38,35
				4 - Books & Supplies	\$,
			3182 ESSA: Comp Support & Improvmt T		\$	125,17
			3212 ESSER II	1 - Certificated Salaries	\$	270.990
			02.2 2002.	3 - Benefits	\$	94,044
				5 - Other Services and Operating Expenditures	\$,
			3212 ESSER II Total	o outer correct and operating Experiances	\$	365,03
			3213 ESSER III	1 - Certificated Salaries	\$	65,40
			OZ TO EGGETT III	2 - Classified Salaries	\$	40,136
				3 - Benefits	\$	9,406
			3213 ESSER III Total	3 - Delielits	\$	114,946
			4127 Title 4-Student Support	4 - Books & Supplies	\$	114,540
			4127 Title 4-Ottadent Support	5 - Other Services and Operating Expenditures	\$	
			4127 Title 4-Student Support Total	5 - Other Services and Operating Expericitures	\$ \$	
				5 - Other Services and Operating Expenditures	\$	27,474
			6010 After School Learning&safehood 6010 After School Learning&safehood Tot		\$	27,474
					\$	328,409
			6500 Special Education	1 - Certificated Salaries	\$,
				2 - Classified Salaries		107,457
			OFOO On a del Education Tatal	3 - Benefits	\$	230,386
		6500 Special Education Total	O. Observier d Ostania	\$	666,252	
		7422 In-Person Instruction (IPI)	2 - Classified Salaries	\$	488	
			3 - Benefits	\$	59	
			7422 In-Person Instruction (IPI) Total		\$	547
			9011 Donations	4 - Books & Supplies	\$	
			9011 Donations Total		\$	
			9059 Philanthropic Ventures Fndn	4 - Books & Supplies	\$	
			9059 Philanthropic Ventures Fndn Total		\$	
			9283 Salesforce.org	1 - Certificated Salaries	\$	115,172
				3 - Benefits	\$	42,283
				4 - Books & Supplies	\$	
			9283 Salesforce.org Total		\$	157,455
			9332 Measure G1 Parcel Tx	1 - Certificated Salaries	\$	89,802
				2 - Classified Salaries	\$	16,046
				3 - Benefits	\$	35,885
				4 - Books & Supplies	\$	34,006
				5 - Other Services and Operating Expenditures	\$	
			9332 Measure G1 Parcel Tx Total		\$	175,740
			9334 Measure G, Parcel Tax	1 - Certificated Salaries	\$	177,153
				2 - Classified Salaries	\$	9,884
				3 - Benefits	\$	68,675
			9334 Measure G, Parcel Tax Total		\$	255,713
			7425 Expanded Learning Opp Prop98	5 - Other Services and Operating Expenditures	\$	
			7425 Expanded Learning Opp Prop98 Total		\$	
			3226 After School Educ & Safety	1 - Certificated Salaries	\$	2,464
			2	3 - Benefits	\$	545
				5 - Other Services and Operating Expenditures	\$	133,345
			3226 After School Educ & Safety Total	S Sais. Sai flood and Operating Expenditures	\$	136,354
			OZZO AIROI OCIIOOI Educ & Odiety Total		Ψ	100,004

Sum of Expenditure Fund	Site Type	Site Code	Resource Code	Classification	Total
01 General Fund	Middle School	224 Alliance Academy	0000 General Purpose-unrestricted	1 - Certificated Salaries	\$
	Wildule Scribbi	224 Amance Academy	0000 General Fulpose-unlestricted	3 - Benefits	\$ \$
			0000 General Purpose-unrestricted Total	o Bollollo	\$
			9305 Educate 78 -asp.pri.prg.	4 - Books & Supplies	\$
			9305 Educate 78 -asp.pri.prg. Total	. 200.10 & Ouppiloo	\$
		224 Alliance Academy Total	2000 Educate 10 -usp.pri.prg. 10tal		\$
		226 Roots International Academy	0000 General Purpose-unrestricted	1 - Certificated Salaries	\$
		220 Hoole International / Idagoni,	cood Contorai i arposo armosantica	2 - Classified Salaries	\$
				3 - Benefits	\$
			0000 General Purpose-unrestricted Total		\$
			9011 Donations	4 - Books & Supplies	\$
			9011 Donations Total	1	\$
			9182 Rodgers Family Foundation	4 - Books & Supplies	\$
			9182 Rodgers Family Foundation Total		\$
		226 Roots International Academy To			\$
		228 United For Success Academy	0000 General Purpose-unrestricted	1 - Certificated Salaries	\$ 1,178,2
		,	,	2 - Classified Salaries	\$ 96,9
				3 - Benefits	\$ 533,5
				4 - Books & Supplies	\$ 9,9
			5 - Other Services and Operating Expenditure		\$ 16,5
			0000 General Purpose-unrestricted Total	<u> </u>	\$ 1,835,3
			0002 Unrestricted Supplemental	1 - Certificated Salaries	\$ 157,5
				3 - Benefits	\$ 53,5
				4 - Books & Supplies	\$ 56,9
			0002 Unrestricted Supplemental Total		\$ 267,9
			0003 Unrestricted Concentration	1 - Certificated Salaries	\$
				3 - Benefits	\$
				4 - Books & Supplies	\$ 16,9
			0003 Unrestricted Concentration Total		\$ 16,9
			0004 Central Concentration	1 - Certificated Salaries	\$ 163,3
				2 - Classified Salaries	\$ 176,1
				3 - Benefits	\$ 155,7
			0004 Central Concentration Total		\$ 495,2
			3010 Title I-Basic Grant Low Income	1 - Certificated Salaries	\$ 30,1
				3 - Benefits	\$ 9,2
				4 - Books & Supplies	\$ 26,1
				5 - Other Services and Operating Expenditures	\$
			3010 Title I-Basic Grant Low Income Total		\$ 65,5
			3182 ESSA: Comp Support & Improvmt	1 - Certificated Salaries	\$ 9,0
				2 - Classified Salaries	\$
				3 - Benefits	\$ 2,0
				4 - Books & Supplies	\$
				5 - Other Services and Operating Expenditures	\$ 9,2
			3182 ESSA: Comp Support & Improvmt T		\$ 20,3
			3212 ESSER II	1 - Certificated Salaries	\$ 8
				3 - Benefits	\$
			3212 ESSER II Total		\$ 8
			3213 ESSER III	1 - Certificated Salaries	\$ 73,7
			2 - Classified Salaries		\$ 32,7
				3 - Benefits	\$ 11,5
			3213 ESSER III Total		\$ 117,9
			4124 T Iv 21st Century Com Learning	5 - Other Services and Operating Expenditures	\$ 42,9

Sum of Expenditure						
Fund	Site Type	Site Code	Resource Code	Classification	Total	
01 General Fund	Middle School	228 United For Success Academy	4124 T Iv 21st Century Com Learning Tot		\$	42,946
			4127 Title 4-Student Support	4 - Books & Supplies	\$	-
			4127 Title 4-Student Support Total		\$	-
			6010 After School Learning&safehood	4 - Books & Supplies	\$	-
				5 - Other Services and Operating Expenditures	\$	30,774
			6010 After School Learning&safehood To	otal	\$	30,774
			6500 Special Education	1 - Certificated Salaries	\$	254,110
				2 - Classified Salaries	\$	148,070
				3 - Benefits	\$	215,903
			6500 Special Education Total		\$	618,083
			9011 Donations	4 - Books & Supplies	\$	-
			9011 Donations Total		\$	-
			9059 Philanthropic Ventures Fndn	4 - Books & Supplies	\$	-
			9059 Philanthropic Ventures Fndn Total		\$	-
			9283 Salesforce.org	1 - Certificated Salaries	\$	8,516
			3	3 - Benefits	\$	5,273
				4 - Books & Supplies	\$	-
			9283 Salesforce.org Total		\$	13,789
			9332 Measure G1 Parcel Tx	1 - Certificated Salaries	\$	64,449
			0002 III000010 0 I I 01001 IX	2 - Classified Salaries	\$	
				3 - Benefits	\$	18,937
				4 - Books & Supplies	\$	53,726
			9332 Measure G1 Parcel Tx Total	_ + - Books & Supplies	\$	137,112
			9334 Measure G, Parcel Tax	1 - Certificated Salaries	\$	186,594
			3004 Measure O, Faicer Tax	3 - Benefits	\$	95,054
•				4 - Books & Supplies	\$	90,004
			9334 Measure G, Parcel Tax Total	4 - Books & Supplies	φ \$	281.648
				2 - Classified Salaries	\$	52,124
			7425 Expanded Learning Opp Prop98	2 - Classified Salaries 3 - Benefits		
					\$ \$	17,406
			7405 F	5 - Other Services and Operating Expenditures		-
			7425 Expanded Learning Opp Prop98 To	1 - Certificated Salaries	\$ \$	69,530
			3226 After School Educ & Safety		-	-
				3 - Benefits	\$	-
				5 - Other Services and Operating Expenditures	\$	118,623
		20011 11 15 2	3226 After School Educ & Safety Total		\$	118,623
		228 United For Success Academy To				4,132,725
		229 Elmhurst United	0000 General Purpose-unrestricted	1 - Certificated Salaries		2,267,436
				2 - Classified Salaries	\$	183,319
				3 - Benefits		1,041,575
				4 - Books & Supplies	\$	42,738
				5 - Other Services and Operating Expenditures	\$	9,931
			0000 General Purpose-unrestricted Total			3,544,999
			0002 Unrestricted Supplemental	1 - Certificated Salaries	\$	261,012
				2 - Classified Salaries	\$	77,551
				3 - Benefits	\$	113,186
				4 - Books & Supplies	\$	97,977
				5 - Other Services and Operating Expenditures	\$	58,166
			0002 Unrestricted Supplemental Total		\$	607,891
			0003 Unrestricted Concentration	1 - Certificated Salaries	\$	52,597
				2 - Classified Salaries	\$	8,297
				3 - Benefits	\$	21,547

Sum of Expenditure					_	
Fund	Site Type	Site Code	Resource Code	Classification	Total	
	Middle School	229 Elmhurst United	0003 Unrestricted Concentration	5 - Other Services and Operating Expenditures	\$	10,070
			0003 Unrestricted Concentration Total		\$	106,135
			0004 Central Concentration	1 - Certificated Salaries	\$	202,399
				2 - Classified Salaries	\$	73,547
				3 - Benefits	\$	140,064
			0004 Central Concentration Total		\$	416,011
			3010 Title I-Basic Grant Low Income	1 - Certificated Salaries	\$	178,476
				3 - Benefits	\$	48,803
				4 - Books & Supplies	\$	24,611
				5 - Other Services and Operating Expenditures	\$	8,832
			3010 Title I-Basic Grant Low Income Total		\$	260,722
			3182 ESSA: Comp Support & Improvmt	1 - Certificated Salaries	\$	22,498
				2 - Classified Salaries	\$	113,790
				3 - Benefits	\$	55,612
				4 - Books & Supplies	\$	9
				5 - Other Services and Operating Expenditures	\$	33,800
			3182 ESSA: Comp Support & Improvmt		\$	225,710
			3212 ESSER II	1 - Certificated Salaries	\$	13,718
			3212 EGGERTII	2 - Classified Salaries	\$	25,709
				3 - Benefits	\$	13,319
			2040 F00FD II Total	3 - Derients		
			3212 ESSER II Total	4 Cardificated Calarias	\$	52,745
			3213 ESSER III	1 - Certificated Salaries	\$	137,652
				2 - Classified Salaries	\$	74,981
				3 - Benefits	\$	20,825
			3213 ESSER III Total		\$	233,458
			4124 T Iv 21st Century Com Learning	4 - Books & Supplies	\$	-
				5 - Other Services and Operating Expenditures	\$	72,209
			4124 T Iv 21st Century Com Learning Tot		\$	72,209
		4127 Title 4-Student Support	4 - Books & Supplies	\$	2,402	
				5 - Other Services and Operating Expenditures	\$	18,000
			4127 Title 4-Student Support Total		\$	20,402
			6010 After School Learning&safehood	5 - Other Services and Operating Expenditures	\$	20,558
			6010 After School Learning&safehood To	otal	\$	20,558
			6500 Special Education	1 - Certificated Salaries	\$	367,725
				2 - Classified Salaries	\$	188,349
				3 - Benefits	\$	296,309
			6500 Special Education Total		\$	852,383
			9011 Donations	4 - Books & Supplies	\$	-
			9011 Donations Total	-	\$	-
			9059 Philanthropic Ventures Fndn	4 - Books & Supplies	\$	-
			9059 Philanthropic Ventures Fndn Total		\$	-
			9182 Rodgers Family Foundation	4 - Books & Supplies	\$	_
			9182 Rodgers Family Foundation Total	Books & cappings	\$	
			9234 S.h. Cowell Foundation	4 - Books & Supplies	\$	
			9234 S.h. Cowell Foundation Total	_ 1 Doord & Ouppiles	\$	
			9283 Salesforce.org	1 - Certificated Salaries	\$	130,585
			9203 Salesiulce.uly	2 - Classified Salaries	\$	128,886
					\$,
				3 - Benefits		146,978
				4 - Books & Supplies	\$	
			9283 Salesforce.org Total		\$	406,449
			9332 Measure G1 Parcel Tx	1 - Certificated Salaries	\$	98,519
				2 - Classified Salaries	\$	66,301

Sum of Expenditure						
Fund	Site Type	Site Code	Resource Code	Classification	Total	
	Middle School	229 Elmhurst United	9332 Measure G1 Parcel Tx	3 - Benefits	\$	64,578
				4 - Books & Supplies	\$	5,587
				5 - Other Services and Operating Expenditures	\$	100,045
			9332 Measure G1 Parcel Tx Total		\$	335,030
			9334 Measure G, Parcel Tax	2 - Classified Salaries	\$	30,871
				3 - Benefits	\$	19,103
				4 - Books & Supplies	\$	4,746
			9334 Measure G, Parcel Tax Total		\$	54,720
			7425 Expanded Learning Opp Prop98	2 - Classified Salaries	\$	106,372
				3 - Benefits	\$	42,105
			7425 Expanded Learning Opp Prop98 Total		\$	148,477
			3226 After School Educ & Safety	1 - Certificated Salaries	\$	-
			calco, mor concor and a carety	2 - Classified Salaries	\$	10,264
				3 - Benefits	\$	1,985
				5 - Other Services and Operating Expenditures	\$	138,132
			3226 After School Educ & Safety Total	O Salor Corvious and Operating Expenditures	\$	150,132
		229 Elmhurst United Total	OZZO AITEI GUIDOI EUUC & Salety 10tal		\$	7,508,279
		232 Coliseum College Prep Academ	0000 General Purpose-unrestricted	1 - Certificated Salaries	\$	2,258,395
		232 Collseum College Frep Academ	0000 General Fulpose-unlestricted	2 - Classified Salaries	\$	127,589
				3 - Benefits	\$	1,043,469
					\$	
				4 - Books & Supplies		23,899
				5 - Other Services and Operating Expenditures	\$	17,545
				6 - Capital Outlay	\$	7,934
			0000 General Purpose-unrestricted Total		\$	3,478,829
			0002 Unrestricted Supplemental	1 - Certificated Salaries	\$	60,330
				2 - Classified Salaries	\$	236,383
				3 - Benefits	\$	125,724
				4 - Books & Supplies	\$	87,955
				5 - Other Services and Operating Expenditures	\$	29,068
			0002 Unrestricted Supplemental Total		\$	539,460
			0003 Unrestricted Concentration	1 - Certificated Salaries	\$	48,910
				2 - Classified Salaries	\$	21,804
				3 - Benefits	\$	25,229
				4 - Books & Supplies	\$	-
			0003 Unrestricted Concentration Total		\$	95,943
			0004 Central Concentration	1 - Certificated Salaries	\$	251,315
				2 - Classified Salaries	\$	128,030
				3 - Benefits	\$	157,522
			0004 Central Concentration Total		\$	536,867
			3010 Title I-Basic Grant Low Income	1 - Certificated Salaries	\$	115,386
				2 - Classified Salaries	\$	41,280
				3 - Benefits	\$	40,771
				4 - Books & Supplies	\$	31,993
			3010 Title I-Basic Grant Low Income Total		\$	229,430
			3212 ESSER II	1 - Certificated Salaries	\$	350,695
				2 - Classified Salaries	\$	86,668
				3 - Benefits	\$	188,078
			3212 ESSER II Total	o Bononio	\$	625,442
			3213 ESSER II TOTAL	1 - Certificated Salaries	\$	129,243
			JZ IJ LOJEN III	2 - Classified Salaries		86,105
				2 - Classified Salaries 3 - Benefits	\$ \$	21,051
			2242 ECCED III Total	o - Deliellis		
			3213 ESSER III Total		\$	236,399

Sum of Expenditure Fund	Site Type	Site Code	Resource Code	Classification	Total	
01 General Fund	Middle School		3310 Se-idea Basic Grant Pl94-142	2 - Classified Salaries	\$	116,402
			TITLE THE BUSINESS OF THE	3 - Benefits	\$	106,062
			3310 Se-idea Basic Grant Pl94-142 Total		\$	222,464
			4124 T Iv 21st Century Com Learning	4 - Books & Supplies	\$, .
			, , ,	5 - Other Services and Operating Expenditures	\$	224,998
			4124 T Iv 21st Century Com Learning Total	al , g ,	\$	224,998
			4127 Title 4-Student Support	4 - Books & Supplies	\$	22,181
			4127 Title 4-Student Support Total		\$	22,181
			6010 After School Learning&safehood	5 - Other Services and Operating Expenditures	\$	
			6010 After School Learning&safehood To	tal	\$	
			6500 Special Education	1 - Certificated Salaries	\$	523,505
				2 - Classified Salaries	\$	217,962
				3 - Benefits	\$	400,505
			6500 Special Education Total		\$	1,141,972
			9283 Salesforce.org	1 - Certificated Salaries	\$	42,543
				3 - Benefits	\$	9,381
			9283 Salesforce.org Total		\$	51,923
			9332 Measure G1 Parcel Tx	1 - Certificated Salaries	\$	118,051
				2 - Classified Salaries	\$	
				3 - Benefits	\$	53,002
				4 - Books & Supplies	\$	14,044
			9332 Measure G1 Parcel Tx Total		\$	185,097
			9333 Measure N	1 - Certificated Salaries	\$	7,970
				2 - Classified Salaries	\$	91,863
				3 - Benefits	\$	34,598
				4 - Books & Supplies	\$	
				5 - Other Services and Operating Expenditures	\$	14,406
			9333 Measure N Total		\$	148,837
			9334 Measure G, Parcel Tax	2 - Classified Salaries	\$	33,298
				3 - Benefits	\$	18,210
				4 - Books & Supplies	\$	6,168
			9334 Measure G, Parcel Tax Total		\$	57,677
			7425 Expanded Learning Opp Prop98	1 - Certificated Salaries	\$	9,972
				2 - Classified Salaries	\$	98,018
				3 - Benefits	\$	40,924
			7425 Expanded Learning Opp Prop98 Tot		\$	148,914
			3226 After School Educ & Safety	1 - Certificated Salaries	\$	2,464
				2 - Classified Salaries	\$	9,611
				3 - Benefits	\$	2,528
				4 - Books & Supplies	\$	
				5 - Other Services and Operating Expenditures	\$	149,397
			3226 After School Educ & Safety Total		\$	164,001
		232 Coliseum College Prep Academy			\$	8,110,434
		235 Melrose Leadership Acad	0000 General Purpose-unrestricted	1 - Certificated Salaries	\$	1,990,878
				2 - Classified Salaries	\$	155,484
				3 - Benefits	\$	976,099
				4 - Books & Supplies	\$	24,418
				5 - Other Services and Operating Expenditures	\$	3,421
			0000 General Purpose-unrestricted Total		\$	3,150,300
			0002 Unrestricted Supplemental	1 - Certificated Salaries	\$	177,826
				3 - Benefits	\$	73,619
				4 - Books & Supplies	\$	1,200

um of Expenditure und	Site Type	Site Code	Resource Code	Classification	Total	
01 General Fund	Middle School	235 Melrose Leadership Acad	0002 Unrestricted Supplemental	5 - Other Services and Operating Expenditures	\$	22,99
		,	0002 Unrestricted Supplemental Total		\$	275,63
			0003 Unrestricted Concentration	1 - Certificated Salaries	\$	
				3 - Benefits	\$	
			0003 Unrestricted Concentration Total		\$	
			0004 Central Concentration	1 - Certificated Salaries	\$	81,7
				3 - Benefits	\$	34,7
			0004 Central Concentration Total		\$	116,5
			3010 Title I-Basic Grant Low Income	1 - Certificated Salaries	\$	70,2
				3 - Benefits	\$	34,0
				4 - Books & Supplies	\$	
			3010 Title I-Basic Grant Low Income Tota		\$	104,3
			3212 ESSER II	1 - Certificated Salaries	\$	87,6
				2 - Classified Salaries	\$	60
				3 - Benefits	\$	53,70
			3212 ESSER II Total		\$	141.9
			3213 ESSER III	1 - Certificated Salaries	\$	94,9
				2 - Classified Salaries	\$	25,6
				3 - Benefits	\$	11,5
			3213 ESSER III Total		\$	132,1
			6010 After School Learning&safehood	5 - Other Services and Operating Expenditures	\$	48,6
			6010 After School Learning&safehood To		\$	48,6
			6500 Special Education	1 - Certificated Salaries	\$	224,7
				2 - Classified Salaries	\$	70,3
			3 - Benefits	\$	183,9	
		6500 Special Education Total	_	\$	479,0	
			9182 Rodgers Family Foundation	4 - Books & Supplies	\$	-,,,,
			9182 Rodgers Family Foundation Total		\$	
			9236 Kenneth Rainin Foundation	5 - Other Services and Operating Expenditures	\$	5,4
			9236 Kenneth Rainin Foundation Total		\$	5,4
			9283 Salesforce.org	1 - Certificated Salaries	\$	101,4
			J .	2 - Classified Salaries	\$	9,6
				3 - Benefits	\$	26,0
				4 - Books & Supplies	\$	1,00
			9283 Salesforce.org Total		\$	138,1
			9332 Measure G1 Parcel Tx	1 - Certificated Salaries	\$	36,78
				3 - Benefits	\$	14,3
				4 - Books & Supplies	\$	7,1
			9332 Measure G1 Parcel Tx Total		\$	58.2
			9334 Measure G, Parcel Tax	1 - Certificated Salaries	\$	268.5
			2,7 4,7 4,7 4,7	3 - Benefits	\$	118,7
			9334 Measure G, Parcel Tax Total	<u> </u>	\$	387,3
			9337 PTA LOCAL SCHOOLS	1 - Certificated Salaries	\$	1,7
				3 - Benefits	\$	3
			9337 PTA LOCAL SCHOOLS Total		\$	2,1
			7425 Expanded Learning Opp Prop98	2 - Classified Salaries	\$	80,8
				3 - Benefits	\$	43.6
				5 - Other Services and Operating Expenditures	\$	35,6
			7425 Expanded Learning Opp Prop98 Tot		\$	160,2
			3226 After School Educ & Safety	1 - Certificated Salaries	\$	100,2
			5220 Alter School Educ & Salety	2 - Classified Salaries	э \$	4,9
				2 - Classilled Salaties	\$	4,9

Site Type	Site Code			Total	
Middle School	235 Melrose Leadership Acad	Resource Code 3226 After School Educ & Safety	Classification 5 - Other Services and Operating Expenditures	\$	94,160
Wildale Colloci	200 Mellose Leadership Acad		0 - Other dervices and operating Experiantics		100.121
	235 Melrose Leadership Acad Total	5225 Arter School Edde & Salety Total			5,300,163
		0000 General Purpose-unrestricted	1 - Certificated Salaries		1,294,208
	200 Orban Promise Academy	occo Ceneral i alpose allicotricted			113.492
					594,841
					14,861
					1.620
		0000 Conoral Purpose-unrestricted Total			2,019,021
					169,281
		0002 Officationed Supplemental			26,905
					100,317
					4,517
		0002 Unrestricted Supplemental Total	_ + - Books & Supplies		301,020
			1 - Certificated Salaries		31,037
		0000 Officationed Concentration			10,670
					13,528
		0003 Unrestricted Concentration Total	4 - Books & Supplies		55,234
			1 - Certificated Salaries		178,971
		0004 Ochiral Concentration			105,238
					149,595
		0004 Central Concentration Total	3 - Deliellis		433,804
			1 - Certificated Salaries	•	51,503
		30 TO THE I-Basic Grant Low Income			49,666
					50,302
					30,302
		2010 Title I Pacie Grant I aw Income Total			151,471
					23,302
					21,312
					8,301
					39,887
		2212 ESSED II Total	4 - Books & Supplies		92,802
			1 Cortificated Solarios		72.489
		3213 E33EK III			42,147
					11,444
		2242 ESSED III Total	3 - Deliellis		126,081
			5 - Other Services and Operating Expenditures		13,003
			3 - Other Services and Operating Experiorities		13,003
			5 Other Services and Operating Expenditures		29,497
					29,497 29,497
					250,905
		oooo opecial Education			60,028
					166,498
		6500 Special Education Total	O - DOLIGINO		477,431
			1 - Certificated Salaries		4,7,431
		JULI DUIIALIUIIS			1,019
					1,019
		9011 Donations Total	Doors & Subblies		5,523
			1 Cartificated Salarias		
		9203 Salesiorce.org			32,754
			2 - Classified Salaries 3 - Benefits	\$	7,407
				a)	7,407
		235 Melrose Leadership Acad Total 236 Urban Promise Academy	236 Urban Promise Academy 0000 General Purpose-unrestricted Total 0002 Unrestricted Supplemental 0002 Unrestricted Supplemental Total 0003 Unrestricted Concentration 0003 Unrestricted Concentration Total 0004 Central Concentration 0004 Central Concentration Total 3010 Title I-Basic Grant Low Income 3010 Title I-Basic Grant Low Income 3212 ESSER II 3213 ESSER II Total 3213 ESSER III Total 4127 Title 4-Student Support 4127 Title 4-Student Support Total 6010 After School Learning&safehood	235 Melrose Leadership Acad Total 236 Urban Promise Academy	235 Metrose Leadership Acad Total 236 Urban Promise Academy

Sum of Expenditure				2. 10 11		
und	Site Type	Site Code	Resource Code	Classification	Total	40.00:
	Middle School	236 Urban Promise Academy	9283 Salesforce.org	5 - Other Services and Operating Expenditures	\$	46,624
			9283 Salesforce.org Total		\$	92,226
			9305 Educate 78 -asp.pri.prg.	4 - Books & Supplies	\$	- 4 407
				5 - Other Services and Operating Expenditures	\$	1,137
			9305 Educate 78 -asp.pri.prg. Total		\$	1,137
			9331 Rockefeller Philanthrpy	4 - Books & Supplies	\$	-
			9331 Rockefeller Philanthrpy Total		\$	
			9332 Measure G1 Parcel Tx	1 - Certificated Salaries	\$	118,362
				3 - Benefits	\$	45,391
				4 - Books & Supplies	\$	3,310
			9332 Measure G1 Parcel Tx Total		\$	167,062
			9334 Measure G, Parcel Tax	2 - Classified Salaries	\$	9,877
				3 - Benefits	\$	2,985
				4 - Books & Supplies	\$	19,995
			9334 Measure G, Parcel Tax Total		\$	32,857
			7425 Expanded Learning Opp Prop98	2 - Classified Salaries	\$	97,266
				3 - Benefits	\$	36,868
			7425 Expanded Learning Opp Prop98 Total		\$	134,134
			3226 After School Educ & Safety	5 - Other Services and Operating Expenditures	\$	153,878
			3226 After School Educ & Safety Total		\$	153,878
		236 Urban Promise Academy Total				4,286,182
	Middle School Total					76,996,253
	High School	301 Castlemont High School	0000 General Purpose-unrestricted	1 - Certificated Salaries		2,346,386
				2 - Classified Salaries	\$	106,719
				3 - Benefits	\$	930,710
				4 - Books & Supplies	\$	49,624
				5 - Other Services and Operating Expenditures	\$	11,824
			0000 General Purpose-unrestricted Total		\$	3,445,262
				1 - Certificated Salaries	\$	140,431
				2 - Classified Salaries	\$	271,912
				3 - Benefits	\$	187,169
				4 - Books & Supplies	\$	6,220
				5 - Other Services and Operating Expenditures	\$	7,082
			0002 Unrestricted Supplemental Total		\$	612,813
			0003 Unrestricted Concentration	1 - Certificated Salaries	\$	5,236
				2 - Classified Salaries	\$	55,938
				3 - Benefits	\$	29,351
				4 - Books & Supplies	\$	12,726
				5 - Other Services and Operating Expenditures	\$	-
			0003 Unrestricted Concentration Total		\$	103,251
			0004 Central Concentration	1 - Certificated Salaries	\$	625,286
				2 - Classified Salaries	\$	155,737
				3 - Benefits	\$	320,869
			0004 Central Concentration Total		\$	1,101,892
			3010 Title I-Basic Grant Low Income	1 - Certificated Salaries	\$	101,171
				2 - Classified Salaries	\$	35,439
				3 - Benefits	\$	72,332
				4 - Books & Supplies	\$	11,222
				5 - Other Services and Operating Expenditures	\$	
			3010 Title I-Basic Grant Low Income Total		\$	220,165
			3182 ESSA: Comp Support & Improvmt	1 - Certificated Salaries	\$	9,003
			5.52 2557 t. Somp Support a improvint	2 - Classified Salaries	\$	77,222
				z - Ciassilled Salaries	Ф	11

Sum of Expenditure Fund	Site Type	Site Code	Resource Code	Classification	Total	
01 General Fund	High School	301 Castlemont High School	3182 ESSA: Comp Support & Improvmt	3 - Benefits	\$	57,596
	Thigh concor	oo'r Gadacinon riigh Gandar	0102 2007 ti Osnip Gapport a Improvinc	4 - Books & Supplies	\$	0.,000
				5 - Other Services and Operating Expenditures	\$	
			3182 ESSA: Comp Support & Improvmt T		\$	143,821
			3212 ESSER II	1 - Certificated Salaries	\$	188,466
			3212 EGGERTII	2 - Classified Salaries	\$	2,387
				3 - Benefits	\$	89,501
			3212 ESSER II Total	_ Bononia	\$	280.355
			3213 ESSER III	1 - Certificated Salaries	\$	142,802
			3213 EGGERT III	2 - Classified Salaries	\$	86,801
				3 - Benefits	\$	23,178
			3213 ESSER III Total	0 - Delients	\$	252.781
			3310 Se-idea Basic Grant Pl94-142	2 - Classified Salaries	\$	113,296
			33 TO Se-Idea Basic Grafit F194-142	3 - Benefits	\$	77,413
			3310 Se-idea Basic Grant Pl94-142 Total	3 - Deliellis	\$ \$	190,710
			3550 Voc & Applied Secondary&adult	4 - Books & Supplies	\$	2,204
			3550 Voc & Applied Secondary&adult			3,515
			0550 V 0 A 1' - 1 O 1 0 - 1 - 1' T - 1	5 - Other Services and Operating Expenditures	\$	-,
			3550 Voc & Applied Secondary&adult Tot		\$	5,719
			4124 T Iv 21st Century Com Learning	1 - Certificated Salaries	\$ \$	2,541 573
				3 - Benefits		
			4404 T.L. 04-4 O	5 - Other Services and Operating Expenditures	\$	228,102
			4124 T Iv 21st Century Com Learning Total		\$	231,216
			4127 Title 4-Student Support	4 - Books & Supplies	\$	
			5 - Other Services and Operating Expenditures	\$	847	
		4127 Title 4-Student Support Total	4 0 15 4 10 1 1	\$	847	
			6386 Green Calif. Partnership Acad	1 - Certificated Salaries	\$	5,075
				2 - Classified Salaries	\$	4 4 4 5
				3 - Benefits	\$	1,145
				4 - Books & Supplies	\$	49,245
				5 - Other Services and Operating Expenditures	\$	80,261
				7 - Other Outgo	\$	5,545
			6386 Green Calif. Partnership Acad Total		\$	141,272
			6388 K12 Strong Workforce Grant	1 - Certificated Salaries	\$	16,555
				2 - Classified Salaries	\$	9,443
				3 - Benefits	\$	5,361
				4 - Books & Supplies	\$	37,554
				5 - Other Services and Operating Expenditures	\$	164,872
				_6 - Capital Outlay	\$	9,101
			6388 K12 Strong Workforce Grant Total		\$	242,885
			6500 Special Education	1 - Certificated Salaries	\$	580,475
				2 - Classified Salaries	\$	213,070
				3 - Benefits	\$	431,051
			6500 Special Education Total		\$	1,224,596
			9011 Donations	4 - Books & Supplies	\$	160
			9011 Donations Total		\$	160
			9283 Salesforce.org	1 - Certificated Salaries	\$	35,735
				3 - Benefits	\$	15,844
			9283 Salesforce.org Total		\$	51,579
			9333 Measure N	1 - Certificated Salaries	\$	304,819
				2 - Classified Salaries	\$	73,616
				3 - Benefits	\$	151,226
				4 - Books & Supplies	\$	16,554

und	Site Type	Site Code	Resource Code	Classification	Total	
01 General Fund	High School	301 Castlemont High School	9333 Measure N	5 - Other Services and Operating Expenditures	\$	50,943
	3	J. J	9333 Measure N Total		\$	597,15
			9334 Measure G, Parcel Tax	1 - Certificated Salaries	\$	167,06
				3 - Benefits	\$	79,88
				4 - Books & Supplies	\$	50,61
				6 - Capital Outlay	\$	
			9334 Measure G. Parcel Tax Total		\$	297,563
			7425 Expanded Learning Opp Prop98	2 - Classified Salaries	\$	105.019
				3 - Benefits	\$	49,614
			7425 Expanded Learning Opp Prop98 To	-	\$	154,632
		301 Castlemont High School Total			\$	9,298,679
		302 Fremont High School	0000 General Purpose-unrestricted	1 - Certificated Salaries	\$	3,798,048
		002 1 101110111111111111111111111111111	cooc conciai i ai poco ai il conicioa	2 - Classified Salaries	\$	67,270
				3 - Benefits	\$	1,587,905
				4 - Books & Supplies	\$	66.445
				5 - Other Services and Operating Expenditures	\$	14,559
			0000 General Purpose-unrestricted Tota		\$	5,534,227
			0002 Unrestricted Supplemental	1 - Certificated Salaries	\$	538,394
			0002 Officstricted Supplemental	2 - Classified Salaries	\$	50.808
				3 - Benefits	\$	208,853
					\$	15,968
				4 - Books & Supplies		,
			0000 Here at data d Occupions and at Tabel	5 - Other Services and Operating Expenditures	\$	7,480
			0002 Unrestricted Supplemental Total	4 Overlie out of Out order	\$	821,503
			0003 Unrestricted Concentration	1 - Certificated Salaries	\$	69,791
			2 - Classified Salaries	\$	25,050	
				3 - Benefits	\$	47,716
			0003 Unrestricted Concentration Total		\$	142,557
				1 - Certificated Salaries	\$	390,097
		2 - Classified Salaries		\$	215,633	
				3 - Benefits	\$	352,210
			0004 Central Concentration Total		\$	957,940
			3010 Title I-Basic Grant Low Income	1 - Certificated Salaries	\$	49,059
				2 - Classified Salaries	\$	87,871
				3 - Benefits	\$	80,900
				4 - Books & Supplies	\$	101,329
				5 - Other Services and Operating Expenditures	\$	
			3010 Title I-Basic Grant Low Income Total	al	\$	319,159
			3182 ESSA: Comp Support & Improvmt	1 - Certificated Salaries	\$	48,389
				3 - Benefits	\$	19,367
				4 - Books & Supplies	\$	
				5 - Other Services and Operating Expenditures	\$	286,649
			3182 ESSA: Comp Support & Improvmt	Total	\$	354,405
			3212 ESSER II	1 - Certificated Salaries	\$	9,602
				2 - Classified Salaries	\$	1,261
				3 - Benefits	\$	2.042
			3212 ESSER II Total		\$	12.90
			3213 ESSER III	1 - Certificated Salaries	\$	179.790
			OZ TO EGOLIT III	2 - Classified Salaries	\$	49,006
				3 - Benefits	\$	22,818
			3213 ESSER III Total	o - Dollello	\$ \$	251,614
			3310 Se-idea Basic Grant Pl94-142	2 - Classified Salaries	\$	2 51,61 4 9,586

sum of Expenditure Fund	Site Type	Site Code	Resource Code	Classification	Total	
1 General Fund	High School	302 Fremont High School	3310 Se-idea Basic Grant Pl94-142 Total		\$	16,406
	Trigit Collect	COZ F TOMORK Fright Corlocal	3550 Voc & Applied Secondary&adult	4 - Books & Supplies	\$	34,582
			occo res a rippinea secondary dadan	5 - Other Services and Operating Expenditures	\$	3,293
			3550 Voc & Applied Secondary&adult Tot		\$	37,874
			4124 T Iv 21st Century Com Learning	1 - Certificated Salaries	\$	2.406
			4124 1 W 21st Solitary Solit Esaiting	2 - Classified Salaries	\$	6,189
				3 - Benefits	\$	1,713
				5 - Other Services and Operating Expenditures	\$	204.156
			4124 T Iv 21st Century Com Learning Total		\$	214.464
			4127 Title 4-Student Support	4 - Books & Supplies	\$	29,266
			4127 Title 4 Stadent Support	5 - Other Services and Operating Expenditures	\$	20,200
			4127 Title 4-Student Support Total	_ Callot Colvices and Operating Experiantal Co	\$	29.266
			6385 Riverside Commuity College	4 - Books & Supplies	\$	807
			6385 Riverside Commuity College Total	4 - Books & Cupplies	\$	807
			6500 Special Education	1 - Certificated Salaries	\$	606.555
			0000 Opecial Education	2 - Classified Salaries	\$	230,329
				3 - Benefits	\$	373,505
			6500 Special Education Total	0 - Deficitio	¢.	1,210,389
			7220 Partnership Academy Program	1 - Certificated Salaries	\$	21.636
			7220 Faithership Academy Frogram	3 - Benefits	\$	5,308
				4 - Books & Supplies	\$	107,117
				5 - Other Services and Operating Expenditures	\$	19.135
			7220 Partnership Academy Program Tota		\$	153,196
			9011 Donations	4 - Books & Supplies	\$	10,061
		90 I I Dollations	5 - Other Services and Operating Expenditures	\$	1,707	
		9011 Donations Total	_ 5 - Other Services and Operating Expericitures	¢.	11,768	
			9059 Philanthropic Ventures Fndn	4 - Books & Supplies	\$	11,700
			9059 Philanthropic Ventures Fndn Total	4 - Dooks & Supplies	\$	
			9283 Salesforce.org	1 - Certificated Salaries	\$	40.703
			9203 Salesiorde.org	3 - Benefits	\$	20.763
			9283 Salesforce.org Total	3 - Deliellis	\$	61,466
			9333 Measure N	1 - Certificated Salaries	\$	195,678
			9000 Measure IV	2 - Classified Salaries	\$	168.607
				3 - Benefits	\$	133,437
				4 - Books & Supplies	\$	100,407
				5 - Other Services and Operating Expenditures	\$	172.206
			9333 Measure N Total	0 - Other dervices and Operating Expenditures	\$ \$	669.929
			9334 Measure G, Parcel Tax	1 - Certificated Salaries	\$	85,417
			9334 Measure G, Farcer Tax	3 - Benefits	\$	37,237
				4 - Books & Supplies	\$ \$	22.775
				5 - Other Services and Operating Expenditures	\$	17,500
			9224 Magguro G. Barcel Tay Total	5 - Other Services and Operating Expenditures	\$ \$	162,929
			9334 Measure G, Parcel Tax Total	2 - Classified Salaries	\$,
			7425 Expanded Learning Opp Prop98		\$	95,000 58,989
			7425 Evnanded Learning One Decado Tes	3 - Benefits	\$ \$,
		202 Frament High Cabast Tabl	7425 Expanded Learning Opp Prop98 Tot	al		153,989 11,116,794
		302 Fremont High School Total	0000 Canaral Burnaga unrestricted	1 Cortificated Colorina		
		303 McClymonds High School	0000 General Purpose-unrestricted	1 - Certificated Salaries	\$	1,145,336
				2 - Classified Salaries	\$	142,975
				3 - Benefits	\$	479,758
				4 - Books & Supplies	\$	13,549
				5 - Other Services and Operating Expenditures	\$	7,728
			0000 General Purpose-unrestricted Total		\$	1,789,346

Sum of Expenditure Fund	Site Type	Site Code	Resource Code	Classification	Total	
01 General Fund	High School	303 McClymonds High School	0002 Unrestricted Supplemental	1 - Certificated Salaries	\$	153,390
	g			2 - Classified Salaries	\$	32,77
				3 - Benefits	\$	77,66
			0002 Unrestricted Supplemental Total	o Bonome	\$	263,83
			0003 Unrestricted Concentration	1 - Certificated Salaries	\$	28.72
			COOC CHICCHIOLOG CONCONTRACTOR	2 - Classified Salaries	\$	3,57
				3 - Benefits	\$	9,67
				4 - Books & Supplies	\$	0,01
			0003 Unrestricted Concentration Total	4 - Books & Capplies	\$	41.98
			0004 Central Concentration	1 - Certificated Salaries	\$	187,85
			0004 Ochiral Concentration	2 - Classified Salaries	\$	47,70
				3 - Benefits	\$	103,64
			0004 Central Concentration Total	3 - Derients	¢ c	339,20
			3010 Title I-Basic Grant Low Income	1 - Certificated Salaries	\$	6,54
			30 TO THE I-DASIC Graffi LOW Income	2 - Classified Salaries	\$	
				3 - Benefits	φ \$	75,24 32,98
					-	32,900
				4 - Books & Supplies	\$	
			2010 777 1 7 1 2 1 1 1 7 1 1	5 - Other Services and Operating Expenditures	\$	444 = 0
			3010 Title I-Basic Grant Low Income Total		\$	114,78
			3212 ESSER II	1 - Certificated Salaries	\$	248,088
				2 - Classified Salaries	\$	600
				3 - Benefits	\$	77,666
				5 - Other Services and Operating Expenditures	\$	35,000
			3212 ESSER II Total		\$	361,353
		3213 ESSER III	1 - Certificated Salaries	\$	80,871	
				2 - Classified Salaries	\$	70,575
				3 - Benefits	\$	16,022
			3213 ESSER III Total		\$	167,468
			3550 Voc & Applied Secondary&adult	4 - Books & Supplies	\$	16,353
				5 - Other Services and Operating Expenditures	\$	
			3550 Voc & Applied Secondary&adult Total	al	\$	16,353
			4124 T Iv 21st Century Com Learning	1 - Certificated Salaries	\$	4,736
				2 - Classified Salaries	\$	6,243
				3 - Benefits	\$	2,480
				4 - Books & Supplies	\$	
				5 - Other Services and Operating Expenditures	\$	96,673
			4124 T Iv 21st Century Com Learning Total		\$	110,132
			4127 Title 4-Student Support	4 - Books & Supplies	\$,
				5 - Other Services and Operating Expenditures	\$	
			4127 Title 4-Student Support Total	o Carlot Corvices and Operating Experience of	\$	
			6500 Special Education	1 - Certificated Salaries	\$	340,898
			coor openial Education	2 - Classified Salaries	\$	160,920
				3 - Benefits	\$	234,250
			6500 Special Education Total	O BONONIO	\$	736.069
			9011 Donations	4 Pooks & Supplies	\$,
			9011 Donations Total	4 - Books & Supplies	Φ ¢	
				E Other Consises and Operating Fyrmer diturns	4	2 200
			9197 Chvrn Grp - Prj Lead The Way	5 - Other Services and Operating Expenditures	\$	3,200
			9197 Chvrn Grp - Prj Lead The Way Total		\$	3,200
			9333 Measure N	1 - Certificated Salaries	\$	161,762
				2 - Classified Salaries	\$	25,589
				3 - Benefits	\$	74,570
				4 - Books & Supplies	\$	

um of Expenditure und	Site Type	Site Code	Resource Code	Classification	Total	
01 General Fund	High School	303 McClymonds High School	9333 Measure N	5 - Other Services and Operating Expenditures	\$	5,060
	J	, , , , , , , , , , , , , , , , , , ,	9333 Measure N Total		\$	266,980
			9334 Measure G, Parcel Tax	1 - Certificated Salaries	\$	109,414
				2 - Classified Salaries	\$	38,38
				3 - Benefits	\$	50,47
				4 - Books & Supplies	\$	44
				5 - Other Services and Operating Expenditures	\$	24,94
			9334 Measure G, Parcel Tax Total	·	\$	223,65
			7425 Expanded Learning Opp Prop98	2 - Classified Salaries	\$	189,22
				3 - Benefits	\$	69,90
			7425 Expanded Learning Opp Prop98 Total	1	\$	259,12
		303 McClymonds High School Total			\$	4.693.48
		304 Oakland High School	0000 General Purpose-unrestricted	1 - Certificated Salaries	\$	5,022,07
				2 - Classified Salaries	\$	274,48
				3 - Benefits	\$	2,192,36
				4 - Books & Supplies	\$	63,02
				5 - Other Services and Operating Expenditures	\$	7.17
				6 - Capital Outlay	\$	15,48
			0000 General Purpose-unrestricted Total	o Suprici Sullay	\$	7,574,61
			0002 Unrestricted Supplemental	1 - Certificated Salaries	\$	497,45
			0002 Officationed Supplemental	2 - Classified Salaries	\$	112,11
				3 - Benefits	\$	276.67
				4 - Books & Supplies	\$	51,62
				5 - Other Services and Operating Expenditures	\$	63,83
			0002 Unrestricted Supplemental Total	5 - Other Services and Operating Expericitures	\$ \$	1,001,70
		0002 Officestricted Supplemental Total	1 - Certificated Salaries	\$	384,71	
			0004 Central Concentration	2 - Classified Salaries	\$	72,08
				3 - Benefits	\$	232,75
			0004 Central Concentration Total	3 - Deficitis	φ \$	689,55
			3010 Title I-Basic Grant Low Income	1 - Certificated Salaries	\$	291,69
			3010 Title I-Basic Grant Low Income	2 - Classified Salaries	\$	
				3 - Benefits	\$	1,28
					\$	119,10
				4 - Books & Supplies		72,109
			2010 7111 1 7 1 1 7 1 1	5 - Other Services and Operating Expenditures	\$	9,22
			3010 Title I-Basic Grant Low Income Total	4 Octalificated October	\$	493,418
			3212 ESSER II	1 - Certificated Salaries	\$	100,620
				2 - Classified Salaries	\$	1,223
				3 - Benefits	\$	31,113
			3212 ESSER II Total		\$	132,95
			3213 ESSER III	1 - Certificated Salaries	\$	251,20
				2 - Classified Salaries	\$	98,53
				3 - Benefits	\$	32,73
			3213 ESSER III Total		\$	382,46
			3310 Se-idea Basic Grant Pl94-142	2 - Classified Salaries	\$	98,71
				3 - Benefits	\$	82,79
			3310 Se-idea Basic Grant Pl94-142 Total		\$	181,51
				4 - Books & Supplies	\$	9,37
			3550 Voc & Applied Secondary&adult Total		\$	9,37
			4124 T Iv 21st Century Com Learning	1 - Certificated Salaries	\$	6,46
				2 - Classified Salaries	\$	17,07
				3 - Benefits	\$	5,166
				5 - Other Services and Operating Expenditures	\$	195,019

Sum of Expenditure Fund	Site Type	Site Code	Resource Code	Classification	Total	
01 General Fund	High School	304 Oakland High School	4124 T Iv 21st Century Com Learning Total		\$	223,731
	. ng. r conce.	oo i camana ingii conce	4127 Title 4-Student Support	4 - Books & Supplies	\$	24,944
			1121 Tille I Gladelik Gapperk	5 - Other Services and Operating Expenditures	\$	11,863
			4127 Title 4-Student Support Total	_ o care correct and operating Experiance	\$	36,807
			6385 Riverside Commuity College	1 - Certificated Salaries	\$	74.539
			cood ravordide community conlege	3 - Benefits	\$	15,554
				4 - Books & Supplies	\$	65,419
				5 - Other Services and Operating Expenditures	\$	30.001
				7 - Other Outgo	\$	7,827
			6385 Riverside Commuity College Total	_ r Suloi Suige	\$	193,340
			6500 Special Education	1 - Certificated Salaries	\$	850,611
			0000 Opedial Education	2 - Classified Salaries	\$	426,294
				3 - Benefits	\$	673,648
			6500 Special Education Total	0 - Delients	\$	1,950,553
			7220 Partnership Academy Program	1 - Certificated Salaries	\$	54.461
			1220 Faithership Academy Frogram	3 - Benefits	\$	11,132
					\$	50,315
				4 - Books & Supplies		
			7000 Dente and in Assalance December 7-16	5 - Other Services and Operating Expenditures	\$	43,509
			7220 Partnership Academy Program Tota		\$	159,417
			7370 Suppl Prog: Specialized Second	1 - Certificated Salaries	\$	33,399
				3 - Benefits	\$	7,408
				4 - Books & Supplies	\$	3,710
				5 - Other Services and Operating Expenditures	\$	12,901
			7 - Other Outgo	\$	2,423	
		7370 Suppl Prog: Specialized Second Tot		\$	59,840	
			9011 Donations	4 - Books & Supplies	\$	345
			9011 Donations Total		\$	345
			9182 Rodgers Family Foundation	4 - Books & Supplies	\$	-
			9182 Rodgers Family Foundation Total		\$	-
			9197 Chvrn Grp - Prj Lead The Way	4 - Books & Supplies	\$	4,949
				5 - Other Services and Operating Expenditures	\$	3,200
			9197 Chvrn Grp - Prj Lead The Way Total		\$	8,149
			9283 Salesforce.org	1 - Certificated Salaries	\$	44,670
				3 - Benefits	\$	23,020
			9283 Salesforce.org Total		\$	67,691
			9333 Measure N	1 - Certificated Salaries	\$	535,971
				2 - Classified Salaries	\$	415,965
				3 - Benefits	\$	413,542
				4 - Books & Supplies	\$	5,224
				5 - Other Services and Operating Expenditures	\$	49,354
			9333 Measure N Total	- , , , , , , , , , , , , , , , , , , ,	\$	1,420,056
			9334 Measure G, Parcel Tax	1 - Certificated Salaries	\$	85,989
			2231111000010 0,1 01001 101	3 - Benefits	\$	45,177
				4 - Books & Supplies	\$	-
			9334 Measure G, Parcel Tax Total	. Doored a dappingo	\$	131,165
			7425 Expanded Learning Opp Prop98	2 - Classified Salaries	\$	58,608
			7 720 Expanded Learning Opp 1 10090	3 - Benefits	\$	49.375
			7425 Expanded Learning Opp Prop98 Tot		\$ \$	107,984
			9039 Inst. for Healthcare Improv		\$	15,000
				5 - Other Services and Operating Expenditures		
		204 Oakland Hink Calcust Taket	9039 Inst. for Healthcare Improv Total		\$	15,000
		304 Oakland High School Total	0000 0	A Continue to discoloring		14,839,683
		305 Oakland Tech High School	0000 General Purpose-unrestricted	1 - Certificated Salaries	\$	5,921,093

Sum of Expenditure						_
Fund	Site Type	Site Code	Resource Code	Classification	Tota	al
01 General Fund	High School	305 Oakland Tech High School	0000 General Purpose-unrestricted	2 - Classified Salaries	\$	323,975
				3 - Benefits	\$	2,581,602
				4 - Books & Supplies	\$	29,256
				5 - Other Services and Operating Expenditures	\$	61,257
			0000 General Purpose-unrestricted Total		\$	8,917,184
			0002 Unrestricted Supplemental	1 - Certificated Salaries	\$	579,642
				2 - Classified Salaries	\$	34,182
				3 - Benefits	\$	218,115
				4 - Books & Supplies	\$	-
			0002 Unrestricted Supplemental Total		\$	831,939
			0004 Central Concentration	1 - Certificated Salaries	\$	265,998
				2 - Classified Salaries	\$	100,364
				3 - Benefits	\$	150,705
			0004 Central Concentration Total	0 201101110	\$	517,067
			3010 Title I-Basic Grant Low Income	1 - Certificated Salaries	\$	209,135
			30 To Thie I-Basic Grant Low Income	3 - Benefits	\$	80,942
				4 - Books & Supplies	\$	-
•				5 - Other Services and Operating Expenditures	\$	60,200
1			3010 Title I-Basic Grant Low Income Tota		\$	350,277
			3212 ESSER II	1 - Certificated Salaries	\$	42,347
			JZ IZ EJJEK II	3 - Benefits	\$	17,857
			3212 ESSER II Total	3 - Deliellis	\$	60,204
			3213 ESSER III	1 - Certificated Salaries	\$	285,685
			32 13 E33EK III	2 - Classified Salaries	\$	110,392
				3 - Benefits	\$	40,322
			3213 ESSER III Total	3 - Deliellis	\$	
			3310 Se-idea Basic Grant Pl94-142	2 - Classified Salaries	\$	436,399 458,667
			33 TO Se-Idea Basic Grant P194-142		\$	400,648
			2240 Co idea Dania Cremt BIO4 440 Tatal	3 - Benefits	\$ \$	
			3310 Se-idea Basic Grant Pl94-142 Total	4 Outline to to to the to	\$	859,314
			3550 Voc & Applied Secondary&adult	1 - Certificated Salaries		
				4 - Books & Supplies	\$ \$	33,915
				5 - Other Services and Operating Expenditures		1,657
				6 - Capital Outlay	\$	11,899
			3550 Voc & Applied Secondary&adult Tot		\$	47,471
			4124 T Iv 21st Century Com Learning	1 - Certificated Salaries	\$	10,395
				2 - Classified Salaries	\$	12,535
				3 - Benefits	\$	5,600
				4 - Books & Supplies	\$	
				5 - Other Services and Operating Expenditures	\$	160,031
			4124 T Iv 21st Century Com Learning Total		\$	188,560
			6385 Riverside Commuity College	1 - Certificated Salaries	\$	15,397
				2 - Classified Salaries	\$	156
				3 - Benefits	\$	8,080
				4 - Books & Supplies	\$	52,393
				5 - Other Services and Operating Expenditures	\$	39,029
				7 - Other Outgo	\$	4,846
			6385 Riverside Commuity College Total		\$	119,900
			6500 Special Education	1 - Certificated Salaries	\$	1,239,456
				2 - Classified Salaries	\$	000 507
				2 - Classilled Salaries	Φ	268,507
<u></u>				3 - Benefits	\$	796,235
			6500 Special Education Total			,

Sum of Expenditure Fund	Site Type	Site Code	Resource Code	Classification	Total	
01 General Fund	High School	305 Oakland Tech High School	7220 Partnership Academy Program	2 - Classified Salaries	\$	339
	g		. · · · · · · · · · · · · · · · · ·	3 - Benefits	\$	22,526
				4 - Books & Supplies	\$	39.304
				5 - Other Services and Operating Expenditures	\$	36,11
			7220 Partnership Academy Program Total		\$	153,190
			9011 Donations	4 - Books & Supplies	\$	9,49
			9011 Donations Total	Booko a cappiloo	\$	9,49
			9333 Measure N	1 - Certificated Salaries	\$	603.483
			3000 Mcasure 14	2 - Classified Salaries	\$	197,38
				3 - Benefits	\$	324,85
				4 - Books & Supplies	\$	67,64
				5 - Other Services and Operating Expenditures	\$	330,626
			9333 Measure N Total	5 - Other Services and Operating Expericitures	\$	1,523,994
				1 - Certificated Salaries	\$	163,797
			9334 Measure G, Parcel Tax	3 - Benefits	\$	
			0224 Manager C. Dorrant Tay Tatal	o - penellis	Φ	80,493
			9334 Measure G, Parcel Tax Total	2 - Classified Salaries	\$	244,290
			9337 PTA LOCAL SCHOOLS		\$	924
				3 - Benefits	\$	502
				4 - Books & Supplies	\$	
			9337 PTA LOCAL SCHOOLS Total		\$	1,425
			7425 Expanded Learning Opp Prop98	1 - Certificated Salaries	\$	31,447
				3 - Benefits	\$	10,417
			7425 Expanded Learning Opp Prop98 Tot	al	\$	41,865
		305 Oakland Tech High School Tota				16,606,775
		306 Skyline High School	0000 General Purpose-unrestricted	1 - Certificated Salaries	\$	5,066,094
				2 - Classified Salaries	\$	245,932
				3 - Benefits	\$	2,293,949
				4 - Books & Supplies	\$	67,618
				5 - Other Services and Operating Expenditures	\$	47,996
			0000 General Purpose-unrestricted Total		\$	7,721,589
			0002 Unrestricted Supplemental	1 - Certificated Salaries	\$	250,109
				2 - Classified Salaries	\$	288,500
				3 - Benefits	\$	245,607
				4 - Books & Supplies	\$	81,150
				5 - Other Services and Operating Expenditures	\$	65,000
			0002 Unrestricted Supplemental Total		\$	930.365
			0004 Central Concentration	1 - Certificated Salaries	\$	367,327
				2 - Classified Salaries	\$	94,318
				3 - Benefits	\$	194.656
			0004 Central Concentration Total	_ Bollonia	\$	656,302
			3010 Title I-Basic Grant Low Income	1 - Certificated Salaries	\$	182,229
			oo to this i basis claim bon mosmis	2 - Classified Salaries	\$	63,573
				3 - Benefits	\$	109,785
				4 - Books & Supplies	\$	124,698
			3010 Title I-Basic Grant Low Income Total		\$ \$	480,28
			3212 ESSER II	1 - Certificated Salaries		73,19
			3212 E33EK II	2 - Classified Salaries	\$	5.234
						-, -
			2040 F00FD II T-4-1	3 - Benefits	\$	35,130
			3212 ESSER II Total	4. Outflood of October	\$	113,556
			3213 ESSER III	1 - Certificated Salaries	\$	259,139
				2 - Classified Salaries	\$	131,015
				3 - Benefits	\$	40,273

Sum of Expenditure	O:: -	011.0	B	Olassifi satism	-	
Fund	Site Type	Site Code	Resource Code	Classification	Total	
01 General Fund	High School	306 Skyline High School	3213 ESSER III Total	0.01.15.10.1	\$	430,427
			3310 Se-idea Basic Grant Pl94-142	2 - Classified Salaries	\$	171,758
			2040 On the Brade Owner Block (10 Trick	3 - Benefits	\$	119,555
			3310 Se-idea Basic Grant Pl94-142 Total	4. Davids 0. Osmalis s	\$	291,312
			3550 Voc & Applied Secondary&adult	4 - Books & Supplies	\$	98,597
				5 - Other Services and Operating Expenditures	\$	1,029
			3550 Voc & Applied Secondary&adult Total		\$	99,626
			4124 T Iv 21st Century Com Learning	1 - Certificated Salaries	\$	2,454
				3 - Benefits	\$	546
				4 - Books & Supplies	\$	
				5 - Other Services and Operating Expenditures	\$	250,180
			4124 T Iv 21st Century Com Learning Total		\$	253,181
			4127 Title 4-Student Support	5 - Other Services and Operating Expenditures	\$	44,560
			4127 Title 4-Student Support Total		\$	44,560
			6385 Riverside Commuity College	1 - Certificated Salaries	\$	19,596
				3 - Benefits	\$	9,576
				4 - Books & Supplies	\$	27,000
				5 - Other Services and Operating Expenditures	\$	890
				6 - Capital Outlay	\$	3,535
				7 - Other Outgo	\$	2,408
			6385 Riverside Commuity College Total		\$	63,004
			6386 Green Calif. Partnership Acad	1 - Certificated Salaries	\$	36,515
				3 - Benefits	\$	13,243
				4 - Books & Supplies	\$	29,628
				5 - Other Services and Operating Expenditures	\$	42,756
			7 - Other Outgo	\$	2,950	
			6386 Green Calif. Partnership Acad Total	<u> </u>	\$	125.091
			6500 Special Education	1 - Certificated Salaries	\$	1,593,492
				2 - Classified Salaries	\$	577,109
				3 - Benefits	\$	1,191,964
			6500 Special Education Total		\$	3,362,564
			7220 Partnership Academy Program	1 - Certificated Salaries	\$	14,294
			, , , ,	3 - Benefits	\$	5,079
				4 - Books & Supplies	\$	48,572
				5 - Other Services and Operating Expenditures	\$	8,969
				7 - Other Outgo	\$	-,
			7220 Partnership Academy Program Total		\$	76,914
			9011 Donations	4 - Books & Supplies	\$	
			9011 Donations Total	. Beene a cappine	\$	
			9182 Rodgers Family Foundation	4 - Books & Supplies	\$	
			9182 Rodgers Family Foundation Total	- Booke & Oupplies	\$	_
			9333 Measure N	1 - Certificated Salaries	\$	612,362
			JOJU MEdaule N	2 - Classified Salaries	\$	189,926
				3 - Benefits	\$	327,652
				4 - Books & Supplies	\$	33,692
				5 - Other Services and Operating Expenditures	\$ \$	63,983
					\$	03,903
			0222 Management Tatal	6 - Capital Outlay		4 007 045
			9333 Measure N Total	4 Cartificated Calarias	\$	1,227,615
			9334 Measure G, Parcel Tax	1 - Certificated Salaries	\$	159,748
				3 - Benefits	\$	54,432
			9334 Measure G, Parcel Tax Total	0 0	\$	214,180
			7425 Expanded Learning Opp Prop98	2 - Classified Salaries	\$	167,778

Sum of Expenditure Fund	Site Type	Site Code	Resource Code	Classification	Tota	
01 General Fund	High School	306 Skyline High School	7425 Expanded Learning Opp Prop98	3 - Benefits	\$	95,778
	J.	, , ,	3 1/1/2	5 - Other Services and Operating Expenditures	\$	
			7425 Expanded Learning Opp Prop98 To		\$	263.55
		306 Skyline High School Total	3 17 11 11		\$	16,354,12
		310 Dewey High School	0000 General Purpose-unrestricted	1 - Certificated Salaries	\$	281,86
		, ,	,	2 - Classified Salaries	\$	124.67
				3 - Benefits	\$	174,04
				4 - Books & Supplies	\$	4.54
				5 - Other Services and Operating Expenditures	\$	5
				6 - Capital Outlay	\$	19,39
			0000 General Purpose-unrestricted Tota		\$	604,57
			0002 Unrestricted Supplemental	1 - Certificated Salaries	\$	709,86
			COOL OFFICIAL CAPPIONS	2 - Classified Salaries	\$	2,03
				3 - Benefits	\$	290,22
				4 - Books & Supplies	\$	38.860
				5 - Other Services and Operating Expenditures	\$	28,50
			0002 Unrestricted Supplemental Total	O Cirio Col vicco and Operating Experiental Co	\$	1,069,48
			0004 Central Concentration	1 - Certificated Salaries	\$	23,029
			0004 Ochiral Concentration	2 - Classified Salaries	\$	34,10
				3 - Benefits	\$	28,47
			0004 Central Concentration Total	J - Deliellus	\$	85,61
			3010 Title I-Basic Grant Low Income	4 - Books & Supplies	\$	00,01
			30 TO THE I-DASIC GIAIR LOW INCOME	5 - Other Services and Operating Expenditures	\$	
			3010 Title I-Basic Grant Low Income Tot		\$	
			3182 ESSA: Comp Support & Improvmt	1 - Certificated Salaries	\$	6,930
			3102 E33A. Comp Support & Improvint	2 - Classified Salaries	\$	26,059
				3 - Benefits	\$	12,662
					\$	13,08
				4 - Books & Supplies 5 - Other Services and Operating Expenditures	\$	13,00
			2402 FCCA. Comm Commont & Immuno			F0 70
			3182 ESSA: Comp Support & Improvmt		\$	58,733
			3212 ESSER II	1 - Certificated Salaries 3 - Benefits	\$	215,468 89,787
			2042 FOCED II Total	3 - Benefits		
			3212 ESSER II Total	1 - Certificated Salaries	\$	305,255
			3213 ESSER III		\$	48,381
				2 - Classified Salaries	\$	26,908
			2042 FOOED III T-4-1	3 - Benefits	\$	8,064
			3213 ESSER III Total	4. Oursiss stational and an	\$	83,353
			4124 T Iv 21st Century Com Learning	1 - Certificated Salaries	\$	3,542
				3 - Benefits	\$	78
				4 - Books & Supplies	\$	4,029
				5 - Other Services and Operating Expenditures	\$	174,623
			4124 T Iv 21st Century Com Learning To		\$	182,974
			4127 Title 4-Student Support	4 - Books & Supplies	\$	
			4127 Title 4-Student Support Total		\$	
			6500 Special Education	1 - Certificated Salaries	\$	71,469
				2 - Classified Salaries	\$	
				3 - Benefits	\$	24,442
			6500 Special Education Total		\$	95,911
			9011 Donations	4 - Books & Supplies	\$	
			9011 Donations Total		\$	
			9333 Measure N	1 - Certificated Salaries	\$	
				2 - Classified Salaries	\$	17,556

Sum of Expenditure	Site Type	Site Code	Resource Code	Classification	Total	
Fund					\$	8,244
	High School	310 Dewey High School	9333 Measure N	3 - Benefits 4 - Books & Supplies	\$	33
					\$	23.695
			9333 Measure N Total	5 - Other Services and Operating Expenditures	\$ \$	49,528
			7425 Expanded Learning Opp Prop98	2 - Classified Salaries	\$	51.907
			7425 Expanded Learning Opp Prop98	2 - Classified Salaries 3 - Benefits	\$	36,049
			7405 Francisco One December Total		\$ \$	
		310 Dewey High School Total	7425 Expanded Learning Opp Prop98 Total	31	Ŧ	87,956 2.623.383
		311 Gateway To College	0000 General Purpose-unrestricted	5 - Other Services and Operating Expenditures	\$ \$	312,049
		311 Galeway To College	0000 General Purpose-unrestricted Total	5 - Other Services and Operating Expericitures	\$ \$	312,049
			3010 Title I-Basic Grant Low Income	4 - Books & Supplies	\$	312,049
			3010 Title I-Basic Grant Low Income Total	4 - Books α Supplies	\$ \$	
		244 Cataway Ta Callana Tatal	3010 Title I-Basic Grant Low Income Total		•	312,049
		311 Gateway To College Total	0000 0	5 Other Committee of Committee	\$	
		313 Street Academy	0000 General Purpose-unrestricted	5 - Other Services and Operating Expenditures	\$	595,700
			0000 General Purpose-unrestricted Total	4 Pooks & Cumpling	\$	595,700
			3010 Title I-Basic Grant Low Income	4 - Books & Supplies	\$	18,535
			3010 Title I-Basic Grant Low Income Total		\$	18,535
			3182 ESSA: Comp Support & Improvmt	4 - Books & Supplies	\$	
			3182 ESSA: Comp Support & Improvmt To		\$	-
			3212 ESSER II	2 - Classified Salaries	\$	-
				3 - Benefits	\$	-
			3212 ESSER II Total	5 011 0 1 10 11 5 11	\$	-
			4124 T Iv 21st Century Com Learning	5 - Other Services and Operating Expenditures	\$	112,483
		4124 T Iv 21st Century Com Learning Tota		\$	112,483	
		4127 Title 4-Student Support	4 - Books & Supplies	\$	-	
			4127 Title 4-Student Support Total		\$	-
			9333 Measure N	4 - Books & Supplies	\$	
				5 - Other Services and Operating Expenditures	\$	54,833
			9333 Measure N Total		\$	54,833
		313 Street Academy Total			\$	781,551
		330 Independent Study 9-12	0000 General Purpose-unrestricted	1 - Certificated Salaries	\$	609,679
				2 - Classified Salaries	\$	74,933
				3 - Benefits	\$	207,553
				4 - Books & Supplies	\$	7,471
				5 - Other Services and Operating Expenditures	\$	18,603
			0000 General Purpose-unrestricted Total		\$	918,238
			0002 Unrestricted Supplemental	1 - Certificated Salaries	\$	671,928
				2 - Classified Salaries	\$	105,868
				3 - Benefits	\$	272,679
				4 - Books & Supplies	\$	59,640
				5 - Other Services and Operating Expenditures	\$	19,621
			0002 Unrestricted Supplemental Total			1,129,736
			0004 Central Concentration	1 - Certificated Salaries	\$	53,800
				3 - Benefits	\$	33,018
			0004 Central Concentration Total		\$	86,818
			3010 Title I-Basic Grant Low Income	1 - Certificated Salaries	\$	28,185
				3 - Benefits	\$	6,062
				4 - Books & Supplies	\$	-
			3010 Title I-Basic Grant Low Income Total		\$	34,247
			3182 ESSA: Comp Support & Improvmt	1 - Certificated Salaries	\$	-
				3 - Benefits	\$	-
			3182 ESSA: Comp Support & Improvmt To	otal	\$	

Sum of Expenditure						
Fund	Site Type	Site Code	Resource Code	Classification	Total	
01 General Fund	High School	330 Independent Study 9-12	3213 ESSER III	1 - Certificated Salaries	\$	2,559,296
				2 - Classified Salaries	\$	15,907
				3 - Benefits	\$	886,237
			3213 ESSER III Total		\$	3,461,441
			4127 Title 4-Student Support	4 - Books & Supplies	\$	-
				5 - Other Services and Operating Expenditures	\$	-
			4127 Title 4-Student Support Total		\$	-
			6500 Special Education	1 - Certificated Salaries	\$	209,563
				2 - Classified Salaries	\$	44,406
				3 - Benefits	\$	123,093
			6500 Special Education Total		\$	377,062
			9332 Measure G1 Parcel Tx	4 - Books & Supplies	\$	-
			9332 Measure G1 Parcel Tx Total	_ · Books & Supplies	\$	-
			9333 Measure N	1 - Certificated Salaries	\$	693
			3000 Micasure 14	2 - Classified Salaries	\$	
				3 - Benefits	\$	114
				4 - Books & Supplies	\$	114
				5 - Other Services and Operating Expenditures	\$	55,242
			9333 Measure N Total	5 - Other Services and Operating Expericitures		
				1 - Certificated Salaries	\$	56,049
			9334 Measure G, Parcel Tax		\$ \$	13,502
			0004 Maraness O. Barrall Tara Tatal	3 - Benefits		4,901
		00011 1 1011010711	9334 Measure G, Parcel Tax Total		\$	18,402
		330 Independent Study 9-12 Total			\$	6,081,993
		333 Community Day School	0000 General Purpose-unrestricted	1 - Certificated Salaries	\$	176,377
			2 - Classified Salaries	\$	65,798	
				3 - Benefits	\$	123,372
				4 - Books & Supplies	\$	-
			5 - Other Services and Operating Expenditures	\$	3,598	
			0000 General Purpose-unrestricted Total		\$	369,146
			0002 Unrestricted Supplemental 1	1 - Certificated Salaries	\$	239,841
				2 - Classified Salaries	\$	3,263
				3 - Benefits	\$	96,406
				4 - Books & Supplies	\$	1,384
				5 - Other Services and Operating Expenditures	\$	16,225
			0002 Unrestricted Supplemental Total		\$	357,120
			0004 Central Concentration	2 - Classified Salaries	\$	76,825
				3 - Benefits	\$	35,116
			0004 Central Concentration Total		\$	111,942
			3010 Title I-Basic Grant Low Income	1 - Certificated Salaries	\$	4,004
				3 - Benefits	\$	883
				4 - Books & Supplies	\$	-
			3010 Title I-Basic Grant Low Income Tota		\$	4,887
			3212 ESSER II	1 - Certificated Salaries	\$	800
			JE IE EGGEIT II	2 - Classified Salaries	\$	593
				3 - Benefits	\$	207
			3212 ESSER II Total	o - Denona	\$	1,600
			3213 ESSER II Total	1 - Certificated Salaries	\$	18,984
			JZ IJ EJJEK III	2 - Classified Salaries	\$	12,624
					\$	
			2040 F00FD III T-4-I	3 - Benefits		3,216
			3213 ESSER III Total	4. Deales & Committee	\$	34,823
			4127 Title 4-Student Support	4 - Books & Supplies	\$	
				5 - Other Services and Operating Expenditures	\$	-

Sum of Expenditure					
Fund	Site Type	Site Code	Resource Code	Classification	Total
01 General Fund	High School	333 Community Day School	4127 Title 4-Student Support Total	A Budy 9.C. "	\$.
			9332 Measure G1 Parcel Tx	4 - Books & Supplies	\$ -
			9332 Measure G1 Parcel Tx Total	4. Continued Colorin	\$.
			9333 Measure N	1 - Certificated Salaries	\$ 4,197
				3 - Benefits	\$ 925
				4 - Books & Supplies	\$ -
			0222 Managers N. Tatal	5 - Other Services and Operating Expenditures	\$ 25,760
			9333 Measure N Total	1 - Certificated Salaries	\$ 30,882 \$ 17,868
			9334 Measure G, Parcel Tax		\$ 17,868 \$ 9.187
			0224 Managers C. Barrel Tarr Tatal	3 - Benefits	, .
		222 Community Day Oct 11 T 1 1	9334 Measure G, Parcel Tax Total		\$ 27,055 \$ 937,454
		333 Community Day School Total 335 LIFE Academy	0000 General Purpose-unrestricted	1 - Certificated Salaries	\$ 937,454 \$ 1,399,874
		555 LIFE ACAUEMY	oooo General Fulpose-unrestricted	1 - Certificated Salaries 2 - Classified Salaries	\$ 1,399,874 \$ 115,637
				2 - Classified Salaries 3 - Benefits	\$ 115,637 \$ 645.103
				3 - Benefits 4 - Books & Supplies	\$ 645,103 \$ 33,130
				4 - Books & Supplies 5 - Other Services and Operating Expenditures	\$ 33,130 \$ 12,523
			0000 General Purpose-unrestricted Total		\$ 12,523 \$ 2,206,268
			0002 Unrestricted Supplemental	1 - Certificated Salaries	\$ 2,206,268 \$ 189,367
			5562 om estricted oupplemental	2 - Classified Salaries	\$ 18,676
				2 - Classified Salaries 3 - Benefits	\$ 95,680
				4 - Books & Supplies	\$ 30,373
				5 - Other Services and Operating Expenditures	\$ 23,414
			0002 Unrestricted Supplemental Total		\$ 357,510
			0003 Unrestricted Concentration	1 - Certificated Salaries	\$ 33,367
			- Consoniación	3 - Benefits	\$ 10,514
				4 - Books & Supplies	\$ 14,844
			5 - Other Services and Operating Expenditures	\$ -	
			0003 Unrestricted Concentration Total		\$ 58,725
			0004 Central Concentration	1 - Certificated Salaries	\$ 100,845
				2 - Classified Salaries	\$ 94,145
				3 - Benefits	\$ 95,143
			0004 Central Concentration Total		\$ 290,132
			3010 Title I-Basic Grant Low Income	1 - Certificated Salaries	\$ 119,260
				2 - Classified Salaries	\$ 3,217
				3 - Benefits	\$ 42,027
				4 - Books & Supplies	\$ 1,749
				5 - Other Services and Operating Expenditures	\$ 19,553
			3010 Title I-Basic Grant Low Income Total		\$ 185,807
			3212 ESSER II	1 - Certificated Salaries	\$ 149,566
				2 - Classified Salaries	\$ 1,714
			2010 - 22-1	3 - Benefits	\$ 57,255
			3212 ESSER II Total	4.0005 1.1011	\$ 208,535
			3213 ESSER III	1 - Certificated Salaries	\$ 91,504
				2 - Classified Salaries	\$ 42,631
			2042 FOOED W. T	3 - Benefits	\$ 13,171
			3213 ESSER III Total	2. Closeified Caladia	\$ 147,307
			3310 Se-idea Basic Grant Pl94-142	2 - Classified Salaries	\$ 89,708
			2240 0-14 01-0	3 - Benefits	\$ 64,823
			3310 Se-idea Basic Grant Pl94-142 Total		\$ 154,531 \$ 7,031
			4124 T Iv 21st Century Com Learning	1 - Certificated Salaries	\$ 7,931 \$ 1,749
				3 - Benefits	\$ 1,749

Sum of Expenditure	011 7	27.	5 3 1	0) 15 11		
Fund	Site Type	Site Code	Resource Code	Classification	Total	055.05
	HIgh School	335 LIFE Academy	4124 T Iv 21st Century Com Learning	5 - Other Services and Operating Expenditures	\$	355,251
			4124 T Iv 21st Century Com Learning Total		\$	364,931
			4127 Title 4-Student Support	1 - Certificated Salaries	\$	40.055
				4 - Books & Supplies	\$	10,955 4.000
			4127 Title 4-Student Support Total	5 - Other Services and Operating Expenditures	\$	14,955
			6010 After School Learning&safehood	5 - Other Services and Operating Expenditures	\$	11.635
			6010 After School Learning&safehood To		\$ \$	11,635
			6500 Special Education	1 - Certificated Salaries	\$	296,282
			0000 Special Education	2 - Classified Salaries	\$	129,365
				3 - Benefits	\$	181,375
			6500 Special Education Total	3 - Delients	ę.	607,022
			7220 Partnership Academy Program	1 - Certificated Salaries	\$	3,157
			7220 Partilership Academy Program	2 - Classified Salaries	\$	1,365
				3 - Benefits	\$	1,032
				4 - Books & Supplies	φ \$	18,647
				5 - Other Services and Operating Expenditures	\$ \$	54,067
			7220 Partnership Academy Program Total		\$ \$	78,269
			9011 Donations	2 - Classified Salaries		4,703
			9011 Donations	3 - Benefits	\$ \$	816
				4 - Books & Supplies	φ \$	010
				5 - Other Services and Operating Expenditures	\$	9,303
			9011 Donations Total	5 - Other Services and Operating Expericitures	φ	
			9042 Helzel Family Foundation	1 - Certificated Salaries	\$	14,822
			9042 Fielzer Fairlily Foundation	3 - Benefits	φ \$	
			9042 Helzel Family Foundation Total	3 - Delients	ę.	-
			9283 Salesforce.org	1 - Certificated Salaries	\$	56,779
			9203 Salesiorce.org	3 - Benefits	\$	19,668
			4 - Books & Supplies	\$	19,000	
			9283 Salesforce.org Total	4 - Books & Supplies	\$ \$	76,447
			9332 Measure G1 Parcel Tx	1 - Certificated Salaries	\$	32.889
			9332 Weasure GT Farcer TX	2 - Classified Salaries	\$	34,626
				3 - Benefits	\$	36,427
				4 - Books & Supplies	φ \$	30,427
			9332 Measure G1 Parcel Tx Total	4 - Books & Supplies	\$ \$	103,942
			9333 Measure N	1 - Certificated Salaries	\$	19,786
			3000 Measure IV	2 - Classified Salaries	\$	17,998
				3 - Benefits	\$	8,837
				4 - Books & Supplies	э \$	800
				5 - Other Services and Operating Expenditures	\$	56,030
			9333 Measure N Total	0 - Other Gervices and Operating Experiditures	\$ \$	103.450
			9334 Measure G, Parcel Tax	1 - Certificated Salaries	\$	132,016
			3004 Measure G, Faicer Tax	3 - Benefits	э \$	64,619
			9334 Measure G, Parcel Tax Total	0 - Dollollid	φ \$	196,635
			3226 After School Educ & Safety	1 - Certificated Salaries	\$	14,322
			3220 Aitel Scribbi Educ & Salety	3 - Benefits	э \$	3,051
				4 - Books & Supplies	\$ \$	14,450
				5 - Other Services and Operating Expenditures	\$ \$	98.185
			3226 After School Educ & Safety Total	0 - Other Dervices and Operating Expenditures	Ф \$	130,009
		335 LIFE Academy Total	3220 Aiter School Educ & Salety Total		 \$	5,310,930
		,	0000 Caparal Burnasa unrestricted	1 - Certificated Salaries	\$	936,336
		353 Oakland International High Sch	0000 General Purpose-unrestricted	2 - Classified Salaries	\$	100,198
				Z - Ciassilled Salaties	Ф	100,198

Sum of Expenditure						
Fund	Site Type	Site Code	Resource Code	Classification	Total	
01 General Fund	High School	353 Oakland International High Sch	0000 General Purpose-unrestricted	3 - Benefits	\$	465,591
				4 - Books & Supplies	\$	18,787
				5 - Other Services and Operating Expenditures	\$	21,576
			0000 General Purpose-unrestricted Total		\$	1,542,489
			0002 Unrestricted Supplemental	1 - Certificated Salaries	\$	140,086
				2 - Classified Salaries	\$	35,969
				3 - Benefits	\$	73,565
				4 - Books & Supplies	\$	15,904
				5 - Other Services and Operating Expenditures	\$	88,989
			0002 Unrestricted Supplemental Total		\$	354,513
			0003 Unrestricted Concentration	1 - Certificated Salaries	\$	33,351
				2 - Classified Salaries	\$	7,988
				3 - Benefits	\$	14,889
				4 - Books & Supplies	\$	8,118
				5 - Other Services and Operating Expenditures	\$	-
			0003 Unrestricted Concentration Total		\$	64,346
			0004 Central Concentration	1 - Certificated Salaries	\$	830,535
				2 - Classified Salaries	\$	137,750
				3 - Benefits	\$	429,847
			0004 Central Concentration Total		\$	1,398,133
			3010 Title I-Basic Grant Low Income	1 - Certificated Salaries	\$	26,709
				3 - Benefits	\$	5,720
				4 - Books & Supplies	\$	1,753
				5 - Other Services and Operating Expenditures	\$	42,000
			3010 Title I-Basic Grant Low Income Total		\$	76,183
			3182 ESSA: Comp Support & Improvmt	1 - Certificated Salaries	\$	791
			C 102 2007 iii Comp Capport a improvint	3 - Benefits	\$	182
			3182 ESSA: Comp Support & Improvmt T	-	\$	973
			3212 ESSER II	1 - Certificated Salaries	\$	30,454
			2 - Classified Salaries	\$	622	
				3 - Benefits	\$	6,175
			3212 ESSER II Total	_ Bollonia	\$	37,251
			3213 ESSER III	1 - Certificated Salaries	\$	76,558
			3213 E33EK III	2 - Classified Salaries	\$	63,217
				3 - Benefits	\$	15,051
			3213 ESSER III Total	0 - Beliella	\$	154.826
			3550 Voc & Applied Secondary&adult	2 - Classified Salaries	\$	1,423
			3300 VOC & Applied Secondary & addit	3 - Benefits	\$	277
				4 - Books & Supplies	\$	12,983
			3550 Voc & Applied Secondary&adult Total		\$	14,683
			4124 T Iv 21st Century Com Learning	1 - Certificated Salaries	\$	7,709
			4124 1 IV 21st Century Conf Learning	2 - Classified Salaries	\$	8,124
				3 - Benefits	\$	2,770
				4 - Books & Supplies	\$	5,812
				5 - Other Services and Operating Expenditures	\$	197,790
			4124 Thy 21ct Contury Com Loaming Tate		\$	
			4124 T Iv 21st Century Com Learning Tota		Ψ	222,204
			4127 Title 4-Student Support	4 - Books & Supplies	\$	
			4127 Title 4-Student Support Total	4. Contificated Colonics	\$	45.000
			6385 Riverside Commuity College	1 - Certificated Salaries	\$	15,089
				3 - Benefits	\$	7,900
				4 - Books & Supplies	\$	6,152
				5 - Other Services and Operating Expenditures	\$	48,580

um of Expenditure und	Site Type	Site Code	Resource Code	Classification	Total	
01 General Fund	High School	353 Oakland International High Sch	6385 Riverside Commuity College	7 - Other Outgo	\$	3,27
	-	ŭ .	6385 Riverside Commuity College Total		\$	81,00
			6500 Special Education	1 - Certificated Salaries	\$	91,97
				2 - Classified Salaries	\$	57,79
				3 - Benefits	\$	75,71
			6500 Special Education Total	_	\$	225,49
			9011 Donations	1 - Certificated Salaries	\$	15,95
				2 - Classified Salaries	\$	3.81
				3 - Benefits	\$	3,53
				4 - Books & Supplies	\$	-,
			9011 Donations Total		\$	23,30
			9100 Sillicon Valley Fndtn	2 - Classified Salaries	\$	5,05
			o roc chineen valley i maar	3 - Benefits	\$	93
				4 - Books & Supplies	\$	00
			9100 Sillicon Valley Fndtn Total	4 - Books & Cupplies	\$	5.99
			9121 Oakland Fund Children & Youth	1 - Certificated Salaries	\$	1,579
			5121 Santana i ana Simarcii a Tottii	3 - Benefits	\$	1,37
				5 - Other Services and Operating Expenditures	\$	76,02
			9121 Oakland Fund Children & Youth Tot		\$ \$	70,02
			9141 Stuart Foundation	1 - Certificated Salaries	\$	11,11
			9141 Stuart Foundation	2 - Classified Salaries	\$	18,25
				3 - Benefits	\$	8.79
				4 - Books & Supplies	\$	-, -
						90
				5 - Other Services and Operating Expenditures	\$	82,000
			9141 Stuart Foundation Total	4 5 4 6 6 11	\$	109,950
			9225 Kaiser Health&wellness W/ebcf	4 - Books & Supplies	\$	
			9225 Kaiser Health&wellness W/ebcf Tota		\$	40404
			9243 Association For Continuing Edu	1 - Certificated Salaries	\$	134,64
				2 - Classified Salaries	\$	3,58
				3 - Benefits	\$	74,72
				4 - Books & Supplies	\$	
				5 - Other Services and Operating Expenditures	\$	30,49
			9243 Association For Continuing Edu Tot		\$	243,446
			9252 International Network For Publ	1 - Certificated Salaries	\$	12,457
				3 - Benefits	\$	4,913
				4 - Books & Supplies	\$	
			9252 International Network For Publ Tota	l	\$	17,370
			9273 Light Awrds Grnt(intrepid)	4 - Books & Supplies	\$	
			9273 Light Awrds Grnt(intrepid) Total		\$	
			9283 Salesforce.org	1 - Certificated Salaries	\$	35,59
				3 - Benefits	\$	4,079
			9283 Salesforce.org Total		\$	39,674
			9291 Silvergiving Fndatn	2 - Classified Salaries	\$	89,478
			0 0	3 - Benefits	\$	56,97
				4 - Books & Supplies	\$	
				5 - Other Services and Operating Expenditures	\$	49,980
			9291 Silvergiving Fndatn Total		\$	196,43
			9305 Educate 78 -asp.pri.prg.	4 - Books & Supplies	\$	1,200
			9305 Educate 78 -asp.pri.prg. Total		\$	1,20
			9333 Measure N	1 - Certificated Salaries	\$	17,85
			OOOD IVICAGAIO IV			
				2 - Classified Salaries	\$	193,183

Sum of Expenditure						
Fund	Site Type	Site Code	Resource Code	Classification	Total	
01 General Fund	High School	353 Oakland International High Sch	9333 Measure N	4 - Books & Supplies	\$	-
				5 - Other Services and Operating Expenditures	\$	1,452
			9333 Measure N Total		\$	338,458
			9334 Measure G, Parcel Tax	1 - Certificated Salaries	\$	38,555
				2 - Classified Salaries	\$	24,343
				3 - Benefits	\$	24,390
				4 - Books & Supplies	\$	16,991
				5 - Other Services and Operating Expenditures	\$	25,000
			9334 Measure G, Parcel Tax Total		\$	129,278
			7425 Expanded Learning Opp Prop98	2 - Classified Salaries	\$	37,756
				3 - Benefits	\$	10,394
				5 - Other Services and Operating Expenditures	\$	55,000
			7425 Expanded Learning Opp Prop98 Tot	al	\$	103,150
		353 Oakland International High Sch To	tal		\$	5,458,128
		309 Ralph J. Bunche Academy	0000 General Purpose-unrestricted	1 - Certificated Salaries	\$	242,555
				2 - Classified Salaries	\$	107,493
				3 - Benefits	\$	163,945
				4 - Books & Supplies	\$	2,378
				5 - Other Services and Operating Expenditures	\$	1,100
			0000 General Purpose-unrestricted Total	- · · · · · · · · · · · · · · · · · · ·	\$	517,471
			0002 Unrestricted Supplemental	1 - Certificated Salaries	\$	51,458
				2 - Classified Salaries	\$	6.034
				3 - Benefits	\$	19,053
			0002 Unrestricted Supplemental Total	_	\$	76,545
			0004 Central Concentration	1 - Certificated Salaries	\$	266,196
				2 - Classified Salaries	\$	62,253
				3 - Benefits	\$	167,599
			0004 Central Concentration Total	_	\$	496,048
			3010 Title I-Basic Grant Low Income	2 - Classified Salaries	\$	-
			CONTRACT Eddie Grank 2011 Income	4 - Books & Supplies	\$	20.668
			3010 Title I-Basic Grant Low Income Tota		\$	20,668
			3182 ESSA: Comp Support & Improvmt	1 - Certificated Salaries	\$	15,208
			CTOZ ZOOT II. COMP CAPPORT A III.P.C.	2 - Classified Salaries	\$	13,452
				3 - Benefits	\$	6.070
				4 - Books & Supplies	\$	5,398
				5 - Other Services and Operating Expenditures	\$	28.150
			3182 ESSA: Comp Support & Improvmt T		\$	68,277
			3212 ESSER II	1 - Certificated Salaries	\$	128,184
			SE LE LOOLINII	3 - Benefits	\$	52.287
			3212 ESSER II Total	O Bollollo	\$	180,471
			3213 ESSER III	1 - Certificated Salaries	\$	30.828
			SE.S EGGER III	2 - Classified Salaries	\$	28,600
				3 - Benefits	\$	6,130
			3213 ESSER III Total		\$	65,558
			3550 Voc & Applied Secondary&adult	1 - Certificated Salaries	\$	2,156
			3000 VOC & Applied Secondary addult	2 - Classified Salaries	\$	690
				3 - Benefits	\$	558
				4 - Books & Supplies	\$	11,620
				5 - Other Services and Operating Expenditures	\$	4.413
			2550 Vac 9 Applied Cocondons and It Tak		•	, -
			3550 Voc & Applied Secondary&adult Tot	al 1 - Certificated Salaries	\$ \$	19,437 5,332
			4124 T Iv 21st Century Com Learning			5,332
				2 - Classified Salaries	\$	

Sum of Expenditure	0:t+ T	0:1-0-1-	B O. d.	Olas Silva S	T	
Fund	Site Type	Site Code	Resource Code	Classification	Total	4.000
	HIgh School	309 Ralph J. Bunche Academy	4124 T Iv 21st Century Com Learning	3 - Benefits	\$	1,093
				4 - Books & Supplies	\$	85.075
			4404 The 24st Combine Com Looming Total	5 - Other Services and Operating Expenditures	φ	,
			4124 T Iv 21st Century Com Learning Tota		\$	91,501
			4127 Title 4-Student Support	4 - Books & Supplies	-	1,918
			4407 Title 4 Ottodent Occurs and Tabel	5 - Other Services and Operating Expenditures	\$	4 040
			4127 Title 4-Student Support Total	4. Outlife and all Outlands a	\$	1,918
			6500 Special Education	1 - Certificated Salaries	\$	77,417
			0500 On a dal Educadon Tatal	3 - Benefits	\$	26,737
			6500 Special Education Total	4 Deales 9 Complies	\$	104,154
			9011 Donations	4 - Books & Supplies	\$	4,311
			9011 Donations Total	5 Other Committee of Committee	\$	4,311
			9059 Philanthropic Ventures Fndn	5 - Other Services and Operating Expenditures	\$	406
			9059 Philanthropic Ventures Fndn Total	4. Ocudente de la Colonia de	\$	406
			9333 Measure N	1 - Certificated Salaries	\$	28,596
				2 - Classified Salaries	\$	21,424
				3 - Benefits	\$	16,726
				4 - Books & Supplies	\$	7,425
			0000 Maraness N. Tadal	5 - Other Services and Operating Expenditures	\$	54,244
			9333 Measure N Total	5 01 0 1 10 11 5 11	\$	128,415
			9334 Measure G, Parcel Tax	5 - Other Services and Operating Expenditures	\$	23,500
			9334 Measure G, Parcel Tax Total	O. Oleverificat Outsides	\$	23,500
			7425 Expanded Learning Opp Prop98	2 - Classified Salaries	\$	121,329
				3 - Benefits	\$	58,481
		000 0 1 1 1 0 1 1 1 7 1	7425 Expanded Learning Opp Prop98 Tot	al	\$	179,810
		309 Ralph J. Bunche Academy Tota		4. O wife of doctors	\$ \$	1,978,491
		338 MetWest High	0000 General Purpose-unrestricted	1 - Certificated Salaries	-	868,378
				2 - Classified Salaries	\$	138,001
				3 - Benefits	\$ \$	423,575
				4 - Books & Supplies	-	17,777
			0000 0	5 - Other Services and Operating Expenditures	\$	2,572
			0000 General Purpose-unrestricted Total	4. Outlife stad Outlands		1,450,303
			0002 Unrestricted Supplemental	1 - Certificated Salaries 2 - Classified Salaries	\$ \$	131,308
					-	40.007
				3 - Benefits	\$	48,607
				4 - Books & Supplies	\$ \$	8,140
			0000 Harratriated Complemental Tatal	5 - Other Services and Operating Expenditures	\$ \$	5,524
			0002 Unrestricted Supplemental Total	4. October 14. d. October	\$	193,587
			0004 Central Concentration	1 - Certificated Salaries	-	74,254
			0004 O	3 - Benefits	\$	26,364
			0004 Central Concentration Total	4. Outlier to de Outlande :	\$	100,618
			3010 Title I-Basic Grant Low Income	1 - Certificated Salaries	\$	53,033
				2 - Classified Salaries	\$	40.407
				3 - Benefits	\$	19,187
			2040 Title I Decis Count I am Income T	4 - Books & Supplies	\$	70.000
			3010 Title I-Basic Grant Low Income Tota		\$	72,220
			3212 ESSER II	1 - Certificated Salaries	\$	176,839
				2 - Classified Salaries	\$	75,321
				3 - Benefits	\$	99,197
			3212 ESSER II Total	1 0 115 1 10 1 1	\$	351,357
			3213 ESSER III	1 - Certificated Salaries	\$	77,850
				2 - Classified Salaries	\$	28,878

- Fund	Site Type	Site Code	Resource Code	Classification	Total	
General Fund	High School	338 MetWest High	3213 ESSER III	3 - Benefits	\$	8,986
			3213 ESSER III Total	_	\$	115,714
			3310 Se-idea Basic Grant Pl94-142	2 - Classified Salaries	\$	56,232
				3 - Benefits	\$	32,480
			3310 Se-idea Basic Grant Pl94-142 Total	-	\$	88,711
			4124 T Iv 21st Century Com Learning	1 - Certificated Salaries	\$	6,333
			g	3 - Benefits	\$	1,364
				4 - Books & Supplies	\$	1,569
				5 - Other Services and Operating Expenditures	\$	188,795
			4124 T Iv 21st Century Com Learning To		\$	198,061
			4127 Title 4-Student Support	4 - Books & Supplies	\$	100,001
			4127 Title 4-Student Support Total	_ + Booke & Supplies	\$	_
			6500 Special Education	1 - Certificated Salaries	\$	161,075
			0000 Opecial Education	2 - Classified Salaries	\$	27,751
				2 - Classified Salaries 3 - Benefits	\$	
			CEOO Created Education Tatal	3 - Derients	\$ \$	121,429
			6500 Special Education Total	4. Deales 8 Complies	•	310,256
			9011 Donations	4 - Books & Supplies	\$	-
			9011 Donations Total	1 0 00 1 10 1 1	\$	400.004
			9333 Measure N	1 - Certificated Salaries	\$	129,201
				3 - Benefits	\$	46,740
				4 - Books & Supplies	\$	3,813
				5 - Other Services and Operating Expenditures	\$	3,000
			9333 Measure N Total		\$	182,753
			9334 Measure G, Parcel Tax	1 - Certificated Salaries	\$	157,038
				2 - Classified Salaries	\$	-
				3 - Benefits	\$	67,861
				4 - Books & Supplies	\$	17,091
			9334 Measure G, Parcel Tax Total		\$	241,991
		338 MetWest High Total			\$	3,305,571
	High School Total				\$	99,699,087
	Central Office	600 General Fund - Unrestricted	0000 General Purpose-unrestricted	Contributions	\$	-
				#N/A	\$	-
			0000 General Purpose-unrestricted Tota	<u> </u>	\$	
			0003 Unrestricted Concentration	Contributions	\$	-
			0003 Unrestricted Concentration Total		\$	
			0004 Central Concentration	Contributions	\$	-
			0004 Central Concentration Total	_	\$	
			0005 Central Supplemental	Contributions	\$	
			0005 Central Supplemental Total	_	\$	
			0010 GP Cost Avoidance	Contributions	\$	
			0010 GP Cost Avoidance Total	Contributions	\$	
			0020 Home & Hospital	Contributions	\$	_
			0020 Home & Hospital Total	Contributions	\$	
			0070 Civic Center Rent	Contributions	\$	
			0070 Civic Center Rent Total	Contributions	\$	
			0071 Facilitron Rent	Contributions	\$	
			0071 Facilition Rent Total	Continuations	\$	
				Contributions		-
			0095 Charter School Admin Office	Contributions	\$	
			0095 Charter School Admin Office Total	0	\$	
			0100 Release Time - Teacher Subs	Contributions	\$	-
			0100 Release Time - Teacher Subs Total		\$	
			0720 Unrestricted Transportation	Contributions	\$	

7690 On-Behalf Pension Contribution Total \$ 2	
0900 Sh39 - State Loan Drawdown Contributions S	.l
8990 \$393 - State Loan Drawdown Total	
8150 Ongoing & Major Maintenance Total \$ \$ \$ \$ \$ \$ \$ \$ \$	
Stop	
9003 Live Scan Fingerprint Contributions S	
1003 Live Scan Fingerprint Total 9025 Roses in Concrete MOU Contributions \$	
9025 Roses In Concrete MOU Total 9025 Roses In Concrete MOU Total 0390 Charter Leases & Repairs Contributions \$ 0039 Charter Leases & Repairs Contributions \$ 0005 Roc Carryover Total 0006 S&C Carryover Total \$ 0006 S&C Carryover Total \$ 0006 S&C Carryover Total \$ 0009 Medical Admin Activity Contributions \$	
90.25 Roses in Concrete MOU Total 0.039 Charter Leases & Repairs Contributions \$ 0.039 Charter Leases & Repairs Total 0.006 S&C Carryover Total 0.006 S&C Carryover Total 0.006 S&C Carryover Total 0.099 Medical Admin Activity Contributions \$ 0.099 Medical Administration Contributions	
0039 Charter Leases & Repairs Contributions S 0039 Charter Leases & Repairs Total S 0066 S&C Carryover Contributions S 0066 S&C Carryover Contributions S 0066 S&C Carryover Total O099 Medical Admin Activity Contributions S 0069 Medical Admin Activity Contributio	
0093 Charter Lases & Repairs Total 0096 S&C Carryover Total 0096 S&C Carryover Total 0099 Medical Admin Activity Total 5 0099 Medical Administration Partnership Program Contributions 5 0099 Medical Administration Partnership Program Total 5 0099 Medical Administration Partnership Progr	
0006 S&C Carryover Total 0009 Medical Admin Activity 0000 Medical Admin Activity 00000 Medical Admin Activity 00000 Medical Admin Activity 0000	
0009 Medical Admin Activity	
800 General Fund - Unrestricted Total	
600 General Fund - Unrestricted Total 3310 Se-idea Basic Grant P194-142 Contributions S 3310 Se-idea Basic Grant P194-142 Total S 3311 Se-idea Part B Section 611 Contributions S 3311 Se-idea Part B Section 611 Contributions S 3311 Se-idea Part B Section 611 Contributions S 3312 Sepe Ed Part B Section 611 Contributions S 3312 Sepe Ed Idea Early Intervening Contributions S 3313 Se-idea Preschool Non-ris Contributions S 3315 Se-idea Preschool Non-ris Total S S S S S S S S S	
801 General Fund - Restricted 3310 Se-idea Basic Grant PI94-142 Total \$ \$ 3311 Se-idea Basic Grant PI94-142 Total \$ \$ 3311 Se-idea Part B Section 611 Contributions \$ \$ 3311 Se-idea Part B Section 611 Contributions \$ \$ \$ \$ \$ \$ \$ \$ \$	
3310 Se-idea Part B Section 611 Contributions S S S S S S S S S	
3311 Se-idea Part B Section 611	
3311 Se-idea Part B Section 611 Total 3312 Spec Ed Idea Early Intervening Contributions \$ 3312 Spec Ed Idea Early Intervening Total \$ 3315 Se-idea Preschool Non-ris Contributions \$ 3315 Se-idea Preschool Non-ris Contributions \$ 3315 Se-idea Preschool Non-ris Contributions \$ 3315 Idea Part B Sec 61 Presch Ceis Contributions \$ 3318 Idea Part B Sec 61 Presch Ceis Contributions \$ 3318 Idea Part B Sec 61 Presch Ceis Contributions \$ 3385 Se-idea Early Intervention Grn Contributions \$ 3385 Se-idea Early Intervention Grn Contributions \$ 3385 Se-idea Early Intervention Grn Contributions \$ 3410 Transition Partnership Program Contributions \$ 3410 Transition Partnership Program Contributions \$ 5630 Homeless Children & Youth Contributions \$ 5630 Homeless Children & Youth Contributions \$ 5630 Special Education Contributions \$ 5630 Special Education Contributions \$ 5630 Special Education Contributions \$ 5646 Special Ed: Mental Health Serv Contribu	
3312 Spec Ed Idea Early Intervening 3312 Spec Ed Idea Early Intervening 3315 Se-idea Preschool Non-ris 3315 Se-idea Preschool Non-ris 502 3315 Se-idea Preschool Non-ris 503 3315 Se-idea Preschool Non-ris 503 3315 Idea Part B Sec 61 Presch Ceis 53316 Idea Part B Sec 61 Presch Ceis 54316 Idea	
3312 Spec Ed Idea Early Intervening Total	
3315 Se-idea Preschool Non-ris Contributions S S315 Se-idea Preschool Non-ris Total S S318 Idea Part B See of I Presch Ceis Contributions S S318 Idea Part B See of I Presch Ceis Contributions S S318 Idea Part B See of I Presch Ceis Contributions S S318 Idea Part B See of I Presch Ceis Total S S385 Se-idea Early Intervention Grn Contributions S S385 Se-idea Early Intervention Grn Total S S385 Se-idea Early Intervention Grn Total S S3410 Transition Partnership Program Contributions S S3410 Transition Partnership Program Total S S630 Homeless Children & Youth Contributions S S630 Homeless Children & Youth Total S S650 Special Education Contributions S S650 Special Education Contributions S S650 Special Education Total S S6546 Special Ed: Mental Health Serv Contributions S S6546 Special Ed: Mental Health Serv Total S S6	
3315 Se-idea Preschool Non-ris Total 3318 Idea Part B Sec 61 Presch Ceis Contributions \$ 3318 Idea Part B Sec 61 Presch Ceis Contributions \$ 3385 Se-idea Early Intervention Grn Contributions \$ 3385 Se-idea Early Intervention Grn Contributions \$ 3385 Se-idea Early Intervention Grn Total 3410 Transition Partnership Program Contributions \$ 3410 Transition Partnership Program Contributions \$ 3410 Transition Partnership Program Contributions \$ 5630 Homeless Children & Youth Contributions \$ 5630 Special Education Contribution S 5630 Special Education Contributions \$ 5650 Special Education Total 5646 Special Ed: Mental Health Serv Contributions \$ 5650 Special Ed: Mental Health Serv Contributions \$ 5	
3318 Idea Part B Sec 61 Presch Ceis Contributions Satisfied	
3318 Idea Part B Sec 61 Presch Ceis Total 3385 Se-idea Early Intervention Grn Contributions Sass Se-idea Early Intervention Grn Total Sass Se-idea Early Intervention Grn Total Sass Se-idea Early Intervention Grn Total Sass Section Contributions Sass Section Sass Section Contributions Contributions Contributions Contributions Contribu	
3385 Se-idea Early Intervention Grn Contributions Sass Se-idea Early Intervention Grn Total Sass Se-idal Early Intervention Grn Total Sass Se-id	
3385 Se-idea Early Intervention Grn Total 3410 Transition Partnership Program Contributions S 3410 Transition Partnership Program Total 5630 Homeless Children & Youth Contributions S 5630 Homeless Children & Youth Total 6500 Special Education Contributions S 6500 Special Education Contributions S 6500 Special Education Contributions S 6546 Special Ed: Mental Health Serv Contributions S 6546 Special Ed: Mental Health Serv Contributions S 6546 Special Ed: Mental Health Serv Contribution S 7690 On-Behalf Pension Contribution 3 - Benefits S 2 7690 On-Behalf Pension Contribution Total S 9001 Wallace Foundation Contributions S 9001 Wallace Foundation Total S 9003 Live Scan Fingerprint Contributions S 9003 Live Scan Fingerprint Total 9013 Next Generation Learning Contributions S 9013 Next Generation Learni	
3410 Transition Partnership Program Contributions S	
3410 Transition Partnership Program Contributions \$	
Section Sect	
Second Form Second Foundation Second Fou	
Second Form Second Foundation Second Fou	
6500 Special Education Total \$	
6500 Special Education Total \$	
6546 Special Ed: Mental Health Serv Total \$ 7690 On-Behalf Pension Contribution 3 - Benefits \$ 2 7690 On-Behalf Pension Contribution Total \$ 2 7690 On-Behalf Pension Contribution Total \$ 9001 Wallace Foundation Total \$ 9001 Wallace Foundation Total \$ 9003 Live Scan Fingerprint Contributions \$ 9003 Live Scan Fingerprint Total \$ 9003 Live Scan Fingerprint Total \$ 9013 Next Generation Learning Contributions \$ 9013 Next Generation Learning Total 9013 Next Generation Learning Next Generation Learn	
6546 Special Ed: Mental Health Serv Total 7690 On-Behalf Pension Contribution 3 - Benefits 5 2 2 3 - Benefits 5 2 - Benefits 5 2 - Benefits 5 2 - Benefits 5 2 3 - Benefits 5 2 - Ben	
7690 On-Behalf Pension Contribution 3 - Benefits \$ 2 7690 On-Behalf Pension Contribution Total \$ 2 9001 Wallace Foundation	
7690 On-Behalf Pension Contribution Total \$ 2	23,876,591
9001 Wallace Foundation Contributions \$ 9001 Wallace Foundation Total \$ 9003 Live Scan Fingerprint Cotal \$ 9003 Live Scan Fingerprint Total \$ 9013 Next Generation Learning Contributions \$ 9013 Next Generation Learning Total \$	23,876,591
9001 Wallace Foundation Total \$ 9003 Live Scan Fingerprint Contributions 9003 Live Scan Fingerprint Total \$ 9013 Next Generation Learning Contributions 9013 Next Generation Learning Total \$, ,
9003 Live Scan Fingerprint Contributions \$ 9003 Live Scan Fingerprint Total \$ 9013 Next Generation Learning Contributions \$ 9013 Next Generation Learning Total \$	
9003 Live Scan Fingerprint Total \$ 9013 Next Generation Learning Contributions \$ 9013 Next Generation Learning Total \$	
9013 Next Generation Learning Contributions \$ 9013 Next Generation Learning Total \$	
9013 Next Generation Learning Total \$	
9015 Community Redevelopment Funds Contributions \$	
9015 Community Redevelopment Funds Total \$	
9056 East Bay Community Foundation Contributions \$	
9056 East Bay Community Todination Total \$	
9057 East Bay Community Foundation Contributions \$	
9057 East Bay Community Foundation Total \$ 9098 Southern Poverty Law Center Contributions \$	
9098 Southern Poverty Law Center Contributions \$ 9098 Southern Poverty Law Center Total \$	

Sum of Expenditure	Sito Type	Sita Cada	Bassuras Cada	Classification	Total
Fund	Site Type	Site Code	Resource Code	Classification	Total
	Central Office	601 General Fund - Restricted	9120 East Bay Community Foundation	Contributions	\$ -
			9120 East Bay Community Foundation To		\$.
			9134 City Of Oakland - Peg Funds	Contributions	φ ·
			9134 City Of Oakland - Peg Funds Total	0 17 7	\$
			9276 Sap Career Ladders Project	Contributions	\$ -
			9276 Sap Career Ladders Project Total	0 17 7	\$
			9278 Kenneth Rainin Fd	Contributions	\$ -
			9278 Kenneth Rainin Fd Total	0 17 7	\$.
			9279 Middle School Athletics Grant	Contributions	\$ -
			9279 Middle School Athletics Grant Total		\$ ·
			9284 Intel Corperation	Contributions	\$ -
			9284 Intel Corperation Total		\$.
			9285 Rogers Family Fnd	Contributions	\$ -
			9285 Rogers Family Fnd Total		\$.
			9290 Peralta College Fndtn	Contributions	\$ -
			9290 Peralta College Fndtn Total		\$.
			9297 Baphr - Lgbtq Supprt	Contributions	\$ -
			9297 Baphr - Lgbtq Supprt Total		\$.
			9341 Tides Foundation	Contributions	\$ -
			9341 Tides Foundation Total		\$.
			3305 IDEA Part B Local Ass. entitl	Contributions	\$ -
			3305 IDEA Part B Local Ass. entitl Total		\$.
			3308 IDEA Part B Preschool	Contributions	\$ -
			3308 IDEA Part B Preschool Total	-	\$.
			3307 IDEA Part B Local Ass.Coord	Contributions	\$ -
			3307 IDEA Part B Local Ass.Coord Total		Š.
			3309 IDEA Part B Local Ass.Co Early	Contributions	\$ -
			3309 IDEA Part B Local Ass.Co Early Total	-	\$.
		601 General Fund - Restricted Total			\$ 23,876,591
		901 Chief of Staff	0000 General Purpose-unrestricted	2 - Classified Salaries	\$ 122,115
		90 i Cillei di Stali	0000 General Fulpose-unlestricted	3 - Benefits	\$ 43,264
			0000 General Purpose-unrestricted Total	3 - Deficitis	\$ 45,264 \$ 165,379
				4. Continued Colonian	
			3212 ESSER II	1 - Certificated Salaries	\$ 17,020
				2 - Classified Salaries	\$ 166,205
				3 - Benefits	\$ 44,494
				4 - Books & Supplies	\$ 3,870,266
				5 - Other Services and Operating Expenditures	\$ 2,339,030
			3212 ESSER II Total		\$ 6,437,016
			3213 ESSER III	2 - Classified Salaries	\$ 278,708
				3 - Benefits	\$ 114,899
				4 - Books & Supplies	\$ 3,485
				5 - Other Services and Operating Expenditures	\$ 3,946,354
			3213 ESSER III Total		\$ 4,343,446
			9011 Donations	4 - Books & Supplies	\$ -
			9011 Donations Total		\$
			9172 The California Endowment	4 - Books & Supplies	\$ 1,000
				5 - Other Services and Operating Expenditures	\$ -
			9172 The California Endowment Total	- ' '	\$ 1,000
			9225 Kaiser Health&wellness W/ebcf	2 - Classified Salaries	\$ 496,861
				3 - Benefits	\$ 183,312
				4 - Books & Supplies	\$ 100,012
			4 - Books & Supplies 5 - Other Services and Operating Expenditure	\$ 145,000	

Sum of Expenditure Fund	Site Type	Site Code	Resource Code	Classification	Total	
1 General Fund	Central Office	901 Chief of Staff	9225 Kaiser Health&wellness W/ebcf Tota		\$ 825,17	
	Somman Simos	oo i oilloi oi oidii	9263 Harvard Residency Program	2 - Classified Salaries	\$ 49,63	
			ozoo marvara reoraoney r regram	3 - Benefits	\$ 20,36	
			9263 Harvard Residency Program Total	o Bononto	\$ 70,00	
			9342 Golden State Warriors Grant	4 - Books & Supplies	\$	
			9342 Golden State Warriors Grant Total	Booko a cappiloo	\$	
			3210 ESSER ElemScdrySchlEmgcyRelief	2 - Classified Salaries	\$ 197,03	
			3 - Benefits		\$ 68,54	
			3210 ESSER ElemScdrySchlEmgcyRelief		\$ 265.57	
		901 Chief of Staff Total	02 TO LOOLK Liemocal your Lingey Kener	Total	\$ 12,107,59	
		903 Office Of Chief Academic Offic	0000 General Purpose-unrestricted	1 - Certificated Salaries	\$ 300,09	
		300 Office of Office Academic Office	0000 Ceneral Fulpose-uniconfectu	2 - Classified Salaries	\$ 132,28	
				3 - Benefits	\$ 128,24	
				4 - Books & Supplies	\$ 9,95	
				5 - Other Services and Operating Expenditures	\$ 6,61	
			0000 General Purpose-unrestricted Total	5 - Other Services and Operating Expenditures	\$ 577,19	
			0003 Unrestricted Concentration	4. Deales 9 Complies	7,	
				4 - Books & Supplies	\$	
			0003 Unrestricted Concentration Total	1 - Certificated Salaries	\$ \$ 211.15	
			2			
				2 - Classified Salaries	\$ 7,81	
				3 - Benefits	\$ 47,32	
				4 - Books & Supplies	\$ 4,720,62	
				5 - Other Services and Operating Expenditures	\$ 72,04	
			0005 Central Supplemental Total		\$ 5,058,95	
			3010 Title I-Basic Grant Low Income	1 - Certificated Salaries	\$ 60,29	
				3 - Benefits	\$ 16,67	
				4 - Books & Supplies	\$ 77,36	
				5 - Other Services and Operating Expenditures	\$ 172,00	
				3010 Title I-Basic Grant Low Income Total		\$ 326,33
				4 - Books & Supplies	\$	
			3182 ESSA: Comp Support & Improvmt To		\$	
			3212 ESSER II	1 - Certificated Salaries	\$ 2,77	
				2 - Classified Salaries	\$ 55,02	
				3 - Benefits	\$ 4,22	
				4 - Books & Supplies	\$	
				5 - Other Services and Operating Expenditures	\$ 1,050,20	
			3212 ESSER II Total		\$ 1,112,22	
			3213 ESSER III	1 - Certificated Salaries	\$ 379,03	
				2 - Classified Salaries	\$ 16,40	
				3 - Benefits	\$ 80,89	
				4 - Books & Supplies	\$	
				5 - Other Services and Operating Expenditures	\$ 2,56	
			3213 ESSER III Total		\$ 478,89	
			3312 Spec Ed Idea Early Intervening	1 - Certificated Salaries	\$	
			,	3 - Benefits	\$	
				4 - Books & Supplies	\$	
				7 - Other Outgo	\$ 36,42	
			3312 Spec Ed Idea Early Intervening Total		\$ 36,42	
			3318 Idea Part B Sec 61 Presch Ceis	1 - Certificated Salaries	\$ 30,42	
			3318 Idea Part B Sec 61 Presch Ceis	3 - Benefits	\$ \$	
				7 - Other Outgo	\$ \$	
				r - Other Outgo	Ψ	

Sum of Expenditure	011 7	27. 2	5	01 17 11		
Fund	Site Type	Site Code	Resource Code	Classification	Total	
01 General Fund	Central Office	903 Office Of Chief Academic Offic	4035 Title 2-a Teacher Quality	1 - Certificated Salaries	\$	648,814
				3 - Benefits	\$	133,051
				4 - Books & Supplies	\$	
				5 - Other Services and Operating Expenditures	\$	279,490
			4035 Title 2-a Teacher Quality Total		\$	1,061,355
			4127 Title 4-Student Support	4 - Books & Supplies	\$	(2,345)
				5 - Other Services and Operating Expenditures	\$	90,000
			4127 Title 4-Student Support Total		\$	87,655
			4201 Title lii Immigrant Educ Prog	4 - Books & Supplies	\$	
			4201 Title lii Immigrant Educ Prog Total		\$	-
			4203 Title lii Lep Student Program	1 - Certificated Salaries	\$	120,351
				3 - Benefits	\$	26,163
				4 - Books & Supplies	\$	
				5 - Other Services and Operating Expenditures	\$	10,000
			4203 Title Iii Lep Student Program Total		\$	156,514
			7812 Early Literacy Support Block	7 - Other Outgo	\$	-
			7812 Early Literacy Support Block Total		\$	-
			3210 ESSER ElemScdrySchlEmgcyRelief	1 - Certificated Salaries	\$	223
				2 - Classified Salaries	\$	657
				3 - Benefits	\$	209
				5 - Other Services and Operating Expenditures	\$	454
			3210 ESSER ElemScdrySchlEmgcyRelief		\$	1,543
			6266 Educator Effectiveness	5 - Other Services and Operating Expenditures	\$	´ -
				7 - Other Outgo	\$	-
			6266 Educator Effectiveness Total		\$	-
			7425 Expanded Learning Opp Prop98	1 - Certificated Salaries	\$	55.944
				2 - Classified Salaries	\$	19,509
				3 - Benefits	\$	15,322
				4 - Books & Supplies	\$	14,011
1				5 - Other Services and Operating Expenditures	\$	2,551,537
				6 - Capital Outlay	\$	2,001,007
			7425 Expanded Learning Opp Prop98 Total		\$	2,656,323
		903 Office Of Chief Academic Offic To		ai .		11.553.420
		905 Office Of Sr. Business Officer	0000 General Purpose-unrestricted	2 - Classified Salaries	\$	3,083,986
		903 Office Of St. Business Officer	0000 General Fulpose-unlestricted	3 - Benefits	\$	1,457,761
				4 - Books & Supplies	\$	14,119
			0000 Canaval Durmana unreatriated Tatal	5 - Other Services and Operating Expenditures	\$	15,212
			0000 General Purpose-unrestricted Total	2. Classified Calarias	\$	4,571,078
			0040 Unrest AB1840	2 - Classified Salaries	\$	321,600
				3 - Benefits	\$	95,021
				5 - Other Services and Operating Expenditures	\$	288,955
			0040 Unrest AB1840 Total	5 011 0 1 10 11 5 11	\$	705,575
			3010 Title I-Basic Grant Low Income	5 - Other Services and Operating Expenditures	\$	56,297
			3010 Title I-Basic Grant Low Income Total		\$	56,297
			3155 Fed Consolidated Admin Funds	2 - Classified Salaries	\$	40,470
				3 - Benefits	\$	20,693
				5 - Other Services and Operating Expenditures	\$	(61,163)
			3155 Fed Consolidated Admin Funds Total		\$	-
			3212 ESSER II	2 - Classified Salaries	\$	26,459
				3 - Benefits	\$	2,830
				4 - Books & Supplies	\$	-
			3212 ESSER II Total		\$	29,288

Sum of Expenditure Fund	Site Type	Site Code	Resource Code	Classification	Total	
on General Fund	Central Office	905 Office Of Sr. Business Officer	3213 ESSER III	2 - Classified Salaries	\$	279,039
OT General Fund	Central Office	905 Office Of St. Busiliess Officer	3213 E33EK III	3 - Benefits	\$	30,612
			3213 ESSER III Total	3 - Deficition	\$ \$	309.651
			4035 Title 2-a Teacher Quality	5 - Other Services and Operating Expenditures	\$	4,866
			4035 Title 2-a Teacher Quality Total	5 - Other Services and Operating Expericitures	\$	4,866
			4203 Title Lii Lep Student Program	5 - Other Services and Operating Expenditures	\$	20.110
			4203 Title lii Lep Student Program Total	5 - Other Services and Operating Expericitures	\$	20,110
		905 Office Of Sr. Business Officer Tot			\$	5.696.866
		906 Ombudsman	0000 General Purpose-unrestricted	2 - Classified Salaries	\$	226,306
		ood ombademan	occo concrar i arpode arricolariotea	3 - Benefits	\$	109,512
				4 - Books & Supplies	\$	2,518
				5 - Other Services and Operating Expenditures	\$	2,010
			0000 General Purpose-unrestricted Total	5 - Other Services and Operating Expericitures	•	338,344
			3213 ESSER III	2 - Classified Salaries	\$	17,622
			32 13 E33EK III	3 - Benefits	\$	1,927
			3213 ESSER III Total	0 - Delicite	\$ \$	19,549
		906 Ombudsman Total	JZ 13 LOJEK III TULAI		\$ \$	357.892
		907 Student Assignment	0000 General Purpose-unrestricted	1 - Certificated Salaries	\$	24,091
		307 Student Assignment	0000 General i dipose-diffestilicted	2 - Classified Salaries	\$	336,561
				3 - Benefits	\$	160,306
				4 - Books & Supplies	\$	34,317
				5 - Other Services and Operating Expenditures	\$	12.659
			0000 General Purpose-unrestricted Total	5 - Other Services and Operating Expericitures	\$ \$	567,934
			0005 Central Supplemental	2 - Classified Salaries	\$	503,340
			0003 Central Supplemental	3 - Benefits	\$	321,874
			000E Central Supplemental Total	3 - Deficition	φ \$	825,214
			0005 Central Supplemental Total 0040 Unrest AB1840	1 - Certificated Salaries	\$	112,672
			0040 Offiest AB 1040	2 - Classified Salaries	\$	264,898
				3 - Benefits	\$	127,061
			4 - Books & Supplies 5 - Other Services and Operating Expenditure		\$	8.105
				\$	289,024	
			0040 Unrest AB1840 Total	5 - Other Services and Operating Expericitures	\$ \$	801,761
				2 - Classified Salaries	-	103,304
			3213 ESSER III	3 - Benefits	\$ \$	11,883
			2242 ESSER III T-4-1	3 - Derients	Φ	115,187
		907 Student Assignment Total	3213 ESSER III Total		\$	2,310,096
			0000 Canaral Durnage uprostricted	2 - Classified Salaries	\$	2,310,090
		910 Early Childhood Development	0000 General Purpose-unrestricted		\$	
			0000 O	3 - Benefits	\$ \$	
			0000 General Purpose-unrestricted Total	O. Classified Calaries	Ψ	44.004
			0005 Central Supplemental	2 - Classified Salaries	\$	14,894
			0005 Control Complemental Table	_3 - Benefits	\$	10,137
			0005 Central Supplemental Total	4. Contificated Colonics	\$	25,031
			3212 ESSER II	1 - Certificated Salaries	\$	2,042
				2 - Classified Salaries	\$	1,800
			0040 F00FD II T-4-1	3 - Benefits	\$	395
			3212 ESSER II Total	4. Outificate (Outlands)	\$	4,237
			3213 ESSER III	1 - Certificated Salaries	\$	38,025
				2 - Classified Salaries	\$	127,813
			3 - Benefits	3 - Benefits	\$	19,228
			3213 ESSER III Total		\$	185,065
			9121 Oakland Fund Children & Youth	2 - Classified Salaries	\$	
				3 - Benefits	\$	-

um of Expenditure und	Site Type	Site Code	Resource Code	Classification	Total	
01 General Fund	Central Office	910 Early Childhood Development	9121 Oakland Fund Children & Youth	4 - Books & Supplies	\$	
		, , , , , , , , , , , , , , , , , , , ,		7 - Other Outgo	\$	58,42
			9121 Oakland Fund Children & Youth To		\$	58,42
			9185 first 5 Alameda County	2 - Classified Salaries	\$,
			,	3 - Benefits	\$	
				4 - Books & Supplies	\$	
				5 - Other Services and Operating Expenditures	\$	
				7 - Other Outgo	\$	86,36
			9185 first 5 Alameda County Total		\$	86,3
			9236 Kenneth Rainin Foundation	1 - Certificated Salaries	\$,-
				2 - Classified Salaries	\$	45,5
			3 - Benefits	\$	18.7	
				4 - Books & Supplies	\$, .
			9236 Kenneth Rainin Foundation Total		\$	64,3
			9237 Kenneth Rainin Foundation 1 - Certificated Salaries	1 - Certificated Salaries	\$	46,8
			ozor romiour rammir canadasi.	2 - Classified Salaries	\$	248,0
			3 - Benefits	\$	102,9	
				4 - Books & Supplies	\$	3,8
				5 - Other Services and Operating Expenditures	\$	1.8
			9237 Kenneth Rainin Foundation Total	5 - Other dervices and operating Experialtares	\$	403,3
			9250 Packard Foundation	2 - Classified Salaries	\$	2
			9230 I ackard I curidation	3 - Benefits	\$	
				4 - Books & Supplies	\$	
				7 - Other Outgo	\$	20,2
			9250 Packard Foundation Total	7 - Other Odigo	\$	20,2
			7425 Expanded Learning Opp Prop98	1 - Certificated Salaries	\$	20,5
			7425 Expanded Learning Opp Prop96	2 - Classified Salaries	\$	145,1
				3 - Benefits	\$	73,9
			7425 Expanded Learning Opp Prop98 To		φ \$	219,0
		910 Early Childhood Development To		Jiai	\$	1,066,4
				1 - Certificated Salaries		
		912 Linked Learning	0000 General Purpose-unrestricted		\$	30,8
				2 - Classified Salaries	\$	99,4
				3 - Benefits	\$	58,5
			0000 General Purpose-unrestricted Total		\$	188,8
			0005 Central Supplemental	1 - Certificated Salaries	\$	261,9
				2 - Classified Salaries	\$	376,2
				3 - Benefits	\$	288,3
				4 - Books & Supplies	\$	
				5 - Other Services and Operating Expenditures	\$	
			0005 Central Supplemental Total		\$	926,5
			3213 ESSER III	1 - Certificated Salaries	\$	40,7
				2 - Classified Salaries	\$	228,8
				3 - Benefits	\$	32,0
			3213 ESSER III Total		\$	301,6
			3550 Voc & Applied Secondary&adult	1 - Certificated Salaries	\$	50,9
				3 - Benefits	\$	11,7
				4 - Books & Supplies	\$	17,2
				5 - Other Services and Operating Expenditu	\$	10,3
				6 - Capital Outlay	\$	30,3
				7 - Other Outgo	\$	14,0
			3550 Voc & Applied Secondary&adult To	otal	\$	134,7
			6385 Riverside Commuity College	4 - Books & Supplies	\$	

Sum of Expenditure					
Fund	Site Type	Site Code	Resource Code	Classification	Total
01 General Fund	Central Office	912 Linked Learning	6385 Riverside Commuity College Total		\$
			6387 CTE Incentive Grant	1 - Certificated Salaries	\$ 165,85
				2 - Classified Salaries	\$ 247,58
				3 - Benefits	\$ 184,77
				4 - Books & Supplies	\$ 2,98
				5 - Other Services and Operating Expenditures	\$ 157,17
				7 - Other Outgo	\$
			6387 CTE Incentive Grant Total		\$ 758,37
			6388 K12 Strong Workforce Grant	1 - Certificated Salaries	\$ 470,54
				2 - Classified Salaries	\$ 1,009,27
				3 - Benefits	\$ 630,60
				4 - Books & Supplies	\$ 17,82
				5 - Other Services and Operating Expenditures	\$ 266,64
				7 - Other Outgo	\$
			6388 K12 Strong Workforce Grant Total		\$ 2,394,89
			7220 Partnership Academy Program	4 - Books & Supplies	\$
				7 - Other Outgo	\$ 25,85
			7220 Partnership Academy Program Tota		\$ 25,85
			9011 Donations	1 - Certificated Salaries	\$
				3 - Benefits	\$
				4 - Books & Supplies	\$ 8,98
				5 - Other Services and Operating Expenditures	\$ 1,03
			9011 Donations Total		\$ 10,01
			9067 Walter & Elise Haas Fund	2 - Classified Salaries	\$ 30,73
				3 - Benefits	\$ 17,62
				4 - Books & Supplies	\$ 44,91
		5 - Other	5 - Other Services and Operating Expenditures	\$ 49,53	
			9067 Walter & Elise Haas Fund Total		\$ 142,80
			9121 Oakland Fund Children & Youth	5 - Other Services and Operating Expenditures	\$ 51,80
				7 - Other Outgo	\$ 1,09
			9121 Oakland Fund Children & Youth Total	al	\$ 52,89
			9276 Sap Career Ladders Project	4 - Books & Supplies	\$
			9276 Sap Career Ladders Project Total	•	\$
			9283 Salesforce.org	1 - Certificated Salaries	\$ 544,11
			ű	2 - Classified Salaries	\$ 116,88
				3 - Benefits	\$ 265,08
				4 - Books & Supplies	\$ 2,89
				5 - Other Services and Operating Expenditures	\$ 3,99
			9283 Salesforce.org Total		\$ 932,97
			9284 Intel Corperation	2 - Classified Salaries	\$ 21,40
			· ·	3 - Benefits	\$ 10,19
			9284 Intel Corperation Total		\$ 31,60
			9294 Code.org	4 - Books & Supplies	\$ 6,24
			9294 Code.org Total		\$ 6,24
			9313 LEARNING POLICY GRANT	1 - Certificated Salaries	\$
			9313 LEARNING POLICY GRANT Total		\$
			9318 Allt.AssessmentCapstoneProject	1 - Certificated Salaries	\$ 7,59
			2010 Tallin Boossins Roupelonor Tojout	3 - Benefits	\$ 1,65
			9318 Allt.AssessmentCapstoneProject To		\$ 9.25
			9321 Workforce Development Plan	5 - Other Services and Operating Expenditures	\$ 6,49
			9321 Workforce Development Plan Total	S Salor Corridos and Operating Expenditures	\$ 6,49
			9333 Measure N	1 - Certificated Salaries	\$ 0,43
			JOOD WICASAIC IN	i Continuated Calaries	Ψ

Sum of Expenditure							
Fund	Site Type	Site Code	Resource Code	Classification	Total		
01 General Fund	Central Office	912 Linked Learning	9333 Measure N	2 - Classified Salaries	\$	811,224	
				3 - Benefits	\$	343,102	
				4 - Books & Supplies	\$	1,272	
				5 - Other Services and Operating Expenditures	\$	24,515	
			9333 Measure N Total		\$	1,180,112	
			9341 Tides Foundation	4 - Books & Supplies	\$	-	
			9341 Tides Foundation Total		\$	-	
		912 Linked Learning Total			\$	7,103,363	
		913 Chief Of Operations	0000 General Purpose-unrestricted	2 - Classified Salaries	\$	476,846	
				3 - Benefits	\$	179,810	
				4 - Books & Supplies	\$	6,568	
				5 - Other Services and Operating Expenditures	\$	34,292	
				6 - Capital Outlay	\$	21,754	
			0000 General Purpose-unrestricted Total		\$	719,270	
			3212 ESSER II	1 - Certificated Salaries	\$	714,829	
				2 - Classified Salaries	\$	438,705	
				3 - Benefits	\$	162,546	
				4 - Books & Supplies	\$	2,464,434	
				5 - Other Services and Operating Expenditures	\$	11,030	
				6 - Capital Outlay	\$	_	
		3212 ESSER II Total	,	\$	3,791,545		
		3213 ESSER III	1 - Certificated Salaries	\$	-		
			2 - Classified Salaries	\$	38,744		
				3 - Benefits	\$	4,731	
				4 - Books & Supplies	\$	1,253,044	
			3213 ESSER III Total	11	\$	1,296,519	
			9024 Oak Pub Ed - OaklandUndivided	4 - Books & Supplies	\$	-	
			9024 Oak Pub Ed - OaklandUndivided Tota		\$	_	
			3210 ESSER ElemScdrySchlEmgcyRelief		\$	55,000	
			g-,	2 - Classified Salaries	\$	52,567	
				3 - Benefits	\$	16,928	
				4 - Books & Supplies	\$	(645)	
			3210 ESSER ElemScdrySchlEmgcyRelief		\$	123,851	
			6266 Educator Effectiveness	2 - Classified Salaries	\$	19.051	
				3 - Benefits	\$	10,561	
				7 - Other Outgo	\$	1,250	
			6266 Educator Effectiveness Total		\$	30,861	
		913 Chief Of Operations Total			\$	5,962,046	
		915 Educator Effective	9006 Oak Public Ed Fund	4 - Books & Supplies	\$	-,,	
		3.0 Educato. E	9006 Oak Public Ed Fund Total		\$	_	
		915 Educator Effective Total			\$	-	
	918 Facilities Planning	0000 General Purpose-unrestricted	2 - Classified Salaries	\$	78,214		
		3.0. asimus . iai.ii/ig	1110 Constant alpost am confold	3 - Benefits	\$	34,495	
				4 - Books & Supplies	\$	37,192	
				5 - Other Services and Operating Expenditures	\$	15,736	
			6 - Capital Outlay	\$	22,181		
			0000 General Purpose-unrestricted Total	- Suprim Sundy	\$	187,818	
			3213 ESSER III	2 - Classified Salaries	\$	114,868	
			SZ. S EGGETT III	3 - Benefits	\$	15,658	
			3213 ESSER III Total	- Bollonio	\$	130,525	
			9011 Donations	4 - Books & Supplies	\$	100,020	
			9011 Donations Total	- Books & Supplies	\$	_	
			JULI DUIIALIUIIS TULAI		Ψ	-	

um of Expenditure und	Site Type	Site Code	Resource Code	Classification	Total	
General Fund	Central Office	918 Facilities Planning Total	1.0000100 0000	O la companion	\$	318,34
	Commun Cimes	921 Office Of Post Secondary Readi	9006 Oak Public Ed Fund	4 - Books & Supplies	\$	
		, , , , , , , , , , , , , , , , , , , ,	9006 Oak Public Ed Fund Total		\$	
			9011 Donations	4 - Books & Supplies	\$	
			9011 Donations Total	. Doone a cappiloo	\$	
		921 Office Of Post Secondary Readi To			\$	
			0000 General Purpose-unrestricted	1 - Certificated Salaries	\$	45,607
		OZZ GOMMI. GOMBOIS & Stadent GOM	a deco contra i alpose allicotricte	2 - Classified Salaries	\$	641,183
				3 - Benefits	\$	363,766
				4 - Books & Supplies	\$	6,176
				5 - Other Services and Operating Expenditures	\$	(3,624
			0000 General Purpose-unrestricted Total	0 - Other dervices and operating Experialities	\$	1,053,108
			0005 Central Supplemental	1 - Certificated Salaries	\$	314,935
			0003 Central Supplemental	2 - Classified Salaries	\$	3,497,998
				3 - Benefits	\$	2,416,578
				4 - Books & Supplies	\$	35,247
				5 - Other Services and Operating Expenditures	\$	2,227
			0005 Control Complemental Total	5 - Other Services and Operating Expenditures		
			0005 Central Supplemental Total 0010 GP Cost Avoidance	2 - Classified Salaries	\$ \$	6,266,985 23,132
			0010 GP Cost Avoidance	2 - Classified Salaries 3 - Benefits		2,621
			0040 OD 0 - 4 A!d T-4-!	3 - Benefits	\$	
			0010 GP Cost Avoidance Total	2 - Classified Salaries	\$	25,753
			3010 Title I-Basic Grant Low Income	2 - Classified Salaries 3 - Benefits	\$ \$	405,965 225,891
				5 - Other Services and Operating Expenditures	\$	260,312
			3010 Title I-Basic Grant Low Income Tota 3155 Fed Consolidated Admin Funds	O. Olaveificat Outsides	\$	892,168
				2 - Classified Salaries	\$	124,997
				3 - Benefits	\$	52,026
			OASS Ford One of Blacked Admile Freedo Total	5 - Other Services and Operating Expenditures	\$	(177,023
			3155 Fed Consolidated Admin Funds Tota		\$	440.000
			3212 ESSER II	1 - Certificated Salaries	\$	110,389
				2 - Classified Salaries	\$	218,720
				3 - Benefits	\$	141,862
				4 - Books & Supplies	\$	
			3212 ESSER II Total		\$	470,971
			3213 ESSER III	1 - Certificated Salaries	\$	40,942
				2 - Classified Salaries	\$	672,159
				3 - Benefits	\$	79,466
				5 - Other Services and Operating Expenditures	\$	43,486
			3213 ESSER III Total		\$	836,053
			3312 Spec Ed Idea Early Intervening	2 - Classified Salaries	\$	234,992
				3 - Benefits	\$	87,004
			3312 Spec Ed Idea Early Intervening Total		\$	321,996
			4035 Title 2-a Teacher Quality	5 - Other Services and Operating Expenditures	\$	14,704
			4035 Title 2-a Teacher Quality Total		\$	14,704
			4124 T Iv 21st Century Com Learning	2 - Classified Salaries	\$	217,353
				3 - Benefits	\$	91,070
				4 - Books & Supplies	\$	123,437
				5 - Other Services and Operating Expenditures	\$	750,437
				7 - Other Outgo	\$	68,214
			4124 T Iv 21st Century Com Learning Total		\$	1,250,510
				2 - Classified Salaries	\$	
		3030		3 - Benefits	\$	

um of Expenditure und	Site Type	Site Code	Resource Code	Classification	Total	
01 General Fund	Central Office	922 Comm. Schools & Student Service		4 - Books & Supplies	\$	784
				5 - Other Services and Operating Expenditures	\$	1,176
				7 - Other Outgo	\$	83
			5630 Homeless Children & Youth Total		\$	2,042
			5634 Homeless Children & Youth II	2 - Classified Salaries	\$	_,
			COOT TICHICICOS CIIII CIOTI CI TOCCITI	3 - Benefits	\$	
				4 - Books & Supplies	\$	
				5 - Other Services and Operating Expenditures	\$	35.000
				7 - Other Outgo	\$	1,477
			5634 Homeless Children & Youth II Total	_ / Outer outgo	\$	36,477
			5640 Medi-cal Billing Option	2 - Classified Salaries	\$	30,477
			5040 Wedi-cal Billing Option	3 - Benefits	\$	
				5 - Other Services and Operating Expenditures	\$	
			5640 Medi-cal Billing Option Total	_ 5 - Other Services and Operating Experialtures	\$	
			5844 Healthy Oakland Teens	1 - Certificated Salaries	\$	178,443
			3044 Fleating Oakland Teens	2 - Classified Salaries	\$	119,655
				3 - Benefits		,
					\$	107,192
				4 - Books & Supplies	\$	28,236 57,807
				5 - Other Services and Operating Expenditures	\$	- ,
				7 - Other Outgo	\$	18,801
			5844 Healthy Oakland Teens Total		\$	510,133
			5846 Human Trafficking Prevention	1 - Certificated Salaries	\$	440.570
				2 - Classified Salaries	\$	146,570
		4 5	3 - Benefits	\$	77,614	
				4 - Books & Supplies	\$	
				5 - Other Services and Operating Expenditures	\$	137,761
				7 - Other Outgo	\$	15,274
		5846 H	5846 Human Trafficking Prevention Total		\$	377,218
		3	2 - Classified Salaries	\$	125,091	
				3 - Benefits	\$	54,205
				4 - Books & Supplies	\$	59,664
				5 - Other Services and Operating Expenditures	\$	41,200
				7 - Other Outgo	\$	21,837
			6010 After School Learning&safehood To	tal	\$	301,997
			6011 After School Kids Code	4 - Books & Supplies	\$	39,971
				5 - Other Services and Operating Expenditures	\$	71,741
				7 - Other Outgo	\$	2,335
			6011 After School Kids Code Total		\$	114,047
			6690 Tupe Grade 6-12 Tier 2	1 - Certificated Salaries	\$	3,273
			0000 1400 01440 0 12 1161 2	2 - Classified Salaries	\$	30,060
				3 - Benefits	\$	14,836
				4 - Books & Supplies	\$,
				5 - Other Services and Operating Expenditures	\$	202,651
			7 - Other Outgo	\$	8,037	
		6690 Tupe Grade 6-12 Tier 2 Total	7 - Other Odigo	\$	258,856	
		6695 Tupe - Youth Engagement Prop56	2 - Classified Salaries	\$	14,880	
			0090 Tupe - Toutil Eligagement Propos	3 - Benefits	\$	7.175
					\$	9,766
				4 - Books & Supplies		,
				5 - Other Services and Operating Expenditures	\$	210,552
			COOF Town Vowell F	7 - Other Outgo	\$	6,719
			6695 Tupe - Youth Engagement Prop56 To		\$	249,091
			7085 Prop 47 - LCSSP	1 - Certificated Salaries	\$	154,975

Sum of Expenditure					_		
Fund	Site Type	Site Code	Resource Code	Classification	Total		
01 General Fund	Central Office	922 Comm. Schools & Student Servi	7085 Prop 47 - LCSSP	2 - Classified Salaries	\$	125,401	
			· ·	3 - Benefits	\$	109,789	
				4 - Books & Supplies	\$	67	
				5 - Other Services and Operating Expenditures	\$	2,731	
				7 - Other Outgo	\$	16,534	
			7085 Prop 47 - LCSSP Total		\$	409,497	
			7422 In-Person Instruction (IPI)	2 - Classified Salaries	\$	2,000	
				3 - Benefits	\$	241	
			7422 In-Person Instruction (IPI) Total	C Belleme	\$	2,241	
			7813 CDFA Farm to School Innovation	4 - Books & Supplies	\$	_,	
			7813 CDFA Farm to School Innovation To		\$	_	
			9001 Wallace Foundation	4 - Books & Supplies	\$	-	
			9001 Wallace Foundation Total	Booko a Cappiloo	\$	-	
		9006 Oak Public Ed Fund	4 - Books & Supplies	\$	-		
		9006 Oak Public Ed Fund Total	4 - Dooks & Supplies	\$	_		
		9011 Donations	4 - Books & Supplies	\$	-		
			9011 Donations Total	Dooks & Oubblies	φ \$	-	
			9017 Bechtel	4 - Books & Supplies	\$	-	
			3017 Deciliei	5 - Other Services and Operating Expenditures	\$	58,838	
				6 - Capital Outlay	\$	2.675	
			0047 Deabtel Tatal	6 - Capital Outlay	\$ \$,,,,,,,,,,,,,,,,,,,,,,,,,,,,,,,,,,,,,,,	
		9017 Bechtel Total	4. Deales 9 Complies	-	61,513		
		9026 SF Fdnt RobertKathryn Ridell	4 - Books & Supplies	\$	3,421		
		9026 SF Fdnt RobertKathryn Ridell Total	4. Octificated October	\$	3,421		
		9038 Eat.Learn.Play Grant	1 - Certificated Salaries	\$ \$	-		
				2 - Classified Salaries	-	-	
				3 - Benefits	\$	-	
			4 - Books & Supplies	\$	-		
				5 - Other Services and Operating Expenditures	\$	-	
				9038 Eat.Learn.Play Grant Total		\$	
			9040 LEA Medi-Cal Former 5640	2 - Classified Salaries	\$	188,123	
				3 - Benefits	\$	89,210	
				5 - Other Services and Operating Expenditures	\$	73,500	
				7 - Other Outgo	\$	-	
			9040 LEA Medi-Cal Former 5640 Total		\$	350,833	
			9044 City of Oakland	1 - Certificated Salaries	\$	74,276	
				2 - Classified Salaries	\$	18,197	
				3 - Benefits	\$	19,366	
				4 - Books & Supplies	\$	84,559	
				5 - Other Services and Operating Expenditures	\$	208,580	
			9044 City of Oakland Total		\$	404,979	
		9057 East Bay Community Foundation	4 - Books & Supplies	\$	-		
		9057 East Bay Community Foundation To	tal	\$	-		
		9058 Staff Development Fees	4 - Books & Supplies	\$	1,165		
		9058 Staff Development Fees Total		\$	1,165		
		9067 Walter & Elise Haas Fund	1 - Certificated Salaries	\$	8,663		
		ooor water a Lileo Hade Fana	3 - Benefits	\$	1,050		
				4 - Books & Supplies	\$	171	
			9067 Walter & Elise Haas Fund Total		\$	9,883	
			9098 Southern Poverty Law Center	4 - Books & Supplies	\$	-,	
			9098 Southern Poverty Law Center Total		\$	-	
			9110 SUMS	4 - Books & Supplies	\$	-	
			9110 SUMS Total	·	\$	_	
			JI IO COMO TOLAI		Ψ	_	

um of Expenditure und	Site Type	Site Code	Resource Code	Classification	Total	
01 General Fund	Central Office		9121 Oakland Fund Children & Youth	2 - Classified Salaries	\$	121,380
				3 - Benefits	\$	59,69
				4 - Books & Supplies	\$	
				7 - Other Outgo	\$	4,136
			9121 Oakland Fund Children & Youth Tota		\$	185,211
			9180 Measure Y City Of Oakland	2 - Classified Salaries	\$	67,002
			o roo mododro r ony or odmana	3 - Benefits	\$	19,488
				4 - Books & Supplies	\$	198
			9180 Measure Y City Of Oakland Total	T Books & Supplies	\$	86,688
			9182 Rodgers Family Foundation	4 - Books & Supplies	\$	00,000
			9182 Rodgers Family Foundation Total	т - Воока и опрриса	\$	
			9206 Alam.cty.pub.health-health&wel	1 - Certificated Salaries	\$	122.822
			9206 Alam.cty.pub.nealth-nealth&wei	2 - Classified Salaries	\$	61,430
					\$	
				3 - Benefits		84,637
				4 - Books & Supplies	\$	14,809
				5 - Other Services and Operating Expenditures	\$	89,363
				6 - Capital Outlay	\$	2,692
			7 - Other Outgo	\$	11,374	
		9206 Alam.cty.pub.health-health&wel Tota		\$	387,128	
		9225 Kaiser Health&wellness W/ebcf	1 - Certificated Salaries	\$	40,500	
				2 - Classified Salaries	\$	486,601
				3 - Benefits	\$	247,754
			4 - Books & Supplies	\$	19,725	
			5 - Other Services and Operating Expenditures	\$	1,700,853	
		9225 Kaiser Health&wellness W/ebcf Total		\$	2,495,433	
		9264 Hellman Foundation	2 - Classified Salaries	\$	2,400,400	
			0204 Hollman Foundation	4 - Books & Supplies	\$	4,513
				5 - Other Services and Operating Expenditures	\$	12,000
					\$	
			0004 Hallinger Farm dather Tatal	6 - Capital Outlay		35,156
			9264 Hellman Foundation Total		\$	51,670
			9269 West Ed	4 - Books & Supplies	\$	2,237
				5 - Other Services and Operating Expenditures	\$	199
			9269 West Ed Total		\$	2,436
			9277 SF Fdnt OaklandPublicEdFund	2 - Classified Salaries	\$	170,008
				3 - Benefits	\$	96,538
				4 - Books & Supplies	\$	
			9277 SF Fdnt OaklandPublicEdFund Total		\$	266,546
			9283 Salesforce.org	4 - Books & Supplies	\$	
				5 - Other Services and Operating Expenditures	\$	140,769
			9283 Salesforce.org Total		\$	140,769
			9285 Rogers Family Fnd	4 - Books & Supplies	\$	
			9285 Rogers Family Fnd Total		\$	
			9295 Share Our Strength	4 - Books & Supplies	\$	
			9295 Share Our Strength Total	, · Books a cappillo	\$	
			9297 Baphr - Lgbtq Supprt	4 - Books & Supplies	\$	
				T - Doord & Oupplies	φ \$	
			9297 Baphr - Lgbtq Supprt Total	4 Packs 9 Cumplies	- 7	11.044
			9298 General Mills Foundation	4 - Books & Supplies	\$	11,944
				5 - Other Services and Operating Expenditures	\$	14,502
			9298 General Mills Foundation Total		\$	26,446
			9301 Restorative Justice Fees	4 - Books & Supplies	\$	1,601
				5 - Other Services and Operating Expenditures	\$	
			9301 Restorative Justice Fees Total		\$	1,601

Sum of Expenditure Fund	Site Type	Site Code	Resource Code	Classification	Total
01 General Fund	Central Office	922 Comm. Schools & Student Serv		4 - Books & Supplies	\$
	55ai 511166	SS Sonosio a Stadent Gen	9316 PCY 360/365 Grant Total		\$
			3211 ESSER CA Comm School Partner	1 - Certificated Salaries	\$ 11,85
			2	2 - Classified Salaries	\$ 563,24
				3 - Benefits	\$ 265,23
				4 - Books & Supplies	\$ 76,90
				5 - Other Services and Operating Expenditures	\$ 548,76
				7 - Other Outgo	\$ 61,86
			3211 ESSER CA Comm School Partner T		\$ 1,527,86
			2600 Expanded Learning Opp Programs	1 - Certificated Salaries	\$ 21,72
				2 - Classified Salaries	\$ 56,130
				3 - Benefits	\$ 15,24
				4 - Books & Supplies	\$ 591,81
				5 - Other Services and Operating Expenditures	\$ 3,201,39
				7 - Other Outgo	\$ 116,80
			2600 Expanded Learning Opp Programs	Total	\$ 4,003,11
			7425 Expanded Learning Opp Prop98	2 - Classified Salaries	\$ 146,13
				3 - Benefits	\$ 76,86
			7425 Expanded Learning Opp Prop98 To		\$ 223,00
			3226 After School Educ & Safety	1 - Certificated Salaries	\$
				2 - Classified Salaries	\$ 386,61
				3 - Benefits	\$ 161,22
				4 - Books & Supplies	\$ 375,78
				5 - Other Services and Operating Expenditures	\$ 429,86
			7 - Other Outgo	\$ 113,78	
			3226 After School Educ & Safety Total		\$ 1,467,28
		922 Comm. Schools & Student Service			\$ 25,090,83
		923 Elementary Network 4	0000 General Purpose-unrestricted	1 - Certificated Salaries	\$ 179,42
				2 - Classified Salaries	\$ 17,77
				3 - Benefits	\$ 56,68
				4 - Books & Supplies	\$ 15,73
				5 - Other Services and Operating Expenditures	\$
			0000 General Purpose-unrestricted Total		\$ 269,61
			0005 Central Supplemental	2 - Classified Salaries	\$ 140,59
				3 - Benefits	\$ 55,87
				4 - Books & Supplies	\$ 5,32
				5 - Other Services and Operating Expenditures	\$ 674
			0005 Central Supplemental Total		\$ 202,469
			3180 School Improvement Grant Sig	5 - Other Services and Operating Expenditures	\$ 9,12
				7 - Other Outgo	\$ 38
			3180 School Improvement Grant Sig Tota		\$ 9,51
			3182 ESSA: Comp Support & Improvmt	5 - Other Services and Operating Expenditures	\$ 15,000
			3182 ESSA: Comp Support & Improvmt		\$ 15,000
			3213 ESSER III	1 - Certificated Salaries	\$ 14,23
				2 - Classified Salaries	\$ 21,33
			2042 FOCED III T-4-1	3 - Benefits	\$ 4,56
		000 Flamanton Naturals A Tital	3213 ESSER III Total		\$ 40,139
		923 Elementary Network 4 Total	0005 Control Complemental	4. Cartificated Calarias	\$ 536,73
		928 Opsr Counseling	0005 Central Supplemental	1 - Certificated Salaries	\$ 2,874,572
				2 - Classified Salaries	\$ 114,073
				3 - Benefits	\$ 1,196,58
				4 - Books & Supplies	\$

Sum of Expenditure Fund	Site Type	Site Code	Resource Code	Classification	Total	
01 General Fund	Central Office	928 Opsr Counseling	0005 Central Supplemental	5 - Other Services and Operating Expenditures	\$	21.766
	Contact Cines	ozo opor oddriodinig	0005 Central Supplemental Total	Sale: Solvioss and Operating Experiations	\$	4,206,998
			3182 ESSA: Comp Support & Improvmt	1 - Certificated Salaries	\$	37,176
				3 - Benefits	\$	13,019
			3182 ESSA: Comp Support & Improvmt 7		\$	50,195
			3212 ESSER II	1 - Certificated Salaries	\$	5,200
				3 - Benefits	\$	490
			3212 ESSER II Total		\$	5,690
			3213 ESSER III	1 - Certificated Salaries	\$	88,219
				2 - Classified Salaries	\$	29,001
				3 - Benefits	\$	11,437
			3213 ESSER III Total		\$	128,657
			4127 Title 4-Student Support	4 - Books & Supplies	\$	58,226
			5 - Other Services and Operating Expenditures	\$	70,000	
			4127 Title 4-Student Support Total		\$	128,226
			9011 Donations	2 - Classified Salaries	\$	-
			3 - Benefits	\$	-	
			4 - Books & Supplies	\$	-	
			9011 Donations Total		\$	-
			The state of the s	1 - Certificated Salaries	\$	3,773
				2 - Classified Salaries	\$	157,983
				3 - Benefits	\$	78,686
				4 - Books & Supplies	\$	-
			5 - Other Services and Operating Expenditures	\$	400	
		9043 Stupski Foundation Total		\$	240,842	
			9286 Scribbles Sftwr Transcripts	4 - Books & Supplies	\$	6,244
			9286 Scribbles Sftwr Transcripts Total		\$	6,244
				1 - Certificated Salaries	\$	201,753
				2 - Classified Salaries	\$	96,217
				3 - Benefits	\$	101,093
			7425 Expanded Learning Opp Prop98 To	tal	\$	399,063
		928 Opsr Counseling Total			\$	5,165,915
		929 Office Of Equity	0000 General Purpose-unrestricted	1 - Certificated Salaries	\$	-
				2 - Classified Salaries	\$	217,675
				3 - Benefits	\$	82,556
				4 - Books & Supplies	\$	1,934
				5 - Other Services and Operating Expenditures	\$	15
			0000 General Purpose-unrestricted Total		\$	302,181
			0005 Central Supplemental	1 - Certificated Salaries	\$	364,014
				2 - Classified Salaries	\$	1,867,701
				3 - Benefits	\$	1,196,530
				4 - Books & Supplies	\$	31,250
				5 - Other Services and Operating Expenditures	\$	426,809
			0005 Central Supplemental Total		\$	3,886,303
			3010 Title I-Basic Grant Low Income	1 - Certificated Salaries	\$	-
				2 - Classified Salaries	\$	111,412
				3 - Benefits	\$	46,717
				4 - Books & Supplies	\$	16,007
				5 - Other Services and Operating Expenditures	\$	-
			3010 Title I-Basic Grant Low Income Total		\$	174,136
			3212 ESSER II	1 - Certificated Salaries	\$	800
					\$	

nd -	Site Type	Site Code	Resource Code	Classification	Total	
	Central Office	929 Office Of Equity	3212 ESSER II	3 - Benefits	\$	35,15
			3212 ESSER II Total		\$	111,2
			3213 ESSER III	1 - Certificated Salaries	\$	25,6
				2 - Classified Salaries	\$	215,0
				3 - Benefits	\$	26,5
			3213 ESSER III Total		\$	267,2
			3312 Spec Ed Idea Early Intervening	5 - Other Services and Operating Expenditures	\$	90,0
			3312 Spec Ed Idea Early Intervening Total		\$	90,0
			4035 Title 2-a Teacher Quality	1 - Certificated Salaries	\$	1,0
			1000 Tillo 2 a Todollor Quality	2 - Classified Salaries	\$	
				3 - Benefits	\$	
				5 - Other Services and Operating Expenditures	\$	27.
			4035 Title 2-a Teacher Quality Total	5 - Other Services and Operating Experiolities	\$	28,
			4127 Title 4-Student Support	4 - Books & Supplies	\$	20,
			4127 Title 4-Student Support	5 - Other Services and Operating Expenditures	\$	10
			4427 Title 4 Student Support Total	5 - Other Services and Operating Expenditures		10,
		4127 Title 4-Student Support Total	4. Danka 9 Complian	\$	10,	
			9006 Oak Public Ed Fund	4 - Books & Supplies	\$	
			5 - Other Services and Operating Expenditures	\$	1,	
		9006 Oak Public Ed Fund Total		\$	1,	
		9011 Donations	4 - Books & Supplies	\$		
			9011 Donations Total		\$	
			9034 Collaborative for Ed Excl	4 - Books & Supplies	\$	
			9034 Collaborative for Ed Excl Total		\$	
		9121 Oakland Fund Children & Youth	1 - Certificated Salaries	\$		
			2 - Classified Salaries	\$	27	
		3 - Benefits	\$	17		
				5 - Other Services and Operating Expenditures	\$	150
				7 - Other Outgo	\$	9
			9121 Oakland Fund Children & Youth Tota		\$	204
			9225 Kaiser Health&wellness W/ebcf	1 - Certificated Salaries	\$	88
			CZZC (taled) (leafuration leafur tripes)	2 - Classified Salaries	\$	81
				3 - Benefits	\$	86
				4 - Books & Supplies	\$	11
				5 - Other Services and Operating Expenditures	\$	3
			9225 Kaiser Health&wellness W/ebcf Tota		\$	270
			9277 SF Fdnt OaklandPublicEdFund	2 - Classified Salaries		95
			9277 SF Full OaklandPublicEdFund		\$	40
				3 - Benefits		40
				4 - Books & Supplies	\$	
			9277 SF Fdnt OaklandPublicEdFund Total		\$	136
			9289 Oak Ed Fund Aagls	4 - Books & Supplies	\$	4
				5 - Other Services and Operating Expenditures	\$	1
			9289 Oak Ed Fund Aagls Total		\$	5
			3210 ESSER ElemScdrySchlEmgcyRelief		\$	350
				3 - Benefits	\$	162
			3210 ESSER ElemScdrySchlEmgcyRelief	Total	\$	512
		929 Office Of Equity Total			\$	6,000
		933 Oakland Athletic League (oal)	0000 General Purpose-unrestricted	1 - Certificated Salaries	\$	188
		3 - ()		2 - Classified Salaries	\$	624
				3 - Benefits	\$	228
				4 - Books & Supplies	\$	54
	5 - Other Services and Operating Expenditures	\$	904			
				6 - Capital Outlay	\$	8

Sum of Expenditure				2		
Fund	Site Type	Site Code	Resource Code	Classification	Total	
	Central Office	933 Oakland Athletic League (oal)	0000 General Purpose-unrestricted Total		\$	2,009,295
			0005 Central Supplemental	2 - Classified Salaries	\$	72,141
				3 - Benefits	\$	34,492
			0005 Central Supplemental Total		\$	106,633
			3213 ESSER III	2 - Classified Salaries	\$	25,181
				3 - Benefits	\$	3,034
			3213 ESSER III Total		\$	28,215
			9006 Oak Public Ed Fund	4 - Books & Supplies	\$	64,446
			9006 Oak Public Ed Fund Total		\$	64,446
			9011 Donations	4 - Books & Supplies	\$	2,222
			9011 Donations Total		\$	2,222
			9056 East Bay Community Foundation	4 - Books & Supplies	\$	321
			9056 East Bay Community Foundation To		\$	321
			9225 Kaiser Health&wellness W/ebcf	4 - Books & Supplies	\$	9,198
			9225 Kaiser Health&wellness W/ebcf Tota		\$	9,198
			9279 Middle School Athletics Grant	5 - Other Services and Operating Expenditures	\$	9,980
			9279 Middle School Athletics Grant Total		\$	9,980
		933 Oakland Athletic League (oal) To			\$	2,230,310
		937 Summer Programs	3010 Title I-Basic Grant Low Income	1 - Certificated Salaries	\$	2,408,044
		307 Guilline i Togrania	30 TO THIC I-Dasic Grant Low Income	2 - Classified Salaries	\$	242,213
				3 - Benefits	\$	591,239
				4 - Books & Supplies	\$	2,591
				5 - Other Services and Operating Expenditures	\$	26,800
			3010 Title I-Basic Grant Low Income Total		\$	3,270,886
				1 - Certificated Salaries	-	95,622
			3182 ESSA: Comp Support & Improvmt		\$	
				2 - Classified Salaries	\$	9,751
				3 - Benefits	\$	24,629
			3182 ESSA: Comp Support & Improvmt To		\$	130,002
			3216 ELO Esser II St Reserve	1 - Certificated Salaries	\$	-
				3 - Benefits	\$	<u>-</u>
				5 - Other Services and Operating Expenditures	\$	171,225
				7 - Other Outgo	\$	-
			3216 ELO Esser II St Reserve Total		\$	171,225
			7510 Low Performing Grant	1 - Certificated Salaries	\$	126,249
				3 - Benefits	\$	29,248
			7510 Low Performing Grant Total		\$	155,497
			9006 Oak Public Ed Fund	4 - Books & Supplies	\$	3,001
				5 - Other Services and Operating Expenditures	\$	26,819
			9006 Oak Public Ed Fund Total		\$	29,819
			9011 Donations	4 - Books & Supplies	\$	-
			9011 Donations Total	•	\$	-
			9334 Measure G, Parcel Tax	1 - Certificated Salaries	\$	45,288
				3 - Benefits	\$	10,312
			9334 Measure G, Parcel Tax Total		\$	55,600
			3210 ESSER ElemScdrySchlEmgcyRelief	1 - Certificated Salaries	\$	(847)
				3 - Benefits	\$	(217)
			3210 ESSER ElemScdrySchlEmgcyRelief	-	\$	(1,064)
			3215 GEER Learning Loss Mitigation	1 - Certificated Salaries	\$	12,558
			52 10 SELIX Learning Loss Willigation	3 - Benefits	\$	492
			2245 CEER Looming Loop Military Total	-	Ф	
			3215 GEER Learning Loss Mitigation Tota		D.	13,050
			7425 Expanded Learning Opp Prop98	1 - Certificated Salaries	\$	243,690
				2 - Classified Salaries	\$	64,729

Sum of Expenditure Fund	Site Type	Site Code	Resource Code	Classification	Total	
01 General Fund	Central Office	937 Summer Programs	7425 Expanded Learning Opp Prop98	3 - Benefits	\$	68,661
	22			4 - Books & Supplies	\$	594
			7425 Expanded Learning Opp Prop98 Total	- ''	\$	377,674
			0006 S&C Carryover	1 - Certificated Salaries	\$	136,006
			,	2 - Classified Salaries	\$	153,872
				3 - Benefits	\$	77,098
				4 - Books & Supplies	\$	61,654
				5 - Other Services and Operating Expenditures	\$. ,
			0006 S&C Carryover Total		\$	428.629
		937 Summer Programs Total			\$	4,631,318
		940 Board Of Education	0000 General Purpose-unrestricted	2 - Classified Salaries	\$	434,78
				3 - Benefits	\$	251,53
				4 - Books & Supplies	\$	19,15
				5 - Other Services and Operating Expenditures	\$	43,13
			0000 General Purpose-unrestricted Total	O Stroit Services and Operating Experiationes	\$	748,610
			3212 ESSER II	1 - Certificated Salaries	\$	740,011
			52.2 LOOLIVII	2 - Classified Salaries	\$	
				3 - Benefits	\$	
				4 - Books & Supplies	\$	
			3212 ESSER II Total	4 - Doorg & Oubblies	\$	
			3213 ESSER III	2 - Classified Salaries	\$	28,209
			JZ IJ LOJEN III	3 - Benefits	\$	3.119
			3213 ESSER III Total	O - DOLIGING	\$ \$	31,32
		940 Board Of Education Total	3213 ESSER III TOTAI		\$	779,938
		941 Office Of The Superintendent	0000 General Purpose-unrestricted	2 - Classified Salaries	\$	536,79
		941 Office Of The Superfilteridefit	0000 General Furpose-unresurcted	3 - Benefits	\$	185.480
			4 - Books & Supplies	\$	1,297	
				5 - Other Services and Operating Expenditures	\$	215,184
			0000 General Purpose-unrestricted Total	5 - Other Services and Operating Expenditures	\$ \$	938,754
			3213 ESSER III	2 - Classified Salaries	\$	37,279
			3213 E35EK III	2 - Classified Salaries 3 - Benefits		,
			2242 ECCED III Total	3 - Deficitis	\$	4,702
			3213 ESSER III Total	4 Poeks & Cumpling	\$ \$	41,982
			9011 Donations	4 - Books & Supplies	Ψ	
			9011 Donations Total	2. Classified Calarias	\$	041
			3215 GEER Learning Loss Mitigation	2 - Classified Salaries	\$ \$	615
				3 - Benefits	\$	96
		044 Office Of The Occupation 1 1 T	3215 GEER Learning Loss Mitigation Tota		\$	711
		941 Office Of The Superintendent Tot			\$	981,447
		942 Labor Relations	0000 General Purpose-unrestricted	1 - Certificated Salaries	\$	47,816
				2 - Classified Salaries	\$	345,63
				3 - Benefits	\$	153,373
				4 - Books & Supplies	\$	4,059
				5 - Other Services and Operating Expenditures	\$	13,151
			0000 General Purpose-unrestricted Total		\$	564,030
			0050 Employees On Loan	1 - Certificated Salaries	\$	324,237
				3 - Benefits	\$	125,904
			0050 Employees On Loan Total		\$	450,141
			0100 Release Time - Teacher Subs	1 - Certificated Salaries	\$	20,316
				2 - Classified Salaries	\$	725
				3 - Benefits	\$	3,010
			0100 Release Time - Teacher Subs Total		\$	24,050
			3212 ESSER II	2 - Classified Salaries	\$	101,827

um of Expenditure and	Site Type	Site Code	Resource Code	Classification	Tota	
1 General Fund	Central Office	942 Labor Relations	3212 ESSER II	3 - Benefits	\$	28,59
			3212 ESSER II Total		\$	130,41
			3213 ESSER III	1 - Certificated Salaries	\$	8,000
				2 - Classified Salaries	\$	35,538
				3 - Benefits	\$	5.202
			3213 ESSER III Total	0 201101110	\$	48,740
			3210 ESSER ElemScdrySchlEmgcyRelief	2 - Classified Salaries	\$	100,754
			oz ro zoozi (ziemosar) comzingoji (ene.	3 - Benefits	\$	57,94
			3210 ESSER ElemScdrySchlEmgcyRelief	-	\$	158.69
		942 Labor Relations Total	0210 EOOEK Elemocal yournemgeyRener	Total	\$	1,376,074
			ces, Sur 0000 General Purpose-unrestricted	1 - Certificated Salaries	\$	870,964
		544 Haman Resources Cervi	ccs, our occionari arpose-unicstricted	2 - Classified Salaries	\$	2,713,866
				3 - Benefits	\$	1,382,480
				4 - Books & Supplies	\$	81,08
			5 - Other Services and Operating Expenditures	\$	436,723	
			0000 General Purpose-unrestricted Total		\$	5,485,110
			0005 Central Supplemental	1 - Certificated Salaries	\$	571,278
				2 - Classified Salaries	\$	1,003,36
			3 - Benefits	\$	588,52	
			0005 Central Supplemental Total		\$	2,163,164
			3212 ESSER II	2 - Classified Salaries	\$	495,292
				3 - Benefits	\$	253,229
			4 - Books & Supplies	\$		
				5 - Other Services and Operating Expenditures	\$	61,163
		3212 ESSER II Total		\$	809,683	
		3213 ESSER III	1 - Certificated Salaries	\$	207,869	
			0210 EGGERTIII	2 - Classified Salaries	\$	484,802
				3 - Benefits	\$	163,293
			3213 ESSER III Total	3 - Delielits	\$	855,964
				4. Outificated Outsides		536,530
			4035 Title 2-a Teacher Quality	1 - Certificated Salaries	\$	
				2 - Classified Salaries	\$	199,27
				3 - Benefits	\$	291,552
				4 - Books & Supplies	\$	3,588
				5 - Other Services and Operating Expenditures	\$	9,102
			4035 Title 2-a Teacher Quality Total		\$	1,040,049
			7311 Classified Prof Development	5 - Other Services and Operating Expenditures	\$	85,800
			7311 Classified Prof Development Total		\$	85,800
			7810 Other State	1 - Certificated Salaries	\$	399,38
				3 - Benefits	\$	63,369
				4 - Books & Supplies	\$	207,418
				5 - Other Services and Operating Expenditures	\$	167,01
				7 - Other Outgo	\$	30,308
			7810 Other State Total	r - Other Outgo	\$	867,492
			9003 Live Scan Fingerprint	5 - Other Services and Operating Expenditures	\$	61,164
				5 - Other Services and Operating Experiutures		
			9003 Live Scan Fingerprint Total	A. Davidson O. Osmanlikas	\$	61,164
			9011 Donations	4 - Books & Supplies	\$	14,13
			9011 Donations Total		\$	14,13
			9037 National CTR BEI	1 - Certificated Salaries	\$	49,36
				3 - Benefits	\$	7,48
			4 - Books & Supplies	\$		
		9037 National CTR BEI Total		\$	56,853	
			9209 New Tchr Ctr-sidney Frank	4 - Books & Supplies	\$,

Sum of Expenditure					
Fund	Site Type	Site Code	Resource Code	Classification	Total
01 General Fund	Central Office	944 Human Resources Services, Supp	9209 New Tchr Ctr-sidney Frank Total		\$ -
			9283 Salesforce.org	1 - Certificated Salaries	\$ 54,524
				2 - Classified Salaries	\$ 113,447
				3 - Benefits	\$ 41,355
				4 - Books & Supplies	\$ 239,897
				5 - Other Services and Operating Expenditures	\$ 238,458
			9283 Salesforce.org Total		\$ 687,681
			9334 Measure G, Parcel Tax	2 - Classified Salaries	\$ 235,386
				3 - Benefits	\$ 109,364
			9334 Measure G, Parcel Tax Total		\$ 344,751
			3210 ESSER ElemScdrySchlEmgcyRelief	2 - Classified Salaries	\$ -
				3 - Benefits	\$ -
				5 - Other Services and Operating Expenditures	\$ -
			3210 ESSER ElemScdrySchlEmgcyRelief		\$ -
			6266 Educator Effectiveness	1 - Certificated Salaries	\$ -
				3 - Benefits	\$ -
			6266 Educator Effectiveness Total		\$ -
		944 Human Resources Services, Supp	Total		\$ 12,471,852
		945 Office Of State Trustee	0040 Unrest AB1840	5 - Other Services and Operating Expenditures	\$ 152,050
			0040 Unrest AB1840 Total	-, 5 #	\$ 152,050
		945 Office Of State Trustee Total			\$ 152,050
		946 Legal Counsel	0000 General Purpose-unrestricted	1 - Certificated Salaries	\$ 558
		.	,	2 - Classified Salaries	\$ 855,156
				3 - Benefits	\$ 331.642
				4 - Books & Supplies	\$ 17,520
				5 - Other Services and Operating Expenditures	\$ 607,838
			0000 General Purpose-unrestricted Total		\$ 1.812.714
			3212 ESSER II	2 - Classified Salaries	\$ 1,800
				3 - Benefits	\$ 204
				5 - Other Services and Operating Expenditures	\$ 539,107
			3212 ESSER II Total		\$ 541,111
			3213 ESSER III	2 - Classified Salaries	\$ 92,245
			12.3 2002	3 - Benefits	\$ 10,688
			3213 ESSER III Total		\$ 102.933
			3210 ESSER ElemScdrySchlEmgcyRelief	2 - Classified Salaries	\$ 102,933
			52.5 23021 Clothood you in Lingoy tellor	3 - Benefits	\$ -
			3210 ESSER ElemScdrySchlEmgcyRelief		\$ -
		946 Legal Counsel Total	22.1 2022K Elollioodi joolii Eliigojikellei		\$ 2,456,758
		947 Charter Schools Office (admin)	0095 Charter School Admin Office	2 - Classified Salaries	\$ 626,492
		517 Shares Schools Smoc (autilit)	5555 Griditor Gorioor Admini Grido	3 - Benefits	\$ 221,287
				4 - Books & Supplies	\$ 8.058
				5 - Other Services and Operating Expenditures	\$ 195,991
			0095 Charter School Admin Office Total	o - Other octations and Operating Experiutures	\$ 1,051,828
			3213 ESSER III	2 - Classified Salaries	\$ 1,051,026
			JZ IJ LJJEN III	3 - Benefits	\$ 4,229
			3213 ESSER III Total	o - Donalia	\$ 45,358
			0039 Charter Leases & Repairs	5 - Other Services and Operating Expenditures	\$ 45,358 \$ 28,262
			0033 Gharter Leases α Repairs	6 - Capital Outlay	\$ 28,202
			0020 Charter Lagge & Bangiro Tatal	o - Gapitai Outlay	Ψ
		047 Charter Schools Office (admir) T-	0039 Charter Leases & Repairs Total		+,
		947 Charter Schools Office (admin) To		1 Cardiffeeded Calarias	\$ 1,125,448 \$ 151.227
		948 Research Assessment & Data	0000 General Purpose-unrestricted	1 - Certificated Salaries	
				2 - Classified Salaries	\$ 673,092

Sum of Expenditure						
Fund	Site Type	Site Code	Resource Code	Classification	Total	
01 General Fund	Central Office	948 Research Assessment & Data	0000 General Purpose-unrestricted	3 - Benefits	\$	334,707
				4 - Books & Supplies	\$	1,299
				5 - Other Services and Operating Expenditures	\$	3,664
			0000 General Purpose-unrestricted Total		\$	1,163,989
			0005 Central Supplemental	2 - Classified Salaries	\$	635,618
				3 - Benefits	\$	304,185
			0005 Central Supplemental Total		\$	939,803
			3213 ESSER III	2 - Classified Salaries	\$	100.139
			52 15 25 52 1 1 III	3 - Benefits	\$	11,154
			3213 ESSER III Total	o Benome	¢	111,293
			5640 Medi-cal Billing Option	2 - Classified Salaries	\$	
			3040 Mcdi-cai Billing Option	3 - Benefits	\$	
			5640 Medi-cal Billing Option Total	3 - Delielits	¢.	
			9011 Donations	4 - Books & Supplies	\$	-
			9011 Donations Total	4 - Books & Supplies	\$	
			9026 SF Fdnt RobertKathryn Ridell	2 - Classified Salaries	\$	37,446
			9026 SF Full RobertRathlyn Ridell			
				3 - Benefits	\$	17,702
				4 - Books & Supplies	\$	-
			9026 SF Fdnt RobertKathryn Ridell Total	0.01.15.10.1.1	\$	55,148
		9040 LEA Medi-Cal Former 5640	2 - Classified Salaries	\$	102,368	
				3 - Benefits	\$	44,358
			9040 LEA Medi-Cal Former 5640 Total		\$	146,726
			9278 Kenneth Rainin Fd	4 - Books & Supplies	\$	_
			9278 Kenneth Rainin Fd Total		\$	-
			9315 North Carolina State	4 - Books & Supplies	\$	-
			9315 North Carolina State Total		\$	-
			3210 ESSER ElemScdrySchlEmgcyRelief	2 - Classified Salaries	\$	57,166
				3 - Benefits	\$	30,407
			3210 ESSER ElemScdrySchlEmgcyRelief	Total	\$	87,573
		948 Research Assessment & Data To	tal		\$	2,504,533
		950 Strategic Resource Planning	0000 General Purpose-unrestricted	2 - Classified Salaries	\$	71,746
				3 - Benefits	\$	31,171
				4 - Books & Supplies	\$	
				5 - Other Services and Operating Expenditures	\$	513
			0000 General Purpose-unrestricted Total	, , , , , , , , , , , , , , , , , , ,	\$	103,430
			0005 Central Supplemental	2 - Classified Salaries	\$	215,907
				3 - Benefits	\$	97,021
			0005 Central Supplemental Total		\$	312,928
			3010 Title I-Basic Grant Low Income	4 - Books & Supplies	\$	0.12,020
			30 TO THIC I-Dasic Grant Low Income	5 - Other Services and Operating Expenditures	\$	1,296,588
			3010 Title I-Basic Grant Low Income Total	• · · · · · · · · · · · · · · · · · · ·	\$	1,296,588
			3155 Fed Consolidated Admin Funds	2 - Classified Salaries	\$	987,114
			51551 eu Consolidateu Admini Funds	3 - Benefits	\$	467,866
				4 - Books & Supplies	\$	14,678
				5 - Other Services and Operating Expenditures	\$	
			3155 Fed Consolidated Admin Funds Tota		\$ \$	(1,469,659)
			3182 ESSA: Comp Support & Improvmt	1 - Certificated Salaries	\$	47,378
			3102 ESSA. Comp support a improvmi	2 - Classified Salaries	\$,
						25,900
				3 - Benefits	\$	22,294
			0400 5004 . 0 0 4 0 1	4 - Books & Supplies	\$	379
			3182 ESSA: Comp Support & Improvmt T		\$	95,951
			3212 ESSER II	2 - Classified Salaries	\$	128,611

Sum of Expenditure Fund	Site Type	Site Code	Resource Code	Classification	Total	
-und 01 General Fund	Central Office	950 Strategic Resource Planning	3212 ESSER II	3 - Benefits	s s	59,978
OT General Fund	Certifal Office	950 Strategic Resource Planning	3212 ESSER II Total	3 - Deficitis	\$ \$	188,589
			3213 ESSER III	1 - Certificated Salaries	\$	1,000
			3213 E33EK III	2 - Classified Salaries	\$	123,849
				3 - Benefits	\$ \$	13,999
						468
			2042 FCCFD III T-4-1	5 - Other Services and Operating Expenditures	\$	
			3213 ESSER III Total	5 Other Committee of Committee	\$	139,315
			4035 Title 2-a Teacher Quality	5 - Other Services and Operating Expenditures	\$	153,449
			4035 Title 2-a Teacher Quality Total	5 011 0 1 10 11 5 11	\$	153,449
			4127 Title 4-Student Support	5 - Other Services and Operating Expenditures	\$	-
			4127 Title 4-Student Support Total		\$	-
			4201 Title lii Immigrant Educ Prog	5 - Other Services and Operating Expenditures	\$	-
			4201 Title lii Immigrant Educ Prog Total		\$	-
			4203 Title lii Lep Student Program	5 - Other Services and Operating Expenditures	\$	-
			4203 Title lii Lep Student Program Total		\$	-
			3210 ESSER ElemScdrySchlEmgcyRelief		\$	106,609
				3 - Benefits	\$	53,276
			3210 ESSER ElemScdrySchlEmgcyRelief	Total	\$	159,885
		950 Strategic Resource Planning Total	al		\$	2,450,135
		951 Budget	0000 General Purpose-unrestricted	2 - Classified Salaries	\$	19,488
				3 - Benefits	\$	2,208
			0000 General Purpose-unrestricted Total		\$	21,696
		951 Budget Total			\$	21,696
		954 Eng Lang Lrnr/multilingual Ach	0000 General Purpose-unrestricted	1 - Certificated Salaries	\$	59,082
		3 3 3		2 - Classified Salaries	\$	66,072
				3 - Benefits	\$	47,813
				4 - Books & Supplies	\$	7,741
				5 - Other Services and Operating Expenditures	\$	1,263
			0000 General Purpose-unrestricted Total	o outer convices and operating Experiances	\$	181,971
			0005 Central Supplemental	1 - Certificated Salaries	\$	238,694
			0000 Ceritiai Supplementai	3 - Benefits	\$	94,535
				5 - Other Services and Operating Expenditures	\$	971
			0005 Central Supplemental Total	5 - Other Oct vices and Operating Experiatores	\$	334,201
			3010 Title I-Basic Grant Low Income	2 - Classified Salaries	\$	53,786
			30 TO THE I-DASIC GIAIR LOW INCOME	3 - Benefits	\$	29,911
						71.551
			2040 Title I Boole Creat I am Income Tatal	5 - Other Services and Operating Expenditures	\$ \$,
			3010 Title I-Basic Grant Low Income Total		Ψ	155,247
			3155 Fed Consolidated Admin Funds	2 - Classified Salaries	\$	45,904
				3 - Benefits	\$	25,647
				5 - Other Services and Operating Expenditures	\$	(71,551)
			3155 Fed Consolidated Admin Funds Tota		\$	
			3212 ESSER II	2 - Classified Salaries	\$	1,186
				3 - Benefits	\$	134
			3212 ESSER II Total		\$	1,320
			3213 ESSER III	1 - Certificated Salaries	\$	40,725
				2 - Classified Salaries	\$	41,851
				3 - Benefits	\$	9,761
			3213 ESSER III Total		\$	92,337
			4201 Title lii Immigrant Educ Prog	1 - Certificated Salaries	\$	1,516
			5	2 - Classified Salaries	\$	53,275
				3 - Benefits	\$	30,870
				5 - Other Services and Operating Expenditures	\$	

Sum of Expenditure						
Fund	Site Type	Site Code	Resource Code	Classification	Total	
01 General Fund	Central Office	954 Eng Lang Lrnr/multilingual Ach	4201 Title lii Immigrant Educ Prog Total		\$	85,661
			4203 Title lii Lep Student Program	1 - Certificated Salaries	\$	781,265
				3 - Benefits	\$	292,698
				4 - Books & Supplies	\$	10,636
				5 - Other Services and Operating Expenditures	\$	75,194
			4203 Title Iii Lep Student Program Total		\$	1,159,793
			5810 Other Federal	1 - Certificated Salaries	\$	408
				2 - Classified Salaries	\$	45,653
				3 - Benefits	\$	25,772
				5 - Other Services and Operating Expenditures	\$	34,983
				7 - Other Outgo	\$	4,508
			5810 Other Federal Total		\$	111,324
			7811 Refugee Program Bureau-NC	2 - Classified Salaries	\$	81,218
				3 - Benefits	\$	57,538
				5 - Other Services and Operating Expenditures	\$	249,000
			7811 Refugee Program Bureau-NC Total	- ' ' '	\$	387,756
			7816 CalNEW Grant CDSS	1 - Certificated Salaries	\$	-
			2 - Class	2 - Classified Salaries	\$	_
				3 - Benefits	\$	-
				4 - Books & Supplies	\$	4,434
				5 - Other Services and Operating Expenditures	\$	135,250
			7816 CalNEW Grant CDSS Total	_ o care convices and operating Experiance of	\$	139,684
			9011 Donations	4 - Books & Supplies	\$	-
			9011 Donations Total		\$	_
				1 - Certificated Salaries	\$	1,502
			\$	340		
				4 - Books & Supplies	\$	
			9018 Oppenheimer Family Foundation To		\$	1,841
			9026 SF Fdnt RobertKathryn Ridell	4 - Books & Supplies	\$	1,041
			9026 SF Fdnt RobertKathryn Ridell Total	_ + - Books & Cupplies	¢	
			9027 ELD Instruction Program	1 - Certificated Salaries	\$	7,065
			9027 LED Instruction Frogram	3 - Benefits	\$	1,503
				4 - Books & Supplies	\$	1,303
				5 - Other Services and Operating Expenditures	\$	4,222
			9027 ELD Instruction Program Total	3 - Other Services and Operating Expericitures	φ	
			9067 Walter & Elise Haas Fund	4 - Books & Supplies	\$	12,918
			JUUT WAILET & Elise Flaas Fullu	5 - Other Services and Operating Expenditures	\$	14,373
			9067 Walter & Elise Haas Fund Total	o - Other Services and Operating Expenditures	\$ \$	14,373
				1 - Certificated Salaries	\$	10,400
			9255 AlamCty Unaccomp Immigrt Youth	3 - Benefits	\$	1,590
			0355 AlamChy Unaccomp Immigrat Variability	_		
			9255 AlamCty Unaccomp Immigrt Youth 1	1 - Certificated Salaries	\$ \$	11,990
			9283 Salesforce.org		-	35,110
				2 - Classified Salaries	\$ \$	110,378
				3 - Benefits	-	54,052
				4 - Books & Supplies	\$	4,142
			0000 Calasfanas and Tatal	5 - Other Services and Operating Expenditures	\$	106,876
			9283 Salesforce.org Total	4. 0. 46. 4. 4.0.1.4.	\$	310,559
			9287 Refugee Transitions	1 - Certificated Salaries	\$	12,309
				_3 - Benefits	\$	2,842
			9287 Refugee Transitions Total		\$	15,152
			9314 MANPOWER DEMOSTRATION CO		\$	308
			9314 MANPOWER DEMOSTRATION COR	P Total	\$	308

Sum of Expenditure	Cita Truss	Cit- C-d-	December Code	Classification	T-4-4	
Fund	Site Type	Site Code	Resource Code	Classification	Total	
	Central Office	954 Eng Lang Lrnr/multilingual Ach	7425 Expanded Learning Opp Prop98	1 - Certificated Salaries	\$	66,600
				3 - Benefits	\$	5,914
		0545 4 4 4 1000 4 4 4 7 4	7425 Expanded Learning Opp Prop98 To	otal	\$	72,514
		954 Eng Lang Lrnr/multilingual Ach Tot			\$	3,088,951
		956 Continuous School Improvement	0000 General Purpose-unrestricted	1 - Certificated Salaries	\$	-
				2 - Classified Salaries	\$	47,340
				3 - Benefits	\$	21,048
				4 - Books & Supplies	\$	2,593
				5 - Other Services and Operating Expenditures	\$	-
			0000 General Purpose-unrestricted Total		\$	70,980
			0005 Central Supplemental	1 - Certificated Salaries	\$	10,520
				2 - Classified Salaries	\$	270,327
				3 - Benefits	\$	86,302
				4 - Books & Supplies	\$	2,276
			0005 Central Supplemental Total		\$	369,425
			3213 ESSER III	2 - Classified Salaries	\$	25,131
				3 - Benefits	\$	3,378
			3213 ESSER III Total		\$	28,509
			4127 Title 4-Student Support	1 - Certificated Salaries	\$	23,232
		4127 Title 4 Stadont Support	3 - Benefits	\$	12,478	
		4127 Title 4-Student Support Total	O Bollonia	\$	35,710	
		956 Continuous School Improvement T			\$	504,624
		958 Communications	0000 General Purpose-unrestricted	2 - Classified Salaries	\$	336,344
		900 Communications	0000 General i dipose-diffestificted	3 - Benefits	\$	172,942
				4 - Books & Supplies	\$	8,185
				5 - Other Services and Operating Expenditures	\$	63,973
			0000 General Purpose-unrestricted Tota		\$	581,444
		00	0005 Central Supplemental	2 - Classified Salaries	\$	130,091
				3 - Benefits	\$	56,993
			0005 Central Supplemental Total		\$	187,084
			3213 ESSER III	2 - Classified Salaries	\$	37,983
				3 - Benefits	\$	4,258
			3213 ESSER III Total		\$	42,242
			9134 City Of Oakland - Peg Funds	4 - Books & Supplies	\$	168,869
				6 - Capital Outlay	\$	73,630
			9134 City Of Oakland - Peg Funds Total		\$	242,499
		958 Communications Total			\$	1,053,268
		959 Indian Education	4510 Indian Education	4 - Books & Supplies	\$	-
				5 - Other Services and Operating Expenditures	\$	37,633
			4510 Indian Education Total		\$	37,633
		959 Indian Education Total			\$	37,633
		962 Pre-k-5 Network 2	0000 General Purpose-unrestricted	1 - Certificated Salaries	\$	178,793
				2 - Classified Salaries	\$	72,594
				3 - Benefits	\$	79,709
				4 - Books & Supplies	\$	467
			0000 General Purpose-unrestricted Tota		\$	331.563
			0005 Central Supplemental	2 - Classified Salaries	\$	115.076
			0000 Ochiral Supplemental	3 - Benefits	\$	38,671
			000E Control Supplemental Total	O - Delielity		
			0005 Central Supplemental Total	1 - Certificated Salaries	\$	153,747
			3213 ESSER III		\$	13,824
				2 - Classified Salaries	\$	17,798
				3 - Benefits	\$	4,075

Sum of Expenditure	Cito Tame	Sita Cada	Passuras Coda	Classification	Total	
fund	Site Type	Site Code	Resource Code	Classification	Total	
	Central Office	962 Pre-k-5 Network 2	3213 ESSER III Total		\$	35,698
		962 Pre-k-5 Network 2 Total	0000 0 15 1111	4 0 05 4 10 1 1	\$	521,008
		963 Pre-k-5 Network 3	0000 General Purpose-unrestricted	2 - Classified Salaries 3 - Benefits 1 - Certificated Salaries 3 - Benefits 1 - Certificated Salaries 2 - Classified Salaries 3 - Benefits 4 - Books & Supplies 5 - Other Services and Operating Expenditures	\$	117,780
					\$	53,919
					\$	72,074
					\$	1,029
				5 - Other Services and Operating Expenditures	\$	-
			0000 General Purpose-unrestricted Total		\$	244,802
			0005 Central Supplemental		\$	34,214
				3 - Benefits	\$	11,890
			0005 Central Supplemental Total		\$	46,105
			3213 ESSER III	1 - Certificated Salaries	\$	12,859
				3 - Benefits	\$	667
			3213 ESSER III Total		\$	13,527
		963 Pre-k-5 Network 3 Total			\$	304,433
		964 High School Network	0000 General Purpose-unrestricted	1 - Certificated Salaries	\$	382,334
					\$	61,187
					\$	150,589
					\$	1,620
					\$	1,020
			0000 General Purpose-unrestricted Total	0 - Other oct vices and operating Experiantics	\$	595,729
			0005 Central Supplemental	1 Cortificated Salarios	\$	240.423
			0000 Ceriti ai Supplementai		\$	1,707
					\$,
						54,481
				4 - Books & Supplies	\$	1,451
			0005 Central Supplemental Total		\$	298,062
			0020 Home & Hospital		\$	507,407
					\$	18,474
					\$	229,611
					\$	11,112
				5 - Other Services and Operating Expenditures	\$	3,571
			0020 Home & Hospital Total		\$	770,175
			3010 Title I-Basic Grant Low Income	5 - Other Services and Operating Expenditures	\$	95,000
			3010 Title I-Basic Grant Low Income Tota		\$	95,000
			3182 ESSA: Comp Support & Improvmt	1 - Certificated Salaries	\$	10,193
				2 - Classified Salaries	\$	10,163
				3 - Benefits	\$	4,817
			3182 ESSA: Comp Support & Improvmt T	otal	\$	25,174
			3212 ESSER II	1 - Certificated Salaries	\$	800
				3 - Benefits	\$	176
			3212 ESSER II Total	_	\$	976
			3213 ESSER III	1 - Certificated Salaries	\$	70,183
			SZ 13 LOOLIY III	2 - Classified Salaries	\$	5,816
				3 - Benefits	\$	9,918
			3213 ESSER III Total	0 - Deliciiro	\$	85,917
				1 - Certificated Salaries	\$	376,628
			6500 Special Education			
			0500 O	3 - Benefits	\$	141,927
			6500 Special Education Total	4. Deales & Committee	\$	518,555
			9011 Donations	4 - Books & Supplies	\$	-
			9011 Donations Total		\$	
			9019 Cross-Age Mentoring Program	2 - Classified Salaries	\$	-
				3 - Benefits	\$	-

Sum of Expenditure Fund	Site Type	Site Code	Resource Code	Classification	Total	
01 General Fund	Central Office	964 High School Network	9019 Cross-Age Mentoring Program	4 - Books & Supplies	\$	
	Certifal Office	904 High School Network	9019 Closs-Age Melitoring Program	5 - Other Services and Operating Expenditures	\$	25,000
			9019 Cross-Age Mentoring Program Total		\$	25,000 25,000
			9059 Philanthropic Ventures Fndn	4 - Books & Supplies	\$	20,000
			9059 Philanthropic Ventures Fndn Total	Books & cappillos	\$	
			9180 Measure Y City Of Oakland	4 - Books & Supplies	\$	
			3100 Wedsure 1 Oity Of Califaria	5 - Other Services and Operating Expenditures	\$	
			9180 Measure Y City Of Oakland Total	_ Callot Colvices and Operating Experiantal Co	\$	
		964 High School Network Total	o roo mododro r ony or odmana rotar		\$	2,414,589
		965 Middle School Network	0000 General Purpose-unrestricted	1 - Certificated Salaries	\$	172,199
		300 Wildale Gerioor Network	0000 General Fulpose-uniconfectu	2 - Classified Salaries	\$	50,616
				3 - Benefits	\$	89,315
				4 - Books & Supplies	\$	750
				5 - Other Services and Operating Expenditures	\$	730
			0000 General Purpose-unrestricted Total	5 - Other Services and Operating Expericitures	\$	312.880
			0005 Central Supplemental	2 - Classified Salaries	\$	17,151
			0000 Central Supplemental	3 - Benefits	\$	5,121
				4 - Books & Supplies	\$	5,121
			0005 Central Supplemental Total	4 - Books & Supplies	\$	22,271
			3182 ESSA: Comp Support & Improvmt	1 - Certificated Salaries	\$	7,786
			3162 ESSA. Comp Support & Improvint	3 - Benefits	\$	1,717
			3182 ESSA: Comp Support & Improvmt T		\$ \$	9,503
			3213 ESSER III	1 - Certificated Salaries	\$	13,421
			3213 E33EK III	2 - Classified Salaries	\$	7.998
				3 - Benefits	\$	2.715
			3213 ESSER III Total	3 - Deliellis	\$ \$	24,134
			9283 Salesforce.org	1 - Certificated Salaries	\$	74,122
		8	9203 Salestorce.org	2 - Classified Salaries	\$	111,279
				2 - Classified Salaries 3 - Benefits	\$	63,966
					\$	34.126
				4 - Books & Supplies		- , -
			0000 0-1f T-4-I	5 - Other Services and Operating Expenditures	\$	1,499
			9283 Salesforce.org Total	O. Classified Calarias	\$	284,992
			9332 Measure G1 Parcel Tx	2 - Classified Salaries	\$	107,205
				3 - Benefits	\$ \$	51,302
				4 - Books & Supplies		44.000
			0000 Maranes O4 Daniel To Tatal	5 - Other Services and Operating Expenditures	\$	11,000
		965 Middle School Network Total	9332 Measure G1 Parcel Tx Total		\$	169,508
			0000 0	1 - Certificated Salaries	\$ \$	823,288 4,287
		968 Health Services (nurses)	0000 General Purpose-unrestricted			,
				2 - Classified Salaries 3 - Benefits	\$	743
					\$	1,178
				4 - Books & Supplies	\$	050
				5 - Other Services and Operating Expenditures	\$	259
			0000 General Purpose-unrestricted Total	1. 0. 456 - 4. 4. 0. 1 4.	\$	6,468
			0005 Central Supplemental	1 - Certificated Salaries	\$	
			0005 0 1 0 1 1 1	3 - Benefits	\$	
			0005 Central Supplemental Total	7. 011 0	\$	
			5640 Medi-cal Billing Option	7 - Other Outgo	\$	
			5640 Medi-cal Billing Option Total	4 0 115 4 10 1 1	\$	
			6500 Special Education	1 - Certificated Salaries	\$	
				_3 - Benefits	\$	
			6500 Special Education Total		\$	

Sum of Expenditure						
Fund	Site Type	Site Code	Resource Code	Classification	Tota	
	Central Office	968 Health Services (nurses) Total			\$	6,468
		975 Special Education	0000 General Purpose-unrestricted	1 - Certificated Salaries	\$	1,465,814
				2 - Classified Salaries	\$	665,246
				3 - Benefits	\$	1,031,946
				4 - Books & Supplies	\$	42,535
				5 - Other Services and Operating Expenditures	\$	470,175
				7 - Other Outgo	\$	59,104
			0000 General Purpose-unrestricted Total		\$	3,734,820
			0005 Central Supplemental	1 - Certificated Salaries	\$	1,193,634
				3 - Benefits	\$	507,007
			0005 Central Supplemental Total	-	\$	1,700,642
			3212 ESSER II	1 - Certificated Salaries	\$	7,310
				2 - Classified Salaries	\$	9,690
				3 - Benefits	\$	1,889
			3212 ESSER II Total	3 - Delients	\$	18,889
			3213 ESSER III	1 - Certificated Salaries	\$	482,853
			3.	2 - Classified Salaries		
					\$	283,446
				3 - Benefits	\$	79,741
				4 - Books & Supplies	\$.
				5 - Other Services and Operating Expenditures	\$	47,254
			3213 ESSER III Total		\$	893,294
			3310 Se-idea Basic Grant Pl94-142	2 - Classified Salaries	\$	88,825
				3 - Benefits	\$	71,530
				7 - Other Outgo	\$	302,113
			3310 Se-idea Basic Grant Pl94-142 Total		\$	462,469
			3311 Se-idea Part B Section 611	4 - Books & Supplies	\$	-
				5 - Other Services and Operating Expenditures	\$	55,601
				7 - Other Outgo	\$	2,346
			3311 Se-idea Part B Section 611 Total		\$	57,947
			3312 Spec Ed Idea Early Intervening	5 - Other Services and Operating Expenditures	\$	451,175
			3312 Spec Ed Idea Early Intervening Total		\$	451,175
			3315 Se-idea Preschool Non-ris	7 - Other Outgo	\$	8,334
			3315 Se-idea Preschool Non-ris Total	7 - Other Oatgo	\$	8,334
			3327 Special Ed:idea Mhap,part B	5 - Other Services and Operating Expenditures	\$	395.959
			3327 Special Ed.idea Wilap,part B	7 - Other Outgo	\$	16,709
			COOT On a state Estate a Mile on a cost D. Tate I	7 - Other Outgo		
			3327 Special Ed:idea Mhap,part B Total	4. Deales 9. Complies	\$	412,668
			3345 Se-idea Preschool Staff Devlop	4 - Books & Supplies	\$	2,442
				5 - Other Services and Operating Expenditures	\$	-
				7 - Other Outgo	\$	103
			3345 Se-idea Preschool Staff Devlop Tota		\$	2,545
			3385 Se-idea Early Intervention Grn	7 - Other Outgo	\$	8,317
			3385 Se-idea Early Intervention Grn Total		\$	8,317
			3395 Se-alternative Dispute Resoltn	5 - Other Services and Operating Expenditures	\$	17,058
				7 - Other Outgo	\$	719
			3395 Se-alternative Dispute Resoltn Total		\$	17,777
			3410 Transition Partnership Program	1 - Certificated Salaries	\$	40,414
			5716 Handidon Farthorough Frogram	2 - Classified Salaries	\$	230,471
				3 - Benefits	\$	140,679
				7 - Other Outgo	\$	17,368
			3410 Transition Partnership Program Total		\$	428,931
				2 - Classified Salaries	\$	720,001

sum of Expenditure rund	Site Type	Site Code	Resource Code	Classification	Tota	al
	Central Office	975 Special Education	5640 Medi-cal Billing Option	5 - Other Services and Operating Expenditures	\$	
			5640 Medi-cal Billing Option Total		\$	
			6500 Special Education	1 - Certificated Salaries	\$	13,740,21
				2 - Classified Salaries	\$	4,858,41
				3 - Benefits	\$	7,852,77
				4 - Books & Supplies	\$	729,56
				5 - Other Services and Operating Expenditures	\$	31,260,78
				6 - Capital Outlay	\$	17.76
				7 - Other Outgo	\$	4,606,86
			6500 Special Education Total	_ / Caller Callgo	\$	63,066,38
			6520 Se Project Workability	1 - Certificated Salaries	\$	96,58
				2 - Classified Salaries	\$	113,36
				3 - Benefits	\$	95,17
				4 - Books & Supplies	\$	40
				7 - Other Outgo	\$	12.89
			6520 Se Project Workability Total	7 - Other Odigo	\$	318.42
			6536 Sp Ed: Dispute Prv & Resl	5 - Other Services and Operating Expenditures	\$	52,53
			0000 Sp Eu. Dispute FTV & Nesi	7 - Other Outgo	\$	2,21
			CERC Co. Ed. Diamete Doc 9 Deal Total	7 - Other Outgo	\$	
			6536 Sp Ed: Dispute Prv & Resl Total	A Danka & Complian		54,75
				4 - Books & Supplies	\$	044.00
				5 - Other Services and Operating Expenditures	\$	641,02
				7 - Other Outgo	\$	27,05
			6537 Sp Ed: Learning Recovery Total		\$	668,07
			6546 Special Ed: Mental Health Serv	1 - Certificated Salaries	\$	1,997,34
				2 - Classified Salaries	\$	38,07
				3 - Benefits	\$	764,19
				7 - Other Outgo	\$	119,16
				\$	2,918,78	
			4 - Books & Supplies	\$		
			9011 Donations Total		\$	
			9040 LEA Medi-Cal Former 5640	2 - Classified Salaries	\$	60,32
				3 - Benefits	\$	39,41
				5 - Other Services and Operating Expenditures	\$	92,50
				7 - Other Outgo	\$	
			9040 LEA Medi-Cal Former 5640 Total		\$	192,243
			9059 Philanthropic Ventures Fndn	4 - Books & Supplies	\$	
			9059 Philanthropic Ventures Fndn Total		\$	
			9092 Semp Mental Health	1 - Certificated Salaries	\$	1,131,90
			·	3 - Benefits	\$	514,81
				4 - Books & Supplies	\$	9,43
			9092 Semp Mental Health Total	- ''	\$	1,656,15
			3305 IDEA Part B Local Ass. entitl	4 - Books & Supplies	\$	1,000,00
			0000 152711 411 5 200417 100. 011111	7 - Other Outgo	\$	
			3305 IDEA Part B Local Ass. entitl Total	_ / Caller Callgo	\$	
			3308 IDEA Part B Preschool	4 - Books & Supplies	\$	
			COO IDEAT ARE DI TOSORIO	7 - Other Outgo	\$	
			3308 IDEA Part B Preschool Total	r - Other Outgo	\$	
			6547 SPED Early Interv Preschool	7 - Other Outgo	\$	44,75
				- Curier Outgo		
			6547 SPED Early Interv Preschool Total	A. Danka 9 Cumpling	\$	44,75
			3307 IDEA Part B Local Ass.Coord	4 - Books & Supplies	\$	
				7 - Other Outgo	\$	

Sum of Expenditure Fund	Site Type	Site Code	Resource Code	Classification	Tota	1
01 General Fund	Central Office	975 Special Education	3309 IDEA Part B Local Ass.Co Early	4 - Books & Supplies	\$	
General Fund	Central Office	970 Special Education	3309 IDEA PAIL D LOCAL ASS. CO EARLY		\$	
			2200 IDEA Dowt D Land And Co Forth Tata	7 - Other Outgo		
			3309 IDEA Part B Local Ass.Co Early Tota		\$	0.04
			6515 Infant Discretionary	4 - Books & Supplies	\$	6,81
				7 - Other Outgo	\$	28
			6515 Infant Discretionary Total		\$	7,10
		975 Special Education Total			\$	77,124,48
		979 Printing And Mail Services	0000 General Purpose-unrestricted	5 - Other Services and Operating Expenditures	\$	
			0000 General Purpose-unrestricted Total		\$	
		979 Printing And Mail Services Tota	l		\$	
		982 Budget Plug 2	0000 General Purpose-unrestricted	1 - Certificated Salaries	\$	
				3 - Benefits	\$	
				6 - Other Services and Operating Expenditures	\$	
			0000 General Purpose-unrestricted Total		\$	
			6500 Special Education	1 - Certificated Salaries	\$	
			Cook openial Education	3 - Benefits	\$	
			6500 Special Education Total	0 - Berients	\$	
		982 Budget Plug 2 Total	6500 Special Education Total		\$	
			0000 Canaral Durnaga upragtriatad	2 - Classified Salaries	\$	2,588,61
		986 Technology Services	0000 General Purpose-unrestricted	2 - Classified Salaries 3 - Benefits	\$	1,267,73
				4 - Books & Supplies	\$	6,586,26
				5 - Other Services and Operating Expenditures	\$	(5,727,84
				_6 - Capital Outlay	\$	68,91
			0000 General Purpose-unrestricted Total		\$	4,783,67
			0005 Central Supplemental	2 - Classified Salaries	\$	68,98
				3 - Benefits	\$	19,90
			0005 Central Supplemental Total		\$	88,88
			3212 ESSER II	4 - Books & Supplies	\$	1,609,26
				5 - Other Services and Operating Expenditures	\$	531,64
			3212 ESSER II Total		\$	2,140,91
			3213 ESSER III	2 - Classified Salaries	\$	233,59
				3 - Benefits	\$	25,59
			3213 ESSER III Total		\$	259,18
			9011 Donations	4 - Books & Supplies	\$	200,10
			0011 Boliations	5 - Other Services and Operating Expenditures	\$	
			9011 Donations Total	3 - Other Dervices and Operating Experialities	\$	
			9024 Oak Pub Ed - OaklandUndivided	2 - Classified Salaries	\$	4,76
			9024 Oak Pub Ed - OaklandOndivided	3 - Benefits	\$	1,24
			0004 Oak Bak Ed. Oaklandlind State 4 Tak	-		
			9024 Oak Pub Ed - OaklandUndivided Tota		\$	6,00
			9323 Fremont Bank Foundation	4 - Books & Supplies	\$	30,00
			9323 Fremont Bank Foundation Total		\$	30,00
			9342 Golden State Warriors Grant	4 - Books & Supplies	\$	49,27
			9342 Golden State Warriors Grant Total		\$	49,27
			3210 ESSER ElemScdrySchlEmgcyRelief		\$	1,15
				2 - Classified Salaries	\$	222,60
				3 - Benefits	\$	120,98
				4 - Books & Supplies	\$	1,062,43
			3210 ESSER ElemScdrySchlEmgcyRelief		\$	1,407,18
			5820 Emergency Connectivity Fund	5 - Other Services and Operating Expenditures	\$	6,315,31
			5820 Emergency Connectivity Fund Total	S Sale Solvious and Operating Experiations	\$	6,315,31
		986 Technology Services Total	JOLU LINEIGENCY CONNECTIVITY FUND TOTAL		\$	15,080,43
			0000 Canaral Durnaga uprostriatad	2. Classified Colorina		
		987 Risk Management	0000 General Purpose-unrestricted	2 - Classified Salaries	\$	119,54

um of Expenditure und	Site Type	Site Code	Resource Code	Classification	Total	
)1 General Fund	Central Office	987 Risk Management	0000 General Purpose-unrestricted	3 - Benefits	\$	63,970
		J	0000 General Purpose-unrestricted Total		\$	183,51
			0005 Central Supplemental	4 - Books & Supplies	\$	39,95
				5 - Other Services and Operating Expenditures	\$	52,07
			0005 Central Supplemental Total		\$	92,02
			3213 ESSER III	2 - Classified Salaries	\$	69,53
				3 - Benefits	\$	6,90
			3213 ESSER III Total		\$	76,44
			5856 DOJ COPS Sch Violence Prev Prg	4 - Books & Supplies	\$	-,
			· ·	5 - Other Services and Operating Expenditures	\$	
				6 - Capital Outlay	\$	41,29
			5856 DOJ COPS Sch Violence Prev Prg To		\$	41.29
			9011 Donations	4 - Books & Supplies	\$,
			9011 Donations Total	. Books & cappillos	\$	
		987 Risk Management Total	our Bonations rotal		\$	393,269
		988 Buildings & Grounds	0000 General Purpose-unrestricted	2 - Classified Salaries	\$	657,055
		Joo Bananigo & Grounds	2230 Contoral Larpooc announcted	3 - Benefits	\$	454,122
				4 - Books & Supplies	\$	65,040
				5 - Other Services and Operating Expenditures	\$	233.60
				6 - Other Services and Operating Expenditures	\$	180,000
			0000 General Purpose-unrestricted Total	0 - Other Services and Operating Expericitures		1,589,82
			3212 ESSER II	2 - Classified Salaries	\$	2,04
			3212 E33EK II	3 - Benefits	\$	2,043
			3212 ESSER II Total	3 - Deficition	φ \$	
				2 - Classified Salaries		2,277
			3213 ESSER III	3 - Benefits	\$ \$	561,070 61.383
					\$ \$	386,220
			0040 F00FD III T-4-1	5 - Other Services and Operating Expenditures	-	
			3213 ESSER III Total	O. Classified Calaries		1,008,672
			2 - Classified Salaries		6,259,809	
				3 - Benefits		3,623,250
				4 - Books & Supplies		2,285,25
				5 - Other Services and Operating Expenditures		3,900,132
				6 - Capital Outlay	\$	486,887
				#N/A	\$	70.44
				6 - Other Services and Operating Expenditures	\$	72,417
			8150 Ongoing & Major Maintenance Total			16,627,746
			9011 Donations	4 - Books & Supplies	\$	
			9011 Donations Total		\$	
		988 Buildings & Grounds Total				19,228,520
		989 Custodial Services	0000 General Purpose-unrestricted	2 - Classified Salaries		9,091,768
				3 - Benefits		5,539,10
				4 - Books & Supplies	\$	909,533
				5 - Other Services and Operating Expenditures	\$	(907,656
				6 - Capital Outlay	\$	87,636
			0000 General Purpose-unrestricted Total			14,720,38
			0010 GP Cost Avoidance	2 - Classified Salaries		1,556,284
				3 - Benefits	\$	175,668
			0010 GP Cost Avoidance Total		\$	1,731,952
			3212 ESSER II	2 - Classified Salaries	\$	184,39
				3 - Benefits	\$	116,586
			4 - Books & Supplies	\$	96,983	
				5 - Other Services and Operating Expenditures	\$	76,510

Sum of Expenditure	C:4- T	Cit- C1-	Beering Code	Classification -	Take	
Fund	Site Type	Site Code	Resource Code	Classification	Tota	
01 General Fund	Central Office	989 Custodial Services	3212 ESSER II Total	O Observation I Outside to	\$	474,474
			3213 ESSER III	2 - Classified Salaries	\$	76,407
			0040 F00FD III T-4-I	3 - Benefits	\$	8,364
			3213 ESSER III Total	0 01 15 10 1	\$	84,771
			8150 Ongoing & Major Maintenance	2 - Classified Salaries	\$	1,726,260
				3 - Benefits	\$	1,238,528
			8150 Ongoing & Major Maintenance Total		\$	2,964,788
			9011 Donations	4 - Books & Supplies	\$	
				5 - Other Services and Operating Expenditures	\$	10,800
			9011 Donations Total		\$	10,800
			9161 Ac Waste Management Authority	2 - Classified Salaries	\$	34,885
				3 - Benefits	\$	19,146
				4 - Books & Supplies	\$	-
			5	5 - Other Services and Operating Expenditures	\$	6,889
			9161 Ac Waste Management Authority Tot		\$	60,921
			9235 Altamont Education Advisory	5 - Other Services and Operating Expenditures	\$	21,111
			9235 Altamont Education Advisory Total	. · · · · · · · · · · · · · · · · · · ·	\$	21,111
		989 Custodial Services Total	ozoo Altamont Zadodtion Advisory Total		\$	20,069,200
		990 Procurement & Distribution	0000 General Purpose-unrestricted	2 - Classified Salaries	\$	412,851
		990 i loculement & Distribution	0000 General i dipose-diffestificted	2 - Classified Salaries 3 - Benefits		224,094
					\$	12,887
				4 - Books & Supplies	•	
				5 - Other Services and Operating Expenditures	\$	4,051
				6 - Capital Outlay	\$	6,976
			0000 General Purpose-unrestricted Total		\$	660,858
			3212 ESSER II	2 - Classified Salaries	\$	929
				3 - Benefits	\$	105
			3212 ESSER II Total		\$	1,034
			3213 ESSER III	2 - Classified Salaries	\$	37,179
				3 - Benefits	\$	4,069
			3213 ESSER III Total		\$	41,249
			9123 Rebate Programs	4 - Books & Supplies	\$	6,899
				5 - Other Services and Operating Expenditures	\$	4,929
			9123 Rebate Programs Total	·	\$	11,828
		990 Procurement & Distribution Total			\$	714,969
		991 Food Services	3212 ESSER II	2 - Classified Salaries	\$	505,774
		0011 000 00111000	OZ IZ EGGERTII	3 - Benefits	\$	320,686
				4 - Books & Supplies	\$	020,000
			3212 ESSER II Total	4 - Books & Supplies	\$	826,460
			3213 ESSER III	2 - Classified Salaries	\$	107,977
			3213 ESSER III	2 - Classified Salaries 3 - Benefits	\$,
			2010 20020 111 7 1 1	3 - Benefits		13,019
			3213 ESSER III Total		\$	120,996
			7422 In-Person Instruction (IPI)	2 - Classified Salaries	\$	(67)
				3 - Benefits	\$	(7)
			7422 In-Person Instruction (IPI) Total		\$	(74)
			9006 Oak Public Ed Fund	1 - Certificated Salaries	\$	2,192
				3 - Benefits	\$	483
			9006 Oak Public Ed Fund Total		\$	2,676
			3210 ESSER ElemScdrySchlEmgcyRelief	2 - Classified Salaries	\$	17,443
			, ,	3 - Benefits	\$	9,573
			3210 ESSER ElemScdrySchlEmgcyRelief		\$	27,016
		991 Food Services Total			\$	977,073
		992 Warehouse Distribution	0000 General Purpose-unrestricted	2 - Classified Salaries	\$	503,408

um of Expenditure und	Site Type	Site Code	Resource Code	Classification	Tota	
01 General Fund	Central Office	992 Warehouse Distribution	0000 General Purpose-unrestricted	3 - Benefits	\$	336,54
	Somman Simos	002 Walenbase Bloanbasen	occo concrair arpose armosaristea	4 - Books & Supplies	\$	113,02
				5 - Other Services and Operating Expenditures	\$	409,18
			0000 General Purpose-unrestricted Total	_ C Carlot Corvices and Operating Experiance of	\$	1,362,16
			3212 ESSER II	2 - Classified Salaries	\$	45.32
			OZ IZ EGGEIKII	3 - Benefits	\$	19,70
			3212 ESSER II Total	_ Berionia	\$	65,02
			3213 ESSER III	2 - Classified Salaries	\$	350.92
			32 10 EGGER III	3 - Benefits	\$	33,76
			3213 ESSER III Total	_ C Bellelle	\$	384,69
			9011 Donations	4 - Books & Supplies	\$	004,00
			9011 Donations Total	4 - Books & Capplies	\$	
		992 Warehouse Distribution Total	3011 Dollations Total		\$	1,811,88
		994 Ousd Police Department	0005 Central Supplemental	2 - Classified Salaries	\$	11,98
		994 Ousd Folice Department	0000 Central Supplemental	3 - Benefits	\$	1,41
			0005 Central Supplemental Total	3 - Deficition	\$	13.40
		994 Ousd Police Department Total	0005 Central Supplemental Total			13,40
			0000 Canaral Durnage upractriated	2. Classified Calarias		
		995 Transportation	0000 General Purpose-unrestricted	2 - Classified Salaries 3 - Benefits	\$ \$	233,44 120.92
			0000 O	3 - Benefits		- , -
			0000 General Purpose-unrestricted Total	0.01.17.10.1.1	\$	354,37
			0720 Unrestricted Transportation	2 - Classified Salaries	\$	114,32
				3 - Benefits	\$	53,15
				4 - Books & Supplies	\$	1,16
				5 - Other Services and Operating Expenditures	\$	14,049,27
			0720 Unrestricted Transportation Total		\$	14,217,92
			3213 ESSER III	2 - Classified Salaries	\$	32,60
				3 - Benefits	\$	3,17
			3213 ESSER III Total		\$	35,77
		995 Transportation Total			\$	14,608,07
		996 Budget Plug for Interims	0000 General Purpose-unrestricted	1 - Certificated Salaries	\$	
				3 - Benefits	\$	
			0000 General Purpose-unrestricted Total		\$	
			0040 Unrest AB1840	1 - Certificated Salaries	\$	
				3 - Benefits	\$	
			0040 Unrest AB1840 Total		\$	
			3212 ESSER II	1 - Certificated Salaries	\$	
				3 - Benefits	\$	
			3212 ESSER II Total		\$	
			9334 Measure G, Parcel Tax	1 - Certificated Salaries	\$	
				3 - Benefits	\$	
			9334 Measure G, Parcel Tax Total		\$	
		996 Budget Plug for Interims Total			\$	
		997 Charter Schools Budget	9332 Measure G1 Parcel Tx	7 - Other Outgo	\$	3,316,55
			9332 Measure G1 Parcel Tx Total	 g -	\$	3.316.55
			9333 Measure N	4 - Books & Supplies	\$	0,010,00
			5500 Modelio 14	7 - Other Outgo	\$	2,206,04
			9333 Measure N Total	7 - Otrici Outgo	\$	2,206,04
		997 Charter Schools Budget Total	JOOD INGASUIC IN TOTAL		\$	5,522,59
		998 School Contingency Funds	0000 General Purpose-unrestricted	1 - Certificated Salaries	\$	(45,989,15
		330 School Contingency Funds	0000 General Fulpose-unlestificted	2 - Classified Salaries	\$	199,52
					\$	
			0000 0	3 - Benefits		(24,118,07)
			0000 General Purpose-unrestricted Total		\$	(69,907,70

Sum of Expenditure Fund	Site Type	Site Code	Resource Code	Classification	Tota	al
01 General Fund	Central Office	998 School Contingency Funds	0002 Unrestricted Supplemental	1 - Certificated Salaries	\$	4,094,447
	Certifal Office	990 Ochool Contingency Funds	0002 Officsurcted Supplemental	3 - Benefits	\$	923,296
			0002 Unrestricted Supplemental Total	_ C Bononio	\$	5,017,743
			0004 Central Concentration	1 - Certificated Salaries	\$	2,814,989
			ooc i comman componinamen	3 - Benefits	\$	1,056,761
			0004 Central Concentration Total	o Bononic	\$	3,871,750
			0005 Central Supplemental	3 - Benefits	\$	3
			0005 Central Supplemental Total		\$	3
			1100 State Lottery	1 - Certificated Salaries	\$	834,257
			,	3 - Benefits	\$	353,555
			1100 State Lottery Total		\$	1,187,812
			1400 Prop 30 Education Protect Act	1 - Certificated Salaries	\$	38,701,119
			·	3 - Benefits	\$	21,911,198
			1400 Prop 30 Education Protect Act Total		\$	60,612,317
			3010 Title I-Basic Grant Low Income	3 - Benefits	\$	11
			3010 Title I-Basic Grant Low Income Total		\$	11
			3212 ESSER II	1 - Certificated Salaries	\$	41,240
				3 - Benefits	\$	5,164
			3212 ESSER II Total		\$	46,405
			3213 ESSER III	1 - Certificated Salaries	\$	643,757
				2 - Classified Salaries	\$	18,949
				3 - Benefits	\$	122,407
			3213 ESSER III Total		\$	785,113
			7422 In-Person Instruction (IPI)	1 - Certificated Salaries	\$	2,800
			· · · · · · · · · · · · · · · · · · ·	3 - Benefits	\$	317
			7422 In-Person Instruction (IPI) Total		\$	3,117
			9334 Measure G, Parcel Tax	1 - Certificated Salaries	\$	1,636,956
				2 - Classified Salaries	\$	23,855
				3 - Benefits	\$	684,495
				4 - Books & Supplies	\$	14,602
				5 - Other Services and Operating Expenditures	\$	58,933
			9334 Measure G, Parcel Tax Total		\$	2,418,841
		998 School Contingency Funds Total	occinious and of i area rate		\$	4.035.408
		909 Academics and Instruction	0000 General Purpose-unrestricted	1 - Certificated Salaries	\$	118,305
				2 - Classified Salaries	\$	44,049
				3 - Benefits	\$	64,272
				4 - Books & Supplies	\$	2,175
				5 - Other Services and Operating Expenditures	\$	10,414
			0000 General Purpose-unrestricted Total		\$	239,214
			0005 Central Supplemental	1 - Certificated Salaries	\$	1,789,068
				2 - Classified Salaries	\$	273,580
				3 - Benefits	\$	802,155
			0005 Central Supplemental Total	o Bononic	\$	2,864,804
			3010 Title I-Basic Grant Low Income	3 - Benefits	\$	3
			3010 Title I-Basic Grant Low Income Total		\$	3
			3213 ESSER III	1 - Certificated Salaries	\$	203,661
			12.0 2002. t	2 - Classified Salaries	\$	211.543
				3 - Benefits	\$	47,651
			3213 ESSER III Total		\$	462,854
			4035 Title 2-a Teacher Quality	1 - Certificated Salaries	\$	168,961
			1000 Title Z-a Teacher Quanty	3 - Benefits	\$	89,881
			4035 Title 2-a Teacher Quality Total	o Dononto	\$	258,842

Sum of Expenditure						
Fund	Site Type	Site Code	Resource Code	Classification	Total	
01 General Fund	Central Office	909 Academics and Instruction	6300 Lottery:instructionalmaterials	4 - Books & Supplies	\$	2,411,994
				5 - Other Services and Operating Expenditures	\$	121,800
			6300 Lottery:instructionalmaterials Total		\$	2,533,794
			7510 Low Performing Grant	4 - Books & Supplies	\$	-
			7510 Low Performing Grant Total		\$	-
			9011 Donations	4 - Books & Supplies	\$	833
			9011 Donations Total		\$	833
			9017 Bechtel	5 - Other Services and Operating Expenditures	\$	4,329
			9017 Bechtel Total		\$	4,329
			9023 Walgreens Grant	1 - Certificated Salaries	\$	5,352
				3 - Benefits	\$	3,119
			9023 Walgreens Grant Total		\$	8,471
			9084 University Of Calif, L A	4 - Books & Supplies	\$	-
			9084 University Of Calif, L A Total		\$	-
			9096 Music - Instruments	1 - Certificated Salaries	\$	-
				3 - Benefits	\$	-
				4 - Books & Supplies	\$	3,806
				5 - Other Services and Operating Expenditures	\$	-
			9096 Music - Instruments Total	· ·	\$	3,806
			9120 East Bay Community Foundation	4 - Books & Supplies	\$	-
			9120 East Bay Community Foundation To		\$	_
			9137 Casel Novo Foundation	2 - Classified Salaries	\$	112,040
				3 - Benefits	\$	50,438
				4 - Books & Supplies	\$	-
				5 - Other Services and Operating Expenditures	\$	_
			9137 Casel Novo Foundation Total		\$	162,478
			9182 Rodgers Family Foundation	4 - Books & Supplies	\$	-
			9182 Rodgers Family Foundation Total		\$	-
			9201 Schusterman Family Foundation	1 - Certificated Salaries	\$	121,572
			, , , , , , , , , , , , , , , , , , ,	3 - Benefits	\$	53,309
				4 - Books & Supplies	\$	-
				5 - Other Services and Operating Expenditures	\$	500,000
			9201 Schusterman Family Foundation To	- ' ' '	\$	674,881
			9209 New Tchr Ctr-sidney Frank	4 - Books & Supplies	\$	-
			9209 New Tchr Ctr-sidney Frank Total		\$	_
			9212 California Education Partners	4 - Books & Supplies	\$	1,304
			52.2 Samorna Eddoddorr artifold	5 - Other Services and Operating Expenditures	\$	265
			9212 California Education Partners Total	2 2 Solving and operating Experialities	\$	1,569
			9225 Kaiser Health&wellness W/ebcf	1 - Certificated Salaries	\$	17,959
			OLZO Raisor Floataliawelliless W/eDCl	2 - Classified Salaries	\$	131,731
				3 - Benefits	\$	45.421
				4 - Books & Supplies	\$	45,421
				5 - Other Services and Operating Expenditures	\$	
			9225 Kaiser Health&wellness W/ebcf Tota		\$ \$	195,111
			9236 Kenneth Rainin Foundation	1 - Certificated Salaries	\$	87,625
			9230 Refilietii Raifiili Foulidation	2 - Classified Salaries	\$	395,350
				2 - Classified Salaries 3 - Benefits	\$,
					\$	156,386
				4 - Books & Supplies	-	76,486
			0000 Karrath Balala Farratel - T. C.	5 - Other Services and Operating Expenditures	\$	97,050
			9236 Kenneth Rainin Foundation Total	4. Dealer 9. Committee	\$	812,897
			9272 Mills - Lesson Study Proj	4 - Books & Supplies	\$	268
				5 - Other Services and Operating Expenditures	\$	4,200

Sum of Expenditure						
Fund	Site Type	Site Code	Resource Code	Classification	Total	
01 General Fund	Central Office	909 Academics and Instruction	9272 Mills - Lesson Study Proj Total		\$	4,468
			9283 Salesforce.org	1 - Certificated Salaries	\$	294,244
				3 - Benefits	\$	122,345
				4 - Books & Supplies	\$	71,755
				5 - Other Services and Operating Expenditures	\$	46,515
			9283 Salesforce.org Total		\$	534,859
			9290 Peralta College Fndtn	5 - Other Services and Operating Expenditures	\$	3,930
			9290 Peralta College Fndtn Total		\$	3,930
			9331 Rockefeller Philanthrpy	1 - Certificated Salaries	\$	462
				3 - Benefits	\$	102
				4 - Books & Supplies	\$	-
				5 - Other Services and Operating Expenditures	\$	-
			9331 Rockefeller Philanthrpy Total		\$	564
			9334 Measure G, Parcel Tax	1 - Certificated Salaries	\$	1,447,172
				2 - Classified Salaries	\$	-
				3 - Benefits	\$	566,114
				4 - Books & Supplies	\$	922,767
				5 - Other Services and Operating Expenditures	\$	236,741
			9334 Measure G, Parcel Tax Total		\$	3,172,795
			9342 Golden State Warriors Grant	1 - Certificated Salaries	\$	-
				3 - Benefits	\$	-
				4 - Books & Supplies	\$	17,802
				5 - Other Services and Operating Expenditures	\$	33,213
			9342 Golden State Warriors Grant Total	-	\$	51,015
			3210 ESSER ElemScdrySchlEmgcyRelie	2 - Classified Salaries	\$	234,446
			, , ,	3 - Benefits	\$	89,152
			3210 ESSER ElemScdrySchlEmgcyRelief	Total	\$	323,598
			7425 Expanded Learning Opp Prop98	1 - Certificated Salaries	\$	374,419
			3 11 133	2 - Classified Salaries	\$	449,295
				3 - Benefits	\$	385,406
			7425 Expanded Learning Opp Prop98 To		\$	1,209,120
		909 Academics and Instruction Total				13,524,233
		976 Special Ed Local Plan Area	3213 ESSER III	2 - Classified Salaries	\$	6,172
				3 - Benefits	\$	669
			3213 ESSER III Total	-	\$	6,841
			6500 Special Education	1 - Certificated Salaries	\$	22,550
			•	3 - Benefits	\$	4,979
				4 - Books & Supplies	\$	11,812
				5 - Other Services and Operating Expenditures	\$	17,039
			6500 Special Education Total		\$	56,380
			6546 Special Ed: Mental Health Serv	2 - Classified Salaries	\$	15.506
				3 - Benefits	\$	8,783
			6546 Special Ed: Mental Health Serv Tota	_	\$	24,289
		976 Special Ed Local Plan Area Tota			\$	87,510
		908 ASB Funds	9011 Donations	1 - Certificated Salaries	\$	18.821
		300,102,141,40	T Sorialionio	4 - Books & Supplies	\$	85,077
				5 - Other Services and Operating Expenditures	\$	42,463
			9011 Donations Total	Sales corridos and operating Experiations	\$	146,361
			8210 Student Activity Funds	4 - Books & Supplies	\$	411.327
			82 IU Student Activity Funds	5 - Other Services and Operating Expenditures	\$	46,280
			8210 Student Activity Funds Total	_ Callot Services and Operating Experiationes	\$	457,606
		908 ASB Funds Total	02 TO State III Activity Fullus Total		\$	603,967
		300 MOD FUINS TOTAL			φ	000,907

Sum of Expenditure	011. T	0.14. 0.14.		Olassi (finaling	T	
Fund	Site Type	Site Code	Resource Code	Classification	Total	
01 General Fund	Central Office	999 Districtwide Expenses	0000 General Purpose-unrestricted	2 - Classified Salaries	\$	5,209
				3 - Benefits	\$	890,637
				4 - Books & Supplies	\$	
				5 - Other Services and Operating Expenditures	\$	9,770,765
				6 - Capital Outlay	\$	45,854
				7 - Other Outgo	\$	564,626
				Contributions	\$	
				#N/A	\$	-
			0000 General Purpose-unrestricted Total		\$	11,277,090
			0004 Central Concentration	4 - Books & Supplies	\$	-
				5 - Other Services and Operating Expenditures	\$	-
			0004 Central Concentration Total		\$	-
			0005 Central Supplemental	5 - Other Services and Operating Expenditures	\$	-
			0005 Central Supplemental Total		\$	-
			0070 Civic Center Rent	2 - Classified Salaries	\$	263,413
				3 - Benefits	\$	40,183
			0070 Civic Center Rent Total		\$	303,595
			0900 Sb39 - State Loan Drawdown	7 - Other Outgo	\$	-
			0900 Sb39 - State Loan Drawdown Total		\$	-
			1100 State Lottery	5 - Other Services and Operating Expenditures	\$	4,925,708
			1100 State Lottery Total		\$	4,925,708
			3010 Title I-Basic Grant Low Income	7 - Other Outgo	\$	787,723
			3010 Title I-Basic Grant Low Income Tot		\$	787,723
			3182 ESSA: Comp Support & Improvmt		\$	122,540
			3182 ESSA: Comp Support & Improvmt		\$	122,540
			3212 ESSER II	4 - Books & Supplies	\$	122,540
			3212 E33EK II	7 - Other Outgo	\$	1,181,259
			2042 FCCFD II Takal	7 - Other Outgo	\$ \$	1,181,259
			3212 ESSER II Total	7 Other Outer		, ,
			3213 ESSER III	7 - Other Outgo	\$	1,183,713
			3213 ESSER III Total	7.04.04	\$	1,183,713
			4035 Title 2-a Teacher Quality	7 - Other Outgo	\$	111,342
			4035 Title 2-a Teacher Quality Total		\$	111,342
			4127 Title 4-Student Support	7 - Other Outgo	\$	34,712
			4127 Title 4-Student Support Total		\$	34,712
			4201 Title lii Immigrant Educ Prog	7 - Other Outgo	\$	3,614
			4201 Title lii Immigrant Educ Prog Total		\$	3,614
			4203 Title Iii Lep Student Program	7 - Other Outgo	\$	56,702
			4203 Title lii Lep Student Program Total		\$	56,702
			4510 Indian Education	7 - Other Outgo	\$	1,055
			4510 Indian Education Total		\$	1,055
			5640 Medi-cal Billing Option	4 - Books & Supplies	\$	-
			5640 Medi-cal Billing Option Total		\$	-
			5810 Other Federal	7 - Other Outgo	\$	-
			5810 Other Federal Total		\$	-
			5844 Healthy Oakland Teens	7 - Other Outgo	\$	1,933
			5844 Healthy Oakland Teens Total	<u> </u>	\$	1,933
			6011 After School Kids Code	7 - Other Outgo	\$	-
			6011 After School Kids Code Total		\$	
			6387 CTE Incentive Grant	7 - Other Outgo	\$	32,003
			6387 CTE Incentive Grant Total	Caller Outgo	\$	32.003
			6388 K12 Strong Workforce Grant	7 - Other Outgo	\$	108,716
				r - Other Outgo	φ \$	
			6388 K12 Strong Workforce Grant Total		Þ	108,716

ım of Expenditure nd	Site Type	Site Code	Resource Code	Classification	Total	
01 General Fund	Central Office	999 Districtwide Expenses	7220 Partnership Academy Program	7 - Other Outgo	\$	
	Contrar Onico	OGO BIGHIOLWIGO EXPONEGO	7220 Partnership Academy Program Tota		\$	
			7422 In-Person Instruction (IPI)	7 - Other Outgo	\$	366
			7422 In-Person Instruction (IPI) Total	- Callet Catge	\$	366
			7510 Low Performing Grant	7 - Other Outgo	\$	6.582
			7510 Low Performing Grant Total	_ r outor outgo	\$	6,582
			7810 Other State	7 - Other Outgo	\$	5,02
			7810 Other State Total	_ r outer outgo	\$	5,021
			7811 Refugee Program Bureau-NC	7 - Other Outgo	\$	7,542
			7811 Refugee Program Bureau-NC Total	_ r other outgo	\$	7,542
			9009 Subsdiaries	4 - Books & Supplies	\$	7,04
			9009 Subsdiaries Total	4 - Books & Cupplies	\$	
			9011 Donations	4 - Books & Supplies	\$	
			9011 Donations Total	4 - Books & Supplies	\$	
			9273 Light Awrds Grnt(intrepid)	4 - Books & Supplies	\$	
			9273 Light Awrds Grnt(intrepid) Total	4 - Books & Supplies	φ \$	
				4 Pooks & Cumpling	Ψ	
			9305 Educate 78 -asp.pri.prg.	4 - Books & Supplies	\$	
			9305 Educate 78 -asp.pri.prg. Total	5. 04 0	\$	5,173,404
			9332 Measure G1 Parcel Tx	5 - Other Services and Operating Expenditures		5,173,404
				Contributions	\$	- 4-0 40
			9332 Measure G1 Parcel Tx Total	5 01 0 1 10 11 5 11		5,173,404
			9333 Measure N	5 - Other Services and Operating Expenditures	\$	196,193
			9333 Measure N Total		\$	196,193
			9334 Measure G, Parcel Tax	5 - Other Services and Operating Expenditures	\$	352,800
			9334 Measure G, Parcel Tax Total		\$	352,800
			3210 ESSER ElemScdrySchlEmgcyRelief		\$	129,444
			3210 ESSER ElemScdrySchlEmgcyRelief		\$	129,444
			3215 GEER Learning Loss Mitigation	7 - Other Outgo	\$	589
			3215 GEER Learning Loss Mitigation Total	al	\$	589
		999 Districtwide Expenses Total				6,003,646
	Central Office Total				\$ 34	6,881,574
	Alternative Ed	352 Rudsdale Continuation	0000 General Purpose-unrestricted	1 - Certificated Salaries	\$	478,136
				2 - Classified Salaries	\$	96,781
				3 - Benefits	\$	243,033
				4 - Books & Supplies	\$	3,822
				5 - Other Services and Operating Expenditures	\$	4,934
			0000 General Purpose-unrestricted Total		\$	826,706
			0002 Unrestricted Supplemental	1 - Certificated Salaries	\$	931,216
				2 - Classified Salaries	\$	· ·
				3 - Benefits	\$	384.132
				4 - Books & Supplies	\$	26,759
				5 - Other Services and Operating Expenditures	\$	87,400
			0002 Unrestricted Supplemental Total	_ o only convices and operating Experiances		1,429,507
			0004 Central Concentration	1 - Certificated Salaries	\$	58,543
			ooo'i oonaan oonoonaaaan	2 - Classified Salaries	\$	67,852
				3 - Benefits	\$	53,324
			0004 Central Concentration Total	0 - Delicino	\$	179,719
			3010 Title I-Basic Grant Low Income	1 - Certificated Salaries	\$	17,547
			JOTO THE I-DASIC GIAIR LOW INCOME	3 - Benefits	\$	6,982
						0,982
			2040 Title I Deede Owned Law I	4 - Books & Supplies	\$	04.504
			3010 Title I-Basic Grant Low Income Tota		\$	24,529
			3182 ESSA: Comp Support & Improvmt	1 - Certificated Salaries	\$	54,12

Sum of Expenditure						
Fund	Site Type	Site Code	Resource Code	Classification	Total	
01 General Fund	Alternative Ed	352 Rudsdale Continuation	3182 ESSA: Comp Support & Improvmt	3 - Benefits	\$	17,569
				4 - Books & Supplies	\$	-
			3182 ESSA: Comp Support & Improvmt T	otal	\$	71,693
			3212 ESSER II	2 - Classified Salaries	\$	538
				3 - Benefits	\$	61
			3212 ESSER II Total		\$	599
			3213 ESSER III	1 - Certificated Salaries	\$	73,196
				2 - Classified Salaries	\$	23,719
				3 - Benefits	\$	11,211
			3213 ESSER III Total		\$	108,126
			4124 T Iv 21st Century Com Learning	1 - Certificated Salaries	\$	4,228
				2 - Classified Salaries	\$	8,338
				3 - Benefits	\$	2,849
				5 - Other Services and Operating Expenditures	\$	151,530
			4124 T Iv 21st Century Com Learning Total	al	\$	166,945
			4127 Title 4-Student Support	4 - Books & Supplies	\$	-
				5 - Other Services and Operating Expenditures	\$	-
			4127 Title 4-Student Support Total		\$	-
			9283 Salesforce.org	1 - Certificated Salaries	\$	41,689
				3 - Benefits	\$	13,365
			9283 Salesforce.org Total		\$	55,055
			9333 Measure N	1 - Certificated Salaries	\$	18,576
				2 - Classified Salaries	\$	54,449
				3 - Benefits	\$	23,868
				4 - Books & Supplies	\$	11,449
				5 - Other Services and Operating Expenditures	\$	167,691
			9333 Measure N Total		\$	276.033
			9334 Measure G, Parcel Tax	1 - Certificated Salaries	\$	18,663
			-,	3 - Benefits	\$	9,366
			9334 Measure G, Parcel Tax Total	-	\$	28,029
			7425 Expanded Learning Opp Prop98	2 - Classified Salaries	\$	71,771
			3 11 11	3 - Benefits	\$	24,575
			7425 Expanded Learning Opp Prop98 Tot	al	\$	96,346
		352 Rudsdale Continuation Total	panaca _cang cpp		\$	3,263,286
	Alternative Ed Total					3,263,286
	Parochial	705 Bishop O'dowd High School	4035 Title 2-a Teacher Quality	4 - Books & Supplies	\$	-,,
	20.2.2.0.2.0			5 - Other Services and Operating Expenditures	\$	51,200
			4035 Title 2-a Teacher Quality Total		\$	51,200
			3210 ESSER ElemScdrySchlEmgcyRelief	4 - Books & Supplies	\$	
			3210 ESSER ElemScdrySchlEmgcyRelief		\$	-
			3215 GEER Learning Loss Mitigation	4 - Books & Supplies	\$	-
			3215 GEER Learning Loss Mitigation Total		\$	-
		705 Bishop O'dowd High School Total			\$	51,200
		709 Cristo Rey DeLaSalle EastBay	3010 Title I-Basic Grant Low Income	4 - Books & Supplies	\$	
		. 55 Shell hay becade Edelbay	The state of the control of the cont	5 - Other Services and Operating Expenditures	\$	86,544
			3010 Title I-Basic Grant Low Income Tota		\$	86,544
			4035 Title 2-a Teacher Quality	5 - Other Services and Operating Expenditures	\$	2,378
			4035 Title 2-a Teacher Quality Total	Sales Solvioso and Operating Experialities	\$	2,378
			4127 Title 4-Student Support	4 - Books & Supplies	\$	2,010
			4127 Title 4-Student Support Total	- Booke & Oupplies	\$	
			4203 Title lii Lep Student Program	4 - Books & Supplies	\$	-
			4203 Title lii Lep Student Program Total	- Booke & Oupplies	\$	
			4203 Title III Lep Student Frogram Total		Ψ	-

Sum of Expenditure Fund	Site Type	Site Code	Passuras Codo	Classification	Total	
			Resource Code		\$	
	Parochial	709 Cristo Rey DeLaSalle EastBay	3210 ESSER ElemScdrySchlEmgcyRelief			
			3210 ESSER ElemScdrySchlEmgcyRelief		\$	
			3215 GEER Learning Loss Mitigation	4 - Books & Supplies	\$	
			3215 GEER Learning Loss Mitigation Tota		\$	00.00
		709 Cristo Rey DeLaSalle EastBay To			\$	88,922
		712 Head-royce	4035 Title 2-a Teacher Quality	4 - Books & Supplies	\$	
			4035 Title 2-a Teacher Quality Total		\$	
		712 Head-royce Total			\$	
		719 Northern Light	3210 ESSER ElemScdrySchlEmgcyRelief		\$	
			3210 ESSER ElemScdrySchlEmgcyRelief		\$	
			3215 GEER Learning Loss Mitigation	4 - Books & Supplies	\$	
			3215 GEER Learning Loss Mitigation Tota	I	\$	
		719 Northern Light Total			\$	
		720 Oakland Hebrew	3210 ESSER ElemScdrySchlEmgcyRelief	4 - Books & Supplies	\$	852
			3210 ESSER ElemScdrySchlEmgcyRelief	Total	\$	852
			3215 GEER Learning Loss Mitigation	4 - Books & Supplies	\$	190
			3215 GEER Learning Loss Mitigation Tota	i ·	\$	190
		720 Oakland Hebrew Total			\$	1,042
		728 St. Anthony	3010 Title I-Basic Grant Low Income	4 - Books & Supplies	\$	
				5 - Other Services and Operating Expenditures	\$	25,050
			3010 Title I-Basic Grant Low Income Total		\$	25,050
			4035 Title 2-a Teacher Quality	4 - Books & Supplies	\$	
			1000 Tiab 2 a Todorior Quanty	5 - Other Services and Operating Expenditures	\$	2,950
			4035 Title 2-a Teacher Quality Total	o outor convious and operating Expenditures	\$	2,950
			4127 Title 4-Student Support	4 - Books & Supplies	\$	1,120
		4127 Titlo 4 Stadont Support	5 - Other Services and Operating Expenditures	\$	2,582	
		4127 Title 4-Student Support Total	3 - Other Services and Operating Expericitures	\$	3,702	
				4 - Books & Supplies	\$ \$	3,702
			4203 Title lii Lep Student Program	5 - Other Services and Operating Expenditures	\$	4.070
			4202 Title III I on Children Dunament Total	5 - Other Services and Operating Expericitures	\$ \$	4,070
			4203 Title Iii Lep Student Program Total	4. Danka 9 Complian	•	4,070
			3210 ESSER ElemScdrySchlEmgcyRelief		\$	
			3210 ESSER ElemScdrySchlEmgcyRelief		\$	
			3215 GEER Learning Loss Mitigation	4 - Books & Supplies	\$	-
			3215 GEER Learning Loss Mitigation Tota		\$	
		728 St. Anthony Total			\$	35,772
		731 St. Elizabeth Elementary	3010 Title I-Basic Grant Low Income	4 - Books & Supplies	\$	
				5 - Other Services and Operating Expenditures	\$	61,765
			3010 Title I-Basic Grant Low Income Total		\$	61,765
			4035 Title 2-a Teacher Quality	4 - Books & Supplies	\$	
				5 - Other Services and Operating Expenditures	\$	9,691
			4035 Title 2-a Teacher Quality Total		\$	9,691
			4127 Title 4-Student Support	4 - Books & Supplies	\$	
				5 - Other Services and Operating Expenditures	\$	7,476
			4127 Title 4-Student Support Total		\$	7,476
			4203 Title lii Lep Student Program	4 - Books & Supplies	\$	
				5 - Other Services and Operating Expenditures	\$	2,090
			4203 Title lii Lep Student Program Total		\$	2,090
			3210 ESSER ElemScdrySchlEmgcyRelief	4 - Books & Supplies	\$	_,,,,,
			3210 ESSER ElemScdrySchlEmgcyRelief		\$	
			3215 GEER Learning Loss Mitigation	4 - Books & Supplies	\$	
			3215 GEER Learning Loss Mitigation Tota		\$	

xpenditure	Site Type	Site Code	Resource Code	Classification	Total	
eral Fund	Parochial	735 St. Leo The Great	3010 Title I-Basic Grant Low Income	4 - Books & Supplies	\$	
	. a. ssiiia.	700 011 200 1110 01041	SO TO THE F EASIS STAIN 2511 HISSHIP	5 - Other Services and Operating Expenditures	\$	34,840
			3010 Title I-Basic Grant Low Income Total		\$	34,840
			4035 Title 2-a Teacher Quality	4 - Books & Supplies	\$,
				5 - Other Services and Operating Expenditures	\$	8.339
			4035 Title 2-a Teacher Quality Total		\$	8,339
			4127 Title 4-Student Support	4 - Books & Supplies	\$	
			.,	5 - Other Services and Operating Expenditures	\$	6,798
			4127 Title 4-Student Support Total	o care correct and operating Experience	\$	6.798
			4203 Title lii Lep Student Program	4 - Books & Supplies	\$	0,700
			1200 The in Esp Stadone Fogram	5 - Other Services and Operating Expenditures	\$	743
			4203 Title lii Lep Student Program Total	o Caror Corvices and Operating Experiance	\$	743
			3210 ESSER ElemScdrySchlEmgcyRelief	1 - Books & Supplies	\$	740
			3210 ESSER ElemScdrySchlEmgcyRelief		¢ c	
			3215 GEER Learning Loss Mitigation	4 - Books & Supplies	\$ \$	
			3215 GEER Learning Loss Mitigation Tota		Φ	
		735 St. Leo The Great Total	3215 GEER Learning Loss Mitigation Total		Þ	F0 700
			4005 Title O - Treeben Overlike	4. Deales 9 Complies	\$	50,720
		739 St. Theresa	4035 Title 2-a Teacher Quality	4 - Books & Supplies	ф	4 700
			4005 Title O - Treedow Ovelite Tetal	5 - Other Services and Operating Expenditures	\$	1,798
			4035 Title 2-a Teacher Quality Total	4 5 4 6 6 1	\$	1,798
			4127 Title 4-Student Support	4 - Books & Supplies	\$	
			4127 Title 4-Student Support Total	4 5 4 6 6 1	\$	
			4203 Title Iii Lep Student Program	4 - Books & Supplies	\$	327
			4203 Title lii Lep Student Program Total		\$	327
		739 St. Theresa Total			\$	2,125
		802 Arroyo Viejo	3010 Title I-Basic Grant Low Income	1 - Certificated Salaries	\$	74,805
				3 - Benefits	\$	42,747
			3010 Title I-Basic Grant Low Income Total		\$	117,552
			3213 ESSER III	1 - Certificated Salaries	\$	4,000
				2 - Classified Salaries	\$	17,978
				3 - Benefits	\$	2,501
			3213 ESSER III Total		\$	24,479
		802 Arroyo Viejo Total			\$	142,031
	Parochial Total				\$	452,833
	Child Development	803 Burbank State Preschool Cdc	3212 ESSER II	1 - Certificated Salaries	\$	800
				3 - Benefits	\$	41
			3212 ESSER II Total		\$	841
			3213 ESSER III	1 - Certificated Salaries	\$	41,805
				2 - Classified Salaries	\$	22,444
				3 - Benefits	\$	6,605
			3213 ESSER III Total		\$	70,853
					\$	(28,387
				2 - Classified Salaries		
			3310 Se-idea Basic Grant Pl94-142	2 - Classified Salaries 3 - Benefits	\$	
			3310 Se-idea Basic Grant Pl94-142		\$	40,342
			3310 Se-idea Basic Grant Pl94-142 3310 Se-idea Basic Grant Pl94-142 Total	3 - Benefits	\$ \$	40,342 11,955
			3310 Se-idea Basic Grant Pl94-142	3 - Benefits 1 - Certificated Salaries	\$ \$ \$	40,342 11,955 121,958
			3310 Se-idea Basic Grant Pl94-142 3310 Se-idea Basic Grant Pl94-142 Total	3 - Benefits 1 - Certificated Salaries 3 - Benefits	\$ \$ \$	40,342 11,955
			3310 Se-idea Basic Grant Pl94-142 3310 Se-idea Basic Grant Pl94-142 Total 3315 Se-idea Preschool Non-ris	3 - Benefits 1 - Certificated Salaries	\$ \$ \$ \$	40,342 11,955 121,958 75,532
			3310 Se-idea Basic Grant Pl94-142 3310 Se-idea Basic Grant Pl94-142 Total 3315 Se-idea Preschool Non-ris 3315 Se-idea Preschool Non-ris Total	3 - Benefits 1 - Certificated Salaries 3 - Benefits 4 - Books & Supplies	\$ \$ \$ \$ \$	40,342 11,955 121,958 75,532 197,490
			3310 Se-idea Basic Grant Pl94-142 3310 Se-idea Basic Grant Pl94-142 Total 3315 Se-idea Preschool Non-ris	3 - Benefits1 - Certificated Salaries3 - Benefits4 - Books & Supplies1 - Certificated Salaries	\$ \$ \$ \$ \$ \$ \$	40,342 11,955 121,958 75,532 197,490 91,949
			3310 Se-idea Basic Grant Pl94-142 3310 Se-idea Basic Grant Pl94-142 Total 3315 Se-idea Preschool Non-ris 3315 Se-idea Preschool Non-ris Total	3 - Benefits 1 - Certificated Salaries 3 - Benefits 4 - Books & Supplies	\$ \$ \$ \$ \$	40,342 11,955 121,958 75,532 197,490

ium of Expenditure und	Site Type	Site Code	Resource Code	Classification	Total	
01 General Fund	Child Development	803 Burbank State Preschool Cdc	6500 Special Education	1 - Certificated Salaries	\$	334,91
	Orma Borolopinoni	See Barbariik State (1755) See Sub-	coor openial Education	2 - Classified Salaries	\$	821,92
				3 - Benefits	\$	684,660
				4 - Books & Supplies	\$	34,58
				5 - Other Services and Operating Expenditures	\$	04,00
			6500 Special Education Total	3 - Other Services and Operating Experialtures	\$	1,876,078
			6547 SPED Early Interv Preschool	1 - Certificated Salaries	\$	730,366
			0047 SPED Early littery Freschool	3 - Benefits	\$	330.180
			CEAT COED Fords Intons Decorbed Total	3 - Deficitis	\$ \$	1.060.546
		000 Burk and Otata Burank and Ota Tat	6547 SPED Early Interv Preschool Total		\$	3,414,857
		803 Burbank State Preschool Cdc Tot		4. Outlier to 1 Outlier		
		805 Bella Vista Cdc	3010 Title I-Basic Grant Low Income	1 - Certificated Salaries	\$	134,815
				3 - Benefits	\$	77,823
			3010 Title I-Basic Grant Low Income Total		\$	212,638
			3213 ESSER III	1 - Certificated Salaries	\$	8,000
				2 - Classified Salaries	\$	17,807
				3 - Benefits	\$	2,919
			3213 ESSER III Total		\$	28,726
		805 Bella Vista Cdc Total			\$	241,364
		806 Brookfield Cdc	3010 Title I-Basic Grant Low Income	1 - Certificated Salaries	\$	89,737
				3 - Benefits	\$	38,452
			3010 Title I-Basic Grant Low Income Total		\$	128,189
			3213 ESSER III	1 - Certificated Salaries	\$	2,000
			OE TO ESSERTIM	2 - Classified Salaries	\$	3,608
				3 - Benefits	\$	676
			3213 ESSER III Total	3 - Delielits	\$	
		806 Brookfield Cdc Total	3213 ESSER III 10tai		\$	6,285 134,474
			0040 Title I Beerie Oceani I control	4. Outlier to 1 Outlier		
		809 International Cdc	3010 Title I-Basic Grant Low Income	1 - Certificated Salaries	\$	207,428
				3 - Benefits	\$	105,847
			3010 Title I-Basic Grant Low Income Total		\$	313,274
				1 - Certificated Salaries	\$	8,000
				2 - Classified Salaries	\$	21,370
				3 - Benefits	\$	3,247
			3213 ESSER III Total		\$	32,616
			6500 Special Education	1 - Certificated Salaries	\$	85,366
				3 - Benefits	\$	45,037
			6500 Special Education Total		\$	130,403
		809 International Cdc Total			\$	476,294
		811 Emerson Cdc	3010 Title I-Basic Grant Low Income	1 - Certificated Salaries	\$	95,013
		orr Emereon out	COTO TIMO I BAGIO GIAIN EGN INGGING	3 - Benefits	\$	51,153
			3010 Title I-Basic Grant Low Income Total		\$	146,166
			3213 ESSER III	1 - Certificated Salaries	\$	4,000
			3213 ESSER III	2 - Classified Salaries	\$	17,393
			2242 ECCED III T-4-1	3 - Benefits	\$	2,220
			3213 ESSER III Total	O. Oleverificat October	\$	23,613
			3310 Se-idea Basic Grant Pl94-142	2 - Classified Salaries	\$	6,435
				3 - Benefits	\$	7,389
			3310 Se-idea Basic Grant Pl94-142 Total		\$	13,824
			6500 Special Education	1 - Certificated Salaries	\$	16,676
				2 - Classified Salaries	\$	29,895
				3 - Benefits	\$	28,169
			6500 Special Education Total		\$	74,740
		811 Emerson Cdc Total			\$	258,344

um of Expenditure und	Site Type	Site Code	Resource Code	Classification	Total	
)1 General Fund	Child Development	815 Highland Cdc	3010 Title I-Basic Grant Low Income	1 - Certificated Salaries	\$	51,54
	Cima Bevelopinoni	o to thigh mana o ao	CO TO THE Pacific Claim 2011 Income	3 - Benefits	\$	10,87
			3010 Title I-Basic Grant Low Income To		\$	62,42
			3213 ESSER III	1 - Certificated Salaries	\$	8,49
				2 - Classified Salaries	\$	17,083
				3 - Benefits	\$	2,32
			3213 ESSER III Total	C Bononic	\$	27,900
		815 Highland Cdc Total	02 10 LOOLIX III Total		\$	90,329
		817 Jefferson Cdc	3010 Title I-Basic Grant Low Income	1 - Certificated Salaries	\$	102,80
		orr concisent out	CO TO THIS I BUSIS CIVIL ESW MOSING	3 - Benefits	\$	32,675
			3010 Title I-Basic Grant Low Income To		\$	135,470
			3213 ESSER III	1 - Certificated Salaries	\$	6,000
			3213 E33E1(11)	2 - Classified Salaries	\$	6,897
				3 - Benefits	\$	1,348
			3213 ESSER III Total	3 - Dellellis	\$	14,245
		817 Jefferson Cdc Total	3213 ESSEK III TOTAI		\$ \$	149,721
		819 Centro Infantil De La Raza	3010 Title I-Basic Grant Low Income	1 - Certificated Salaries	\$	161,417
		619 Centro Iniantii De La Raza	30 TO TILLE I-DASIC GIAIR LOW INCOME	3 - Benefits	 \$	72,055
			3010 Title I-Basic Grant Low Income To		Φ \$	
				1 - Certificated Salaries		233,472
			3213 ESSER III		\$ \$	8,000
				2 - Classified Salaries		14,349
			2040 FOOED III T-4-1	3 - Benefits		2,372
		040 Ocean Infantil Dalla Dana Tata	3213 ESSER III Total		\$	24,722
		819 Centro Infantil De La Raza Tota		4 O office to declaring	\$	258,194
	820 Laurel Cdc	3010 Title I-Basic Grant Low Income	1 - Certificated Salaries	\$	197,392	
				3 - Benefits	\$	77,945
			3010 Title I-Basic Grant Low Income To		\$	275,337
			3212 ESSER II	1 - Certificated Salaries	\$	800
				3 - Benefits	\$	176
			3212 ESSER II Total		\$	976
			3213 ESSER III	1 - Certificated Salaries	\$	7,200
				2 - Classified Salaries	\$	18,178
				3 - Benefits	\$	2,684
			3213 ESSER III Total		\$	28,062
		820 Laurel Cdc Total			\$	304,375
		823 Lockwood Cdc	3010 Title I-Basic Grant Low Income	1 - Certificated Salaries	\$	204,038
				3 - Benefits	\$	82,714
			3010 Title I-Basic Grant Low Income To	tal	\$	286,752
			3212 ESSER II	2 - Classified Salaries	\$	800
				3 - Benefits	\$	91
			3212 ESSER II Total		\$	891
			3213 ESSER III	1 - Certificated Salaries	\$	6,000
				2 - Classified Salaries	\$	14,350
				3 - Benefits	\$	2,158
			3213 ESSER III Total		\$	22,508
		823 Lockwood Cdc Total			\$	310,151
		824 Yuk Yau Cdc	3010 Title I-Basic Grant Low Income	1 - Certificated Salaries	\$	56,524
				3 - Benefits	\$	29,763
			3010 Title I-Basic Grant Low Income To		\$	86,287
			3212 ESSER II	1 - Certificated Salaries	\$	800
				3 - Benefits	\$	91
			3212 ESSER II Total		\$	891

Sum of Expenditure						
Fund	Site Type	Site Code	Resource Code	Classification	Total	
	Child Development	824 Yuk Yau Cdc	3213 ESSER III	1 - Certificated Salaries	\$	8,000
				2 - Classified Salaries	\$	25,232
				3 - Benefits	\$	3,433
			3213 ESSER III Total		\$	36,665
		824 Yuk Yau Cdc Total			\$	123,843
		825 Harriet Tubman Cdc	3010 Title I-Basic Grant Low Income	1 - Certificated Salaries	\$	125,132
				3 - Benefits	\$	55,457
			3010 Title I-Basic Grant Low Income To		\$	180,589
			3213 ESSER III	1 - Certificated Salaries	\$	6,000
				2 - Classified Salaries	\$	14,091
				3 - Benefits	\$	1,911
			3213 ESSER III Total		\$	22,001
		825 Harriet Tubman Cdc Total			\$	202,590
		827 Lockwood Pre-k	3010 Title I-Basic Grant Low Income	1 - Certificated Salaries	\$	53,709
				3 - Benefits	\$	43,680
			3010 Title I-Basic Grant Low Income To	tal	\$	97,389
			3213 ESSER III	1 - Certificated Salaries	\$	2,000
				2 - Classified Salaries	\$	3,634
				3 - Benefits	\$	608
			3213 ESSER III Total		\$	6,242
		827 Lockwood Pre-k Total			\$	103,631
		829 Manzanita Cdc	3010 Title I-Basic Grant Low Income	1 - Certificated Salaries	\$	170,359
				3 - Benefits	\$	66,253
			3010 Title I-Basic Grant Low Income To	tal	\$	236,612
			3213 ESSER III	1 - Certificated Salaries	\$	10,000
				2 - Classified Salaries	\$	14,285
				3 - Benefits	\$	2,683
			3213 ESSER III Total		\$	26,968
		829 Manzanita Cdc Total			\$	263,580
		830 Place @ Prescott St Presch Cdc	c 3010 Title I-Basic Grant Low Income	1 - Certificated Salaries	\$	65,062
				3 - Benefits	\$	31,128
			3010 Title I-Basic Grant Low Income To	tal	\$	96,191
			3213 ESSER III	1 - Certificated Salaries	\$	2,000
				2 - Classified Salaries	\$	3,427
				3 - Benefits	\$	586
			3213 ESSER III Total		\$	6,013
		830 Place @ Prescott St Presch Cdc T	otal		\$	102,203
		831 United Nations Early Childhood	3010 Title I-Basic Grant Low Income	1 - Certificated Salaries	\$	241,997
				3 - Benefits	\$	82,893
			3010 Title I-Basic Grant Low Income To	tal	\$	324,889
			3213 ESSER III	1 - Certificated Salaries	\$	12,000
				2 - Classified Salaries	\$	54,147
				3 - Benefits	\$	7,337
			3213 ESSER III Total		\$	73,484
		831 United Nations Early Childhood To			\$	398,373
		838 Stonehurst Cdc	3010 Title I-Basic Grant Low Income	1 - Certificated Salaries	\$	(2,067)
		-		3 - Benefits	\$	(234)
			3010 Title I-Basic Grant Low Income To		\$	(2,301)
			3212 ESSER II	1 - Certificated Salaries	\$	1,114
				3 - Benefits	\$	108
			3212 ESSER II Total		\$	1,222
			3213 ESSER III	1 - Certificated Salaries	\$	6,000
					–	5,500

um of Expenditure und	Site Type	Site Code	Resource Code	Classification	Total	
1 General Fund	Child Development	838 Stonehurst Cdc	3213 ESSER III	2 - Classified Salaries	\$	13,55
				3 - Benefits	\$	2,15
			3213 ESSER III Total		\$	21,71
		838 Stonehurst Cdc Total			\$	20,63
		840 Hintil Kuu Ca	3212 ESSER II	1 - Certificated Salaries	\$	80
		o to time tead ou	02 12 20 02 I V III	3 - Benefits	\$	4
			3212 ESSER II Total	o Deliterite	\$	84
			3213 ESSER III	1 - Certificated Salaries	\$	2.00
			52 15 25 52 1 1 III	2 - Classified Salaries	\$	3,30
				3 - Benefits	\$	4(
			3213 ESSER III Total	_ o Bononie	\$	5,70
		840 Hintil Kuu Ca Total	OZ TO LOOLK III TOTAI		\$	6,6
		862 Fruitvale Pre-kindergarten	3010 Title I-Basic Grant Low Income	1 - Certificated Salaries	\$	91,18
		002 i futtvale i 10-kilidergarten	30 To Thic I-basic Grant Low Income	3 - Benefits	\$	40,2
			3010 Title I-Basic Grant Low Income Tota		\$	131,41
			3213 ESSER III	1 - Certificated Salaries	\$	2,00
			32 13 EGGERT III	2 - Classified Salaries	\$	3,49
				3 - Benefits	\$	5,43
			3213 ESSER III Total	_ 3 - Deliellis	\$	6,08
		862 Fruitvale Pre-kindergarten Total	3213 ESSEK III TOLAI		\$	137,49
		807 Cox Cdc	3213 ESSER III	1 - Certificated Salaries	\$ \$	2,00
		807 COX CdC	3213 E33EK III	2 - Classified Salaries	\$	7,24
				3 - Benefits		9(
			2042 ESSER III Tetal	3 - Derients	Φ \$	
		807 Cox Cdc Total	3213 ESSER III Total			10,14
			0040 F00FD III	1 - Certificated Salaries	\$ \$	10,14 2,00
		808 Garfield State Preschool Cdc	3213 ESSER III			
				2 - Classified Salaries	\$	3,40
			2010 E00ED III E I	3 - Benefits	\$	60
		200 0 5 1101 1 5 1 101 7 1	3213 ESSER III Total		\$	6,01
		808 Garfield State Preschool Cdc Tota			\$	6,0
		816 Howard Cdc	3213 ESSER III	1 - Certificated Salaries	\$	2,00
				2 - Classified Salaries	\$	3,40
				_3 - Benefits	\$	65
			3213 ESSER III Total		\$	6,06
		816 Howard Cdc Total			\$	6,06
		822 Ml King, Jr Cdc	3213 ESSER III	1 - Certificated Salaries	\$	4,00
				2 - Classified Salaries	\$	3,62
				3 - Benefits	\$	83
			3213 ESSER III Total		\$	8,45
		822 MI King, Jr Cdc Total			\$	8,45
		861 Woodland Cdc	3213 ESSER III	1 - Certificated Salaries	\$	2,00
				2 - Classified Salaries	\$	10,80
				3 - Benefits	\$	1,41
			3213 ESSER III Total		\$	14,2
		861 Woodland Cdc Total			\$	14,2
		863 Bridges Academy @ Melrose P	rc 3213 ESSER III	1 - Certificated Salaries	\$	2,00
		, , ,		3 - Benefits	\$	26
			3213 ESSER III Total		\$	2,26
		863 Bridges Academy @ Melrose Pre			\$	2,20
		864 Sankofa State Preschool Cdc	3213 ESSER III	1 - Certificated Salaries	\$	2,00
				2 - Classified Salaries	\$	7,23
				3 - Benefits	\$	1,06

Sum of Expenditure						
Fund	Site Type	Site Code	Resource Code	Classification	Tota	
01 General Fund	Child Development	864 Sankofa State Preschool Cdc	3213 ESSER III Total		\$	10,304
		864 Sankofa State Preschool Cdc Tot	al		\$	10,304
	Child Development Total				\$	7,054,516
	Adult Education	400 Adult Education	3212 ESSER II	2 - Classified Salaries	\$	19,610
				3 - Benefits	\$	4,476
			3212 ESSER II Total		\$	24,086
			3213 ESSER III	1 - Certificated Salaries	\$	40,094
				2 - Classified Salaries	\$	27,036
				_3 - Benefits	\$	7,779
			3213 ESSER III Total		\$	74,910
		400 Adult Education Total			\$	98,995
	Adult Education Total				\$	98,995
	#N/A	#N/A	9006 Oak Public Ed Fund	4 - Books & Supplies	\$	-
			9006 Oak Public Ed Fund Total		\$	-
		#N/A Total			\$	-
	#N/A Total				\$	-
11 Adult Education Fund	Central Office	601 General Fund - Restricted	7690 On-Behalf Pension Contribution	3 - Benefits	\$	151,799
			7690 On-Behalf Pension Contribution Tot	al	\$	151,799
		601 General Fund - Restricted Total			\$	151,799
		611 Adult Education Fund	9400 Adult Ed General Fund	_#N/A	\$	-
			9400 Adult Ed General Fund Total		\$	-
		611 Adult Education Fund Total			\$	-
	Central Office Total				\$	151,799
	Adult Education	400 Adult Education	3905 ABE/ESL/CITIZ/VESL/VABE	1 - Certificated Salaries	\$	40,854
				2 - Classified Salaries	\$	28,683
				3 - Benefits	\$	48,104
			3905 ABE/ESL/CITIZ/VESL/VABE Total		\$	117,641
			3913 Title II ASE/GED	1 - Certificated Salaries	\$	30,114
				3 - Benefits	\$	10,294
				4 - Books & Supplies	\$	
			3913 Title II ASE/GED Total		\$	40,408
			3926 Adult Basic Ed EL Civics	1 - Certificated Salaries	\$	17,787
				3 - Benefits	\$	10,773
				4 - Books & Supplies	\$	-
			3926 Adult Basic Ed EL Civics Total		\$	28,560
			6391 Adult Education Program	1 - Certificated Salaries	\$	1,344,894
				2 - Classified Salaries	\$	273,768
				3 - Benefits	\$	636,613
				4 - Books & Supplies	\$	88,704
				5 - Other Services and Operating Expenditures	\$	302,224
				6 - Capital Outlay	\$	24,739
				7 - Other Outgo	\$	111,670
			6391 Adult Education Program Total		\$	2,782,610
			9214 Private Industry Council/projs	1 - Certificated Salaries	\$	55,586
				_3 - Benefits	\$	21,881
			9214 Private Industry Council/projs Total		\$	77,467
		400 Adult Education Total			\$	3,046,686
	Adult Education Total				\$	3,046,686
12 Child Development Fund	Central Office	601 General Fund - Restricted	7690 On-Behalf Pension Contribution	3 - Benefits	\$	298,845
			7690 On-Behalf Pension Contribution Tot	al	\$	298,845
		601 General Fund - Restricted Total			\$	298,845
		612 Child Development Fund	9011 Donations	Contributions	\$	

Sum of Expenditure	Cita Tura	Cit- C-d-	Description Code	Classification	T-4-4	
Fund	Site Type	Site Code	Resource Code	Classification	Total	
	Central Office	612 Child Development Fund	9011 Donations	#N/A	\$	-
			9011 Donations Total		\$	-
			9264 Hellman Foundation	Contributions	\$	-
			9264 Hellman Foundation Total		\$	-
			6105 Ece-child Development Programs	Contributions	\$	-
			6105 Ece-child Development Programs To		\$	-
			#N/A	Contributions	\$	-
			#N/A Total		\$	-
			6130 Ece-Reserve Account	Contributions	\$	-
			6130 Ece-Reserve Account Total		\$	-
		612 Child Development Fund Total			\$	-
		910 Early Childhood Development	9011 Donations	2 - Classified Salaries	\$	249
				3 - Benefits	\$	26
				4 - Books & Supplies	\$	-
			9011 Donations Total		\$	276
			9121 Oakland Fund Children & Youth	1 - Certificated Salaries	\$	2,317
				2 - Classified Salaries	\$	32,380
				3 - Benefits	\$	13,730
				4 - Books & Supplies	\$	10,700
				5 - Other Services and Operating Expenditures	\$	20,000
					\$	2,888
			9121 Oakland Fund Children & Youth Tot	7 - Other Outgo	\$	
				1 - Certificated Salaries		71,315 47,600
			9185 first 5 Alameda County		\$,
				2 - Classified Salaries	\$	178,833
				3 - Benefits	\$	80,777
				4 - Books & Supplies	\$	16,343
				5 - Other Services and Operating Expenditures	\$	55,475
				7 - Other Outgo	\$	15,995
			9185 first 5 Alameda County Total		\$	395,023
			9264 Hellman Foundation	4 - Books & Supplies	\$	-
			9264 Hellman Foundation Total		\$	-
			5025 Cd Fcc Center-based,fctr,fhud	1 - Certificated Salaries	\$	145,429
				2 - Classified Salaries	\$	140,552
				3 - Benefits	\$	143,922
				4 - Books & Supplies	\$	-
				7 - Other Outgo	\$	29,786
			5025 Cd Fcc Center-based,fctr,fhud Total		\$	459,689
			5058 Child Dev CRRSA One-Time AB82	1 - Certificated Salaries	\$	9,086
				2 - Classified Salaries	\$	
				3 - Benefits	\$	1,331
				4 - Books & Supplies	\$	4,328
				5 - Other Services and Operating Expenditures	\$	4,226
				7 - Other Outgo	\$	801
			5058 Child Dev CRRSA One-Time AB82 T		\$	19,772
			5059 American Rescue Plan Act 1X	4 - Books & Supplies	\$	19,112
				Doors & Subblies	\$ \$	-
			5059 American Rescue Plan Act 1X Total	4 Peaks 9 Cumplies		-
			6052 Prek Family Literacy Support	4 - Books & Supplies	\$	- 000
				5 - Other Services and Operating Expenditures	\$	6,000
				7 - Other Outgo	\$	253
			6052 Prek Family Literacy Support Total		\$	6,253
			6105 Ece-child Development Programs	1 - Certificated Salaries	\$	1,441,837
			2 - Classified Salaries	\$	797,368	

ı m of Expenditure nd	Site Type	Site Code	Resource Code	Classification	Total	
Child Development Fund	Central Office	910 Early Childhood Development	6105 Ece-child Development Programs	3 - Benefits	\$	920,310
	Ochtai Omice	310 Larry Official Development	0100 Ecc-child Development Frograms	4 - Books & Supplies	\$	101,76
				5 - Other Services and Operating Expenditures	\$	2,001,45
				6 - Capital Outlay	\$	2,001,40
				7 - Other Outgo	\$	556.96
			6405 Eas shild Davidanment Brograms To		φ \$	5,819,692
			6105 Ece-child Development Programs To		Ψ	5,819,69
			6127 CCDF Preschool QRIS Grant	1 - Certificated Salaries	\$	45.07
				2 - Classified Salaries	\$	15,07
			4	3 - Benefits	\$	6,21
				4 - Books & Supplies	\$	
				7 - Other Outgo	\$	898
			6127 CCDF Preschool QRIS Grant Total		\$	22,184
			6128 Inclusive Early Educ Exp Prog	4 - Books & Supplies	\$	66,728
			, , ,	5 - Other Services and Operating Expenditures	\$	85,585
				6 - Capital Outlay	\$	255,667
				7 - Other Outgo	\$	6,428
			6128 Inclusive Early Educ Exp Prog Total	7 - Other Odigo	\$	414,407
				4. Books 9 Cumplies	\$	414,407
			5163 Child Dev ARPA Funded Stipends	4 - Books & Supplies	Ψ	
				5 - Other Services and Operating Expenditures	\$	
			5163 Child Dev ARPA Funded Stipends To	otal	\$	
		910 Early Childhood Development To	tal		\$	7,208,611
	Central Office Total				\$	7,507,456
	Parochial	802 Arroyo Viejo	9011 Donations	4 - Books & Supplies	\$	-
			9011 Donations Total		\$	
			6105 Ece-child Development Programs	1 - Certificated Salaries	\$	92,381
			, ,	2 - Classified Salaries	\$	171,037
				3 - Benefits	\$	179,501
			6105 Ece-child Development Programs To		\$	442,919
		000 America Visia Tatal	6105 Ece-cilia Development Programs 10	lai	•	,
		802 Arroyo Viejo Total			\$	442,919
	Parochial Total				\$	442,919
	Child Development	805 Bella Vista Cdc	6105 Ece-child Development Programs	1 - Certificated Salaries	\$	129,335
				2 - Classified Salaries	\$	182,509
				3 - Benefits	\$	226,825
			6105 Ece-child Development Programs To	tal	\$	538,670
		805 Bella Vista Cdc Total			\$	538,670
		806 Brookfield Cdc	6105 Ece-child Development Programs	2 - Classified Salaries	\$	30.058
			, ,	3 - Benefits	\$	36,112
			6105 Ece-child Development Programs To		\$	66,169
		806 Brookfield Cdc Total	0103 Ece-cilia Development Flograms 10	tai	\$	66.169
			0044 Danakiana	4. Deales 9. Complies	\$	00,109
		809 International Cdc	9011 Donations	4 - Books & Supplies	Þ	
			9011 Donations Total		\$	
			6105 Ece-child Development Programs	2 - Classified Salaries	\$	146,167
				3 - Benefits	\$	136,775
			6105 Ece-child Development Programs To	tal	\$	282,942
		809 International Cdc Total			\$	282,942
		811 Emerson Cdc	5025 Cd Fcc Center-based,fctr,fhud	1 - Certificated Salaries	\$	31,477
		-	, ,,,,,,,,,,,,,,,,,,,,,,,,,,,,,,,,,,,,,	3 - Benefits	\$	11.320
			5025 Cd Fcc Center-based,fctr,fhud Total		\$	42,797
			6105 Ece-child Development Programs	2 - Classified Salaries	\$	171,885
			0100 Loe-child Development Programs	3 - Benefits	\$	142,660
			C405 Fee shild Development Development			
			6105 Ece-child Development Programs To		\$	314,544
			#N/A	1 - Certificated Salaries	\$	

Sum of Expenditure Fund	Site Type	Site Code	Resource Code	Classification	Total	
12 Child Development Fund	Child Development	811 Emerson Cdc	#N/A Total	Classification	\$	
	Crima Bavarapiniani	811 Emerson Cdc Total			\$	357,341
		815 Highland Cdc	6105 Ece-child Development Programs	1 - Certificated Salaries	\$	87,114
		o to thighnana out	0.00 200 oma Borotopinem rogramo	2 - Classified Salaries	\$	158,080
				3 - Benefits	\$	177.758
			6105 Ece-child Development Programs T		\$	422,951
		815 Highland Cdc Total	oros 200 omia 20tolopinone i rogramo i		\$	422,951
		817 Jefferson Cdc	9011 Donations	4 - Books & Supplies	\$	-
		on seneresii sus	9011 Donations Total		\$	_
			6105 Ece-child Development Programs	1 - Certificated Salaries	\$	62,596
			0.00 200 omia Botolopinom rogramo	2 - Classified Salaries	\$	99,080
				3 - Benefits	\$	104,877
			6105 Ece-child Development Programs T		\$	266,553
		817 Jefferson Cdc Total	o too loo omma loototopimont i ogramo i		\$	266,553
		819 Centro Infantil De La Raza	6105 Ece-child Development Programs	1 - Certificated Salaries	\$	46,861
		010 Contro milantii 20 24 Maza	o roo Ess sima Bereispinisiia regianis	2 - Classified Salaries	\$	132,206
				3 - Benefits	\$	139,774
			6105 Ece-child Development Programs To	_	¢	318,841
		819 Centro Infantil De La Raza Total	0100 Ecc-cinia Development i rogiams i	otai	\$	318,841
		820 Laurel Cdc	9011 Donations	4 - Books & Supplies	\$	
		OZO Eddi Oi Odo	9011 Donations Total	_ 4 Books & Supplies	¢	-
			5025 Cd Fcc Center-based,fctr,fhud	1 - Certificated Salaries	\$	37,466
			5020 od 1 od Ochter-based, ieti, iriad	3 - Benefits	\$	17,549
			5025 Cd Fcc Center-based,fctr,fhud Total	_	\$ \$	55,015
			6105 Ece-child Development Programs	1 - Certificated Salaries	\$	23,964
		0 100 Ecc-cilia Development i Tograms	2 - Classified Salaries	\$	205,170	
				3 - Benefits	\$	179,780
			6105 Ece-child Development Programs To	_	\$ \$	408,914
		820 Laurel Cdc Total	0103 Ece-cilia Development Programs 1	otai	\$	463,929
		823 Lockwood Cdc	5025 Cd Fcc Center-based,fctr,fhud	1 - Certificated Salaries	\$ \$	26,567
		823 LOCKWOOD CCC	5025 Cd Fcc Center-based,icti,inud	3 - Benefits	\$	9,642
			5025 Cd Fcc Center-based.fctr.fhud Total	- -	\$ \$	36,209
			6105 Ece-child Development Programs	2 - Classified Salaries	\$ \$	158.607
			0103 Ece-cilia Development Flograms	3 - Benefits		77,925
			6105 Ece-child Development Programs To	- -	\$ \$	236,532
		823 Lockwood Cdc Total	6105 Ece-child Development Programs 1	Otal	\$	272,741
		824 Yuk Yau Cdc	5025 Cd Fcc Center-based,fctr,fhud	1 - Certificated Salaries	\$	24,947
		024 Tuk Tau Cuc	5025 Cd FCC Ceriter-based, icti, iridd	3 - Benefits	\$	9,819
			5025 Cd Fcc Center-based,fctr,fhud Total	- -	\$ \$	34,766
			6105 Ece-child Development Programs	1 - Certificated Salaries	\$	153,973
			6 105 Ece-child Development Programs			
				2 - Classified Salaries	\$	256,832 265,841
			0405 F b. 'l d D d	3 - Benefits	\$	
		004 Vale Van Od - Takal	6105 Ece-child Development Programs T	otai	\$	676,645
		824 Yuk Yau Cdc Total	FOOT Od Fee Content beard fet flood	4 Contificated Colonics	\$	711,411
		825 Harriet Tubman Cdc	5025 Cd Fcc Center-based,fctr,fhud	1 - Certificated Salaries	\$	44,684
			5005 O.J.F O to - b J.f. to 5	3 - Benefits	\$	18,094
			5025 Cd Fcc Center-based,fctr,fhud Total		\$	62,778
			6105 Ece-child Development Programs	1 - Certificated Salaries	\$	50,325
				2 - Classified Salaries	\$	145,144
				3 - Benefits	\$	123,512
			6105 Ece-child Development Programs T		\$	318,981
			#N/A	3 - Benefits	\$	-

Sum of Expenditure						
Fund	Site Type	Site Code	Resource Code	Classification	Total	
12 Child Development Fund	Child Development	825 Harriet Tubman Cdc	#N/A Total		\$	-
		825 Harriet Tubman Cdc Total			\$	381,759
		827 Lockwood Pre-k	6105 Ece-child Development Programs	2 - Classified Salaries	\$	40,740
				3 - Benefits	\$	29,796
			6105 Ece-child Development Programs T	otal	\$	70,535
		827 Lockwood Pre-k Total			\$	70,535
		829 Manzanita Cdc	9011 Donations	4 - Books & Supplies	\$	-
			9011 Donations Total		\$	-
			5025 Cd Fcc Center-based,fctr,fhud	1 - Certificated Salaries	\$	26,091
				3 - Benefits	\$	18,269
			5025 Cd Fcc Center-based,fctr,fhud Tota		\$	44,360
			6105 Ece-child Development Programs	1 - Certificated Salaries	\$	143,470
				2 - Classified Salaries	\$	166,031
				3 - Benefits	\$	251,506
			6105 Ece-child Development Programs T	otal	\$	561,007
		829 Manzanita Cdc Total			\$	605,367
		830 Place @ Prescott St Presch Cdd	6105 Ece-child Development Programs	2 - Classified Salaries	\$	34,709
				3 - Benefits	\$	28,345
			6105 Ece-child Development Programs T	otal	\$	63,054
		830 Place @ Prescott St Presch Cdc 1			\$	63,054
		831 United Nations Early Childhood	6105 Ece-child Development Programs	1 - Certificated Salaries	\$	285,598
				2 - Classified Salaries	\$	468,299
				3 - Benefits	\$	515,407
			6105 Ece-child Development Programs T	otal	\$	1,269,304
		831 United Nations Early Childhood To			\$	1,269,304
		838 Stonehurst Cdc	6105 Ece-child Development Programs	1 - Certificated Salaries	\$	197,812
				2 - Classified Salaries	\$	155,827
			6105 Ece-child Development Programs T	3 - Benefits	\$	166,067
			otal	\$	519,707	
		838 Stonehurst Cdc Total			\$	519,707
		840 Hintil Kuu Ca	9011 Donations	4 - Books & Supplies	\$	-
			9011 Donations Total		\$	-
			6105 Ece-child Development Programs	1 - Certificated Salaries	\$	61,965
				2 - Classified Salaries	\$	28,564
				3 - Benefits	\$	57,979
			6105 Ece-child Development Programs T	otal	\$	148,508
		840 Hintil Kuu Ca Total			\$	148,508
		862 Fruitvale Pre-kindergarten	6105 Ece-child Development Programs	2 - Classified Salaries	\$	36,642
				3 - Benefits	\$	26,616
			6105 Ece-child Development Programs T	otal	\$	63,258
		862 Fruitvale Pre-kindergarten Total			\$	63,258
		807 Cox Cdc	6105 Ece-child Development Programs	1 - Certificated Salaries	\$	75,548
				2 - Classified Salaries	\$	82,918
				3 - Benefits	\$	76,734
			6105 Ece-child Development Programs T	otal	\$	235,201
		807 Cox Cdc Total			\$	235,201
		808 Garfield State Preschool Cdc	6105 Ece-child Development Programs	1 - Certificated Salaries	\$	66,495
				2 - Classified Salaries	\$	27,949
				3 - Benefits	\$	66,688
			6105 Ece-child Development Programs T	otal	\$	161,133
		808 Garfield State Preschool Cdc Tota	ıl		\$	161,133
		816 Howard Cdc	6105 Ece-child Development Programs	1 - Certificated Salaries	\$	89,367

Sum of Expenditure Fund	Site Type	Site Code	Resource Code	Classification	Total	
12 Child Development Fund	Child Development	816 Howard Cdc	6105 Ece-child Development Programs	2 - Classified Salaries	\$	27,18
	Ca Davoiopinon	2.0	2.1.2.200 S.ma 2010iopinone Fogranio	3 - Benefits	\$	46.22
			6105 Ece-child Development Programs T		\$	162,77
		816 Howard Cdc Total	- I a grame .		\$	162,77
		822 MI King, Jr Cdc	6105 Ece-child Development Programs	1 - Certificated Salaries	\$	104,35
		5,	,	2 - Classified Salaries	\$	34,83
				3 - Benefits	\$	91,95
			6105 Ece-child Development Programs T	otal	\$	231,14
		822 Ml King, Jr Cdc Total			\$	231,14
		860 Allendale Cdc	6105 Ece-child Development Programs	2 - Classified Salaries	\$	24,54
				3 - Benefits	\$	13,48
			6105 Ece-child Development Programs T	otal	\$	38,03
		860 Allendale Cdc Total	· · · · · · · · · · · · · · · · · · ·		\$	38,03
		861 Woodland Cdc	6105 Ece-child Development Programs	1 - Certificated Salaries	\$	57,63
				2 - Classified Salaries	\$	110,30
				3 - Benefits	\$	112,94
			6105 Ece-child Development Programs T	otal	\$	280,88
		861 Woodland Cdc Total			\$	280,88
		863 Bridges Academy @ Melrose Pr	6105 Ece-child Development Programs	1 - Certificated Salaries	\$	91,18
		, , ,	, ,	2 - Classified Salaries	\$	7,74
				3 - Benefits	\$	35,76
			6105 Ece-child Development Programs T	otal	\$	134,68
		863 Bridges Academy @ Melrose Prek	Total		\$	134,68
		864 Sankofa State Preschool Cdc	6105 Ece-child Development Programs	1 - Certificated Salaries	\$	56,75
				2 - Classified Salaries	\$	70,39
				3 - Benefits	\$	97,17
			6105 Ece-child Development Programs T	otal	\$	224,33
		864 Sankofa State Preschool Cdc Tota			\$	224,33
	Child Development Total					8,291,24
13 Cafeteria Fund	Central Office	991 Food Services	7690 On-Behalf Pension Contribution	3 - Benefits	\$	34,19
			7690 On-Behalf Pension Contribution Total			34,19
			7813 CDFA Farm to School Innovation	4 - Books & Supplies	\$	43
				5 - Other Services and Operating Expenditures	\$	104,53
				7 - Other Outgo	\$	4,43
			7813 CDFA Farm to School Innovation To	otal	\$	109,40
			9006 Oak Public Ed Fund	4 - Books & Supplies	\$,
			9006 Oak Public Ed Fund Total		\$	
			9011 Donations	4 - Books & Supplies	\$	
				5 - Other Services and Operating Expenditures	\$	
				7 - Other Outgo	\$	
			9011 Donations Total		\$	
			9044 City of Oakland	2 - Classified Salaries	\$	
				3 - Benefits	\$	
				7 - Other Outgo	\$	
			9044 City of Oakland Total		\$	
			9295 Share Our Strength	5 - Other Services and Operating Expenditures	\$	116,19
				7 - Other Outgo	\$	4,90
			9295 Share Our Strength Total		\$	121,10
			5310 Child Nutrition School Program	2 - Classified Salaries	\$	6,618,17
		3311		3 - Benefits	\$	3,825,55
				4 - Books & Supplies	\$	10,590,70
				5 - Other Services and Operating Expenditures		(2,687,89

um of Expenditure und	Site Type	Site Code	Resource Code	Classification	Tota	al
13 Cafeteria Fund	Central Office	991 Food Services	5310 Child Nutrition School Program	6 - Capital Outlay	\$	236,061
	Certifal Office	9911 Ood Services	3310 Child Nutrition School Flogram	7 - Other Outgo	\$	379.959
			5310 Child Nutrition School Program Total		\$	18,962,574
			5320 Child Nutrition Ccfp Claims	5 - Other Services and Operating Expenditures	\$	2,722,40
			3020 Office Natification Ocip Claims	7 - Other Outgo	\$	114.88
			5320 Child Nutrition Ccfp Claims Total	1 - Other Outgo	\$	2,837,29
			5465 Covid ER Emergency Cost Reimb	4 - Books & Supplies	\$	8,97
			5405 Covid ET Emergency Cost Reimb	7 - Other Outgo	\$	0,37
			5465 Covid ER Emergency Cost Reimb To		\$	8.97 ⁻
		991 Food Services Total	5465 COVID ER Emergency Cost Reimb 10	Jidi	\$	22,073,53
		613 Cafeteria Fund	5310 Child Nutrition School Program	#N/A	\$	22,075,55
		613 Caleteria Fund		_	\$ \$	
		040 O feteris Front Tetal	5310 Child Nutrition School Program Total	ll en		
	0 1 1055 7 1	613 Cafeteria Fund Total			\$	
	Central Office Total	107.5 1.0 11 1.0 11	0044.0 (0.0.11.0.11	\$	22,073,537
4 Deferred Maint Fund	Elementary School	107 East Oakland Pride	9914 Deferred Maintenance Fund	6 - Capital Outlay	\$	255,465
			9914 Deferred Maintenance Fund Total		\$	255,465
		107 East Oakland Pride Total			\$	255,46
		122 Grass Valley	9914 Deferred Maintenance Fund	_ 6 - Capital Outlay	\$	58,500
			9914 Deferred Maintenance Fund Total		\$	58,500
		122 Grass Valley Total			\$	58,500
		138 Markham	9914 Deferred Maintenance Fund	6 - Capital Outlay	\$	76,500
			9914 Deferred Maintenance Fund Total		\$	76,50
		138 Markham Total			\$	76,500
	Elementary School Tota				\$	390,46
	Middle School	204 West Oakland Middle	9914 Deferred Maintenance Fund	6 - Capital Outlay	\$	86,300
			9914 Deferred Maintenance Fund Total		\$	86,300
		204 West Oakland Middle Total			\$	86,300
		211 Montera Middle	9914 Deferred Maintenance Fund	6 - Capital Outlay	\$	50,000
			9914 Deferred Maintenance Fund Total		\$	50,000
		211 Montera Middle Total			\$	50,000
	Middle School Total				\$	136,300
	High School	303 McClymonds High School	9914 Deferred Maintenance Fund	6 - Capital Outlay	\$	138,852
	, , , , , , , , , , , , , , , , , , ,	, ,	9914 Deferred Maintenance Fund Total	•	\$	138,852
		303 McClymonds High School Total			\$	138,852
		306 Skyline High School	9914 Deferred Maintenance Fund	6 - Capital Outlay	\$	247,116
		coo chymio riigh concer	9914 Deferred Maintenance Fund Total	_ o dapital outlay	\$	247,116
		306 Skyline High School Total	5014 Bolottou Municollarioo i una rotar		\$	247,116
		313 Street Academy	9914 Deferred Maintenance Fund	6 - Capital Outlay	\$	
		515 Officer Adductiny	9914 Deferred Maintenance Fund Total	_ 0 - Sapital Sullay	\$	
		313 Street Academy Total	3314 Deletted Maintenance Fand Total		\$	
	High School Total	313 Street Academy Total			\$	385,968
	Central Office	07E Chariel Education	9914 Deferred Maintenance Fund	6 - Capital Outlay	\$	303,300
	Central Office	975 Special Education		0 - Capital Outlay	φ \$	
		OZE Consist Education Tatal	9914 Deferred Maintenance Fund Total		-	
		975 Special Education Total	0500 5D44 Ti2 D for Maintenance	C. Camidal Oudland	\$	
		988 Buildings & Grounds	0502 FD14 Tier3 Defer Maintenance	_ 6 - Capital Outlay	\$	
			0502 FD14 Tier3 Defer Maintenance Total	0.0.11.0.11	\$	
			9914 Deferred Maintenance Fund	6 - Capital Outlay	\$	
				_#N/A	\$	
			9914 Deferred Maintenance Fund Total		\$	
		988 Buildings & Grounds Total			\$	
		614 Deferred Maintenance Fund	9914 Deferred Maintenance Fund	#N/A	\$	
			9914 Deferred Maintenance Fund Total		\$	

um of Expenditure und	Site Type	Site Code	Resource Code	Classification	Total	
Deferred Maint Fund	Central Office	614 Deferred Maintenance Fund To		<u> </u>	\$	
	Central Office Total	014 Bolorios Maintenanco i ana 10			\$	
	Elementary School	105 Burckhalter	9650 Measure J Gn Oblg Series 2019a	6 - Capital Outlay	\$	4.49
			9650 Measure J Gn Oblg Series 2019a		\$	4,49
		105 Burckhalter Total			\$	4,49
		107 East Oakland Pride	9350 Measure J Gnrl Oblgtn Bd	6 - Capital Outlay	\$	4,15
			9350 Measure J Gnrl Oblgtn Bd Total		\$	4,15
			9399 Series 2009b Build America Bnd	6 - Capital Outlay	\$	470,83
			9399 Series 2009b Build America Bnd T	otal	\$	470,83
			9599 Measure B Series 2012a	6 - Capital Outlay	\$	24,44
			9599 Measure B Series 2012a Total		\$	24,44
			9799 G.o. Bonds Series 2016a	6 - Capital Outlay	\$	
			9799 G.o. Bonds Series 2016a Total		\$	
		107 East Oakland Pride Total			\$	499,43
		114 Global Family School	9350 Measure J Gnrl Oblgtn Bd	6 - Capital Outlay	\$	80
			9350 Measure J Gnrl Oblgtn Bd Total		\$	80
		114 Global Family School Total			\$	80
		116 Franklin	9350 Measure J Gnrl Oblgtn Bd	6 - Capital Outlay	\$	48,42
			9350 Measure J Gnrl Oblgtn Bd Total		\$	48,42
		116 Franklin Total			\$	48,42
		118 Garfield	9655 Measure Y Series 2021A NonTax	6 - Capital Outlay	\$	14,13
			9655 Measure Y Series 2021A NonTax 1	Total .	\$	14,13
		118 Garfield Total			\$	14,13
		119 Glenview	9650 Measure J Gn Oblg Series 2019a	6 - Capital Outlay	\$	320,30
			9650 Measure J Gn Oblg Series 2019a	Total	\$	320,30
		119 Glenview Total			\$	320,30
		121 La Escuelita	9799 G.o. Bonds Series 2016a	6 - Capital Outlay	\$	5,58
			9799 G.o. Bonds Series 2016a Total		\$	5,58
		121 La Escuelita Total			\$	5,58
		127 Hillcrest	9350 Measure J Gnrl Oblgtn Bd	6 - Capital Outlay	\$	
			9350 Measure J Gnrl Oblgtn Bd Total		\$	
		127 Hillcrest Total			\$	
		138 Markham	9350 Measure J Gnrl Oblgtn Bd	2 - Classified Salaries	\$	55
				3 - Benefits	\$	7-
				6 - Capital Outlay	\$	463,74
			9350 Measure J Gnrl Oblgtn Bd Total		\$	464,36
		138 Markham Total			\$	464,36
		146 Piedmont Avenue	9650 Measure J Gn Oblg Series 2019a	6 - Capital Outlay	\$	(1,49
			9650 Measure J Gn Oblg Series 2019a		\$	(1,49
		146 Piedmont Avenue Total			\$	(1,49
		154 Madison Lower	9350 Measure J Gnrl Oblgtn Bd	6 - Capital Outlay	\$	3,89
			9350 Measure J Gnrl Oblgtn Bd Total		\$	3,89
		154 Madison Lower Total			\$	3,89
		165 Acorn Woodland K-5	9350 Measure J Gnrl Oblgtn Bd	6 - Capital Outlay	\$	53
			9350 Measure J Gnrl Oblgtn Bd Total		\$	53
			9650 Measure J Gn Oblg Series 2019a	6 - Capital Outlay	\$	
			9650 Measure J Gn Oblg Series 2019a		\$	
		165 Acorn Woodland K-5 Total			\$	53
		182 Martin Luther King Jr. K-3	9399 Series 2009b Build America Bnd	6 - Capital Outlay	\$	244.18
			9399 Series 2009b Build America Bnd T		\$	244,18
			9599 Measure B Series 2012a	6 - Capital Outlay	\$	31
			COUCHIOGOGIO D'OCHOO LOTZO	o capital cattay	Ψ	0.1

of Expenditure	Site Type	Site Code	Resource Code	Classification	Total	
Building Fund	Elementary School	182 Martin Luther King Jr. K-3	9699 Measure B Series 2012b	6 - Capital Outlay	\$	3,922
	1	3	9699 Measure B Series 2012b Total		\$	3,922
		182 Martin Luther King Jr. K-3 Total			\$	248,415
		184 Foster	9350 Measure J Gnrl Oblgtn Bd	2 - Classified Salaries	\$	428
			Ü	3 - Benefits	\$	5
				6 - Capital Outlay	\$	51,75
			9350 Measure J Gnrl Oblgtn Bd Total		\$	52,234
			9650 Measure J Gn Oblg Series 2019a	6 - Capital Outlay	\$	17,503
			9650 Measure J Gn Oblg Series 2019a Tot		\$	17.50
			9799 G.o. Bonds Series 2016a	6 - Capital Outlay	\$	937,027
			9799 G.o. Bonds Series 2016a Total		\$	937,027
		184 Foster Total			\$	1.006.763
		109 Cole	9650 Measure J Gn Oblg Series 2019a	6 - Capital Outlay	\$	274,387
		100 0010	9650 Measure J Gn Oblg Series 2019a Tot		\$	274,387
			9655 Measure Y Series 2021A NonTax	6 - Capital Outlay	\$	1,023,910
			9655 Measure Y Series 2021A NonTax Tota		\$	1.023.910
			9656 Measure Y Series 2021B Taxable	6 - Capital Outlay	\$	2,294,568
			9656 Measure Y Series 2021B Taxable Tot		¢	2,294,568
		109 Cole Total	3030 Measure 1 Series 2021B Taxable 10t	ai	\$	3,592,865
		153 Sherman	9650 Measure J Gn Oblg Series 2019a	6 - Capital Outlay	\$	58,329
		133 Sileillian	9650 Measure J Gn Oblg Series 2019a Tot		\$ \$	58,329
		153 Sherman Total	3050 Measure 3 Gil Obig Series 2019a Tot	ai	\$	58,329
		131 Laurel Elementary	9350 Measure J Gnrl Oblqtn Bd	6 - Capital Outlay	\$	79,100
		131 Laurer Elementary		6 - Capital Outlay	\$ \$	
			9350 Measure J Gnrl Oblgtn Bd Total	C. Carital Outland		79,100
			9650 Measure J Gn Oblg Series 2019a	6 - Capital Outlay	\$ \$	518,823
			9650 Measure J Gn Oblg Series 2019a Tot		-	518,823
			9655 Measure Y Series 2021A NonTax	6 - Capital Outlay	\$	1,250
		1011 151 1 7 1 1	9655 Measure Y Series 2021A NonTax Total	al	\$	1,250
		131 Laurel Elementary Total			\$	599,173
		115 Emerson Elementary	9350 Measure J Gnrl Oblgtn Bd	6 - Capital Outlay	\$	
			9350 Measure J Gnrl Oblgtn Bd Total		\$	
		115 Emerson Elementary Total			\$	
		163 Whittier Elementary	9350 Measure J Gnrl Oblgtn Bd	6 - Capital Outlay	\$	66,277
			9350 Measure J Gnrl Oblgtn Bd Total		\$	66,277
			9650 Measure J Gn Oblg Series 2019a	6 - Capital Outlay	\$	199
			9650 Measure J Gn Oblg Series 2019a Tot	al	\$	199
		163 Whittier Elementary Total			\$	66,476
	Elementary School Total				\$	6,932,493
	Middle School	201 Claremont Middle	9650 Measure J Gn Oblg Series 2019a	6 - Capital Outlay	\$	154,534
			9650 Measure J Gn Oblg Series 2019a Tot	al	\$	154,534
			9655 Measure Y Series 2021A NonTax	6 - Capital Outlay	\$	234,707
			9655 Measure Y Series 2021A NonTax Total	al	\$	234,707
			9799 G.o. Bonds Series 2016a	6 - Capital Outlay	\$	160,343
			9799 G.o. Bonds Series 2016a Total		\$	160,343
		201 Claremont Middle Total			\$	549,585
		212 Roosevelt Middle	9655 Measure Y Series 2021A NonTax	6 - Capital Outlay	\$	271,685
			9655 Measure Y Series 2021A NonTax Total		\$	271,685
			9799 G.o. Bonds Series 2016a	5 - Other Services and Operating Expenditures	\$	395
				6 - Capital Outlay	\$	80,383
			9799 G.o. Bonds Series 2016a Total	» «««»	\$	80.778
		212 Roosevelt Middle Total	T. C. S. Bollad Gollad Ed loa Total		\$	352,463
		215 Madison Park Academy Uppe	er 9650 Measure J Gn Oblg Series 2019a	6 - Capital Outlay	\$	002,100

enditure	Site Type	Site Code	Resource Code	Classification	Total	
und	Middle School	215 Madison Park Academy Upper	9650 Measure J Gn Oblg Series 2019a To		\$	
		, , , , , , , , , , , , , , , , , , , ,	9799 G.o. Bonds Series 2016a	6 - Capital Outlay	\$	44,581
			9799 G.o. Bonds Series 2016a Total	<u> </u>	\$	44,581
		215 Madison Park Academy Upper To	otal		\$	44,581
		219 Frick United Academy of Lang	9650 Measure J Gn Oblg Series 2019a	6 - Capital Outlay	\$	14,398
		, ,	9650 Measure J Gn Oblg Series 2019a To		\$	14,398
			9799 G.o. Bonds Series 2016a	6 - Capital Outlay	\$	286,841
			9799 G.o. Bonds Series 2016a Total		\$	286,841
		219 Frick United Academy of Lang To	tal		\$	301,239
		229 Elmhurst United	9350 Measure J Gnrl Oblgtn Bd	6 - Capital Outlay	\$	1,707
			9350 Measure J Gnrl Oblgtn Bd Total		\$	1,707
		229 Elmhurst United Total			\$	1,707
		232 Coliseum College Prep Acaden	9655 Measure Y Series 2021A NonTax	6 - Capital Outlay	\$	185,944
			9655 Measure Y Series 2021A NonTax Tot	tal	\$	185,944
		232 Coliseum College Prep Academy	Total		\$	185,944
		235 Melrose Leadership Acad	9655 Measure Y Series 2021A NonTax	6 - Capital Outlay	\$	3,080
			9655 Measure Y Series 2021A NonTax Tot	tal	\$	3,080
		235 Melrose Leadership Acad Total			\$	3,080
	Middle School Total				\$	1,438,598
	High School	301 Castlemont High School	9650 Measure J Gn Oblg Series 2019a	6 - Capital Outlay	\$	135,377
	g .	- u	9650 Measure J Gn Oblg Series 2019a To	tal	\$	135,377
		301 Castlemont High School Total			\$	135,377
		302 Fremont High School	9350 Measure J Gnrl Oblgtn Bd	6 - Capital Outlay	\$	568
		<u> </u>	9350 Measure J Gnrl Oblgtn Bd Total		\$	568
			9650 Measure J Gn Oblg Series 2019a	2 - Classified Salaries	\$	659
			_	3 - Benefits	\$	79
				4 - Books & Supplies	\$	
				6 - Capital Outlay	\$	6,842,781
			9650 Measure J Gn Oblg Series 2019a To	tal	\$	6,843,518
			9799 G.o. Bonds Series 2016a	6 - Capital Outlay	\$	
			9799 G.o. Bonds Series 2016a Total	•	\$	
		302 Fremont High School Total			\$	6,844,087
		303 McClymonds High School	9655 Measure Y Series 2021A NonTax	6 - Capital Outlay	\$	435,410
			9655 Measure Y Series 2021A NonTax Tot	tal	\$	435,410
		303 McClymonds High School Total			\$	435,410
		304 Oakland High School	9650 Measure J Gn Oblg Series 2019a	5 - Other Services and Operating Expenditures	\$	
				6 - Capital Outlay	\$	
			9650 Measure J Gn Oblg Series 2019a To	tal	\$	
		304 Oakland High School Total			\$	
		310 Dewey High School	9750 Measure J Gn Oblg Series 2019b	6 - Capital Outlay	\$	2,575,968
			9750 Measure J Gn Oblg Series 2019b To	tal	\$	2,575,968
		310 Dewey High School Total			\$	2,575,968
	High School Total				\$	9,990,842
	Central Office	601 General Fund - Restricted	7690 On-Behalf Pension Contribution	3 - Benefits	\$	11,454
00.114			7690 On-Behalf Pension Contribution Tot	al	\$	11,454
		601 General Fund - Restricted Total			\$	11,454
		905 Office Of Sr. Business Officer	9650 Measure J Gn Oblg Series 2019a	2 - Classified Salaries	\$	73,015
				3 - Benefits	\$	25,887
			9650 Measure J Gn Oblg Series 2019a To	tal	\$	98,901
			9655 Measure Y Series 2021A NonTax	2 - Classified Salaries	\$	36,507
				3 - Benefits	\$	12,877
			9655 Measure Y Series 2021A NonTax Tot	tal	\$	49,384

um of Expenditure und	Site Type	Site Code	Resource Code	Classification	Tota	
Building Fund	Central Office	905 Office Of Sr. Business Officer Total			\$	148,285
		910 Early Childhood Development	9655 Measure Y Series 2021A NonTax	2 - Classified Salaries	\$	1,660
		i de la companya de		3 - Benefits	\$	239
			9655 Measure Y Series 2021A NonTax To	otal	\$	1,89
		910 Early Childhood Development Tot	al		\$	1,89
		918 Facilities Planning	9650 Measure J Gn Oblg Series 2019a	2 - Classified Salaries	\$	1,430,18
		- J	Ü	3 - Benefits	\$	675,36
				5 - Other Services and Operating Expenditures	\$	867.28
				6 - Capital Outlay	\$	5,888,82
			9650 Measure J Gn Oblg Series 2019a To		\$	8,861,66
			9655 Measure Y Series 2021A NonTax	2 - Classified Salaries	\$	778,93
				3 - Benefits	\$	335,04
				5 - Other Services and Operating Expenditures	\$	45,00
				6 - Capital Outlay	\$	596,43
			9655 Measure Y Series 2021A NonTax To		\$	1,755,40
			9656 Measure Y Series 2021B Taxable	6 - Capital Outlay	\$	55,37
			9656 Measure Y Series 2021B Taxable To		\$	55,37
			9799 G.o. Bonds Series 2016a	6 - Capital Outlay	\$	96,27
			9799 G.o. Bonds Series 2016a Total		\$	96,27
		918 Facilities Planning Total	0.00 0.0. 20.100 00.100 20.100 1010.		\$	10,768,71
		946 Legal Counsel	9650 Measure J Gn Oblg Series 2019a	2 - Classified Salaries	\$	61,60
		0.10 20841 00411001	5555 Misasare C Sir 52.g 55.165 25.164	3 - Benefits	\$	19,51
			9650 Measure J Gn Oblg Series 2019a To		\$	81,12
		946 Legal Counsel Total	Toda medadara a en estig contra to rea	ottai	\$	81,12
		986 Technology Services	9650 Measure J Gn Oblg Series 2019a	4 - Books & Supplies	\$	149,25
		coc realinelegy corrieds	9650 Measure J Gn Oblg Series 2019a To		\$	149,25
		986 Technology Services Total	COOC MICUSUIC C CIT CBIG COILES 20100 1	orui -	\$	149,25
		992 Warehouse Distribution	9650 Measure J Gn Oblg Series 2019a	6 - Capital Outlay	\$	158,67
		002 Wardhoudd Blottibation	9650 Measure J Gn Oblg Series 2019a To		\$	158,67
		992 Warehouse Distribution Total	cood incubate of on obig control 20 tod 10	orui -	\$	158,67
		621 Building Fund	9350 Measure J Gnrl Oblgtn Bd	#N/A	\$	100,01
		02 i Ballanig i ana	9350 Measure J Gnrl Oblgtn Bd Total		\$	
			9399 Series 2009b Build America Bnd	#N/A	\$	
			9399 Series 2009b Build America Bnd To		\$	
			9450 Measure J Gn Oblg Series 2015a	#N/A	\$	
			9450 Measure J Gn Oblg Series 2015a To	_	\$	
			9599 Measure B Series 2012a	#N/A	\$	
			9599 Measure B Series 2012a Total		\$	
			9650 Measure J Gn Oblg Series 2019a	#N/A	\$	
			9650 Measure J Gn Oblg Series 2019a To		\$	
			9655 Measure Y Series 2021A NonTax	#N/A	\$	
			9655 Measure Y Series 2021A NonTax To		\$	
			9656 Measure Y Series 2021B Taxable	#N/A	\$	
			9656 Measure Y Series 2021B Taxable To		\$	
			9750 Measure J Gn Oblg Series 2019b	#N/A	\$	
			9750 Measure J Gn Oblg Series 2019b To		\$	
			9799 G.o. Bonds Series 2016a	#N/A	\$	
			9799 G.o. Bonds Series 2016a Total		\$ \$	
		621 Building Fund Total	3733 G.U. DUIIUS Series 2010a 10tal		\$	
		999 Districtwide Expenses	9656 Measure Y Series 2021B Taxable	6 - Capital Outlay	\$	621,84
		aaa Districtwide Experises			\$ \$	
			9656 Measure Y Series 2021B Taxable To	Jiai	Ф	621,848

ium of Expenditure iund	Site Type	Site Code	Resource Code	Classification	Total	
1 Building Fund	Central Office Total					11,941,250
	Child Development	811 Emerson Cdc	9650 Measure J Gn Oblg Series 2019a	6 - Capital Outlay	\$	72
	Orma Borotopinona	OTT Emergent due	9650 Measure J Gn Oblg Series 2019a To		\$	72
		811 Emerson Cdc Total		•••	\$	72
		838 Stonehurst Cdc	9350 Measure J Gnrl Oblgtn Bd	6 - Capital Outlay	\$	468
		ood oterioriarst odd	9350 Measure J Gnrl Oblgtn Bd Total	_ o capital callay	\$	468
		838 Stonehurst Cdc Total	occo measure o cini obigin bu retar		\$	468
		840 Hintil Kuu Ca	9350 Measure J Gnrl Oblgtn Bd	6 - Capital Outlay	\$	78
		040 Fillitili Rud Od	9350 Measure J Gnrl Oblgtn Bd Total	o - Capital Cullay	\$	78
		840 Hintil Kuu Ca Total	3000 measure o onn obigin bu rotar		\$	7
	Child Development Total	040 Fillital Rad Od Fotal			\$	1,27
25 Cap Fac Fd - Developer Fees	Middle School	213 Westlake Middle	9021 Mitigation and Developer Fees	6 - Capital Outlay	\$	31.11
	Wilddle Scriool	213 Westlake Middle	9021 Mitigation and Developer Fees Total		\$	31,110
		213 Westlake Middle Total	3021 Milligation and Developer Lees Tota		\$	31,110
		215 Madison Park Academy Upper	9021 Mitigation and Developer Fees	6 - Capital Outlay	\$	31,110
		213 Madison Fair Academy Opper	9021 Mitigation and Developer Fees Total		φ	
		215 Madison Dark Academy Unner Te			\$	
	Middle Cabeal Total	215 Madison Park Academy Upper To	.ai		\$ \$	24 444
	Middle School Total	OOO Francisco I High Oak and	0004 Miliantian and Davidson Francis	A. Davidson & Committee	\$	31,116
	High School	302 Fremont High School	9021 Mitigation and Developer Fees	4 - Books & Supplies		44.054
				6 - Capital Outlay	\$	14,35
		200 5	9021 Mitigation and Developer Fees Total		\$	14,35
		302 Fremont High School Total	00044400 00 1.5	0.0.110.11	\$	14,35
		353 Oakland International High Sch	9021 Mitigation and Developer Fees	6 - Capital Outlay	\$	14,098
			9021 Mitigation and Developer Fees Total		\$	14,098
		353 Oakland International High Sch To			\$	14,098
		309 Ralph J. Bunche Academy	9021 Mitigation and Developer Fees	6 - Capital Outlay	\$	
			9021 Mitigation and Developer Fees Total		\$	
		309 Ralph J. Bunche Academy Total			\$	
	High School Total				\$	28,449
	Central Office	918 Facilities Planning	9021 Mitigation and Developer Fees	6 - Capital Outlay	\$	625
			9021 Mitigation and Developer Fees Total		\$	625
		918 Facilities Planning Total			\$	625
		988 Buildings & Grounds	9021 Mitigation and Developer Fees	6 - Capital Outlay	\$	
			9021 Mitigation and Developer Fees Total		\$	
		988 Buildings & Grounds Total			\$	
		625 Capital Facilities Fund	9021 Mitigation and Developer Fees	#N/A	\$	
			9021 Mitigation and Developer Fees Total		\$	
		625 Capital Facilities Fund Total			\$	
	Central Office Total	_			\$	625
	Child Development	805 Bella Vista Cdc	9021 Mitigation and Developer Fees	6 - Capital Outlay	\$	16,335
			9021 Mitigation and Developer Fees Total		\$	16,33
		805 Bella Vista Cdc Total			\$	16,33
		840 Hintil Kuu Ca	9021 Mitigation and Developer Fees	6 - Capital Outlay	\$.0,000
		o to timini ttaa oa	9021 Mitigation and Developer Fees Total		\$	
		840 Hintil Kuu Ca Total	0021 initigation and Bovolopor 1 000 10ta		\$	
	Child Development Total	5.5 minim rad od rotal			\$	16.335
	Charter	568 Community Sch for Creative Ed	9021 Mitigation and Developer Fees	6 - Capital Outlay	\$	10,333
	Criartei	Job Community School Creative Ed	9021 Mitigation and Developer Fees 9021 Mitigation and Developer Fees Total		\$ \$	
		569 Community Sah for Croating Ed T				
	Charter Total	568 Community Sch for Creative Ed To	Nai		\$	
	Charter Total	400 Line also	7740 Otata Oak Faailiidaa B	5 Other Committee of Committee of Eq. 17	\$	20.00
	Elementary School	133 Lincoln	7710 State Sch Facilities P	5 - Other Services and Operating Expenditures	\$	29,225
				6 - Capital Outlay	\$	401,591

um of Expenditure und	Site Type	Site Code	Resource Code	Classification	Total	
5 County School Facilities Fund	Elementary School	133 Lincoln	7710 State Sch Facilities P Total		\$	430.816
	•	133 Lincoln Total			\$	430.81
		109 Cole	7710 State Sch Facilities P	6 - Capital Outlay	\$	1.444.83
			7710 State Sch Facilities P Total		\$	1,444,83
		109 Cole Total			\$	1,444.83
	Elementary School Total	100 0010 10101			\$	1,875,65
	High School	302 Fremont High School	7710 State Sch Facilities P	4 - Books & Supplies	\$	170,82
	1.1.g.1. 23.1.33.	COL 1 TOTAL TRIGHT COLLEGE	The State Serie demands.	6 - Capital Outlay	\$	84.12
			7710 State Sch Facilities P Total	_ o cupital cultary	\$	254.94
		302 Fremont High School Total	77 TO Glate Gen I acinties I Total		\$	254,94
	High School Total	OOZ 1 TOMONET IIGH CONOOF TOLAI			\$	254,94
	Central Office	918 Facilities Planning	7710 State Sch Facilities P	5 - Other Services and Operating Expenditures	\$	16.07
	Certifal Office	9101 acilities i latilling	11 To State Scitt acilities i	6 - Capital Outlay	\$	118,71
			7710 State Sch Facilities P Total	0 - Capital Outlay	\$	134,78
		918 Facilities Planning Total	11 To State Schil achities F Total		\$	134,78
		635 County School Facilities Fund	7710 State Sch Facilities P	#N/A	\$	134,70
		033 County School Facilities Fund	7710 State Sch Facilities P Total	#N/A	\$	
		635 County School Facilities Fund To			\$	
	Central Office Total	655 County School Facilities Fund 10	lai		\$	404.70
		4C4 \Mashinatan	0040 Persons for Comital Projects	2 - Classified Salaries		134,78
	Elementary School	161 Washington	9940 Reserve for Capital Projects		\$	11
				3 - Benefits	\$	1
		404 Western Takel	9940 Reserve for Capital Projects Total		\$	12
		161 Washington Total			\$	12
	Elementary School Total				\$	12
	Central Office	918 Facilities Planning	0000 General Purpose-unrestricted	_ 6 - Capital Outlay	\$	
			0000 General Purpose-unrestricted Total		\$	
			7814 Air Resources Board	_ 6 - Capital Outlay	\$	
			7814 Air Resources Board Total		\$	
			9251 East Bay Asian Youth Center	6 - Capital Outlay	\$	
			9251 East Bay Asian Youth Center Total		\$	
			9940 Reserve for Capital Projects	2 - Classified Salaries	\$	11
				3 - Benefits	\$	4
				5 - Other Services and Operating Expenditures	\$	30,28
				6 - Capital Outlay	\$	13,07
			9940 Reserve for Capital Projects Total		\$	43,51
		918 Facilities Planning Total			\$	43,51
		640 Sp Res - Cap Proj	9940 Reserve for Capital Projects	#N/A	\$	
			9940 Reserve for Capital Projects Total		\$	
		640 Sp Res - Cap Proj Total			\$	
	Central Office Total				\$	43,51
1 Bond Interest & Redemption	Central Office	651 Bond Interest & Redemption	9010 Other Local Resources	7 - Other Outgo	\$ 1	136,660,67
				Contributions	\$,,
				#N/A		102,395,00
			9010 Other Local Resources Total			239,055,67
		651 Bond Interest & Redemption Total				239,055,67
	Central Office Total	20. Dona intorcot a reachiphori Tota				239,055,67 239.055.67
7 Self Insurance Fund	Central Office	987 Risk Management	9030 Workers' Comp	5 - Other Services and Operating Expenditures	\$	9,532,21
- Con insulative Fullu	Jenual Office	Jor Hask Management	9030 Workers' Comp Total	0 - Outor Dervices and Operating Expenditures	\$	9,532,2
				2 - Classified Salaries		
			9031 Property & Liability		\$	68,06
				3 - Benefits	\$	13,89
				4 - Books & Supplies	\$	21,30
				5 - Other Services and Operating Expenditures	\$	7,544,85

Sum of Expenditure						
Fund	Site Type	Site Code	Resource Code	Classification	Tota	
67 Self Insurance Fund	Central Office	987 Risk Management	9031 Property & Liability Total		\$	7,648,116
			9032 Dental Self-Insured	5 - Other Services and Operating Expenditures	\$	5,632,041
			9032 Dental Self-Insured Total		\$	5,632,041
			9029 Risk Management Administrative	2 - Classified Salaries	\$	1,118,592
				3 - Benefits	\$	470,575
				4 - Books & Supplies	\$	72,893
				5 - Other Services and Operating Expenditures	\$	(1,662,060)
			9029 Risk Management Administrative To	otal	\$	-
		987 Risk Management Total			\$	22,812,371
		667 Self-insurance Fund	9030 Workers' Comp	#N/A	\$	-
			9030 Workers' Comp Total		\$	-
		667 Self-insurance Fund Total			\$	-
	Central Office Total				\$	22,812,371
Grand Total					\$ 1,	040,842,422

UNAUDITED ACTUALS 2021 - 2022

COMPONENTS OF ENDING FUND BALANCE BY RESOURCE

Oakland Unified School District 2021-22 UnAudited Actuals Components of Ending Fund Balance

Fund 01 General Fund

Sum of Revised	Resource Type			Historical Base	Balances
Resource Code	Unrestricted	Restricted	Grand Total	2019-20	2020-21
0000 General Purpose-unrestricted	\$47,668,251		\$47,668,251	\$ (5,990,407) \$	10,242,484
0002 Unrestricted Supplemental	-\$1,842,492		-\$1,842,492	, , , , ,	
0003 Unrestricted Concentration	-\$503,785		-\$503,785		
0004 Central Concentration	-\$12,784,348		-\$12,784,348		
0005 Central Supplemental	\$16,975,353		\$16,975,353		
0006 S&C Carryover	\$17,057,451		\$17,057,451		
0040 Unrest AB1840	\$8,709,363		\$8,709,363		
0060 Stale Dated Warrants	\$0		\$0		
0070 Civic Center Rent	-\$62,967		-\$62,967		
0071 Facilitron Rent	\$368,852		\$368,852		
0095 Charter School Admin Office	-\$122,247		-\$122,247		
0720 Unrestricted Transportation	\$200,000		\$200,000		
1100 State Lottery	\$0		\$0		
2600 Expanded Learning Opp Programs	* -	\$4,915,256	\$4,915,256		
3210 ESSER ElemScdrySchlEmgcyRelief		\$61,449	\$61,449		
3211 ESSER CA Comm School Partner		\$1,327,086	\$1,327,086		
3212 ESSER II		\$7,265,965	\$7,265,965		
3213 ESSER III		\$56,267,124			
3214 ESSER III Learning Loss		\$25,972,221	\$25,972,221		
3215 GEER Learning Loss Mitigation		\$47,016	\$47,016		
3311 Se-idea Part B Section 611		\$53,571	\$53,571		
6266 Educator Effectiveness		\$7,795,945	\$7,795,945		
6500 Special Education		-\$127,026	-\$127,026		
6547 SPED Early Interv Preschool		\$2,407,407	\$2,407,407		
7422 In-Person Instruction (IPI)		\$1,763,580	\$1,763,580		
7425 Expanded Learning Opp Prop98		\$3,221,379	\$3,221,379		
7426 Expanded Learning Opp Para		\$2,643,330	\$2,643,330		
8210 Student Activity Funds		\$769,418	\$769,418		
9003 Live Scan Fingerprint		\$0	\$0		
9008 9791 place holder		\$0	\$0		
9040 LEA Medi-Cal Former 5640		\$1,145,124	\$1,145,124		
9043 Stupski Foundation		\$20,000	\$20,000		
9045 Taylor Charitable Foundation		\$227,000	\$227,000		
9059 Philanthropic Ventures Fndn		\$125,000	\$125,000		
9092 Semp Mental Health		\$225,000	\$225,000		
9121 Oakland Fund Children & Youth		-\$4,375	-\$4,375		
9149 Al.cty. Health Care Serv.		\$13,811	\$13,811		
9157 City Of Livermore		\$31,915	\$31,915		
9161 Ac Waste Management Authority		\$1	\$1		
9225 Kaiser Health&wellness W/ebcf		\$5,221,073	\$5,221,073		
9277 SF Fdnt OaklandPublicEdFund		-\$150,000	-\$150,000		
9286 Scribbles Sftwr Transcripts		\$15,181	\$15,181		
9332 Measure G1 Parcel Tx		\$7,505,798	\$7,505,798		
9333 Measure N		\$6,375,152	\$6,375,152		
9334 Measure G, Parcel Tax		\$2,413,315	\$2,413,315		
9960 Stale Dated Warrants		\$581,956	\$581,956		
Grand Total	\$75,663,432		\$213,793,103		
Grand Potar	ψ1 J,00J,432	ψ130,123,071	Ψ2 13,133,103		

22-1514A 45 DAY BUDGET SUMMARY

2022-23 General Fund Budget - 45 Day Revise

Alameda County

Unrestricted and Restricted

			2022-23 Adopted		2022-23 Adopted - 45 Day Revise			
Description	Object Codes	UnRestricted (A)	Restricted (B)	Projected Year Totals	UnRestricted (A2)	Restricted (B2)	Combined (C2)	
A. Revenues								
1) LCFF Sources	8010-8099	396,101,530.00	3,150,487.00	399,252,017.00	454,066,068.00	3,150,487.00	457,216,555.00	
2) Federal Revenue	8100-8299	0.00	113,402,751.00	113,402,751.00	0.00	114,122,751.00	114,122,751.00	
3) Other State Revenue	8300-8599	17,019,323.00	90,576,062.00	107,595,385.00	17,027,323.00	105,033,987.00	122,061,310.00	
4) Other Local Revenue	8600-8799	5,806,054.00	75,552,876.00	81,358,930.00	5,806,054.00	76,831,389.00	82,637,443.00	
5) Total Revenues		418,926,907.00	282,682,176.00	701,609,083.00	476,899,445.00	299,138,614.00	776,038,059.00	
B. Expenditures								
1) Certificated Salaries	1000-1999	149,343,497.00	87,885,595.00	237,229,092.00	149,983,520.91	91,087,039.06	241,070,559.97	
2) Classified Salaries	2000-2999	51,754,282.00	54,783,665.00	106,537,947.00	52,292,860.00	62,633,533.19	114,926,393.19	
3) Employee Benefits	3000-3999	98,446,872.00	99,108,306.00	197,555,178.00	98,936,614.00	105,076,022.81	204,012,636.81	
4) Books and Supplies	4000-4999	20,945,710.00	35,623,059.00	56,568,769.00	20,035,473.30	38,171,215.23	58,206,688.53	
5) Services an Other Operating Expenditures	5000-5999	28,759,159.00	104,443,132.00	133,202,291.00	32,491,965.53	108,857,513.21	141,349,478.74	
6) Capital Outlay	6000-6999	148,655.00	252,974.00	401,629.00	151,855.00	954,584.00	1,106,439.00	
	7100-7299 7400-							
7) Other Outgo (excluding Transfers of Indirect Costs)	7499	5,996,153.00	7,002,644.00	12,998,797.00	5,996,153.00	7,002,644.00	12,998,797.00	
8) Other Outgo - Transfers of Indirect Costs	7300-7399	(7,936,338.00)	6,665,116.00	(1,271,222.00)	(7,971,008.00)	7,062,549.09	(908,458.91)	
9) Total Expenditures		347,457,990.00	395,764,491.00	743,222,481.00	351,917,433.74	420,845,100.59	772,762,534.33	
C. Excess (Deficiency) of Revenues Over								
Expenditures Before Other Financing Sources an								
Uses (A5-B9)		71,468,917.00	(113,082,315.00)	(41,613,398.00)	124,982,011.26	(121,706,486.59)	3,275,524.67	
D. Other Financing Sources/Uses								
1) Interfund Transfers		0.00		0.00	0.00		0.00	
a) Transfers In		0.00	0.00	0.00	0.00	0.00	0.00	
b) Transfers Out		3,000,000.00	0.00	3,000,000.00	3,000,000.00	0.00	3,000,000.00	
2) Other Sources/Uses				0.00			0.00	
a) Sources		15,000.00	0.00	15,000.00	15,000.00	0.00	15,000.00	
b) Uses		0.00	0.00	0.00	0.00	0.00	0.00	
3) Contributions		(95,772,329.00)	95,772,329.00	0.00	(95,772,329.00)	95,772,329.00	0.00	
4) Total, Other Financing Sources/Uses		(98,757,329.00)	95,772,329.00	(2,985,000.00)	(98,757,329.00)	95,772,329.00	(2,985,000.00)	

Unrestricted and Restricted

		2022-23 Adopted			2022-23 Adopted - 45 Day Revise			
Description	Object Codes	UnRestricted (A)	Restricted (B)	Projected Year Totals	UnRestricted (A2)	Restricted (B2)	Combined (C2)	
E. Net Increase (Decrease) in Fund Balance (C +D4)		(27,288,412.00)	(17,309,986.00)	(44,598,398.00)	26,224,682.26	(25,934,157.59)	290,524.67	
F. Fund Balance, Reserves								
1) Beginning Fund Balance								
a) As of July 1 - Unaudited		75,366,331.00	42,605,734.00	117,972,065.00	75,366,331.00	46,283,392.00	121,649,723.00	
b) Audit Adjustments		0.00	0.00	0.00	0.00	0.00	0.00	
c) As of July 1 - Audited (F1a + F1b)		75,366,331.00	42,605,734.00	117,972,065.00	75,366,331.00	46,283,392.00	121,649,723.00	
d) Other Restatements		0.00	0.00	0.00	0.00	0.00	0.00	
a) Adjusted Beginning Balance (F1c + F1d)		75,366,331.00	42,605,734.00	117,972,065.00	75,366,331.00	46,283,392.00	121,649,723.00	
2) Ending Balance, June 30 (E + F1e)		48,077,919.00	25,295,748.00	73,373,667.00	101,591,013.26	20,349,234.41	121,940,247.67	
Components of Ending Fund Balance								
a) Non spendable Revolving Cash	9711	150,000.00	0.00	150,000.00	150,000.00	0.00	150,000.00	
b) Restricted	9740	0.00	27,546,431.00	27,546,431.00	0.00	239,881,086.00	239,881,086.00	
c) Committed Stabilization Arrangements	9750			0.00			0.00	
d) Assigned	9780	20,942,039.00	0.00	20,942,039.00	20,942,039.00	0.00	20,942,039.00	
e) Unassigned/Unappropriated				0.00			0.00	
Reserve for Economic Uncertainty	9789	22,207,124.43	0.00	22,207,124.43	23,093,326.03	0.00	23,093,326.03	
		4,778,755.57	(2,250,683.00)	2,528,072.57	57,405,648.23	(219,531,851.59)	(162,126,203.36)	

Projected Material Recognition of Projected Revenue to the 2022-23 Adopted Budget to be Reflected at First Interim

Unrestricted Revenue - LCFF Changes include Estimated \$57M increase for 2022-23. No coinciding expenditures have been included.

Restricted Revenue Projections known, but not measurable for Arts, Music, and Instrictional Materials Block Grant \$19.6M, Expanded Learning Opportunities Program \$37M, and Learning Recovery Emergency Block Grant \$54M = \$110.6M

Oakand Unified 2022-23 45 Day Revise Budget

Alameda County

		Variance Adopted Budget to 45 Day Revise		
Description	Object Codes	UnRestricted (A-A2)	Restricted (B-B2)	Combined (C-C2)
A. Revenues				
1) LCFF Sources	8010-8099	57,964,538.00	0.00	57,964,538.00
2) Federal Revenue	8100-8299	0.00	720,000.00	720,000.00
3) Other State Revenue	8300-8599	8,000.00	14,457,925.00	14,465,925.00
4) Other Local Revenue	8600-8799	0.00	1,278,513.00	1,278,513.00
5) Total Revenues		57,972,538.00	16,456,438.00	74,428,976.00
B. Expenditures				
1) Certificated Salaries	1000-1999	640,023.91	3,201,444.06	3,841,467.97
2) Classified Salaries	2000-2999	538,578.00	7,849,868.19	8,388,446.19
3) Employee Benefits	3000-3999	489,742.00	5,967,716.81	6,457,458.81
4) Books and Supplies	4000-4999	(910,236.70)	2,548,156.23	1,637,919.53
5) Services an Other Operating Expenditures	5000-5999	3,732,806.53	4,414,381.21	8,147,187.74
6) Capital Outlay	6000-6999	3,200.00	701,610.00	704,810.00
	7100-7299 7400-			
7) Other Outgo (excluding Transfers of Indirect Costs)	7499	0.00	0.00	0.00
8) Other Outgo - Transfers of Indirect Costs	7300-7399	(34,670.00)	397,433.09	362,763.09
9) Total Expenditures		4,459,443.74	25,080,609.59	29,540,053.33
C. Excess (Deficiency) of Revenues Over				
Expenditures Before Other Financing Sources an				
Uses (A5-B9)		53,513,094.26	(8,624,171.59)	44,888,922.67
D. Other Financing Sources/Uses				
1) Interfund Transfers			0.00	
a) Transfers In		0.00	0.00	0.00
b) Transfers Out		0.00	0.00	0.00
2) Other Sources/Uses		0.00	0.00	0.00
a) Sources		0.00	0.00	0.00
b) Uses		0.00	0.00	0.00
3) Contributions		0.00	0.00	0.00
4) Total, Other Financing Sources/Uses		0.00	0.00	0.00

Oakand Unified 2022-23 45 Day Revise Budget

Alameda County

		Variance Adopted Budget to 45 Day Revise				
Description	Object Codes	UnRestricted (A-A2)	Restricted (B-B2)	Combined (C-C2)		
E. Net Increase (Decrease) in Fund Balance (C +D4)		53,513,094.26	(8,624,171.59)	44,888,922.67		
F. Fund Balance, Reserves						
1) Beginning Fund Balance						
a) As of July 1 - Unaudited		0.00	3,677,658.00	3,677,658.00		
b) Audit Adjustments		0.00	0.00	0.00		
c) As of July 1 - Audited (F1a + F1b)		0.00	3,677,658.00	3,677,658.00		
d) Other Restatements		0.00	0.00	0.00		
a) Adjusted Beginning Balance (F1c + F1d)		0.00	3,677,658.00	3,677,658.00		
2) Ending Balance, June 30 (E + F1e)		0.00	(4,946,513.59)	3,677,658.00		
Components of Ending Fund Balance						
a) Non spendable Revolving Cash	9711	0.00	0.00	0.00		
b) Restricted	9740	0.00	212,334,655.00	212,334,655.00		
c) Committed Stabilization Arrangements	9750		0.00	0.00		
d) Assigned	9780	0.00	0.00	0.00		
e) Unassigned/Unappropriated			0.00	0.00		
Reserve for Economic Uncertainty	9789		0.00	0.00		
		52,626,892.66	(217,281,168.59)	(164,654,275.93)		

22-1514A REVISED 45 DAY BUDGET SUMMARY

Alameda County

Unrestricted and Restricted

			2022-23 Adopted		2022-23 Adopted - 45 Day Revise			
Description	Object Codes	UnRestricted (A)	Restricted (B)	Projected Year Totals	UnRestricted (A2)	Restricted (B2)	Combined (C2)	
A. Revenues								
1) LCFF Sources	8010-8099	396,101,530.00	3,150,487.00	399,252,017.00	463,005,494.00	3,150,487.00	466,155,981.00	
2) Federal Revenue	8100-8299	0.00	113,402,751.00	113,402,751.00	0.00	114,122,751.00	114,122,751.00	
3) Other State Revenue	8300-8599	17,019,323.00	90,576,062.00	107,595,385.00	17,027,323.00	105,033,987.00	122,061,310.00	
4) Other Local Revenue	8600-8799	5,806,054.00	75,552,876.00	81,358,930.00	5,806,054.00	76,831,389.00	82,637,443.00	
5) Total Revenues		418,926,907.00	282,682,176.00	701,609,083.00	485,838,871.00	299,138,614.00	784,977,485.00	
B. Expenditures								
1) Certificated Salaries	1000-1999	149,343,497.00	87,885,595.00	237,229,092.00	149,983,520.91	91,087,039.06	241,070,559.97	
2) Classified Salaries	2000-2999	51,754,282.00	54,783,665.00	106,537,947.00	52,292,860.00	62,633,533.19	114,926,393.19	
3) Employee Benefits	3000-3999	98,446,872.00	99,108,306.00	197,555,178.00	98,936,614.00	105,076,022.81	204,012,636.81	
4) Books and Supplies	4000-4999	20,945,710.00	35,623,059.00	56,568,769.00	20,035,473.30	38,171,215.23	58,206,688.53	
5) Services an Other Operating Expenditures	5000-5999	28,759,159.00	104,443,132.00	133,202,291.00	32,491,965.53	108,857,513.21	141,349,478.74	
6) Capital Outlay	6000-6999	148,655.00	252,974.00	401,629.00	151,855.00	954,584.00	1,106,439.00	
	7100-7299 7400-							
7) Other Outgo (excluding Transfers of Indirect Costs)	7499	5,996,153.00	7,002,644.00	12,998,797.00	5,996,153.00	7,002,644.00	12,998,797.00	
8) Other Outgo - Transfers of Indirect Costs	7300-7399	(7,936,338.00)	6,665,116.00	(1,271,222.00)	(7,971,008.00)	7,062,549.09	(908,458.91)	
9) Total Expenditures		347,457,990.00	395,764,491.00	743,222,481.00	351,917,433.74	420,845,100.59	772,762,534.33	
C. Excess (Deficiency) of Revenues Over								
Expenditures Before Other Financing Sources an								
Uses (A5-B9)		71,468,917.00	(113,082,315.00)	(41,613,398.00)	133,921,437.26	(121,706,486.59)	12,214,950.67	
D. Other Financing Sources/Uses								
1) Interfund Transfers		0.00		0.00	0.00		0.00	
a) Transfers In		0.00	0.00	0.00	0.00	0.00	0.00	
b) Transfers Out		3,000,000.00	0.00	3,000,000.00	3,000,000.00	0.00	3,000,000.00	
2) Other Sources/Uses				0.00			0.00	
a) Sources		15,000.00	0.00	15,000.00	15,000.00	0.00	15,000.00	
b) Uses		0.00	0.00	0.00	0.00	0.00	0.00	
3) Contributions		(95,772,329.00)	95,772,329.00	0.00	(95,772,329.00)	95,772,329.00	0.00	
4) Total, Other Financing Sources/Uses		(98,757,329.00)	95,772,329.00	(2,985,000.00)	(98,757,329.00)	95,772,329.00	(2,985,000.00)	

Alameda County

Unrestricted and Restricted

		2022-23 Adopted			2022-23 Adopted - 45 Day Revise		
Description	Object Codes	UnRestricted (A)	Restricted (B)	Projected Year Totals	UnRestricted (A2)	Restricted (B2)	Combined (C2)
E. Net Increase (Decrease) in Fund Balance (C +D4)		(27,288,412.00)	(17,309,986.00)	(44,598,398.00)	35,164,108.26	(25,934,157.59)	9,229,950.67
F. Fund Balance, Reserves							
1) Beginning Fund Balance							
a) As of July 1 - Unaudited		75,366,331.00	42,605,734.00	117,972,065.00	75,366,331.00	46,283,392.00	121,649,723.00
b) Audit Adjustments		0.00	0.00	0.00	0.00	0.00	0.00
c) As of July 1 - Audited (F1a + F1b)		75,366,331.00	42,605,734.00	117,972,065.00	75,366,331.00	46,283,392.00	121,649,723.00
d) Other Restatements		0.00	0.00	0.00	0.00	0.00	0.00
a) Adjusted Beginning Balance (F1c + F1d)		75,366,331.00	42,605,734.00	117,972,065.00	75,366,331.00	46,283,392.00	121,649,723.00
2) Ending Balance, June 30 (E + F1e)		48,077,919.00	25,295,748.00	73,373,667.00	110,530,439.26	20,349,234.41	130,879,673.67
Components of Ending Fund Balance							
a) Non spendable Revolving Cash	9711	150,000.00	0.00	150,000.00	150,000.00	0.00	150,000.00
b) Restricted	9740	0.00	27,546,431.00	27,546,431.00	0.00	239,881,086.00	239,881,086.00
c) Committed Stabilization Arrangements	9750			0.00			0.00
d) Assigned	9780	20,942,039.00	0.00	20,942,039.00	20,942,039.00	0.00	20,942,039.00
e) Unassigned/Unappropriated				0.00			0.00
Reserve for Economic Uncertainty	9789	22,207,124.43	0.00	22,207,124.43	23,093,326.03	0.00	23,093,326.03
		4,778,755.57	(2,250,683.00)	2,528,072.57	66,345,074.23	(219,531,851.59)	(153,186,777.36)

Projected Material Recognition of Projected Revenue to the 2022-23 Adopted Budget to be Reflected at First Interim

Unrestricted Revenue - LCFF Changes include Estimated \$57M increase for 2022-23. No coinciding expenditures have been included.

Restricted Revenue Projections known, but not measurable for Arts, Music, and Instrictional Materials Block Grant \$19.6M, Expanded Learning Opportunities Program \$37M, and Learning Recovery Emergency Block Grant \$54M = \$110.6M

Oakand Unified 2022-23 45 Day Revise Budget

Alameda County

		Variance Adopted Budget to 45 Day Revise			
Description	Object Codes	UnRestricted (A-A2)	Restricted (B-B2)	Combined (C-C2)	
A. Revenues					
1) LCFF Sources	8010-8099	66,903,964.00	0.00	66,903,964.00	
2) Federal Revenue	8100-8299	0.00	720,000.00	720,000.00	
3) Other State Revenue	8300-8599	8,000.00	14,457,925.00	14,465,925.00	
4) Other Local Revenue	8600-8799	0.00	1,278,513.00	1,278,513.00	
5) Total Revenues		66,911,964.00	16,456,438.00	83,368,402.00	
B. Expenditures					
1) Certificated Salaries	1000-1999	640,023.91	3,201,444.06	3,841,467.97	
2) Classified Salaries	2000-2999	538,578.00	7,849,868.19	8,388,446.19	
3) Employee Benefits	3000-3999	489,742.00	5,967,716.81	6,457,458.81	
4) Books and Supplies	4000-4999	(910,236.70)	2,548,156.23	1,637,919.53	
5) Services an Other Operating Expenditures	5000-5999	3,732,806.53	4,414,381.21	8,147,187.74	
6) Capital Outlay	6000-6999	3,200.00	701,610.00	704,810.00	
	7100-7299 7400-				
7) Other Outgo (excluding Transfers of Indirect Costs)	7499	0.00	0.00	0.00	
8) Other Outgo - Transfers of Indirect Costs	7300-7399	(34,670.00)	397,433.09	362,763.09	
9) Total Expenditures		4,459,443.74	25,080,609.59	29,540,053.33	
C. Excess (Deficiency) of Revenues Over					
Expenditures Before Other Financing Sources an					
Uses (A5-B9)		62,452,520.26	(8,624,171.59)	53,828,348.67	
D. Other Financing Sources/Uses					
1) Interfund Transfers			0.00		
a) Transfers In		0.00	0.00	0.00	
b) Transfers Out		0.00	0.00	0.00	
2) Other Sources/Uses		0.00	0.00	0.00	
a) Sources		0.00	0.00	0.00	
b) Uses		0.00	0.00	0.00	
3) Contributions		0.00	0.00	0.00	
4) Total, Other Financing Sources/Uses		0.00	0.00	0.00	

Oakand Unified 2022-23 45 Day Revise Budget

Alameda County

		Variance Adopted Budget to 45 Day Revise				
Description	Object Codes	UnRestricted (A-A2)	Restricted (B-B2)	Combined (C-C2)		
E. Net Increase (Decrease) in Fund Balance (C+D4)		62,452,520.26	(8,624,171.59)	53,828,348.67		
F. Fund Balance, Reserves						
1) Beginning Fund Balance						
a) As of July 1 - Unaudited		0.00	3,677,658.00	3,677,658.00		
b) Audit Adjustments		0.00	0.00	0.00		
c) As of July 1 - Audited (F1a + F1b)		0.00	3,677,658.00	3,677,658.00		
d) Other Restatements		0.00	0.00	0.00		
a) Adjusted Beginning Balance (F1c + F1d)		0.00	3,677,658.00	3,677,658.00		
2) Ending Balance, June 30 (E + F1e)		0.00	(4,946,513.59)	3,677,658.00		
Components of Ending Fund Balance						
a) Non spendable Revolving Cash	9711	0.00	0.00	0.00		
b) Restricted	9740	0.00	212,334,655.00	212,334,655.00		
c) Committed Stabilization Arrangements	9750		0.00	0.00		
d) Assigned	9780	0.00	0.00	0.00		
e) Unassigned/Unappropriated			0.00	0.00		
Reserve for Economic Uncertainty	9789		0.00	0.00		
		61,566,318.66	(217,281,168.59)	(155,714,849.93)		